
CONTRACT No. LDPWRI-B/20299



## BID NUMBER: LDPWRI-B/20299

APPOINTMENT OF A CONTRACTOR FOR THE DEMOLITION OF ADMINISTRATION BLOCK, 8 CLASSROOMS, THE REFURBISHMENT OF 6 CLASSROOMS, 20 ENVIROLOO SEATS AND THE CONSTRUCTION OF SMALL ADMINISTRATION BLOCK, 4 CLASSROOM BLOCK, 2 GRADE R CLASSROOM BLOCK, 4 SEATS WATERBORNE TOILET BLOCK AND EXTERNAL WORKS AT PHAPHAMANI PRIMARY SCHOOL IN JERUSALEM VILLAGE (KGOSI MAHLANGU), SEKHUKHUNE DISTRICT

for

### LIMPOPO DEPARTMENT OF EDUCATION (LDOE),

LIMPOPO PROVINCE

### FRAMEWORK CATEGORY A (7GB AND ABOVE)

#### Issued by:

Limpopo Department of Public Works, Roads and Infrastructure Works Towers Building 43 Church Street Polokwane 0700

#### **Contact Person: General Queries**


Name	: Mr NJ Motsopye,
Tel No.	: 015 284 7126
Email	: motsopyen@dpw.limpopo.gov.za

#### **Technical: Technical Queries**

Name	: Mr K Modjadji
Tel No.	: 083 673 5436
Email	: ModjadjiM@dpw.limpopo.gov.za

Name of the Bidder :

#### CONTRACT No. LDPWRI-B/20299



### CONTENTS

#### THE TENDER

#### Part T1: Tendering procedures

T1.1 Tender notice and invitation to tender

#### T1.2 Tender data

#### Part T2: Returnable documents

#### T2.1 List of returnable documents

- A Mandatory Requirements
- B Non- Mandatory Requirements
- C Special Conditions and Departmental Rights
- T2.2 Returnable schedules

#### THE CONTRACT

#### Part C1: Agreements and Contract data

- C1.1 Form of offer and acceptance
- C1.2 Contract data

Joint Venture Agreement (If Applicable)

#### Part C2: Pricing data

- C2.1 Part 1 Pricing Instructions
- C2.2 Part 2 Bills of Quantities


CONTRACT No. LDPWRI-B/20299

#### Part C3: Scope of Works

- C3.1 Special Notes to Bidders
- C3.2 OHS Specifications

#### Part C4 Drawings

CONTRACT No. LDPWRI-B/20299



# PART T1: TENDERING PROCEDURE

CONTRACT No. LDPWRI-B/20299

### **T1.1 Tender Notice and Invitation to Tender**

The Limpopo Department of Public Works, Roads and Infrastructure invites tenderers from contractors appointed on the framework agreement on category A for APPOINTMENT OF A CONTRACTOR FOR THE DEMOLITION OF ADMINISTRATION BLOCK, 8 CLASSROOMS, THE REFURBISHMENT OF 6 CLASSROOMS, 20 ENVIROLOO SEATS AND THE CONSTRUCTION OF SMALL ADMINISTRATION BLOCK, 4 CLASSROOM BLOCK, 2 GRADE R CLASSROOM BLOCK, 4 SEATS WATERBORNE TOILET BLOCK AND EXTERNAL WORKS AT PHAPHAMANI PRIMARY SCHOOL IN JERUSALEM VILLAGE (KGOSI MAHLANGU), SEKHUKHUNE DISTRICT FOR LIMPOPO DEPARTMENT OF EDUCATION (LDOE) for a period of 18 months. It is estimated that tenderers must have a CIDB contractor grading designation of 7 GB or higher.

The conditions of the CIDB Standard for for Indirect Targeting for Enterprise Development through Construction Works Contracts **Gazette Notice No. 36190 of 25 February 2013** will be applicable on this project

Project Name	APPOINTMENT OF A CONTRACTOR FOR THE DEMOLITION OF ADMINISTRATION BLOCK, 8 CLASSROOMS, THE REFURBISHMENT OF 6 CLASSROOMS, 20 ENVIROLOO SEATS AND THE CONSTRUCTION OF SMALL ADMINISTRATION BLOCK, 4 CLASSROOM BLOCK, 2 GRADE R CLASSROOM BLOCK, 4 SEATS WATERBORNE TOILET BLOCK AND EXTERNAL WORKS AT PHAPHAMANI PRIMARY SCHOOL IN JERUSALEM VILLAGE (KGOSI MAHLANGU), SEKHUKHUNE DISTRICT FOR LIMPOPO DEPARTMENT OF EDUCATION (LDOE) FOR A PERIOD OF 18 MONTHS			
Tender Number	LDPWRI- B/20299			
Tender documents availability		f Public Works, Roads and Infrastructure website		
Address for submission of tenders	DEPARTMENT OF PU	IBLIC WORKS, ROADS & INFRASTRUCTURE.		
		ner River and Blaauwberg Streets, Ladanna, 0699.		
Closing date of the tender	As per Tender invite			
Closing time of the tender	As per Tender invite			
Compulsory briefing	Yes 🛛 🛛 N	lo 🗆		
<b>meeting (</b> <i>Tenderers must</i> sign the attendance register in the name of the tendering entity. Addenda (if any) will	Meeting venue	As per Tender invite		
be issued only to those	Date	As per Tender invite		
tendering entities appearing on the attendance register)	Time:	As per Tender invite		
Evaluation criteria	<ol> <li>Compliance with mandatory or compulsory requirements</li> <li>Risk assessment on current projects</li> <li>Price</li> <li>Preference</li> </ol>			
Mandatory or Compulsory Requirements (failure to submit or comply with these requirements will lead to automatic disqualification)	Only tenderers who are appointed on category A registered with the Construction Industry Development Board (CIDB) with designation of 7 GB or higher than a contractor grading designation determined in accordance with the sum tendered, or a value determined in accordance with Regulation 25 (1B) or 25(7A) of the Construction Industry Development Regulations are eligible to have their tenders evaluated Completed and signed Form of Offer Priced Bills of Quantities Record of addenda to tender documents Proposed amendments and qualifications Declaration on the status of Administration compliance CIDB grading certificate (Valid CIDB) Declaration of current projects			

CONTRACT No. LDPWRI-B/20299



# T1.2 Tender Data

Clause number	Tender Data	
	The conditions of tender are the Standard Conditions of Tender as contained in Annex C of Board Notice 423 of 2019 in Government Gazette No. 42622 of 08 August 2019, Construction Industry Development Board (CIDB) Standard for Uniformity in Construction Procurement. (See www.cidb.org.za) which are reproduced without amendment or alteration for the convenience of tenderers as an Annexure to this Tender Data.	
	The Standard Conditions of Tender make several references to the Tender Data for details that apply specifically to this tender. The Tender Data shall have precedence in the interpretation of any ambiguity or inconsistency between it and the standard conditions of tender. Each item of data given below is cross-referenced to the clause in the Standard Conditions of Tender to which it mainly applies.	
	The contractor shall achieve in the performance of the contract the Contract Participation Goals (CPG) relating to the engagement of targeted enterprises as established in the CIDB Standard for Indirect Targeting for Enterprise Development through Construction Works Contracts Gazette Notice <i>No. 36190 of 25 February 2013.</i> In this case, contractor shall provide a <i>minimum Contract Participation Goal (CPG) of 5%</i> of the total project value and develop targeted enterprises stated under C3 of this document.	
	The following variations, amendments and additions to the Standard Conditions of Tender as set out in the Tender Data below shall apply to this tender. Add the following to clauses in Standard Conditions of Tender:	
C.1.1	The Employer is the Department of Public Works, Roads and Infrastructure	

CONTRACT No. LDPWRI-B/20299

C.1.2	The Tender Part T1: Tendering procedures T1.1 Tender notice and invitation to tender T1.2 Tender data	
	Part T2: Returnable documents T2.1 List of returnable documents T2.2 Returnable schedules	
	The Contract Part C1: Agreements and contract data C1.1 Form of offer and acceptance C1.2 Contract data C1.3 Joint Venture Agreement (If Applicable)	
	The Contract Part C2: Pricing data C2.1 Pricing instructions C2.2 Bills of Quantities	
	Part 3: Scope of work C3.1 Special Notes to Bidders C3.2 OHS Specifications	
	Part 4: Site information C4 Drawings	
C.1.4	The employer's representative is:	
	Name : Mr K Modjadji Tel No. : 083 673 5436 Email : <u>ModjadjiM@dpw.limpopo.gov.za</u>	
	However, all communications related to this bid should be directed to the persons indicated unde Enquires on this tender document.	
	Attention is also drawn to the fact that verbal information, given by the Employer's agent during site visits/clarification meetings or at any other time prior to the award of the Contract, will not be regarded as binding on the Employer. Only information issued formally by the Employer in writing to Tenderers will be regarded as amending the Tender Documents.	
C.1.5	The employer reserve to cancel the tender prior to the award of the tender.	
C1.6.2	A competitive negotiation procedure will not be followed.	
C1.6.3	A two-stage system will not be followed.	
C.2.1	Eligibility in respect of CIDB grading	
	Only tenderers who are appointed on framework agreement category A and registered with the Construction Industry Development Board (CIDB) with designation of 7 GB or higher than a contractor grading designation determined in accordance with the sum tendered, or a value determined in accordance with Regulation 25 (1B) or 25(7A) of the Construction Industry Development Regulations, are eligible to have their tenders evaluated.	
C2.2	Cost of tendering	
	The tenderer accept that, unless otherwise stated in the tender data, the employer will not compensate the tenderer for any costs incurred in the preparation and submission of a tender offer, including the costs of any testing necessary to demonstrate that aspects of the offer complies with requirements.	

CONTRACT No. LDPWRI-B/20299

C.2.7	Compulsory site briefing
0.2.7	
	A compulsory briefing meeting will be held as per Tender invite
	Failure to attend the site briefing will result in the bidders not being considered for the project
	Tenderers must sign the attendance list in the name of the tendering entity. Addenda (if any) will be issued only to those tendering entities appearing on the attendance list.
C.2.11	Alterations to the documents
	Bidders are required to not make any alterations or additions to the tender documents, except to comply with instructions issued by the employer, or necessary to correct errors made by the tenderer. All signatories to the tender offer shall initial all such alterations
C.2.12	Alternative tender offer
	No alternative tender offer is permitted in this tender.
C.2.13.2	<b>Replace sub-clause C.2.13.2 with the following;</b> Return all returnable documents to the employer after completing them in by writing in <b>non-</b> erasable black ink (Black pen)
C.2.13.3	Parts of each tender offer communicated on paper shall be submitted as an original
C.2.13.4	The tender shall be signed by a person duly authorized to do so.
C.2.13.5	The employer's details and address for delivery of tender offers and identification details that are to be shown on each tender offer package are:
	Location of tender box:DEPARTMENT OF PUBLIC WORKS, ROADS & INFRASTRUCTURE.Physical address:Corner River and Blaauwberg Streets, Ladanna, 0699Identification details:Sealed Tender with Tender reference number, Title of Tender and the closing date and time of the tender.
C.2.15.1	The closing time for submission of tender offers is as stated in the Tender Notice and Invitation to Tender. Telephonic, telegraphic, telex, facsimile or e-mailed tender offers will not be accepted.
C.2.16.1	The tender offer validity period is <b>120 days.</b>
C.2.16.2	The tender accepts that a tender submission that has been submitted to the employer may only be withdrawn or substituted by giving the employer's agent written notice before the closing time for tenders that a tender is to be withdrawn or substituted. If the validity period stated in C.2.16.1 lapses before the employer evaluating tender, the contractor reserves the right to review the price based on Consumer Price Index (CPI).
C.3.1	<ul> <li>The tenderer is required to indicate how they claim points for each preference point system and attached relevant supporting documents. The specific goals for claiming of preference points include the following: <ul> <li>Persons who had no franchise in national elections prior to 1983 and 1993</li> <li>Women</li> <li>Disabled persons</li> <li>Promotion of SMMEs</li> <li>Enterprises located in Limpopo Province</li> <li>Promotion of youth</li> <li>South African owned enterprises</li> </ul> </li> </ul>

CONTRACT No. LDPWRI-B/20299			
	CIDB Grading Certificate		
	Tenders are required to provide proof of registration with the CIDB register of contractors indicating the category of registration, grading as well as the CRS number of the tenderer.		
	Letter of Good Standing		
	Tenderer's are required to submit, bound with the tender submission, a letter of good standing from the compensation commissioner indicating that the bidder is in good standing.		
C3.2	Notwithstanding any requests for confirmation of receipt of Addenda issued, the tenderer shall be deemed to have received such addenda if the employer can show proof of transmission thereof (or a notice in respect thereof) via electronic mail, facsimile or registered post.		
C.3.4.1	Tenders w	ill <b>not</b> be opened immediately after the closing time for tenders.	
C.3.11	The tende (i) (ii) (iii) (iv)	rers will be evaluated in four stages Stage 1: Compliance with mandatory requirements as stated in Part T1.1 Stage 2: Risk assessment on current projects Stage 3: Price Stage 4: Preference	
	The technical capacity (functionality) of the contractors will not be evaluated any further during evaluation of the RFQ. However, the contractors will be required to declare the status of their key staff and any administrative compliance. In cases where there are changes in the key staff, the contractor should provide CVs and qualifications of the new staff to LDPWR&I. The new staff should have similar skills, qualifications and experience as the staff submitted during tender. Similarly, the contractors will be expected to provide an update on any changes in their administrative compliances – and should submit the required SBD document/forms in such cases.		
	The award will only be issued to contractors with valid Tax Clearance certificates, active CIDB grading and the contractor who meets all the legislative requirement – this shall be verified by SCM in line with the departmental SCM Policy.		
	The total value of current projects for a contractor under consideration cannot exceed twice the maximum value of their relevant CIDB grade. <sup>1</sup>		
	a)	Stage 1: Administrative Compliance: The Compliance or compulsory documents and returnables are detailed in Section T.2.1 of this tender document. Failure to submit, complete or comply with these requirements will lead to automatic disqualification.	
	b)	Stage 2: Risk assessment on current projects	
		The total value of current projects for a contractor under consideration cannot exceed twice the maximum value of their relevant CIDB grade. Should it exceed, the bidder will therefore not be appointed.	

CONTRACT No. LDPWRI-B/20299

#### Stage 3 and 4:

The procedure for final evaluation of responsive tenders is Method 2 (Financial offer and preference). The total number of tender evaluation points ( $T_{EV}$ ) shall be determined in accordance with the following formula.

$$T_{EV} = N_{FO} + N_P$$

a) *N<sub>FO</sub>* is the number of tender evaluation points awarded for the financial offer made. The score for financial offer is calculated using the following formula:

$$P = A * \left(1 - \frac{(P_o - P_m)}{P_m}\right)$$

Where:

A is 80 since the estimated financial value of works inclusive of VAT is equals or is less than R 50,000,000.00.


P is the points awarded to the bid under consideration

 $P_m$  is the lowest Comparative bid price

 $P_o$  is the comparative price under consideration


b) *N*<sub>P</sub> is the number of tender evaluation points awarded for preferences claimed in accordance with the Preferencing Schedule in 3.18

CONTRACT No. LDPWRI-B/20299



# PART T2: RETURNABLE DOCUMENTS

CONTRACT No. LDPWRI-B/20299



### **T2.1 : LIST OF RETURNABLE DOCUMENTS**

The following documents will form part of the documents submitted to the Contractors as part of the Request for Proposals:

#### A -- MANDATORY REQUIREMENTS

2.1 Fully completed Form of Offer (Fully Completed and Signed Form of Offer)

2.2 Bills of Quantities (P&Gs are allowed to have a lump sum total in the P&Gs Summary Page and the rest of the Bill of Quantities trades must be completed in full (Rates and Amounts))

2.3 Record of Addenda to tender documents (Records of addendum must be captured in full, whether applicable of not)

2.5 Declaration on the status of Administration compliance (Fully completed, circled and signed)

2.6 CIDB grading certificate (Valid CIDB)

2.7 Declaration of current projects (Fully completed, circled and signed)

#### **B – NON- MANDATORY REQUIREMENTS**

2.8 SBD 1 (Fully Completed and Signed)

2.9 SBD 4 (Fully Completed and Signed). False declaration by the bidder will render the proposal non-responsive and will not be considered

2.9 SBD 6.1 (Failure on the part of a bidder to complete and submit proof or documentation required in terms of this tender to claim points for specific goals with tender, will be interpreted to mean that preference points for specific goals are not claimed)

SPECIFIC GOALS	REQUIRED ATTACHMENT
Persons who had no franchise in national elections prior to 1983 and 1993	Attach certified copy of South African ID as proof
Women	Attach Director's certified copy of South African ID as proof + company registration documents
Disabled Persons	Bidder with disability must attach medical certificate completed by registered medical practitioner which is registered with Health Professions Council of South Africa (HPCSA) as proof
Promotion of SMMEs	Attach latest financial statement as proof
Enterprises located in Limpopo Province	<ul> <li>N.B: The physical address given in the SBD 1 will be used and it should be consistent or the same as the preferred address in the Central Supplier Database Report</li> <li>a) A Title deed, Letter from a Traditional Authority or Municipal Statement which must not be older than three (3) months; or</li> <li>b) A Formal Lease Agreement together with Lessor's Municipal Account or Letter from Traditional Authority</li> </ul>
Promotion of Youth	Attach Director's certified copy of South African ID as proof
South African owned enterprises	Attach Director's certified copy of South African ID as proof + company registration documents

#### CONTRACT No. LDPWRI-B/20299

2.10 Attach full CSD Report (For verification of the required attachments above)

2.11 Proposed amendments and qualifications (Proposed amendments and qualifications must be captured in full, whether applicable of not)

Failure by the service provider to submit or complete item 2.1, 2.2, 2.3, 2.5, 2.6, and 2.7 will render their proposal not responsive and will not be considered.

The bidder should also not appear on the National Treasury's list of black listed entities.

#### **C -- SPECIAL NOTES TO BIDDERS AND DEPARTMENTAL RIGHTS**

The following special conditions are for compliance and attention to bidders:

I.1 LDPWR&I reserve the right to call interviews with short-listed bidders before final selection.

1.2 LDPWR&I reserve the right to conduct supplier due diligence prior to final award or at any time during the contract period. This may include surprise site visits.

I.3 LDPWR&I reserves the right to appoint the bidder that proves to be fully capable and qualifies to handle and execute the job.

I.4 The proposals submitted must be in line with the detailed specification.

I.5 LDPWR&I reserve the right to cancel or withdraw this bid if:

- i. Due to changed circumstances, there is no longer a need for these services; or
- ii. Funds are no longer available to cover the total envisaged expenditure; or
- iii. No acceptable bods are received; or
- iv. There is a material irregularity in the Bid process.

1.6 In the case of sub-contracting or joint venture agreement, LDPWR&I will enter into a single contract with the principal bidder.

1.7 Bidders who are not registered on Central Supplier Database (CSD) must register before submission of bids.

1.8 Any completion of the bid document in pencil or erasable ink will not be acceptable and will automatically disqualify the submitted bid.

1.9 Successful bidder will be required to sign and enter into a formal contract upon the award.

1.10 Notwithstanding shortcomings and/or inconsistencies, if any, in this specification, which is only a minimum specification, a bidder shall make provision for a complete solution that will deliver the required service efficiently and cost-effectively.

1.11 Bid documents must be submitted physically to the closing address as reflected on the Request for Quotation/Tender.

1.12 Quotations/Tenders received after the closing date and time will not be accepted for consideration.


1.13 This request for bid document contains confidential information about LDPWR&I, which has been provided to supply potential bidders with the data necessary to provide a holistic response.

1.14 No part of the contents may be used, copied, disclosed or conveyed in whole or in part to any party, in any manner whatsoever without the prior written permission of LDPWR&I.

1.15 Any reproduction or transmission of information contained in this document except for the sole purpose of responding to this bid is strictly prohibited.

1.16 References to LDPWR&I must not be made in any literature, promotional material, and brochures or sales presentations without the express written consent of LDPWR&I

CONTRACT No. LDPWRI-B/20299



## T 2.2: RETURNABLE SCHEDULE

	Document Name		Returnable document	
1.	Fully completed Form of Offer	□Yes	🗆 No	
2.	Priced Bills of Quantities	□Yes	🗆 No	
3.	Record of Addenda to tender documents	□Yes	🗆 No	
4.	Proposed amendments and qualifications	□Yes	🗆 No	
5.	Proof of specific goals for award of the preference points	□Yes	🗆 No	
6.	SBD 1. Invitation to Tender	□Yes	🗆 No	
7.	SBD 6.1: Reference Points claim form in terms of the Preferential Procurement Regulations 2022 or amended	□Yes	🗆 No	
8.	Declaration on the status of Administration compliance.	□Yes	🗆 No	
9.	Proof of CIDB class grading: 7GB or higher.	□Yes	🗆 No	
10.	Full CSD Report	□Yes	🗆 No	
11.	Declaration of current projects	□Yes	🗆 No	

CONTRACT No. LDPWRI-B/20299




# Declaration on the status of administrative compliance

Please indicate, by circling either **Yes or No**, whether the administrative information submitted with the original framework tender documents have changed or not. If yes, kindly provide the particulars below with any supporting documents.

• •		 	
	Signed	 Date	
	Name	Position	
	Enterprise		

CONTRACT No. LDPWRI-B/20299



# Record of Addenda to tender documents

We confirm that the following communications received from the Employer before the submission of this tender offer, amending the tender documents, have been taken into account in this tender offer:				
	Date	Title or Details		
1.				
2.				
3.				
4.				
5.				
6.				
7.				
8.				
9.				
10.				

Attach additional pages if more space is required.

Signed	 Date	
Name	 Position	
Tenderer	 	

#### CONTRACT No. LDPWRI-B/20299

.



#### **Proposed amendments and qualifications**


The Tenderer should record any deviations or qualifications he may wish to make to the tender documents in this Returnable Schedule. Alternatively, a tenderer may state such deviations and qualifications in a covering letter to his tender and reference such letter in this schedule.

The Tenderer's attention is drawn to clause 5.8 of SANS 10845-3 regarding the employer's handling of material deviations and qualifications.

Page Clause or item	Proposal
Signed	Date

C C		
Name	Pos	sition
Tenderer		

CONTRACT No. LDPWRI-B/20299



SBD 1

PART A: INVITATION TO BID

YOU ARE HEREBY INVITED TO BID FOR REQUIREMENTS OF THE LIMPOPO DEPARTMENT OF PUBLIC WORKS, ROADS AND INFRASTRUCTURE								
BID NUMBER:	LDPWRI-B/20299		CLOSING D	DATE	As per Tender Advert	CLOSI	NG TIME:	As per Tender Advert
DESCRIPTION	DEMOLITIONS,				AT PHAPHAN	IANI PI		
BID RESPONSE	DOCUMENTS MAY B	E DEPOSITED IN	THE BID BOX	SITUATED A	T (STREET ADD	RESS)		
	T OF PUBLIC WO							
Physical addre	ess: Corner River a	and Blaauwberg	Streets, La	danna, 069	9.			
BIDDING PROCE	EDURE ENQUIRIES N	IAY BE DIRECTED	то					
CONTACT PERS	ON	Mr. NJ Motsopye						
TELEPHONE NU	MBER	0152847126	E-MAIL AI	DDRESS		motsop	yen@dpw.limpop	o.gov.za
CONTACT PERS	ON (TECHNICAL)	Mr. K Modjadji						
TELEPHONE NU		083 673 5436	E-MAIL AI	DDRESS		Modjadj	jiM@dpw.limpopa	.gov.za
SUPPLIER INFO								
NAME OF BIDDE								
POSTAL ADDRE								
STREET ADDRE	SS							
TELEPHONE NU	MBER	CODE			NUMBER			
CELLPHONE NU	MBER							
E-MAIL ADDRES								
VAT REGISTRAT	TION NUMBER PLIANCE STATUS	TAX			CENTRAL			
SUPPLIER COM	PLIANCE STATUS	COMPLIANCE SYSTEM PIN:		OR	SUPPLIER DATABASE No:	MAA	١A	
ARE YOU THE REPRESENTA SOUTH AFRIC		Yes	No	BASED SI	A FOREIGN UPPLIER FOR SERVICES /WO		∐Yes [IF YES, ANSW	
GOODS /SER' OFFERED?	VICES /WORKS	[IF YES ENCLOS	E PROOF]	OFFERED	)?		QUESTIONNAI	
QUESTIONNAIR	E TO BIDDING FORE	IGN SUPPLIERS						
IS THE ENTITY A	RESIDENT OF THE	REPUBLIC OF SO	JTH AFRICA	(RSA)?				ES 🗌 NO
DOES THE ENTITY HAVE A BRANCH IN THE RSA?					ES 🗌 NO			
DOES THE ENTITY HAVE A PERMANENT ESTABLISHMENT IN THE RSA?					ES 🗌 NO			
DOES THE ENTITY HAVE ANY SOURCE OF INCOME IN THE RSA?					ES 🗌 NO			
IS THE ENTITY LIABLE IN THE RSA FOR ANY FORM OF TAXATION?								
IF THE ANSWER IS "NO" TO ALL OF THE ABOVE, THEN IT IS NOT A REQUIREMENT TO REGISTER FOR A TAX COMPLIANCE STATUS SYSTEM PIN CODE FROM THE SOUTH AFRICAN REVENUE SERVICE (SARS) AND IF NOT REGISTER AS PER 2.3 BELOW.								

CONTRACT No. LDPWRI-B/20299

## PART B: TERMS AND CONDITIONS FOR BIDDING

#### 1. BID SUBMISSION:

- 1.1. BIDS MUST BE DELIVERED BY THE STIPULATED TIME TO THE CORRECT ADDRESS. LATE BIDS WILL NOT BE ACCEPTED FOR CONSIDERATION.
- 1.2. ALL BIDS MUST BE SUBMITTED ON THE OFFICIAL FORMS PROVIDED-(NOT TO BE RE-TYPED) OR IN THE MANNER PRESCRIBED IN THE BID DOCUMENT.
- 1.3. THIS BID IS SUBJECT TO THE PREFERENTIAL PROCUREMENT POLICY FRAMEWORK ACT, 2000 AND THE PREFERENTIAL PROCUREMENT REGULATIONS, 2022, THE GENERAL CONDITIONS OF CONTRACT (GCC) AND, IF APPLICABLE, ANY OTHER SPECIAL CONDITIONS OF CONTRACT.
- 1.4. THE SUCCESSFUL BIDDER WILL BE REQUIRED TO FILL IN AND SIGN A WRITTEN CONTRACT FORM.

#### 2. TAX COMPLIANCE REQUIREMENTS

- 2.1 BIDDERS MUST ENSURE COMPLIANCE WITH THEIR TAX OBLIGATIONS.
- 2.2 BIDDERS ARE REQUIRED TO SUBMIT THEIR UNIQUE PERSONAL IDENTIFICATION NUMBER (PIN) ISSUED BY SARS TO ENABLE THE ORGAN OF STATE TO VERIFY THE TAXPAYER'S PROFILE AND TAX STATUS.
- 2.3 APPLICATION FOR TAX COMPLIANCE STATUS (TCS) PIN MAY BE MADE VIA E-FILING THROUGH THE SARS WEBSITE WWW.SARS.GOV.ZA.
- 2.4 BIDDERS MAY ALSO SUBMIT A PRINTED TCS CERTIFICATE TOGETHER WITH THE BID.
- 2.5 IN BIDS WHERE CONSORTIA / JOINT VENTURES / SUB-CONTRACTORS ARE INVOLVED, EACH PARTY MUST SUBMIT A SEPARATE TCS CERTIFICATE / PIN / CSD NUMBER.
- 2.6 WHERE NO TCS PIN IS AVAILABLE BUT THE BIDDER IS REGISTERED ON THE CENTRAL SUPPLIER DATABASE (CSD), A CSD NUMBER MUST BE PROVIDED.
- 2.7 NO BIDS WILL BE CONSIDERED FROM PERSONS IN THE SERVICE OF THE STATE, COMPANIES WITH DIRECTORS WHO ARE PERSONS IN THE SERVICE OF THE STATE, OR CLOSE CORPORATIONS WITH MEMBERS PERSONS IN THE SERVICE OF THE STATE."

#### NB: FAILURE TO PROVIDE / OR COMPLY WITH ANY OF THE ABOVE PARTICULARS MAY RENDER THE BID INVALID.

SIGNATURE OF BIDDER:	
CAPACITY UNDER WHICH THIS BID IS SIGNED: (Proof of authority must be submitted e.g. company resolution)	
DATE:	

CONTRACT No. LDPWRI-B/20299

SBD 4

## **BIDDER'S DISCLOSURE**

#### 1. PURPOSE OF THE FORM

Any person (natural or juristic) may make an offer or offers in terms of this invitation to bid. In line with the principles of transparency, accountability, impartiality, and ethics as enshrined in the Constitution of the Republic of South Africa and further expressed in various pieces of legislation, it is required for the bidder to make this declaration in respect of the details required hereunder.

Where a person/s are listed in the Register for Tender Defaulters and / or the List of Restricted Suppliers, that person will automatically be disqualified from the bid process.

#### 2. Bidder's declaration

2.1 Is the bidder, or any of its directors / trustees / shareholders / members / partners or any person having a controlling interest2 in the enterprise,

employed by the state?

#### YES/NO

2.1.1 If so, furnish particulars of the names, individual identity numbers, and, if applicable, state employee numbers of sole proprietor/ directors / trustees / shareholders / members/ partners or any person having a controlling interest in the enterprise, in table below.

Full Name	Identity Number	Name of Stat institution	e

- 2.2 Do you, or any person connected with the bidder, have a relationship with any person who is employed by the procuring institution? **YES/NO**
- 2.2.1 If so, furnish particulars:

.....

<sup>&</sup>lt;sup>2</sup> the power, by one person or a group of persons holding the majority of the equity of an enterprise, alternatively, the person/s having the deciding vote or power to influence or to direct the course and decisions of the enterprise.

#### CONTRACT No. LDPWRI-B/20299

- 2.3 Does the bidder or any of its directors / trustees / shareholders / members / partners or any person having a controlling interest in the enterprise have any interest in any other related enterprise whether or not they are bidding for this contract? **YES/NO**
- 2.3.1 If so, furnish particulars:

.....

#### 3 DECLARATION

I, the undersigned, (name)..... in submitting the accompanying bid, do hereby make the following statements that I certify to be true and complete in every respect:

- 3.1 I have read and I understand the contents of this disclosure;
- 3.2 I understand that the accompanying bid will be disqualified if this disclosure is found not to be true and complete in every respect;
- 3.3 The bidder has arrived at the accompanying bid independently from, and without consultation, communication, agreement or arrangement with any competitor. However, communication between partners in a joint venture or consortium3 will not be construed as collusive bidding.
- 3.4 In addition, there have been no consultations, communications, agreements or arrangements with any competitor regarding the quality, quantity, specifications, prices, including methods, factors or formulas used to calculate prices, market allocation, the intention or decision to submit or not to submit the bid, bidding with the intention not to win the bid and conditions or delivery particulars of the products or services to which this bid invitation relates.
- 3.4 The terms of the accompanying bid have not been, and will not be, disclosed by the bidder, directly or indirectly, to any competitor, prior to the date and time of the official bid opening or of the awarding of the contract.
- 3.5 There have been no consultations, communications, agreements or arrangements made by the bidder with any official of the procuring institution in relation to this procurement process prior to and during the bidding process except to provide clarification on the bid submitted where so required by the institution; and the bidder was not involved in the drafting of the specifications or terms of reference for this bid.
- 3.6 I am aware that, in addition and without prejudice to any other remedy provided to combat any restrictive practices related to bids and contracts, bids that are suspicious will be reported to the Competition Commission for investigation and possible imposition of administrative penalties in terms of section 59 of the Competition Act No 89 of 1998 and or may be reported to the National Prosecuting Authority (NPA) for criminal investigation and or may be restricted from conducting

<sup>&</sup>lt;sup>3</sup> Joint venture or Consortium means an association of persons for the purpose of combining their expertise, property, capital, efforts, skill and knowledge in an activity for the execution of a contract.

CONTRACT No. LDPWRI-B/20299

business with the public sector for a period not exceeding ten (10) years in terms of the Prevention and Combating of Corrupt Activities Act No 12 of 2004 or any other applicable legislation.

I CERTIFY THAT THE INFORMATION FURNISHED IN PARAGRAPHS 1, 2 and 3 ABOVE IS CORRECT.

I ACCEPT THAT THE STATE MAY REJECT THE BID OR ACT AGAINST ME IN TERMS OF PARAGRAPH 6 OF PFMA SCM INSTRUCTION 03 OF 2021/22 ON PREVENTING AND COMBATING ABUSE IN THE SUPPLY CHAIN MANAGEMENT SYSTEM SHOULD THIS DECLARATION PROVE TO BE FALSE.


Signature


Date

.....

Position

Name of bidder

CONTRACT No. LDPWRI-B/20299



#### SBD 6.1

#### PREFERENCE POINTS CLAIM FORM IN TERMS OF THE PREFERENTIAL PROCUREMENT REGULATIONS 2022

This preference form must form part of all tenders invited. It contains general information and serves as a claim form for preference points for specific goals.

#### NB: BEFORE COMPLETING THIS FORM, TENDERERS MUST STUDY THE GENERAL CONDITIONS, DEFINITIONS AND DIRECTIVES APPLICABLE IN RESPECT OF THE TENDER AND PREFERENTIAL PROCUREMENT REGULATIONS, 2022

#### 1. GENERAL CONDITIONS

- 1.1 The following preference point systems are applicable to invitations to tender:
  - the 80/20 system for requirements with a Rand value of up to R50 000 000 (all applicable taxes included); and
  - the 90/10 system for requirements with a Rand value above R50 000 000 (all applicable taxes included).

#### 1.2 To be completed by the organ of state

(delete whichever is not applicable for this tender).

- a) The applicable preference point system for this tender is the 90/10 preference point system.
- b) The applicable preference point system for this tender is the 80/20 preference point system.
- c) Either the 90/10 or 80/20 preference point system will be applicable in this tender. The lowest/ highest acceptable tender will be used to determine the accurate system once tenders are received.
- 1.3 Points for this tender (even in the case of a tender for income-generating contracts) shall be awarded for:
  - (a) Price; and
  - (b) Specific Goals.

CONTRACT No. LDPWRI-B/20299

#### 1.4 To be completed by the organ of state:

The maximum points for this tender are allocated as follows:

	POINTS
PRICE	80
SPECIFIC GOALS	20
Total points for Price and SPECIFIC GOALS	100

- 1.5 Failure on the part of a tenderer to submit proof or documentation required in terms of this tender to claim points for specific goals with the tender, will be interpreted to mean that preference points for specific goals are not claimed.
- 1.6 The organ of state reserves the right to require of a tenderer, either before a tender is adjudicated or at any time subsequently, to substantiate any claim in regard to preferences, in any manner required by the organ of state.

#### 2. **DEFINITIONS**

- (a) **"tender"** means a written offer in the form determined by an organ of state in response to an invitation to provide goods or services through price quotations, competitive tendering process or any other method envisaged in legislation;
- (b) "**price**" means an amount of money tendered for goods or services, and includes all applicable taxes less all unconditional discounts;
- (c) "rand value" means the total estimated value of a contract in Rand, calculated at the time of bid invitation, and includes all applicable taxes;
- (d) "tender for income-generating contracts" means a written offer in the form determined by an organ of state in response to an invitation for the origination of income-generating contracts through any method envisaged in legislation that will result in a legal agreement between the organ of state and a third party that produces revenue for the organ of state, and includes, but is not limited to, leasing and disposal of assets and concession contracts, excluding direct sales and disposal of assets through public auctions; and
- (e) "the Act" means the Preferential Procurement Policy Framework Act, 2000 (Act No. 5 of 2000).

CONTRACT No. LDPWRI-B/20299

#### 3. FORMULAE FOR PROCUREMENT OF GOODS AND SERVICES

#### 3.1. POINTS AWARDED FOR PRICE

#### 3.1.1 THE 80/20 OR 90/10 PREFERENCE POINT SYSTEMS

A maximum of 80 or 90 points is allocated for price on the following basis:

80/20 or 90/10  $Ps = 80\left(1 - \frac{Pt - P\min}{P\min}\right)$  or  $Ps = 90\left(1 - \frac{Pt - P\min}{P\min}\right)$ Where

Ps = Points scored for price of tender under consideration

Pt = Price of tender under consideration

Pmin = Price of lowest acceptable tender

#### 3.2. FORMULAE FOR DISPOSAL OR LEASING OF STATE ASSETS AND INCOME GENERATING PROCUREMENT

#### 3.2.1. POINTS AWARDED FOR PRICE

A maximum of 80 or 90 points is allocated for price on the following basis:

80/20 or 90/10  

$$Ps = 80\left(1 + \frac{Pt - P\max}{P\max}\right) \text{ or } Ps = 90\left(1 + \frac{Pt - P\max}{P\max}\right)$$

Where

Ps = Points scored for price of tender under consideration

Pt = Price of tender under consideration

Pmax = Price of highest acceptable tender

#### 4. POINTS AWARDED FOR SPECIFIC GOALS

- 4.1. In terms of Regulation 4(2); 5(2); 6(2) and 7(2) of the Preferential Procurement Regulations, preference points must be awarded for specific goals stated in the tender. For the purposes of this tender the tenderer will be allocated points based on the goals stated in table 1 below as may be supported by proof/ documentation stated in the conditions of this tender:
- 4.2. In cases where organs of state intend to use Regulation 3(2) of the Regulations, which states that, if it is unclear whether the 80/20 or 90/10 preference point system applies, an organ of state must, in the tender documents, stipulate in the case of—

4.3.

(a) an invitation for tender for income-generating contracts, that either the 80/20 or 90/10 preference point system will apply and that the highest acceptable tender will be used to determine the applicable preference point system; or

CONTRACT No. LDPWRI-B/20299

(b) any other invitation for tender, that either the 80/20 or 90/10 preference point system will apply and that the lowest acceptable tender will be used to determine the applicable preference point system,

then the organ of state must indicate the points allocated for specific goals for both the 90/10 and 80/20 preference point system.

#### Table 1: Specific goals for the tender and points claimed are indicated per the table below.

(Note to organs of state: Where either the 90/10 or 80/20 preference point system is applicable, corresponding points must also be indicated as such.

Note to tenderers: The tenderer must indicate how they claim points for each preference point system.)

The specific goals allocated points in terms of this tender	Number of points allocated (80/20 system) (To be completed by the organ of state)	Number of points claimed (80/20 system) (To be completed by the tenderer)
Persons who had no franchise in national elections prior to 1983 and 1993	6	
Women	3	
Disabled persons	2	
Promotion of SMMEs	2	
Enterprises located in Limpopo Province	4	
Promotion of youth	1	
South African owned enterprises	2	

#### DECLARATION WITH REGARD TO COMPANY/FIRM

4.4. Name of company/firm.....


- 4.5. Company registration number: .....
- 4.6. TYPE OF COMPANY/ FIRM
  - Partnership/Joint Venture / Consortium
  - One-person business/sole propriety
  - Close corporation
  - Public Company
  - Personal Liability Company
  - (Pty) Limited
  - Non-Profit Company
  - State Owned Company

[TICK APPLICABLE BOX]

#### CONTRACT No. LDPWRI-B/20299

- 4.7. I, the undersigned, who is duly authorised to do so on behalf of the company/firm, certify that the points claimed, based on the specific goals as advised in the tender, qualifies the company/ firm for the preference(s) shown and I acknowledge that:
  - i) The information furnished is true and correct;
  - ii) The preference points claimed are in accordance with the General Conditions as indicated in paragraph 1 of this form;
  - iii) In the event of a contract being awarded as a result of points claimed as shown in paragraphs
     1.4 and 4.2, the contractor may be required to furnish documentary proof to the satisfaction of the organ of state that the claims are correct;
  - iv) If the specific goals have been claimed or obtained on a fraudulent basis or any of the conditions of contract have not been fulfilled, the organ of state may, in addition to any other remedy it may have
    - (a) disqualify the person from the tendering process;
    - (b) recover costs, losses or damages it has incurred or suffered as a result of that person's conduct;
    - (c) cancel the contract and claim any damages which it has suffered as a result of having to make less favourable arrangements due to such cancellation;
    - (d) recommend that the tenderer or contractor, its shareholders and directors, or only the shareholders and directors who acted on a fraudulent basis, be restricted from obtaining business from any organ of state for a period not exceeding 10 years, after the *audi alteram partem* (hear the other side) rule has been applied; and
    - (e) forward the matter for criminal prosecution, if deemed necessary.

	SIGNATURE(S) OF TENDERER(S)
SURNAME AND NAME:	
DATE:	
ADDRESS:	



### **DECLARATION OF CURRENT PROJECTS**

Current value refers to current value of projects for both General Building (GB) and Civil Engineering (CE).

Please list the current projects which your company is busy executing in the table below.

If no projects at the moment the bidder must indicate/write on this table.

Misrepresentation of facts will render your bid non-responsive.


#### Table 1 List of current projects executed by the bidder

- 1. Do you have the current projects being executed Yes/No? (circle the correct answer)
- 2. Please note that it is compulsory to answer the question above and if the answer is yes, complete the table below. Failure by the service provider/bidder to answer the question above or complete the table below will render their proposal not responsive and will not be considered.


Project Description	Project Value	Start date	Planned end date	Client Name	Contact Person number

		1	

Signed	 Date	
Name	 Position	
Enterprise		



# THE CONTRACT



# PART C1: AGREEMENT AND CONTRACT DATA



# C1.1. FORM OF OFFER AND ACCEPTANCE

# Offer

The employer, identified in the acceptance signature block, has solicited offers to enter into a contract in respect of the following works:

# DEMOLITIONS, REFURBISHMENT AND ADDITIONS AT PHAPHAMANI PRIMARY SCHOOL IN JERUSALEM VILLAGE (KGOSI MAHLANGU), SEKHUKHUNE DISTRICT

The tenderer, identified in the offer signature block, has examined the documents listed in the tender data and addenda thereto as listed in the tender schedules, and by submitting this offer has accepted the conditions of tender.

By the representative of the tenderer, deemed to be duly authorized, signing this part of the Form of Offer and Acceptance, the tenderer offers to perform all of the obligations and liabilities of the contractor under the contract including compliance with all its terms and conditions according to their true intent and meaning for an amount to be determined in accordance with the conditions of contract identified in the contract data.

#### THE OFFERED TOTAL OF THE PRICE INCLUSIVE OF VALUE ADDED TAX IS (CONTRACT PRICE)

Rand (in words); R	

(in figures) R.....

This offer may be accepted by the employer by signing the acceptance part of this form of offer and acceptance and returning one copy of this document to the tenderer before the end of the period of validity stated in the tender data, whereupon the tenderer becomes the party named as the contractor in the conditions of contract identified in the contract data.

Signature(s)	 
Name(s)	 
Capacity	 
For the tenderer:	 
Name & signature of witness	 Date

# Acceptance (To be completed by the employer – not the bidder)

By signing this part of this Form of Offer and Acceptance, the *Employer* identified below accepts the tenderer's Offer. In consideration thereof, the *Employer* shall pay the Consultant the amount due in accordance with the *conditions of contract* identified in the Contract Data. Acceptance of the tenderer's Offer shall form an agreement between the *Employer* and the tenderer upon the terms and conditions contained in this agreement and in the contract that is the subject of this agreement.

The terms of the contract, are contained in:

Part C1	Agreements and Contract Data,	(which includes this Form of Offer and Acceptance	(ڊ
---------	-------------------------------	---	----

- Part C2 Pricing Data
- Part C3 Scope of Work

and drawings and documents (or parts thereof), which may be incorporated by reference into the above listed Parts.

Deviations from and amendments to the documents listed in the Tender Data and any addenda thereto listed in the Returnable Schedules as well as any changes to the terms of the Offer agreed by the tenderer and the *Employer* during this process of offer and acceptance, are contained in the Schedule of Deviations attached to and forming part of this Form of Offer and Acceptance. No amendments to or deviations from said documents are valid unless contained in this Schedule.

The tenderer shall within two weeks of receiving a completed copy of this agreement, including the Schedule of Deviations (if any), contact the *Employer's* agent (whose details are given in the Contract Data) to arrange the delivery of any securities, bonds, guarantees, proof of insurance and any other documentation to be provided in terms of the *conditions* of *contract* identified in the Contract Data. Failure to fulfil any of these obligations in accordance with those terms shall constitute a repudiation of this agreement.

Notwithstanding anything contained herein, this agreement comes into effect on the date when the tenderer receives one fully completed original copy of this document, including the Schedule of Deviations (if any). Unless the tenderer (now *Consultant*) within five working days of the date of such receipt notifies the *Employer* in writing of any reason why he cannot accept the contents of this agreement, this agreement shall constitute a binding contract between the Parties.

#### For the Employer

Signature	
Name	
Capacity	

Name and address of organization

#### Signature and Name of Witness

Signature	
Name	
Capacity	


## **Schedule of Deviations**

1 Subject	
Details	
0 Outlinet	
2 Subject	
Details	
3 Subject	·····
Details	
4 Subject	
Details	

By the duly authorised representatives signing this agreement, the *Employer* and the Tenderer agree to and accept the foregoing schedule of deviations as the only deviations from and amendments to the documents listed in the Tender Data and addenda thereto as listed in the returnable schedules, as well as any confirmation, clarification or changes to the terms of the offer agreed by the Tenderer and the *Employer* during this process of offer and acceptance.

It is expressly agreed that no other matter whether in writing, oral communication or implied during the period between the issue of the tender documents and the receipt by the tenderer of a completed signed copy of this Agreement shall have any meaning or effect in the contract between the parties arising from this agreement.

.....




# C2.1 CONTRACT DATA

The Conditions of Contract are clauses 1 to 41 of the **JBCC Series 2000 Principal Building Agreement (Edition 4.1 of March 2005)** published by the Joint Building Contracts Committee.

Copies of these conditions of contract may be obtained from the Association of South African Quantity Surveyors (011-3154140), Master Builders Association (011-205-9000; 057- 3526269) South African Association of Consulting Engineers (011-4632022) or South African Institute of Architects (051-4474909; 011-4860684; 053-8312003;)

The JBCC Principal Building Agreement makes several references to the Contract Data for specific data, which together with these conditions collectively describe the risks, liabilities, and obligations of the contracting parties and the procedures for the administration of the Contract. The Contract Data shall have precedence in the interpretation of any ambiguity or inconsistency between it and the JBCC Principal Building Agreement.

The contractor shall achieve in the performance of the contract the Contract Participation Goals (CPG) relating to the engagement of targeted enterprises as established in the CIDB Standard for Indirect Targeting for Enterprise Development through Construction Works Contracts Gazette Notice No. 36190 of 25 February 2013."



# PART C2: PRICING DATA

## C2.1 Pricing instruction

- The Bills of Quantities have been drawn up in accordance with the Standard System of Measuring Building Work in accordance with the provisions of the Model Bills of Quantities or Electrical Work, published by the South African Association of Quantity Surveyors, (July, 2005).
- The agreement is under the JBCC N/S Subcontractor Agreement for use with the JBCC PBA (Edition 4.1 code 2101 March 2005) form of contract with Preliminaries (Code 2103 May 2005) incorporating the State Provisions of cl 41.0.
- It will be assumed that prices included in the Bills of Quantities are based on Acts, Ordinances, Regulations, By-laws, International Standards and National Standards that were published 28 days before the closing date for tenders.
- The prices and rates in these Bills of Quantities are fully inclusive prices for the work described under the items. Such prices and rates cover all costs and expenses that may be required in and for the execution of the work described in accordance with the provisions of the Scope of Work, and shall cover the cost of all general risks, liabilities, and obligations set forth or implied in the Contract Data, as well as overhead charges and profit. These prices will be used as a basis for assessment of payment for additional work that may have to be carried out.
- An item against which no price is entered will be considered to be covered by the other prices or rates in the Bills of Quantities. A single lump sum will apply should a number of items be grouped together for pricing purposes.
- The Contract Data and the standard form of contract referenced therein must be studied for the full extent and meaning of each and every clause set out in Section 1 (Preliminaries) of the Bills of Quantities.
- The Bills of Quantities is not intended for the ordering of materials. Any ordering of materials, based on the Bills of Quantities, is at the Contractor's risk.
- The bidder shall set aside a minimum of 5 % of the project value for sub-contractor/s and determine the amount to be paid for the Contract Participation Goal (CPG).



# PART C2.2: BILLS OF QUANTITIES

		Quantity	Rate	Amount
SEC	CTION NO. 1			
BILI	L NO. 1			
PRE	ELIMINARIES NOTES			
PRE	AMBLES			
in the issue	E : The tenderer is referred to the relevant clauses e Model Preambles for Trades (2008 Edition) as ed by the Association of South African Quantity eyors before pricing this bill.			
<u>NOT</u>	<u>'ES</u>			
i)	The agreement is based on the JBCC Principal Building Agreement (version 4.1). The additions, deletions and alterations to the JBCC PBA and the <i>Principal Building Agreement: Contract</i> <i>Data</i> and these documents have been incorporated in the Contract section of this document. The tenderer is deemed to have referred to these documents for the full and meaning of each clause. The clauses are referred to by the number and heading only. Where standard clauses or options are not applicable to the contract such notifications or corrections are necessary are given under each relevant clause. Where an item is not relevant to this specific contract such item is marked. "N/A" signifying "Not Applicable".			
ii)	The Preliminaries for use with the JBCC Series 2000 Preliminaries prepared by the Joint Building Contracts Committee, edition code 2103 March 2005 and shall be deemed to be incorporated herein			
iii)	Tenderers are referred to the abovementioned documents for the full intent and meaning of each clause thereof (hereinafter referred to by heading and clause number only) for which such allowance must be made as may be considered necessary			
	Carried Forward on No. 1		R	
PREI Bill N	LIMINARIES AND GENERAL lo. 1 minaries and General			

	Brought Forward		R	
	iv) Where standard clause or alternatives are not entirely applicable to this contract such modification, corrections or supplements as will apply are given under each relevant clause heading			
	<ul> <li>Where any item is not relevant to this specific contract such item is marked N/A (signifying "not applicable")</li> </ul>			
	vi) If Alternative A as set out in clause B10.3 hereinafter is to be used for the adjustment of the preliminaries each item priced is to be allocated to one or more of the three categories, where "F" denotes a fixed amount (amount not to be varied) "V" denotes an amount variable in proportion to value and "T" denotes an amount in proportion to time.			
	PRICING OF PRELIMINARIES			
	Items not priced in these Preliminaries shall be deemed to be included elsewhere in these Bills of Quantities.			
	SECTION A: JBCC PRINCIPAL BUILDING AGREEMENT - (Edition 4.1, March 2005)			
	<b>DEFINITIONS AND INTERPRETATION (A1)</b>			
1/1/1	Clause 1.0			
	F: V: T:	Item		
	OFFER, ACCEPTANCE AND PERFORMANCE OBLIGATIONS (A2)			
1/1/2	Clause 2.0			
	F: T:	Item		
	DOCUMENTS (A3)			
1/1/3	Clause 3.0			
	F: T:	ltem		
	Carried Forward		R	
	Section No. 1 PRELIMINARIES AND GENERAL Bill No. 1 Preliminaries and General			

	Brought Forward		R	
	DESIGN RESPOSIBILITY (A4)			
1/1/4	Clause 4.0			
	<u>F</u> : V:			
	Т:	Item		
	EMPLOYERS AGENTS (A5)			
1/1/5	Clause 5.0			
	F: V:	Item		
	SITE REPRESENTATIVE (A6)			
1/1/6	Clause 6.0			
	F: V: T:	Item		
	COMPLIANCE WITH LAWS AND REGULATIONS (A7)			
1/1/7	Clause 7.0			
	F:			
	T:	Item		
	INSURANCE AND SECURITY			
	WORKS RISK (A8)			
1/1/8	Clause 8.0			
	F: V:			
	Т:	Item		
	INDEMNITIES (A9)			
1/1/9	Clause 9.0			
	F: V: T:	Item		
		litem		
	Carried Forward		R	
	Section No. 1			
	PRELIMINARIES AND GENERAL Bill No. 1			
	Preliminaries and General			

	Brought Forward		R		
	WORKS INSURANCES (A10)				
1/1/10	Clause 10.0				
	F: V:	16			
	Т:	Item			
	LIABILITY INSURANCES (A11)				
1/1/11	Clause 11.0				
	F: T:	Item			
	EFFECTING INSURANCES (A12)				
1/1/12	Clause 12.0				
	F: V:				
	Т:	Item			
	NO CLAUSE (A13)				
1/1/13	Clause 13.0				
	F: T:	ltem			
	SECURITY (A14)				
1/1/14	Clause 14.0				
	F: V:	ltow			
	Т:	Item			
	Carried Forward		R		
	Section No. 1 PRELIMINARIES AND GENERAL				
	Bill No. 1 Preliminaries and General				
		I	I		

	Brought Forward		R	
	EXECUTION			
	PREPARATION FOR AND EXECUTION OF THE WORKS (A15)			
1/1/15	Clause 15.0			
	F: T:	Item		
	ACCESS TO THE WORKS (A13)			
1/1/16	Clause 16.0			
	F: T:	Item		
	CONTRACT INSTRUCTION (A17)			
1/1/17	Clause 17.0			
	F: T:	Item		
	SETTING OUT OF THE WORKS (A18)			
1/1/18	Clause 18.0			
	F: T:	Item		
	ASSIGNMENT (A19)			
1/1/19	Clause 19.0			
	F: T:	Item		
	NOMINATED SUBCONTRACTORS (A20)			
1/1/20	Clause 20.0			
	F: T:	Item		
	Carried Forward Section No. 1 PRELIMINARIES AND GENERAL Bill No. 1		R	
	Preliminaries and General			

	Brought Forward		R	
	SELECTED SUBCONTRACTORS (A21)			
1/1/21	Clause 21.0			
	F: T:	ltem		
	EMPLOYERS DIRECT CONTRACTORS (A22)			
1/1/22	Clause 22.0			
	F: T:	ltem		
	CONTRACTORS DOMESTIC SUBCONTRACTORS (A23)			
1/1/23	Clause 23.0			
	F: V: T:	ltem		
	COMPLETION			
	PRACTICAL COMPLETION (A24)			
1/1/24	Clause 24.0 Contract Period: The period commencing on actual <b>Site</b> hand over date to the <b>Contractor</b> and ending on the date of <b>Practical Completion</b> or authorised extensions thereto including all Annual Industrial Holiday Periods, Sundays and Public Holidays.			
	F: V: T:	ltem		
	WORKS COMPLETION (A25)			
1/1/25	Clause 25.0			
	F: T:	ltem		
	Carried Forward		R	
	Section No. 1 PRELIMINARIES AND GENERAL Bill No. 1 Preliminaries and General			

	Brought Forward		R	
	FINAL COMPLETION (A26)			
1/1/26	Clause 26.0			
	F: T:	Item		
	LATENT DEFECT'S LIABILITY PERIOD (A27)			
1/1/27	Clause 27.0			
	F: T:	Item		
	SECTIONAL COMPLETION (A28)			
1/1/28	Clause 28.0			
	F: T:	ltem		
	REVISION OF THE DATE FOR PRACTICAL COMPLETION (A29)			
1/1/29	Clause 29.0			
	F: T:	Item		
	PENALTY FOR LATE OR NON-COMPLETION (A30)			
1/1/30	Clause 30.0			
	F: T:	Item		
	PAYMENT			
	INTERIM PAYMENT TO THE CONTRACTOR (A31)			
1/1/31	Clause 31.0			
	F: T:	ltem		
	Carried Forward Section No. 1 PRELIMINARIES AND GENERAL Bill No. 1 Preliminaries and General		R	

	Brought Forward		R		
	ADJUSTMENT OF THE CONTRACT VALUE (A32)				
1/1/32	Clause 32.0				
	F:	ltem			
	RECOVERY OF EXPENSE AND/OR LOSS (A33)				
1/1/33	Clause 33.0				
	F:	Item			
	FINAL ACCOUNT AND FINAL PAYMENT (A34)				
1/1/34	Clause 34.0				
	F: V: T:	Item			
	PAYMENT TO OTHER PARTIES (A35)				
1/1/35	Clause 35.0				
	F: T:	Item			
	CANCELLATION				
	CANCELLATION BY EMPLOYER - CONTRACTOR'S DEFAULT (A36)				
1/1/36	Clause 36.0				
	F: T:	Item			
	CANCELLATION BY EMPLOYER - LOSS AND DAMAGE (A37)				
1/1/37	Clause 37.0				
	F:	ltem			
	Carried Forward		R		
	Section No. 1 PRELIMINARIES AND GENERAL Bill No. 1 Preliminaries and General				
					I

	Brought Forward		R	
	CANCELLATION BY CONTRACTOR - EMPLOYER'S DEFAULT (A38)			
1/1/38	Clause 38.0			
	F: T:	ltem		
	CANCELLATION - CESSATION OF THE WORKS (A39)			
1/1/39	Clause 39.0			
	F: T:	ltem		
	CANCELLATION - CESSATION OF THE WORKS (A39)			
1/1/40	Clause 39.0			
	F: T:	ltem		
	<u>DISPUTE</u>			
	SETTLEMENT OF DISAGREEMENTS AND DISPUTES (A40)			
1/1/41	Clause 40.0			
	F: T:	ltem		
	SUBSTITUTE PROVISIONS			
	STATE CLAUSES (A41)			
1/1/42	Clause 41.0			
	F: T:	ltem		
	Carried Forward		R	
	Section No. 1 PRELIMINARIES AND GENERAL Bill No. 1 Preliminaries and General			

	Brought Forward		R	
	SCHEDULE OF VARIABLES (A42)			
1/1/43	Clause 42.0			
	F: T:	ltem		
	AGREEMENT			
	AGREEMENT			
1/1/44	Clause			
	F: T:	ltem		
	Information necessary for completion of those clauses contained in the schedule which are necessary for tender purposes is given hereunder			
	CONTRACT DETAILS			
	Works Description:			
	Demolitions of administration block and 08 classrooms, renovations of 6 classrooms, 20 enviro-loo seats and the construction of small administration block, 4 classrooms, 2 Grade R classrooms, 4 waterborne toilet seats including all related external works			
	Site Description:			
	Phaphamani Secondary School Mpudulle, Monsterlus Groblersdal, Sekhukhune, Limpopo			
	Work for installation by direct contractors: <b>TBC</b>			
	Carried Forward		R	
	Section No. 1 PRELIMINARIES AND GENERAL Bill No. 1 Preliminaries and General			

	Brought Forward		R	
	This agreement is for a government contract: Yes			
	Date on which possession of the site is intended to be given: <b>TBC</b>			
	Period for the commencement of the works after the contractor takes possession of the site: <b>10 days</b>			
	Completions in sections are required: <b>No</b>			
	Intended date of practical completion and the penalty per calender day for the works as a whole:			
	R 4 550.00			
	Contract duration : <b>18 months</b> including national builder's break			
	SPECIAL COMPLETION REQUIREMENTS			
	Beneficial occupation dates: <b>TBC</b>			
	Tenant Installations beneficial occupation			
	F V T			
1/1/45	Arbitration rules as recommended by the Association of Arbitrators (SA)			
	F V T	Item		
1/1/46	The law applicable to this agreement shall be that of South Africa			
	F V	ltem		
	Carried Forward		R	
	Section No. 1 PRELIMINARIES AND GENERAL Bill No. 1			
	Preliminaries and General			

	Brought Forward		R	
	INSURANCES			
1/1/47	Contract works insurance to be effected by: Contractor			
	For the amount of: The <b>Contract Sum</b> plus 20% with deductible of R20 000.00			
	Notwithstanding the provisions of Clause 41.3.2, the first amount deductible will be for the <b>Contractor's</b> account			
	SASRIA insurance required:			
	F: T:	ltem		
1/1/48	Public liability insurance to be effected by <b>Contractor</b> For the amount of: R 10 000 000.00 With a deductible of: R 10 000.00 per claim			
	F: T:	ltem		
	DOCUMENT			
	Waivers of contractors lien is required: <b>Yes</b>			
	Number of construction document copies to be supplied free of charge: <b>3</b>			
	Number of days for submission of priced documents: <b>TBA</b>			
	Notwithstanding the provisions of the above clause, no payments will be certified unless the priced documents are agreed with the Quantity Surveyors.			
	JBCC Engineering General Conditions are to be included in the documents: <b>No</b>			
	Alternative if contract value is not adjusted using Contract Price Adjustment Provision: <b>N/A</b>			
	Tender Price is requested for Fixed Rates.			
	Carried Forward Section No. 1 PRELIMINARIES AND GENERAL Bill No. 1		R	
	Preliminaries and General			

Brought Forward	R	
Details of changes made to the provision of JBCC standard documentation:		
The Contractor shall issue a Tax Invoice immediately to enable the Employer to process payment.		
Carried Forward	R	
Section No. 1 PRELIMINARIES AND GENERAL Bill No. 1 Protection and Company		
Preliminaries and General		

	Brought Forward		R	
	SECTION B: PRELIMINARIES			
	Definition and interpretation (B1)			
1/1/49	Definition and interpretation (B1.1 - B1.6.5)			
	F: T:	ltem		
	Documents (B2)			
1/1/50	Checking of documents (B2.1)			
	F: T:	ltem		
1/1/51	These bills of quantities contain pages and annexures as indexed on the flyleaf			
	The items in these bills of quantities are to be read and priced in conjunction with the descriptions regarded as amplified by the Model Preambles for Trades as recommended and published by the Association of South African Quantity Surveyors, 2008 edition, and no claim arising from brevity of description of items fully described in the said Model Preambles for Trades will be entertained.			
	F: T:	ltem		
1/1/52	Provisional bills of quantities (B2.2)			
	F: T:	ltem		
1/1/53	Availability of construction documentation for contracts based on provisional bills of quantities (B2.3)			
	F: T:	ltem		
1/1/54	Interests of agents (B2.4)			
	F: T:	ltem		
	Carried Forward		R	
	Section No. 1 PRELIMINARIES AND GENERAL Bill No. 1 Preliminaries and General		ĸ	

	Brought Forward		R		
1/1/55	Priced documents (B2.5)				
	F: V:				
	Т:	Item			
1/1/56	Tender submission (B2.6)				
	F: V: T:	Item			
		nem			l
1/1/57	Notwithstanding anything contained in this clause tenders shall be valid for a period of 90 days from the closing date of tenders				
	F: V:	Itom			
	Т:	Item			
	<u>The site (B3)</u>				
1/1/58	Defined works area (B3.1)				
	F: T:	ltem			
1/1/59	The area of the works to be occupied by the contractor, any restriction on the area and the limit of access or exit will be pointed out to the contractor by the principal agent at the official site briefing meeting.				
	Site Meeting Date: <b>TBC</b> The meeting will be held at: <b>TBC</b> Tenderers are advise to arrive at least one hour earlier for the briefing meeting in order to avoid delays related to locating the venue.				
	F: V: T:	ltem			
4/4/00					
1/1/60	Inspection of the site (B3.3)				
	F: T:	Item			
	<b>_ _</b> .				
	Carried Forward Section No. 1 PRELIMINARIES AND GENERAL Bill No. 1 Preliminaries and General		R		
					I

	Brought Forward		R	
1/1/61	A compulsory briefing meeting with representatives of the Employer will not take place due to the Covid-19 Lockdown restrictions. However, tenderers are welcomed to make arrangements to visit the site on a non-compulsory basis at the Phaphamani Primary School			
	F: T:	Item		
1/1/62	Existing premises occupied (B3.4)			
	F: T:	Item		
1/1/63	Previous work - dimensional accuracy (B3.5)			
	F: T:	Item		
1/1/64	Previous work - defects (B3.6)			
	F: T:	Item		
1/1/65	Services - known (B3.7)			
	F: T:	Item		
1/1/66	Services - unknown (B3.8)			
	F: T:	Item		
1/1/67	Protection of trees etc (B3.9)			
	F: T:	Item		
1/1/68	Articles of value (B3.10)			
	F: T:	ltem		
	Carried Forward		R	
	Section No. 1 PRELIMINARIES AND GENERAL Bill No. 1 Preliminaries and General			

	Brought Forward		R	
1/1/69	Inspection of adjoining properties etc (B3.11)			
	F:			
	Т:	Item		
	Management of contract (B4)			
1/1/70	Management of the works (B4.1)			
	The contractor is to submit with his tender a synopsis of the proposed management team envisaged for this project.			
	F: V:			
	Т:	Item		
1/1/71	Programme for the works			
	The contractor is to submit with his tender a detailed program outlining the envisaged programming of the works			
	F: V:			
	Т:	ltem		
1/1/72	Progress meetings (B4.3)			
	F: T:	ltem		
1/1/73	Technical meetings (B4.4)			
	F: T:	ltem		
	Samples and shop drawings and manufacturer's instructions (B5)			
1/1/74	Samples of materials (B5.1)			
	F: T:	ltem		
1/1/75	Workmanship samples (B5.2)			
	F: T:	Item		
	Carried Forward Section No. 1 PRELIMINARIES AND GENERAL Bill No. 1 Preliminaries and General		R	

1/1/76       Shop drawings (85.3)       F:       Item         F:       V:       Item <b>Temporary works and plant (B6)</b> Item         1/1/77       Deposits and fees (86.1)       Item         F:       V:       Item         1/1/77       Deposits and fees (86.2)       Item         1/1/78       Enclosure of the works (86.2)       Item         1/1/79       Advertising (86.3)       Item         1/1/79       Advertising (86.3)       Item         1/1/80       Plant, equipment, sheds and offices (86.4)       Item         1/1/80       Plant, equipment, sheds and offices (86.4)       Item         1/1/81       Main notice board (86.5)       Item         1/1/81       Main notice board (86.5)       Provision shall be made for 1 set of Professional boards         Lettering shall include 1 logo not exceeding 200 x 200mm per consultant and contractor all in colour and 1       Limpopo Department of Education chromadek signage board that must be 2 x 4m.         F:       Y:       Item         1/1/82       Subcontractors notice board (86.6)       F:         F:       Y:       Item         1/1/82       Subcontractors notice board (86.6)       F:         F:       Y:       Item	R		Brought Forward	
T:				1/1/76
Image:				
1/1/77       Deposits and fees (B6.1)       Item         F:		Item		
F:       V:       Item         1/1/78       Enclosure of the works (B6.2)       Item         F:       V:       Item         1/1/78       Enclosure of the works (B6.2)       Item         1/1/79       Advertising (B6.3)       Item         1/1/79       Advertising (B6.3)       Item         1/1/79       Advertising (B6.3)       Item         1/1/70       Plant, equipment, sheds and offices (B6.4)       Item         1/1/80       Plant, equipment, sheds and offices (B6.4)       Item         1/1/80       Plant, equipment, sheds and offices (B6.4)       Item         1/1/81       Main notice board (B6.5)       Item         1/1/82       Subcontractors notice board (B6.6)       Item         1/1/82       Subcontractors notice board (B6.6)       Item			<u>B6)</u>	
Timeson       Item         1/1/78       Enclosure of the works (B6.2)         Fimmeson       Vimmeson         Timeson       Vimmeson         1/1/79       Advertising (B6.3)         Fimmeson       Vimmeson         Timeson       Vimmeson         Timeson       Vimmeson         1/1/79       Advertising (B6.3)         Fimmeson       Vimmeson         Timeson       Vimmeson         Timeson       Vimmeson         Timeson       Vimmeson         1/1/80       Plant, equipment, sheds and offices (B6.4)         Fimmeson       Vimmeson         Timeson       Vimmeson         Timeson       Vimmeson         1/1/80       Plant, equipment, sheds and offices (B6.4)         Fimmeson       Vimmeson         Timeson       Vimmeson         Timeson       Vimmeson         1/1/81       Main notice board (B6.5)         Provision shall be made for 1 set of Professional boards         Lettering shall include 1 logo not exceeding 200 x         200mm per consultant and contractor all in colour and 1         Limpopo Department of Education chromadek signage         board that must be 2 x 4m.         Fimmeson				1/1/77
1/1/78       Enclosure of the works (B6.2)       Item         F:		Item		
F:		nem		
T:       Item         1/1/79       Advertising (B6.3)         F:				1/1/78
1/1/79       Advertising (B6.3)       Image: state st		Item		
F:				1/1/79
T:       Item         1/1/80       Plant, equipment, sheds and offices (B6.4)       Item         F:				1/1//5
F:		Item		
T:       Item         1/1/81       Main notice board (B6.5)         Provision shall be made for 1 set of Professional boards       Item         Lettering shall include 1 logo not exceeding 200 x       200mm per consultant and contractor all in colour and 1         Limpopo Department of Education chromadek signage       Item         F:       Item         1/1/82       Subcontractors notice board (B6.6)         F:       Item			ffices (B6.4)	1/1/80
1/1/81       Main notice board (B6.5)         Provision shall be made for 1 set of Professional boards         Lettering shall include 1 logo not exceeding 200 x         200mm per consultant and contractor all in colour and 1         Limpopo Department of Education chromadek signage         board that must be 2 x 4m.         F:				
Provision shall be made for 1 set of Professional boards         Lettering shall include 1 logo not exceeding 200 x         200mm per consultant and contractor all in colour and 1         Limpopo Department of Education chromadek signage         board that must be 2 x 4m.         F:		Item		
Lettering shall include 1 logo not exceeding 200 x         200mm per consultant and contractor all in colour and 1         Limpopo Department of Education chromadek signage         board that must be 2 x 4m.         F:				1/1/81
200mm per consultant and contractor all in colour and 1         Limpopo Department of Education chromadek signage         board that must be 2 x 4m.         F:			et of Professional boards	
Limpopo Department of Education chromadek signage board that must be 2 x 4m.         F:				
F:V:     Item       1/1/82     Subcontractors notice board (B6.6)       F:V:     V:				
T:         Item           1/1/82         Subcontractors notice board (B6.6)           F:         V:				
F:V:		Item		
			6.6)	1/1/82
T:				
		Item		
	_			
Carried Forward R Section No. 1	R		Carried Forward	
PRELIMINARIES AND GENERAL Bill No. 1			AL	
Preliminaries and General				

	Brought For	ward	R	
	Temporary services (B7)			
1/1/83	Location (B7.1)			
	F: V: T:	Item		
1/1/84	Water (B7.2)			
	Alternative A			
	F: T:	Item		
1/1/85	Electricity (B7.3)			
	Alternative A			
	F: T:	Item		
1/1/86	Telecommunication equipment (B7.4)			
	Alternative A			
	F: V: T:	Item		
1/1/87	Ablution facilities (B7.5)			
	Alternative A			
	F: V: T:	Item		
		nem		
1/1/88	Prime cost amounts (B8)			
1/ 1/00	Responsibility for prime cost amounts (B8.1) F:			
	T:	Item		
	Attendance on N/S Subcontractors (B9)			
1/1/89	General attendance (B9.1)			
	F: V:			
	T:	Item		
	Carried For	ward	R	
	Section No. 1 PRELIMINARIES AND GENERAL Bill No. 1 Preliminaries and General			

	Brought Forward		R	
1/1/90	Special attendance (B9.2)			
	F: V:	14		
	Т:	Item		
1/1/91	Commissioning - Fuel, water and power (B9.3)			
	F: T:	Item		
	Financial aspects (B10)			
	Statutory taxes, duties and levies (B10.1)			
	F: V:			
	Т:	Item		
1/1/92	Provision for Value Added Tax (VAT) is made in the Final Summary			
	F: T:	ltem		
1/1/93	Payment of preliminaries (B10.2)			
	F: T:	ltem		
1/1/94	Adjustment of preliminaries (B10.3)			
	F: T:	Item		
1/1/95	Payment certificate cash flow (B10.4)			
	F: T:	Item		
1/1/96	Contractor information supply (B10.5)			
	F: T:	ltem		
	Carried Forward		R	
	Section No. 1 PRELIMINARIES AND GENERAL Bill No. 1 Broliminarios and Conoral			
	Preliminaries and General			

		Brought Forward		R	
	<u>General (B11)</u>				
1/1/97	Protection of works (B11.1)				
	F: V: T:		Item		
1/1/98	Protection/isolation of existing/sectiona works (B11.2)	lly occupied			
	F: V: T:		ltem		
1/1/99	Site security (B11.3) F:V:				
	F: T:		ltem		
1/1/100	Notice before covering work (B11.4) F:V:				
	T:		ltem		
1/1/101	Disturbance (B11.5) F:V:				
	T:		Item		
1/1/102	Works cleaning and clearing (B11.6) F:V:				
	T:		ltem		
1/1/103	Vermin (B11.7) F: V:				
	Т:		ltem		
1/1/104	Overhand work (B11.8) F:V:				
	Т:		Item		
		Carried Forward		Р	
	Section No. 1 PRELIMINARIES AND GENERAL Bill No. 1 Preliminaries and General	Carrieu Forwaru		R	

		Brought Forward	R	
	Schedule of variables (B12)			
1/1/105	Pre-tender information (B12.1)			
	F: V: T:		em	
	Information necessary for elections and those clauses contained in the schedule necessary for tender purposes is given Where no information is given it shall m no details or specific requirements are a the clause is not relevant to this specific	e which are hereunder. ean that either available or that		
1/1/106	12.1.1 Provisional bills of quantities (B The quantities are provisional: N			
	F: V: T:	It	em	
1/1/107	12.1.2 Availability of construction docum Construction documentation is no			
	F: V: T:		em	
1/1/108	12.1.3 Interest of agents (B2.4)			
	F: V: T:		em	
1/1/109	12.1.4 Defined works area (B3.1)			
	F: V: T:	It	em	
1/1/110	12.1.5 Geotechnical investigation (B3.2	2)		
	F: V: T:		em	
1/1/111	12.1.6 Existing premises occupied (B3	.4)		
	F: V: T:			
	••••••	It	em	
		Carried Forward	R	
	Section No. 1 PRELIMINARIES AND GENERAL Bill No. 1 Preliminaries and General			

	Brought Forward		R	Τ
1/1/112	12.1.7 Services - known (B3.7)			
	F: T:	Item		
1/1/113	12.1.8 Protection of trees (B3.9)			
	F: T:	Item		
1/1/114	12.1.9 Inspection of adjoining properties (B3.11)			
	F: T:	Item		
1/1/115	12.1.10 Enclosure of the works (B6.2)			
	F: T:	Item		
1/1/116	12.1.11 Offices (B6.4.3)			
	F: T:	Item		
1/1/117	12.1.12 Main notice board (B6.5)			
	Provision shall be made for 1 set of Professional boards			
	Lettering shall include 1 logo not exceeding 200 x 200mm per consultant and contractor all in colour and 1 Limpopo Department of Education chromadek signage board that must be 2 x 4m.			
	F: T:	Item		
1/1/118	12.1.13 Subcontractors notice board (B6.6) A notice board is required: <b>Yes</b>			
	F: T:	Item		
				$\downarrow$
	Carried Forward		R	
	Section No. 1 PRELIMINARIES AND GENERAL Bill No. 1			
	Preliminaries and General			

	Brought Forward		R	
1/1/119	12.1.14 Water (B7.2) Alternative Selected: <b>A</b>			
	The contractor shall make provision for water connection requirements that will enable them to carry out works around the site. The contractor shall apply for all necessary supply connections requirements with the Local Authority. Should the local authority refuse services supply to site, the contractor shall connect to any other existing services pointed to him by the Principal Agent in the same manner that the Local authority would have supplied services to site ie in compliance with the specifications of the Local authority.			
	F: T:	Item		
1/1/120	12.1.15 Electricity (B7.3) Alternative selected: <b>A</b>			
	The contractor shall make provision for electrical power connection requirements that will enable them to carry out works around the site. The contractor shall apply for all necessary supply connections requirements with the Local authority. The contractor shall connect to any other existing services pointed to him by the Principal Agent in the same manner that the Local authority would have supplied services to site ie in compliance wit the specifications of the Local authority.			
	F: T:	ltem		
	Carried Forward		R	
	Section No. 1 PRELIMINARIES AND GENERAL Bill No. 1 Preliminaries and General			

	Brought Forward		R	
1/1/121	12.1.16 Telecommunications (B7.4) Alternative selected: <b>A</b>			
	The contractor shall make provision for telephone connection requirements that will enable them to carry out works around the site. The contractor shall apply for all necessary supply connections requirements with the relevant Agency. Should the Agency refuse services supply to site, the contractor shall connect to any other existing services pointed to him by the Principal Agent in the same manner that the Agency would have supplied services to site ie in compliance wit the specifications of the Agency.			
	F: T:	Item		
1/1/122	12.1.17 Ablution facilities (B7.5) Alternative selected: <b>A</b>			
	The contractor shall make provision for sewer connection requirements that will enable them to carry out works around the site. The contractor shall apply for all necessary supply connections requirements with the Local authority. The contractor shall connect to any other existing services pointed to him by the Principal Agent in the same manner that the Local authority would have supplied services to site ie in compliance wit the specifications of the Local authority.			
	F: T:	ltem		
1/1/123	12.1.8 Special attendance (B9.2)			
	F: T:	ltem		
1/1/124	12.1.19 Protection of the works (B11.1)			
	F: T:	Item		
	Carried Forward		R	
	Section No. 1 PRELIMINARIES AND GENERAL Bill No. 1 Preliminaries and General			

	Brought Forward		R	[	
1/1/125	12.1.20 Protection of existing/sectionally occupied works (B11.2) Protection is required: <b>Yes</b>				
	The contractor shall conduct an as built survey (photographic and written) prior to commencing works. All damage caused by the Contractor during the contract shall be rectified at the Contractors cost.				
	F: T:	Item			
1/1/126	12.1.21 Disturbance (B11.5)				
	F: T:	Item			
1/1/127	Post tender information (B12.2)				
	F: T:	Item			
1/1/128	12.2.1 Payment of preliminaries Alternative selected: (A or B)				
	F: T:	Item			
1/1/129	12.2.2 Adjustment of preliminaries Alternative selected: (A or B)				
	F: T:	Item			
1/1/130	12.2.3 Additional agreed preliminaries items				
	F: T:	ltem			
	Carried Forward		R		
	Section No. 1 PRELIMINARIES AND GENERAL Bill No. 1				
	Preliminaries and General				

	Brought Forward	<u> </u>	R	
	SECTION C: SPECIFIC PRELIMINARIES			
1/1/131	GUARANTEE			
	Where guarantees are called for, the contractor shall obtain a written guarantee, addressed to the employer, from the firm supplying the materials and/or doing the work and shall deliver same to the principal agent on the certified completion of the contract. The guarantee shall state that workmanship, materials and installation are guaranteed for a specified period from the date of certified completion of the contract, and that any defects that may arise during the specified period shall be made good at the expense of the firm supplying the materials and/or doing the work, upon written notice from the principal agent to do so. This guarantee will not be enforced if the work is damaged by structural defects in the building in which case the responsibility for replacement shall rest entirely with the contractor unless found to be as a result of a design fault.			
	F: T:	Item		
1/1/132	SHOP DRAWINGS			
	The contractor and/or nominated/selected sub- contractor shall prepare and submit, at his own expense, three (3) copies of shop drawings of all fabricated work, working or setting out drawings shop details and schedules to the principal agent for approval prior to commencement of manufacture. Correction of shop drawings shall not constitute a change in scope of work unless the contractor notifies the Principal Agent in writing within seven (7) calender days and shall not proceed with fabrication until so authorised by the principal agent			
	F: T:	Item		
	Carried Forward		R	
	Section No. 1 PRELIMINARIES AND GENERAL Bill No. 1 Preliminaries and General			

	Brought Forward		R	
1/1/133	SAMPLES			
	Samples are physical examples furnished by the contractor to illustrate materials, equipment or workmanship and to establish standards by which the work will be judged. The contractor shall furnish without delay such samples and "mock ups" as may be called for by the Principal Agent, who may reject all material and workmanship not corresponding with the approved samples.			
	Samples must be submitted in duplicate or as instructed and must allow a reasonable time for their consideration.			
	Samples must be properly labelled with the project name and location, contractor's name, the type, finish composition of materials date of submission and the contract document reference in which the project is identified.			
	F: T:	Item		
1/1/134	SITE INSTRUCTIONS			
	Site instructions issued are to be recorded in triplicate in a site instruction book which is to be maintained on site by the contractor.			
	Site instructions to the various sub-contractors may be issued only by the Principal Agent and must be issued via the contractor.			
	Copies of all site instructions issued are to be submitted for the principal agent and the quantity surveyors within two (2) days of issue.			
	F: T:	Item		
	Carried Forward		R	
	Section No. 1 PRELIMINARIES AND GENERAL Bill No. 1			
	Preliminaries and General			

	Brought Forward		R	
1/1/135	OVERTIME			
	Should overtime be required to be worked for any reason whatsoever, the costs of such overtime are to be borne by the contractor unless the Principal Agent has specifically authorised in writing, prior to the execution thereof, that costs for such overtime are to be borne by the employer.			
	F: T:	ltem		
1/1/136	CO-OPERATION OF CONTRACTOR FOR COST CONTROL			
	It is specifically agreed that the contractor accepts the obligation of assisting the professional consultants in implementing proper cost control in an effort to prevent the final building cost from exceeding the budget.			
	It is specifically agreed that the professionals and the contractor will endeavour to agree and sign off variations within sixty days of them arising.			
	F: T:	ltem		
1/1/137	SITE LEVELS			
	Before commencement of the works, the contractor shall carry out and provide the principal agent, for approval, a survey of the existing site levels in sufficient details to enable the preparation of a final account.			
	F: T:	ltem		
1/1/138	PROPRIETARY BRANDED PRODUCTS			
	The contractor shall take delivery of, handle, store, use apply and/or fix all proprietary branded products in strict accordance with the manufacturers' instruction after consultation with the manufacturer's authorised representative			
	F: V: T:	Item		
	Carried Forward		R	_
	Section No. 1 PRELIMINARIES AND GENERAL Bill No. 1			
	Preliminaries and General			

	Brought Forward		R	
1/1/139	AS BUILT DRAWINGS			
	The position of construction breaks and the extent of individual concrete pours are to be recorded by the contractor on the structural engineer's drawings and are to be submitted to the principal agent and the structural engineer for their records.			
	F: T:	Item		
1/1/140	OCCUPATIONAL HEALTH AND SAFETY ACT			
	In terms of the Occupational Health and Safety Regulations promulgated on 18 July 2003 and any latest editions/amendments, it will be expected from the contractor to comply fully with and adhere to all such regulations pertaining to this project as no claims in this regard will be entertained.			
	F: V: T:	Item		
1/1/141	COVID-19 RELATED ITEMS			
	In terms of the latest Covid-19 regulations and requirements, it will be expected from the contractor to comply fully with and adhere to all such regulations pertaining to this project as no claims in this regard will be entertained.			
	F: V: T:	Item		
	Carried to Final Summary Section No. 1		R	
	PRELIMINARIES AND GENERAL Bill No. 1			
	Preliminaries and General			

ltem No		Quantity	Rate	Amount
	SECTION NO. 2			
	BILL NO. 1			
	EARTHWORKS (PROVISIONAL)			
	PREAMBLES			
	NOTE : The tenderer is referred to the relevant clauses in the Model Preambles for Trades (2008 Edition) as issued by the Association of South African Quantity Surveyors before pricing this bill.			
	SUPPLEMENTARY PREAMBLES			
	Supplementary preamble items described in Bill No. 1, shall equally apply to this Bill.			
	GENERAL NOTES TO TENDERERS			
	General notes, described in Bill No.1, shall equally apply to this Bill.			
	NOTES			
	Carting away of excavated material			
	Descriptions of carting away of excavated material shall be deemed to include loading excavated material onto trucks directly from the excavations or, alternatively, from stock piles situated on the building site			
	Filling			
	Notwithstanding the reference to prescribed multiple handling in clause 1 page 6 of the Standard System of Measuring Building Work, prices for filling and backfilling shall include for all selection and any multiple handling of material			
	Excavations measured in successive depths of 2m.			
	Carried Forward		R	
	Section No. 2 4 CLASSROOM BLOCK Bill No. 1 Earthworks			

	Brought Forward			R	
	SITE CLEARANCE ETC				
	Site clearance				
2/1/1	Digging up and removing rubbish, debris, vegetation, hedges, shrubs and trees not exceeding 200mm girth, bush, etc	m2	457		
	EXCAVATIONS				
	Excavation in earth not exceeding 2m deep				
2/1/2	Trenches	m3	104		
	Extra over excavations in earth to trenches and holes for				
2/1/3	Excavation in soft rock	m3	10		
2/1/4	Excavation in hard rock	m3	5		
	Back excavation of vertical sides of excavation in earth for working space including backfilling compacted to 93% Mod AASHTO density				
	CARTING AWAY OF EXCAVATED MATERIAL				
	<u>Note:</u>				
	Description of carting away of excavated material shall be deemed to include loading excavated material onto trucks directly from the excavations or , alternatively, from stock piles situated on the building site.				
2/1/5	Extra over all excavation for carting away surplus material from excavation and / or stockpile on site to a dumping site to be located by the Contractor	m3	57		
	RISK OF COLLAPSE OF EXCAVATIONS				
	Risk of collapse to side of excavation in earth not exceeding 1,5m deep				
2/1/6	Trenches and holes	m2	298		
	Carried Forward Section No. 2 4 CLASSROOM BLOCK Bill No. 1 Earthworks			R	

	Brought Forward			R	
	Keeping excavations free of water				
2/1/7	Keeping excavations free of water		Item		
	FILLING, ETC.				
	Earth filling obtained from the excavations and/or prescribed stock piles on site compacted to 93% Mod AASHTO density in layers not exceeding 150mm thick				
2/1/8	Backfilling to trenches, holes, etc	m3	53		
2/1/9	Under floors, steps, pavings, etc	m3	222		
	Imported gravel filling (G7) stabilise with 2-3% cement compacted to 93% Mod AASHTO density in layers not exceeding 150mm thick				
2/1/10	Backfilling to trenches, holes, etc	m3	16		
2/1/11	Under floors, steps, pavings, etc	m3	49		
	Filling supplied by the Contractor under floors, trenches, etc.				
2/1/12	Sub-base filling (G5) from excavations under solid floors, steps, etc. compacted to 95% modified AASHTO density in layers not exceeding 150mm thick	m3	49		
	COMPACTION OF SURFACES				
2/1/13	Prepare ground surface by scarifying sub-grade, rip and re-compact 150mm to 90% modified AASHTO density	m2	413		
	<u>WEED KILLERS, INSECTICIDES, TERMITES, etc.</u>				
	Protection against termites, ants, etc				
2/1/14	Under floors etc including forming and poisoning shallow furrows against foundation walls etc, filling in furrows and ramming	m2	413		
2/1/15	To bottom and sides of excavated trenches, Holes, etc.	m2	402		
2/1/13	To bollom and sides of excavaled trenches, holes, etc.	1112	402		
	Carried Forward to Summary of Section No.			R	
	Section No. 2 4 CLASSROOM BLOCK				
	Bill No. 1 Earthworks				
				l	

ltem No		Quantity	Rate	Amount
	BILL NO. 2			
	CONCRETE, FORMWORK AND REINFORCEMENT			
	PREAMBLES			
	NOTE : The tenderer is referred to the relevant clauses in the Model Preambles for Trades (2008 Edition) as issued by the Association of South African Quantity Surveyors before pricing this bill.			
	SUPPLEMENTARY PREAMBLES			
	Supplementary preamble items described in Bill No. 1, shall equally apply to this Bill.			
	Cost of tests			
	The costs of making, storing and testing of concrete test cubes as required under clause 7, "Tests" of SANS 1200 G, shall include the cost of providing cube moulds necessary for the purpose, for testing costs and for submitting reports on the tests to the principal agent. The testing shall be undertaken by an independent firm or institution nominated by the contractor to the approval of the principal agent. (Test cubes are measured separately)			
	<u>Formwork</u>			
	Descriptions of formwork shall be deemed to include use and waste only (except where described as "left in" or "permanent"), for fitting together in the required forms, wedging, plumbing and fixing to true angles and surfaces as necessary to ensure easy release during stripping and for reconditioning as necessary before re- use. The vertical strutting shall be carried down to such construction as is sufficiently strong to afford the required support without damage and shall remain in position until the newly constructed work is able to support itself.			
	Carried Forward		R	
	Section No. 2 4 CLASSROOM BLOCK Bill No. 2 Concrete, Formwork and Reinforcement			
	C4 2/4			

Brought Forward	R	
Formwork to soffits of solid slabs, etc. shall be deemed to be to slabs not exceeding 250mm thick unless otherwise described. Formwork to soffits of slabs,		
beams, etc. shall be deemed to be propped up exceeding 1,5m and not exceeding 3,5m high unless otherwise described.		
Formwork to sides of bases, pile caps, ground beams, etc. will only be measured where it is prescribed by the engineer for design reasons. Formwork necessitated by irregularity or collapse of excavated faces will not be measured and the cost thereof shall be deemed to be		
included in the allowance for taking the risk of collapse of the sides of the excavations, provision for which is made in "Earthworks".		
The Tenderer is to note that for the "off-shutter" concrete finish shall be in accordance with the architectural specification 616 CON-140: Smooth + fair		
finish:- Degree of accuracy: I		
<ul> <li>Finish: Smooth and even</li> <li>Form facing material to produce a smooth, hard, uniform texture on the concrete</li> </ul>		
<ul> <li>Steel faced formwork. Joints grout-tight.</li> <li>Panels shall be as large as practicable and arranged in a regular pattern as a feature of the surface</li> </ul>		
<ul> <li>Formwork tie holes: to the approval of the architect</li> <li>Repair imperfections: not allowed. Tie bolt holes</li> </ul>		
<ul> <li>shall be patched</li> <li>Not permitted: blowholes, small fins, bulges, irregularities, voids, honeycombing, segregation</li> </ul>		
and other large defects. Concrete surfaces: No further treatment to form a smooth finish of uniform texture, appearance and colour		
Structural Concrete		
Tenderers are referred to the Structural Engineer's - Standard Specifications which should be read before		
pricing this trade in particular, but also the other trades. The use of extenders, fly-ash, etc. are clearly described on this drawing.		
Carried Forward	R	
Section No. 2 4 CLASSROOM BLOCK		
Bill No. 2 Concrete, Formwork and Reinforcement		

	Brought Forward			R	
	GENERAL NOTES TO TENDERERS				
	General notes, described in Bill No.1, shall equally apply to this Bill.				
	UNREINFORCED CONCRETE CAST AGAINST EXCAVATED SURFACES				
	<u>15Mpa/19mm concrete</u>				
2/2/1	Blinding	m3	5		
	REINFORCED CONCRETE CAST AGAINST EXCAVATED SURFACE				
	25MPa/19mm Concrete				
2/2/2	Strip footings	m3	26		
	REINFORCED CONCRETE CAST IN FORMWORK				
	20Mpa/19mm concrete				
2/2/3	Concrete Apron cast to fall etc,	m3	9		
	25MPa/19mm Concrete				
2/2/4	Surface beds cast in panels	m3	42		
	TEST BLOCKS				
	Notes:				
	Concrete strength test cubes, label and send to an approved laboratory for testing, pay all charges and submit report to the Regional Representative. Only successful tests will be paid for (Provisional)				
2/2/5	Making and testing 150 x 150 x 150mm concrete strength test cube (Provisional)	No	39		
	Carried Forward			R	
	Section No. 2 4 CLASSROOM BLOCK Bill No. 2 Concrete, Formwork and Reinforcement				

	Brought Forward	[		R	
	SUNDRIES TO CONCRETE				
	Surface treatment				
2/2/6	Power float top surface of concrete surface bed to a true and even level finish	m2	413		
	ROUGH FORMWORK (DEGREE OF ACCURACY <u>II)</u>				
	Rough formwork to sides				
2/2/7	Edges, risers, ends and reveals not exceeding 300mm high or wide	m	174		
	MOVEMENTS JOINTS ETC,				
	Saw cuts Joints				
2/2/8	3 x 30mm In saw cut joints in floors	m	73		
	Expansion joints				
2/2/9	10mm soft board or similar approved between concrete and brick wall	m	87		
	REINFORCEMENT (PROVISIONAL)				
	High and mild tensile steel reinforcement to structural concrete work				
2/2/10	All diameter bars	t	2		
	Fabric reinforcement:				
2/2/11	Type 245 fabric reinforcement in concrete surface beds, slabs, etc.	m2	326		
	Convied Ferryard to Comparent of Continue No.			_	
	Carried Forward to Summary of Section No. Section No. 2			R	
	4 CLASSROOM BLOCK Bill No. 2				
	Concrete, Formwork and Reinforcement				

ltem No		Quantity	Rate	Amount
	BILL NO. 3			
	MASONRY			
	PREAMBLES			
	NOTE : The tenderer is referred to the relevant clauses in the Model Preambles for Trades (2008 Edition) as issued by the Association of South African Quantity Surveyors before pricing this bill.			
	SUPPLEMENTARY PREAMBLES			
	Supplementary preamble items described in Bill No. 1, shall equally apply to this Bill.			
	GENERAL NOTES TO TENDERERS			
	General notes, described in Bill No.1, shall equally apply to this Bill.			
	Sizes in descriptions			
	Where sizes in descriptions are given in brick units, "one brick" shall represent the length and "half brick" the width of a brick			
	Hollow walls etc			
	Descriptions of hollow walls shall be deemed to include leaving every fifth perpend of the bottom course of the external skin open as a weep hole. Walls in two skins described as "bagged and sealed" shall be deemed to include having the outer face of the inner skin bagged with 1:6 cement and sand mixture and sealed with two coats "Brickseal" bitumen emulsion waterproofing coating.			
	Face bricks			
	Bricks shall be ordered timeously to obtain uniformity in size and colour			
	Carried Forward Section No. 2 4 CLASSROOM BLOCK Bill No. 3 Masonry		R	

	Brought Forward			R	
	Pointing				
	Descriptions of recessed pointing to fair face brickwork and face brickwork shall be deemed to include square recessed, hollow recessed, weathered pointing, etc				
	BRICKWORK IN FOUNDATION				
	Brickwork in 73mm burnt clay masonry units class NFP in Class II mortar, laid in stretcher bond with 10mm flush joints				
2/3/1	One brick wall	m2	112		
	SUPERSTRUCTURE BRICKWORK				
	Brickwork of NFP brick in class II mortar laid in stretcher bond with 10mm flush joints				
2/3/2	One brick wall	m2	338		
2/3/3	Half brick wall, in beamfilling	m2	14		
	FACE BRICKWORK				
	Bricks shall be ordered timeously to obtain uniformity in size and colour				
	"Corobrick" face bricks (Colour: TBC) with PC sum amount of R 4 500.00 per thousand bricks delivered to site (excluding VAT) manufactured in accordance with SANS 227-2007, bedded and jointed in Class II mortar and pointed with recessed 6mm joints in both directions				
2/3/4	Extra over brickwork for face brickwork in foundations (Provisional)	m2	224		
2/3/5	Extra over brickwork for face brickwork in superstructure	m2	252		
2/3/6	Extra over brickwork for face brickwork in brick-on-edge header course lintel	m	44		
2/3/7	Extra over brickwork for face brickwork in brick-on-edge header course sills, bedded in mortar and set slightly sloped	m	41		
	Carried Forward Section No. 2			R	
	Section No. 2 4 CLASSROOM BLOCK Bill No. 3 Masonry				
		I	I	II	1

	Brought Forward			R	
2/3/8	Extra over brickwork for face brickwork in beamfilling	m2	14		
	BRICKWORK SUNDRIES				
	Brickwork reinforcement				
2/3/9	150mm Wide reinforcement built in horizontally.	m	1 651		
	<u>"Allied concrete" or similar approved prestressed</u>				
2/3/10	100 x 70mm Lintels in lengths not exceeding 3m	m	52		
2/3/11	175 x 70mm Lintels in lengths not exceeding 3m	m	4		
	Turning pieces				
2/3/12	110mm Wide turning piece to flat brick lintels	m	44		
	<u>Air bricks etc</u>				
2/3/13	Set of 2 240 x 155mm Terracota air bricks as per architects specification	No	4		
	Roof ties				
2/3/14	30 x 1.2mm galvanised steel strapping, built into wall for 5 courses and minimum 800mm to be fixed to trusses	No	78		
	MOVEMENTS JOINTS ETC,				
	Expansion joints				
2/3/15	30mm softboard between vertical brick surfaces not exceeding 300mm wide	m2	22		
	Carried Forward to Summary of Section No.			R	
	Section No. 2 4 CLASSROOM BLOCK				
	Bill No. 3 Masonry				

BILL NO. 4				
WATERPROOFING				
PREAMBLES				
NOTE : The tenderer is referred to the relevant clauses in the Model Preambles for Trades (2008 Edition) as issued by the Association of South African Quantity Surveyors before pricing this bill.				
SUPPLEMENTARY PREAMBLES				
Supplementary preamble items described in Bill No. 1, shall equally apply to this bill.				
GENERAL NOTES TO TENDERERS				
General notes, described in Bill No.1, shall equally apply to this Bill.				
DAMP PROOFING OF WALLS AND FLOORS				
<u>One layer of 375 micron "Consol Plastic Brikgrip</u> DPC" embossed damp proof course				
Under walls	m2	3		
Under cills, etc.	m2	9		
<u>One layer of 250 micron "USB Green" or similar</u> approved dampproof membrane sealed at laps with PVC self -adhesive tape				
Under surface beds.	m2	413		
JOINTS SEALANTS, ETC.				
Mastic grey polysulphide sealing compound including raking out of joints filler as necessary				
3 x 30mm In saw cut joints in floors	m	73		
10mm Isolation Joints between surface bed concrete and brick wall	m	87		
Carried Forward to Summary of Section No.			R	
Section No. 2 4 CLASSROOM BLOCK Bill No. 4 Waterproofing				
	PREAMBLES         NOTE: The tenderer is referred to the relevant clauses in the Model Preambles for Trades (2008 Edition) as issued by the Association of South African Quantity Surveyors before pricing this bill.         SUPPLEMENTARY PREAMBLES         Supplementary preamble items described in Bill No. 1, shall equally apply to this bill.         GENERAL NOTES TO TENDERERS         General notes, described in Bill No.1, shall equally apply to this Bill.         DAMP PROOFING OF WALLS AND FLOORS         One layer of 375 micron "Consol Plastic Brikgrip DPC" embossed damp proof course         Under walls         Under cills, etc.         One layer of 250 micron "USB Green" or similar approved dampproof membrane sealed at laps with PVC self -adhesive tape         Under surface beds.         JOINTS SEALANTS, ETC.         Mastic grey polysulphide sealing compound including raking out of joints filler as necessary         3 x 30mm In saw cut joints in floors         10mm Isolation Joints between surface bed concrete and brick wall         Carried Forward to Summary of Section No. 2         CatassROOM BLOCK	PREAMBLES         NOTE : The tenderer is referred to the relevant clauses in the Model Preambles for Trades (2008 Edition) as issued by the Association of South African Quantity Surveyors before pricing this bill.         SUPPLEMENTARY PREAMBLES         Supplementary preamble items described in Bill No. 1, shall equally apply to this bill.         GENERAL NOTES TO TENDERERS         General notes, described in Bill No. 1, shall equally apply to this Bill.         DAMP PROOFING OF WALLS AND FLOORS         One layer of 375 micron "Consol Plastic Brikgrip DPC" embossed damp proof course         Under walls       m2         Under cills, etc.       m2         One layer of 250 micron "USB Green" or similar approved dampproof membrane sealed at laps with PVC self - adhesive tape         Under surface beds.       m2         JOINTS SEALANTS, ETC.       Mastic grey polysulphide sealing compound including raking out of joints filler as necessary         3 x 30mm In saw cut joints in floors       m         10mm Isolation Joints between surface bed concrete and brick wall       m         Section No. 2       4 CLASSROOM BLOCK         Bill No. 4       Kastic Action No.	PREAMBLES         NOTE : The tenderer is referred to the relevant clauses in the Model Preambles for Trades (2008 Edition) as issued by the Association of South African Quantity Surveyors before pricing this bill.         SUPPLEMENTARY PREAMBLES         Supplementary preamble items described in Bill No. 1, shall equally apply to this bill.         GENERAL NOTES TO TENDERERS         General notes, described in Bill No.1, shall equally apply to this Bill.         DAMP PROOFING OF WALLS AND FLOORS         One layer of 375 micron "Consol Plastic Brikgrip DPC" embossed damp proof course         Under walls       m2         Under walls       m2         One layer of 250 micron "USB Green" or similar approved dampproof membrane sealed at laps with PVC self -adhesive tape         Under surface beds.       m2         JOINTS SEALANTS, ETC.         Mastic grey polysulphide sealing compound including raking out of joints filler as necessary         3 x 30mm In saw cut joints in floors       m         3 x 30mm In saw cut joints in floors       m         Orm Isolation Joints between surface bed concrete and brick wall       m         Mastic Grey Dolysulphide Sealing compound including raking out of joints filler as necessary       m         3 x 30mm In saw cut joints in floors       m         South Kool LOCK Bill No. 4       m	PREAMBLESNOTE : The tenderer is referred to the relevant clauses in the Model Preambles for Trades (2008 Edition) as issued by the Association of South African Quantity Surveyors before pricing this bill.SUPPLEMENTARY PREAMBLESSupplementary preamble items described in Bill No. 1, shall equally apply to this bill.GENERAL NOTES TO TENDERERSGeneral notes, described in Bill No. 1, shall equally apply to this Bill.DAMP PROOFING OF WALLS AND FLOORSOne layer of 375 micron "Consol Plastic Brikgrip DPC" embossed damp proof courseUnder wallsm2Under wallsm2One layer of 250 micron "USB Green" or similar approved dampproof membrane sealed at laps with PVC self-adhesive tapeUnder surface beds.m2413JOINTS SEALANTS, ETC.Mastic grey polysulphide sealing compound including raking out of joints filler as necessary3 x 30mm In saw cut joints in floorsm3 x 30mm In saw cut joints in floorsm6xrried Forward to Summary of Section No.RSection No. 2 4 CLASSROOM BLOCK Bill No. 4

ltem No			Quantity	Rate	Amount
	BILL NO. 5				
	ROOF COVERINGS				
	PREAMBLES				
	NOTE : The tenderer is referred to the relevant clauses in the Model Preambles for Trades (2008 Edition) as issued by the Association of South African Quantity Surveyors before pricing this bill.				
	SUPPLEMENTARY PREAMBLES				
	Supplementary preamble items described in Bill No. 1, shall equally apply to this bill.				
	GENERAL NOTES TO TENDERERS				
	General notes, described in Bill No.1, shall equally apply to this Bill.				
	ROOF SHEETING				
	Similar Approved				
	0.6mm thick "Brownbuilt Klip-lok light Industrial" galvanised troughed roof sheeting with "Chromadek - Traffic Green" finish on one side, and 0.6mm galvanised steel accessories fixed to timber purlins or rails fixed in strict accordance to the manufacturer's instructions and fixed by an approved erector. A written and approved five (5) year guarantee of water-tightness shall be issued after approval of roofs by the manufacturer				
2/5/1	Roof sheeting pitch not exceeding 25 degrees	m2	483		
2/5/2	550mm girth Ridge capping, 3 times bent and notched on site to suit roof profile	m	35		
2/5/3	550mm girth Hip capping, 3 times bent and notched on site to suit roof profile.	m	20		
	Carried Forward Section No. 2			R	
	4 CLASSROOM BLOCK Bill No. 5 Roof Coverings				

	Brought Forward		R	
	ROOF AND WALL INSULATION			
	Similar Approved			
	Sisalation "Bubble Foil" aluminium foil binded			
	insulation			
2/5/4	135mm thick Insulation laid over purlins (at approximately 750mm centres), fixed concurrent with sheeting with and including galvanised steel accessories m2	483		
	Carried Forward to Summary of Section No.		R	
	Section No. 2 4 CLASSROOM BLOCK			
	Bill No. 5 Roof Coverings			
	C/ 2/13			

ltem No		Quantity	Rate	Amount
	BILL NO. 6			
	CARPENTRY AND JOINERY			
	PREAMBLES			
	NOTE : The tenderer is referred to the relevant clauses in the Model Preambles for Trades (2008 Edition) as issued by the Association of South African Quantity Surveyors before pricing this bill.			
	SUPPLEMENTARY PREAMBLES			
	Supplementary preamble items described in Bill No. 1, shall equally apply to this bill.			
	GENERAL NOTES TO TENDERERS			
	General notes, described in Bill No.1, shall equally apply to this Bill.			
	Joinery			
	Descriptions of frames shall be deemed to include frames, transoms, mullions, rails, etc.			
	Descriptions of hardwood joinery shall be deemed to be fixed with hardened steel nails or shot pins to brickwork or concrete.			
	<u>Fixing</u>			
	Items described as nailed shall be deemed to be fixed with hardened steel nails or shot pins to brickwork or concrete			
	Decorative laminate finish			
	Laminate finish shall be glued under pressure. Edge strips shall be butt jointed at junctions with adjacent similar finish			
	<u>Timber</u>			
	All softwood to be South African Pine			
	Carried Forward		R	
	Section No. 2 4 CLASSROOM BLOCK Bill No. 6 Carpentry and Joinery			

Brought Forward	R	
Descriptions		
Items described as "bolted" shall be deemed to exclude the bolts and include the holes unless otherwise described.		
Where the fixing of members is not stated it shall mean the nailing of one timber member to another.		
The term "planted on" shall mean the nailing of one timber member to another		
The term "screwed on" shall mean the countersunk screwing of one timber member to another.		
The term "screwed on and pelleted" shall mean the screwing of one timber member to another with the heads of screw sunk and pelleted.		
The term "plugged" shall mean the countersunk screwing of a timber member to and including plastic plugs in brickwork or concrete.		
The term "plugged and pelleted" shall mean the screwing of a timber member to and including plastic plugs in brickwork or concrete with heads of screw sunk and pelleted.		
Shelving, etc. described as screwed to steel must be fixed from underside and prices are to include for countersunk drilling through the steel for screw fixing.		
Descriptions of floors, ceilings, joinery, etc. shall be deemed to include for all square cutting		
Descriptions of items given in linear metre shall be deemed to include for mitres, stopped ends, fitted intersections, etc.		
Descriptions of rounded angles, rebates, grooves, chamfers, moulded edges, etc. shall be deemed to include for angles, ends, etc.		
Carried Forward	R	
Section No. 2 4 CLASSROOM BLOCK Bill No. 6		
Carpentry and Joinery		

	Brought Forward			R	Γ
	ROOFS, ETC				
	Plate nailed timber roof truss construction				
	The following is applicable in respect of roof trusses:				
	All timber to be sawn softwood in accordance with V4 or M4 as defined in SABS 563 or SABS 1245.				
	Metal connector plates shall have a minimum yield strength of 228 MPa and a minimum ultimate tensile strength of 330 Mpa with hot-dip galvanised finish.				
	All joints to be close fitted butt joints.				
	Trusses shall be designed by a registered supplier of prefabricated trusses who shall issue an Engineers Certificate upon completion of the installation.				
	The dimensions in the descriptions of the trusses are nominal and actual measurements are to be obtained on site before design or fabrication commences.				
	Tenderers must study the roof plan and sections as attached to the back of these bills of quantities and must obtain prices from a qualified and registered roof truss supplier as no claims in this regard will be entertained.				
	Roof trusses				
2/6/1	Design, supply, take delivery, temporary store, hoist in position and erect plate nailed timber roof trusses, purlins, gang boarding, temporary and permanent bracing, etc (measured on plan)	m2	403		
	Sawn softwood				
2/6/2	38 x 114mm Wall plates	m	94		
	Sundries				
2/6/3	Two coats creosote on sawn timbers	m2	35		
	Carried Forward Section No. 2 4 CLASSROOM BLOCK			R	
	Bill No. 6 Carpentry and Joinery				

	Brought Forward		R	
	Similar Approved			
	"Everite FC77" Fascia and badge boards			
	DOORS ETC			
	<u>44mm thick solid R&amp;F panel meranti timber doors</u> with masonite backing with 15 horizontal slates on both sides hung to steel frames			
2/6/4	914 x 2032mm single door No	4		
	WINDOWS			
	Similar Approved			
	"Nutec" fibre cement window cills			
2/6/5	150mm x 15mm thick fibre cement Window sill set flat and slightly projecting, with window sill lug screwed to underside of sill at 400mm centres, minimum of 75mm from end of window sill and bedded in 1:4 cement sand mortar with plastic slip joints at end of sills at plaster reveals and projecting from finished face of wall, all as per manufacturer's recommendations	41		
	Carried Forward to Summary of Section No.		R	
	Section No. 2 4 CLASSROOM BLOCK			
	Bill No. 6 Carpentry and Joinery			

ltem No		Quantity	Rate	Amount
	BILL NO. 7			
	CEILINGS, PARTITIONS AND ACCESS FLOORING			
	PREAMBLES			
	NOTE : The tenderer is referred to the relevant clauses in the Model Preambles for Trades (2008 Edition) as issued by the Association of South African Quantity Surveyors before pricing this bill.			
	SUPPLEMENTARY PREAMBLES			
	Supplementary preamble items described in Bill No. 1, shall equally apply to this bill.			
	GENERAL NOTES TO TENDERERS			
	General notes, described in Bill No.1, shall equally apply to this Bill.			
	<u>Fixing</u>			
	Items described as "plugged" shall be deemed to include screwing to fibre, plastic or metal plugs at not exceeding 500mm centres, and where described as "bolted", the bolts have been given elsewhere.			
	Items described as "nailed" shall be deemed to be fixed with hardened steel nails or pins, or to be shot-pinned, to brickwork or concrete			
	Ceilings & Bulkheads			
	Unless otherwise described ceilings shall be deemed to be horizontal			
	<u>Steel components</u>			
	All steel components for ceilings, partitions, etc are to be galvanised in accordance with SANS 121			
	Carried Forward		R	
	Section No. 2 4 CLASSROOM BLOCK Bill No. 7			
	Ceilings, Partitions and Access Flooring			

	Brought Forward			R	
	Proprietary suspended ceilings				
	Hangers, suspension grids, "lay-in" panels, etc are to be in accordance with the manufacturers' recommendations				
	Where electrical light fittings, diffusers, panels etc are units of the same dimensions as the suspension grid described and allowance must be made in the rates accordingly for their support inclusive of any flexibility in setting out that may be required (ceiling panels have not been deducted and pricing is to take cognisance thereof)				
	Suspension systems				
	Where suspensions of ceilings require a sub-grid, the tenderer should include in his rates for the sub-grid. The design of the sub-grid support is not specified, the tenderer is to obtain the necessary requirements and recommendations for a safe installation from the board and suspension system manufacturer to the satisfaction of the structural engineer.				
	NAILED UP CEILINGS				
	FIBRE - CEMENT BOARDS				
	Similar Approved				
	6mm "Everite Nutec" Fibre-cement boards, jointed with and including galvanised H-type primed pressed steel jointing strips, including brandering as per architect's specifications				
2/7/1	2400 x 1200mm x 6mm Horizontal ceilings, fixed to and including 38 x 38mm sawn softwood brandering at maximum 400mm centres using 38mm long galvanised nails	m2	310		
	CORNICES				
	"Rhino" plasterboard cornice				
2/7/2	75mm Coved cornice, plugged to brickwork	m	202		
	Carried Forward			P	
	Section No. 2 4 CLASSROOM BLOCK Bill No. 7 Ceilings, Partitions and Access Flooring			R	
	Centrys, Farmons and Access Flooring				

	Brought Forward			R	
	SUNDRIES				
	Extra over for Trap Doors				
2/7/3	Extra over ceiling for 600 x 600mm trap door of 38 x 50mm wrought softwood rebated framing, with one 38 x 38mm sawn softwood cross brander covered with ceiling board and fitted flush in opening	No	4		
	CEILING INSULATION				
	Insulation				
2/7/4	125mm thick Glass wool insulation blanket closely fitted and laid on top of ceiling panels, all in strict accordance with the manufacturer's specifications.	m2	310		
	Carried Forward to Summary of Section No.			R	
	Section No. 2 4 CLASSROOM BLOCK				
	Bill No. 7 Ceilings, Partitions and Access Flooring				

ltem No		Quantity	Rate	Amount
	BILL NO. 8			
	IRONMONGERY			
	PREAMBLES			
	NOTE : The tenderer is referred to the relevant clauses in the Model Preambles for Trades (2008 Edition) as issued by the Association of South African Quantity Surveyors before pricing this bill.			
	SUPPLEMENTARY PREAMBLES			
	Supplementary preamble items described in Bill No. 1, shall equally apply to this bill.			
	GENERAL NOTES TO TENDERERS			
	General notes, described in Bill No.1, shall equally apply to this Bill.			
	Where ironmongery is described as plugged, prices are to include for screwing to and including approved patent plugs in concrete or brickwork with plaster or tiled finish, etc.			
	Proprietary items			
	Where applicable the manufacturers' names or product catalogue titles are given in sub-headings preceding the items			
	Prices are to be based on the specific products/articles specified. If tenderers wish to offer alternative products/articles for certain items, these items are to be clearly marked and the alternative specification given with supporting brochures etc clarifying the features of the products/articles offered			
	On request returnable samples are to be provided to the principal agent for consideration			
	Carried Forward		R	
	Section No. 2 4 CLASSROOM BLOCK Bill No. 8 Ironmongery			

	Duction by Farming			R	
	Brought Forward			ĸ	
	Finishes to ironmongery				
	Where applicable finishes to ironmongery are indicated by suffixes in accordance with the following list: BS Satin bronze lacquered CH Chromium plated SC Satin chromium plated SE Silver enamelled GE Grey enamelled AN Anodised natural AS Anodised silver AB Anodised bronze AG Anodised gold ABL Anodised black PB Polished brass PL Polished and lacquered PT Epoxy coated SD Sanded				
	Rates				
	The tenderer is to price for supply, taking delivery of, storing and fixing of the ironmongery listed below.				
	DOOR FURNITURE				
	Locks				
2/8/1	SN 43mm five pin Euro-profile single cylinder master keyed (Code: DSC104301 MK)	No	4		
2/8/2	SC 150mm Cabin hook (Code: CH 150)	No	4		
	Kick and push plates				
2/8/3	SS 200 x 813 x 1.2mm thick Grade 430 kick plate, with 10 countersunk holes for screw fixing (Code: DKP-430-200)	No	8		
	Panic hardware				
2/8/4	Three point locking panic bar for single door (Code: PHA3/S DD)	Sets	4.0		
2/8/5	Exterior access lock with lever handle (cylinder not included) (Code: PHT3901)	No	4		
	Carried Forward Section No. 2 4 CLASSROOM BLOCK Bill No. 8 Ironmongery			R	

	Brought Forward			R	
	<u>PINNING BOARDS, WRITING BOARDS,</u> <u>PROJECTION SCREENS, etc.</u>				
	Pinning board consisting of pinning material/carpet surface laminated to a soft board core, complete with beading all around with a natural anodised aluminium channel surround, and surround mitred at the corners				
2/8/6	2400 x 1200mm high board (Colour: Light Grey), fixed to wall in strict accordance with manufacturer's recommendations	No	8		
	Porcelain magnetic marker board, complete with anodised aluminium frame and slide-in aluminium pen tray				
2/8/7	2000 x 1300mm high board (Colour: White), fixed to wall in strict accordance with manufacturer's recommendations	No	8		
	SUNDRIES				
	<u>Approved</u>				
2/8/8	"CZ8730SC" Door stop or similarly approved to wall or floors	No	4		
					<u> </u>
	Carried Forward to Summary of Section No.			R	
	Section No. 2 4 CLASSROOM BLOCK Bill No. 8				
	Ironmongery				

ltem No		Quantity	Rate	Amount
	BILL NO. 9			
	METALWORK			
	PREAMBLES			
	NOTE : The tenderer is referred to the relevant clauses in the Model Preambles for Trades (2008 Edition) as issued by the Association of South African Quantity Surveyors before pricing this bill.			
	SUPPLEMENTARY PREAMBLES			
	Supplementary preamble items described in Bill No. 1, shall equally apply to this bill.			
	GENERAL NOTES TO TENDERERS			
	General notes, described in Bill No.1, shall equally apply to this Bill.			
	ALUMINIUM			
	The contractor is to make due allowance in his prices for complying with the following requirements.			
	SPECIFICATIONS			
	User Note:			
	Glazing			
	All Safety glazing material (individual panes) are to conform to all standards as stipulated in SANS 10400 Part N and SANS 10137 and any additional Engineer Specifications or relevant SANS glazing regulations not stipulated in this document. All tenderers are referred to the drawings for the glazing specification.			
	Ironmongery			
	All rates for windows, shopfronts and doors etc. must include for the supply, taking delivery or/and installation of the ironmongery to be specified.			
	Carried Forward Section No. 2		R	
	4 CLASSROOM BLOCK Bill No. 9 Metalwork			

Brought Forward	R	
Actuators		
All rates for shopfronts with actuators to include for the supply and installation of actuators as specified		
Scaffolding		
All scaffolding should be provided by the contractor and no claims/ qualifications will be accepted.		
Protection		
With this tender, the glazing sub-contractor must supply a statement concerning protection that will be provided to finishes and components until Practical Completion. This to include specific references to the method of removal of such protection. All tenderers to include cost of protection in tender price.		
Installation		
All measurements to be checked on site prior to ordering and manufacturing.		
Aluminium sections and shop drawings to be accepted by Architect prior to manufacturing.		
Allow for water and weather proof polysulphide sealant to approved specifications all around frame junctions to plaster and other materials.		
Profiles		
Tenderers to provide typical details of proposed aluminium section to be used in the design.		
Structural Silicone		
Tenderers to allow a 10 year guarantee on all powdercoating.		
Preliminary and Shop Drawings:		
The contractor shall submit preliminary design drawings showing basic system sections for the Architect's approval.		
Carried Forward	R	
Section No. 2 4 CLASSROOM BLOCK Bill No. 9 Metalwork		

Brought Forward	R	
After approval and prior to fabrication detailed shop drawings shall be prepared and submitted to the Architect for approval.		
Fixing:		
The contractor is to take special note of all fixing details of all aluminium elements and must allow in his price for properly securing the aluminium sections to the structure with and including all necessary steel brackets, rails, timber grounds and sub-frames, including all necessary holing and bolting, etc. This fixing is to be adequately spaced and securely fixed to ensure total stiffness of the door frames, windows, etc. as no sagging causing improper functioning of the windows and doors will be accepted.		
Deflection of structure:		
The contractor is advised to make adequate provision for the design deflection of the structure.		
Tolerances:		
Sizes are approximate only and measurements on site must be taken before fabrication. Due allowance must be made for tolerances in accordance with the Architect's details.		
Protection:		
The contractor will be required to protect his work during the course of construction, which protection shall be adequate for the purpose and to the full approval of the Architect.		
Such protection shall only be removed after a written instruction from the Architect.		
<u>Cleaning:</u>		
All work must be cleaned down upon completion. Glazing as installed will not be accepted as clean glass and the contractor must allow for polishing glass as and when instructed by the Architect.		
Note: All windows and doors should be read in conjunction with window and door schedules		
Carried Forward	R	
Section No. 2		
4 CLASSROOM BLOCK		
Bill No. 9		
Metalwork		

	Decusht Econord			R	I
	Brought Forward			ĸ	
	WELDED SCREENS, GATES, ETC.				
	Welded MS gate consisting of 50 x 50 x 2.5mm rectangular tubing section frame with 45 degrees mitre at corners, bolted to reveals with 10mm (10M) rawlbolts and welded with 50 x 50 x 5mm mild steel to walls, with 50 x 50 x 2.5mm mild steel rectangular tube gate leaf with 45 degree mitre at corners and two 50 x 50 x 2.5mm horizontal sections, with 12 x 12mm mild steel vertical style solid square bars at 100mm c/c, including 3x pair of 20mm diameter bullet-hinges per gate, with "Solid blesbok" 460/313 four lever lockset with rebate set, including welding,				
	bolting, holes, bolts etc., all complete as per the architect's specifications				
2/9/1	Steel gate to door, size 914 x 2032mm high	No	4		
	PRESSED STEEL DOOR FRAMES				
	1.2mm thick Single rebated frame suitable for one brick walls, complete with lugs and base ties, with red oxide primer factory finish by manufacturer				
2/9/2	914 x 2032mm single door	No	4		
	WINDOWS FRAMES, etc.				
	Standard mild steel school type Top-hung open out window frame (with brass fittings), with burglar bars to opening and fixed sections, consisting of 10mm diameter mild steel round bars to standard NBP2 pattern, welded at intersections and window frames, all as per architect's specification				
2/9/3	Window size 1143 x 1272mm high	No	36		
	MESH IN CEILING VOIDS				
	304/VEM 320G expanded metal mesh size 1200mm x 2400mm manufactured in accordance with SANS 190-1:1983 fixed to 76 x 50mm timber purlins using 40x 0.5mm hat channels @ 400mm centres with 12 x 20mm tac screws.				
2/9/4	In Ceiling voids	m2	252		
	Carried Forward			R	
	Section No. 2 4 CLASSROOM BLOCK Bill No. 9 Metalwork				

	Brought Forward		R	
	STEEL COLUMNS AND BEAMS			
	Welded columns and beams in single lengths with flat section bearer and connection plates bolted and welded to			
2/9/5	76 x 76 x 3mm x 6.54kg/m Mild steel square tubing column kg	280		
	Carried Forward to Summary of Section No.		R	
	Section No. 2 4 CLASSROOM BLOCK Bill No. 9 Metalwork			
	C1 2/28	I		I

ltem No			Quantity	Rate	Amount
	BILL NO. 10				
	PLASTERING				
	PREAMBLES				
	NOTE : The tenderer is referred to the relevant clauses in the Model Preambles for Trades (2008 Edition) as issued by the Association of South African Quantity Surveyors before pricing this bill.				
	SUPPLEMENTARY PREAMBLES				
	Supplementary preamble items described in Bill No. 1, shall equally apply to this bill.				
	GENERAL NOTES TO TENDERERS				
	General notes, described in Bill No.1, shall equally apply to this Bill.				
	<u>SCREEDS</u>				
	<u>1:4 Cement sand screed on concrete, worked down</u> to a true and even surface with a steel trowel				
2/10/1	30mm Thick on floors and landings	m2	266		
	Granolithic screed on concrete, worked down to a <u>true and even surface with a wood trowel</u>				
2/10/2	30mm Thick on floors	m2	61		
	INTERNAL PLASTER				
	One coat smooth 1:5 cement sand plaster on brickwork to receive finish				
2/10/3	On brick walls	m2	379		
2/10/4	On narrow widths	m2	38		
	Carried Forward			R	
	Section No. 2 4 CLASSROOM BLOCK Bill No. 10			K	
	Plastering				

	Brought Forward		R	
	<u>CORNER PROTECTORS, DIVIDING STRIPS,</u> ETC			
2/10/5	Aluminium straight edge M-trim suitable for under- screed fixing in vinyl/ceramic, etc. installed as per manufactures recommendation and specification.	3		
	Carried Forward to Summary of Section No.		R	 
	Section No. 2 4 CLASSROOM BLOCK Bill No. 10			
	Plastering C4.2/30			]

ltem No		Quantity	Rate	Amount
	BILL NO. 11			
	TILING			
	PREAMBLES			
	NOTE : The tenderer is referred to the relevant clauses in the Model Preambles for Trades (2008 Edition) as issued by the Association of South African Quantity Surveyors before pricing this bill.			
	SUPPLEMENTARY PREAMBLES			
	Supplementary preamble items described in Bill No. 1, shall equally apply to this Bill.			
	Pricing			
	Prices are to included for the following: Cutting, handling, labour, adhesive etc.			
	<u>Fixing</u>			
	Tiling described as "fixed with adhesive on power floated concrete" shall be deemed to include for approved tiling key-coat.			
	Ceramic, porcelain, marble and granite tiles are to be fixed, grouted and pointed with suitable adhesives and grouts, as recommended by the Architect. Costs are hereby deemed to include the cost of this requirement.			
	Payment for work that is deemed measurable, in respect of the conditions of contract, and which comprises cutting, leaving, or forming, rectangular holes and notches through tiling is hereby deemed to apply only to holes and notches that do not exceed 600mm girth. Those exceeding 600mm in girth are hereby deemed to be "square cutting", which is hereby deemed to be part of the work description for that type of tiling and is not measurable as a separate item of work.			
	<u>Wastage</u>			
	Tile wastage in excess of 10% will be for the tenderer's account.			
	Carried Forward		R	
	Section No. 2 4 CLASSROOM BLOCK Bill No. 11 Tiling			

	Brought Forward			R	
	GENERAL NOTES TO TENDERERS				
	General notes, described in Bill No. 1, shall equally apply to this Bill.				
	Note				
	All scaffolding should be provided by the contractor and no claims/qualifications will be accepted.				
	FLOOR TILING				
	420 x 420 x 11.5mm Thick non-slip ceramic tiles (P.C allowance of R 200.00/m2 excludes V.A.T. but includes delivery to site), includes waste, laying, supply and fixing with an approved adhesive and jointing in waterproof cementetious grout				
2/11/1	On floors	m2	266		
2/11/2	75mm high skirting	m	131		
	ATTIC STOCK				
2/11/3	420 x 420 x 11.5mm Thick non-slip ceramic tiles (P.C allowance of R 200.00/m2 excludes V.A.T. but includes delivery to site)	m2	27		
	SUNDRIES				
	10mm aluminium straight edge trim				
2/11/4	Dividing strip between tiles and door frames	m	3		
	<b>Carried Forward to Summary of Section No.</b> Section No. 2			R	—
	4 CLASSROOM BLOCK Bill No. 11				
	Tiling				

ltem No		Quantity	Rate	Amount
	BILL NO. 12			
	PLUMBING AND DRAINAGE (PROVISIONAL)			
	PREAMBLES			
	NOTE : The tenderer is referred to the relevant clauses in the Model Preambles for Trades (2008 Edition) as issued by the Association of South African Quantity Surveyors before pricing this bill.			
	SUPPLEMENTARY PREAMBLES			
	Supplementary preamble items described in Bill No. 1, shall equally apply to this bill.			
	<u>uPVC pipes and fittings:</u>			
	Sewer and drainage pipes and fittings shall be jointed and sealed with butyl rubber rings			
	uPVC pressure pipes and fittings:			
	Pipes for water supply shall be of the class stated			
	Excavations:			
	No claim for excavation in material other than "earth" will be entertained unless the contractor has timeously notified the quantity surveyor thereof prior to backfilling, and has obtained, in writing, authorised classification thereof.			
	"Intermediate material" and " hard rock" shall be as defined in "Earthworks".			
	Quantities of all excavations, carting away excavated material and backfilling are calculated on the nett extent to be formed, or filled, in accordance with drawings and specifications, and the Contractor is to allow in his prices for any bulking.			
	Classes of excavation shall be as S.A.B.S 1200D clause 3.1.2.			
	Carried Forward		R	
	Section No. 2 4 CLASSROOM BLOCK Bill No. 12 Plumbing and Drainage			

	Brought Forward			R	
	Laying, backfilling, bedding, etc., of pipes:			P	
	Pipes shall be laid and bedded, and trenches shall be carefully backfilled, in accordance with the specific instructions				
	GENERAL NOTES TO TENDERERS				
	General notes, described in Bill No.1, shall equally apply to this Bill.				
	RAINWATER GOODS				
	Similar Approved				
	<u>Gutters</u>				
2/12/1	100 x 100 x 0.6mm thick Ogee profile eaves gutter aluminium box gutter, fixed with and including fixing clips to fascia boards	m	94		
2/12/2	Extra over eaves gutter for stopped end	No	8		
2/12/3	Extra over eaves gutter for corner	No	41		
2/12/4	Extra over eaves gutter for outlet	No	10		
	Rainwater downpipes				
2/12/5	100mm diameter x 0.6mm thick rainwater downpipe with Chromadek finish (Colour: TBC), fixed with and including brackets to wall face, with brackets spaced as per manufacturer's recommendations, and with downpipes apaged as per engineeric apagification	m	35		
0/40/6	downpipes spaced as per engineer's specification	m			
2/12/6	Extra over downpipe for offset	No	20		
2/12/7	Extra over downpipe for shoe	No	10		
	Carried Forward			R	
	Section No. 2 4 CLASSROOM BLOCK Bill No. 12 Plumbing and Drainage				

	Brought Forward			R	
	FIRE FIGHTING EQUIPMENT				
	Extinguishers including initial charge and setting up in position:				
2/12/8	9kg dry chemical powder fire extinguisher	No	8		
2/12/9	Fire hose reel with 30m plastic hose, chromium plated stopcock, shut-off nozzle and wall bracket	No	2		
	Carried Forward to Summary of Section No.			R	
	Section No. 2 4 CLASSROOM BLOCK Bill No. 12				
	Plumbing and Drainage				
	C4 2/25				

ltem No		Quantity	Rate	Amount
	BILL NO. 13			
	<u>GLAZING</u>			
	PREAMBLES			
	NOTE : The tenderer is referred to the relevant clauses in the Model Preambles for Trades (2008 Edition) as issued by the Association of South African Quantity Surveyors before pricing this bill.			
	SUPPLEMENTARY PREAMBLES			
	Supplementary preamble items described in Bill No. 1, shall equally apply to this Bill.			
	GENERAL NOTES TO TENDERERS			
	General notes, described in Bill No. 1, shall equally apply to this Bill.			
	Note:			
	All glazing to comply with SABS 1263 Part 3:1998. Light and ventilation to comply with Part O if NBR 0400			
	GLASS TO STEEL WITH PUTTY			
	5mm clear floated glass fixed glazing putty			
2/13/1	Panes exceeding 0.1m2 and not exceeding 0.5m2 m2	52		
	Carried Forward to Summary of Section No.		R	
	Section No. 2 4 CLASSROOM BLOCK			
	Bill No. 13 Glazing			
		I		I I

ltem No			Quantity	Rate	Amount
	BILL NO. 14				
	PAINTWORK				
	PREAMBLES				
	NOTE : The tenderer is referred to the relevant clauses in the Model Preambles for Trades (2008 Edition) as issued by the Association of South African Quantity Surveyors before pricing this bill.				
	SUPPLEMENTARY PREAMBLES				
	Supplementary preamble items described in Bill No. 1, shall equally apply to this Bill.				
	GENERAL NOTES TO TENDERERS				
	General notes, described in Bill No. 1, shall equally apply to this Bill.				
	PAINTWORK ETC TO NEW WORK				
	FIBRE CEMENT				
	Prepare and apply one coat universal undercoat and two coats Super Acrylic PVA paint or similar approved, colour to be confirmed by architect				
2/14/1	On internal ceilings and cornices	m2	328		
2/14/2	Fibre cement fascias boards not exceeding 300mm high or wide painted on both side	m	94		
	FLOATED PLASTER INTERNAL WALLS				
	Prepare and apply one coat merit universal undercoat and two coats Super Acrylic PVA paint or similar approved, colour to be confirmed by architect				
2/14/3	Plastered walls	m2	379		
	Carried Forward			R	
	Section No. 2 4 CLASSROOM BLOCK Bill No. 14 Paintwork				

	Brought Forward			R	
	METAL SURFACES				
	Prepare and apply one coat Duraphos, one coat universal under coat and two coats gloss enamel paint, colour to be confirmed by architect				
2/14/4	On gates, grilles, burglar screens, balustrades, etc (both sides measured on full flat area)	m2	15		
2/14/5	On window frames	m2	52		
2/14/6	On door frames	m2	5		
2/14/7	On mild steel columns, beams, etc	m2	13		
2/14/8	On gutters	m	94		
2/14/9	On downpipes	m	36		
	WOOD				
	Prepare and paint three coats clear varnish:				
2/14/10	On door	m2	13		
	Carried Forward to Summary of Section No.			R	
	Section No. 2 4 CLASSROOM BLOCK Bill No. 14 Paintwork				

	SECTION SUMMARY			
Bill No		Page No		Amount
2/1	Earthworks	2/3		
2/2	Concrete, Formwork and Reinforcement	2/7		
2/3	Masonry	2/10		
2/4	Waterproofing	2/11		
2/5	Roof Coverings	2/13		
2/6	Carpentry and Joinery	2/17		
2/7	Ceilings, Partitions and Access Flooring	2/20		
2/8	Ironmongery	2/23		
2/9	Metalwork	2/28		
2/10	Plastering	2/30		
2/11	Tiling	2/32		
2/12	Plumbing and Drainage	2/35		
2/13	Glazing	2/36		
2/14	Paintwork	2/38		
	Carried to Final Summary		R	
	Section No. 2 4 CLASSROOM BLOCK			

<u>BILL NO. 1</u>		
EARTHWORKS (PROVISIONAL)		
PREAMBLES		
NOTE : The tenderer is referred to the relevant clauses in the Model Preambles for Trades (2008 Edition) as issued by the Association of South African Quantity Surveyors before pricing this bill.		
SUPPLEMENTARY PREAMBLES		
Supplementary preamble items described in Bill No. 1, shall equally apply to this Bill.		
GENERAL NOTES TO TENDERERS		
General notes, described in Bill No.1, shall equally apply to this Bill.		
<u>NOTES</u>		
Carting away of excavated material		
Descriptions of carting away of excavated material shall be deemed to include loading excavated material onto trucks directly from the excavations or, alternatively, from stock piles situated on the building site		
<u>Filling</u>		
Notwithstanding the reference to prescribed multiple handling in clause 1 page 6 of the Standard System of Measuring Building Work, prices for filling and backfilling shall include for all selection and any multiple handling of material		
Excavations measured in successive depths of 2m.		
Carried Forward Section No. 3	R	
2 GRADE R CLASSROOM BLOCK Bill No. 1 Earthworks		

	Brought Forward			R	
	SITE CLEARANCE ETC				
	Site clearance				
3/1/1	Digging up and removing rubbish, debris, vegetation, hedges, shrubs and trees not exceeding 200mm girth, bush, etc	m2	366		
	EXCAVATIONS				
	Excavation in earth not exceeding 2m deep				
3/1/2	Trenches	m3	94		
	Extra over excavations in earth to trenches and holes for				
3/1/3	Excavation in soft rock	m3	9		
3/1/4	Excavation in hard rock	m3	5		
	CARTING AWAY OF EXCAVATED MATERIAL				
	Note:				
	Description of carting away of excavated material shall be deemed to include loading excavated material onto trucks directly from the excavations or , alternatively, from stock piles situated on the building site.				
3/1/5	Extra over all excavation for carting away surplus material from excavation and / or stockpile on site to a dumping site to be located by the Contractor	m3	54		
	<b>RISK OF COLLAPSE OF EXCAVATIONS</b>				
	Risk of collapse to side of excavation in earth not exceeding 1,5m deep				
3/1/6	Trenches and holes	m2	294		
	Keeping excavations free of water				
3/1/7	Keeping excavations free of water		Item		
	Carried Forward			R	
	Section No. 3 2 GRADE R CLASSROOM BLOCK Bill No. 1 Earthworks				

	Brought Forward			R	—
	FILLING, ETC.				
	Earth filling obtained from the excavations and/or prescribed stock piles on site compacted to 93% Mod AASHTO density in layers not exceeding 150mm thick				
3/1/8	Backfilling to trenches, holes, etc	m3	45		
3/1/9	Under floors, steps, pavings, etc	m3	177		
	Imported gravel filling (G7) stabilise with 2-3% cement compacted to 93% Mod AASHTO density in layers not exceeding 150mm thick				
3/1/10	Backfilling to trenches, holes, etc	m3	14		
3/1/11	Under floors, steps, pavings, etc	m3	39		
	Filling supplied by the Contractor under floors, trenches, etc.				
3/1/12	Sub-base filling (G5) from excavations under solid floors, steps, etc. compacted to 95% modified AASHTO density in layers not exceeding 150mm thick	m3	39		
	COMPACTION OF SURFACES				
3/1/13	Prepare ground surface by scarifying sub-grade, rip and re-compact 150mm to 90% modified AASHTO density	m2	330		
	WEED KILLERS, INSECTICIDES, TERMITES, etc.				
	Protection against termites, ants, etc				
3/1/14	Under floors etc including forming and poisoning shallow furrows against foundation walls etc, filling in furrows and ramming	m2	330		
3/1/15	To bottom and sides of excavated trenches, Holes, etc.	m2	388		
	Coursed Forward to Summore of Costien No.				
	Carried Forward to Summary of Section No. Section No. 3 2 GRADE R CLASSROOM BLOCK Bill No. 1 Earthworks			R	_

ltem No		Quantity	Rate	Amount
	BILL NO. 2			
	CONCRETE, FORMWORK AND REINFORCEMENT			
	PREAMBLES			
	NOTE : The tenderer is referred to the relevant clauses in the Model Preambles for Trades (2008 Edition) as issued by the Association of South African Quantity Surveyors before pricing this bill.			
	SUPPLEMENTARY PREAMBLES			
	Supplementary preamble items described in Bill No. 1, shall equally apply to this Bill.			
	Cost of tests			
	The costs of making, storing and testing of concrete test cubes as required under clause 7, "Tests" of SANS 1200 G, shall include the cost of providing cube moulds necessary for the purpose, for testing costs and for submitting reports on the tests to the principal agent. The testing shall be undertaken by an independent firm or institution nominated by the contractor to the approval of the principal agent. (Test cubes are measured separately)			
	<u>Formwork</u>			
	Descriptions of formwork shall be deemed to include use and waste only (except where described as "left in" or "permanent"), for fitting together in the required forms, wedging, plumbing and fixing to true angles and surfaces as necessary to ensure easy release during stripping and for reconditioning as necessary before re- use. The vertical strutting shall be carried down to such construction as is sufficiently strong to afford the required support without damage and shall remain in position until the newly constructed work is able to support itself.			
	Carried Forward		R	
	Section No. 3 2 GRADE R CLASSROOM BLOCK Bill No. 2 Concrete, Formwork and Reinforcement			
	C4 3/4			

Brought Forward	R
Formwork to soffits of solid slabs, etc. shall be deemed to be to slabs not exceeding 250mm thick unless	
otherwise described. Formwork to soffits of slabs, beams, etc. shall be deemed to be propped up exceeding 1,5m and not exceeding 3,5m high	
unless otherwise described.	
Formwork to sides of bases, pile caps, ground beams, etc. will only be measured where it is prescribed by the engineer for design reasons. Formwork necessitated by irregularity or collapse of excavated faces will not be	
measured and the cost thereof shall be deemed to be included in the allowance for taking the risk of collapse of the sides of the excavations, provision for which is made in "Earthworks".	
The Tenderer is to note that for the "off-shutter"	
concrete finish shall be in accordance with the architectural specification 616 CON-140: Smooth + fair finish:-	
<ul> <li>Degree of accuracy: I</li> <li>Finish: Smooth and even</li> </ul>	
<ul> <li>Form facing material to produce a smooth, hard, uniform texture on the concrete</li> <li>Steel faced formwork. Joints grout-tight.</li> </ul>	
<ul> <li>Panels shall be as large as practicable and arranged in a regular pattern as a feature of the</li> </ul>	
surface <ul> <li>Formwork tie holes: to the approval of the</li> </ul>	
<ul> <li>architect</li> <li>Repair imperfections: not allowed. Tie bolt holes</li> <li>shall be patched</li> </ul>	
Not permitted: blowholes, small fins, bulges, irregularities, voids, honeycombing, segregation	
<ul> <li>and other large defects.</li> <li>Concrete surfaces: No further treatment to form a smooth finish of uniform texture, appearance and colour</li> </ul>	
Structural Concrete	
Tenderers are referred to the Structural Engineer's - Standard Specifications which should be read before pricing this trade in particular, but also the other trades.	
The use of extenders, fly-ash, etc. are clearly described on this drawing.	
Carried Forward	R
Section No. 3 2 GRADE R CLASSROOM BLOCK	
Bill No. 2 Concrete, Formwork and Reinforcement	

	Brought Forward		[	R	
	GENERAL NOTES TO TENDERERS				
	General notes, described in Bill No.1, shall equally apply to this Bill.				
	UNREINFORCED CONCRETE CAST AGAINST EXCAVATED SURFACES				
	15Mpa/19mm concrete				
3/2/1	Blinding	m3	5		
	REINFORCED CONCRETE CAST AGAINST EXCAVATED SURFACE				
	25MPa/19mm Concrete				
3/2/2	Strip footings	m3	23		
	REINFORCED CONCRETE CAST IN FORMWORK				
	20Mpa/19mm concrete				
3/2/3	Concrete Apron cast to fall etc,	m3	7		
	25MPa/19mm Concrete				
3/2/4	Surface beds cast in panels	m3	34		
	TEST BLOCKS				
	Notes:				
	Concrete strength test cubes, label and send to an approved laboratory for testing, pay all charges and submit report to the Regional Representative. Only successful tests will be paid for (Provisional)				
3/2/5	Making and testing 150 x 150 x 150mm concrete strength test cube (Provisional)	No	31		
	Carried Forward			R	
	Section No. 3 2 GRADE R CLASSROOM BLOCK Bill No. 2 Concrete, Formwork and Reinforcement				

	Brought Forward			R		
	SUNDRIES TO CONCRETE					
	Surface treatment					
3/2/6	Power float top surface of concrete surface bed to a true and even level finish	m2	330			
	ROUGH FORMWORK (DEGREE OF ACCURACY <u>II)</u>					
	Rough formwork to sides					
3/2/7	Edges, risers, ends and reveals not exceeding 300mm high or wide	m	143			
	MOVEMENTS JOINTS ETC,					
	Saw cuts Joints					
3/2/8	3 x 30mm In saw cut joints in floors	m	34			
	Expansion joints					
3/2/9	10mm soft board or similar approved between concrete and brick wall	m	72			
	REINFORCEMENT (PROVISIONAL)					
	High and mild tensile steel reinforcement to structural concrete work					
3/2/10	All diameter bars	t	2			
	Fabric reinforcement:					
3/2/11	Type 245 fabric reinforcement in concrete surface beds, slabs, etc.	m2	259			
	Carried Forward to Summary of Section No.			R		
	Section No. 3					—
	2 GRADE R CLASSROOM BLOCK Bill No. 2 Concrete, Formwork and Reinforcement					

ltem No		Quantity	Rate	Amount
	BILL NO. 3			
	MASONRY			
	PREAMBLES			
	NOTE : The tenderer is referred to the relevant clauses in the Model Preambles for Trades (2008 Edition) as issued by the Association of South African Quantity Surveyors before pricing this bill.			
	SUPPLEMENTARY PREAMBLES			
	Supplementary preamble items described in Bill No. 1, shall equally apply to this Bill.			
	GENERAL NOTES TO TENDERERS			
	General notes, described in Bill No.1, shall equally apply to this Bill.			
	Sizes in descriptions			
	Where sizes in descriptions are given in brick units, "one brick" shall represent the length and "half brick" the width of a brick			
	Hollow walls etc			
	Descriptions of hollow walls shall be deemed to include leaving every fifth perpend of the bottom course of the external skin open as a weep hole. Walls in two skins described as "bagged and sealed" shall be deemed to include having the outer face of the inner skin bagged with 1:6 cement and sand mixture and sealed with two coats "Brickseal" bitumen emulsion waterproofing coating.			
	Face bricks			
	Bricks shall be ordered timeously to obtain uniformity in size and colour			
	Carried Forward Section No. 3 2 GRADE R CLASSROOM BLOCK Bill No. 3 Masonry		R	

	Brought Forward			R	_
	Pointing				
	Descriptions of recessed pointing to fair face brickwork and face brickwork shall be deemed to include square recessed, hollow recessed, weathered pointing, etc				
	BRICKWORK IN FOUNDATION				
	<u>Brickwork in 73mm burnt clay masonry units class</u> <u>NFP in Class II mortar, laid in stretcher bond with</u> <u>10mm flush joints</u>				
3/3/1	One brick wall	m2	110		
	SUPERSTRUCTURE BRICKWORK				
	Brickwork of NFP brick in class II mortar laid in stretcher bond with 10mm flush joints				
3/3/2	One brick wall	m2	327		
3/3/3	Half brick wall	m2	65		
3/3/4	Half brick wall, in beamfilling	m2	11		
	Mass brickwork in regular piers of NFP brick in class II mortar laid in stretcher bond				
3/3/5	360 x 230mm Brick Piers	m3	2		
3/3/6	330 x 330mm Brick Piers	m3	4		
	FACE BRICKWORK				
	Bricks shall be ordered timeously to obtain uniformity in size and colour				
	"Corobrick" face bricks (Colour: TBC) with PC sum amount of R 4 500.00 per thousand bricks delivered to site (excluding VAT) manufactured in accordance with SANS 227-2007, bedded and jointed in Class II mortar and pointed with recessed 6mm joints in both directions				
3/3/7	Extra over brickwork for face brickwork in foundations (Provisional)	m2	220		
	Carried Forward Section No. 3 2 GRADE R CLASSROOM BLOCK Bill No. 3 Masonry			R	

	Brought Forward			R	
3/3/8	Extra over brickwork for face brickwork in superstructure	m2	215		
3/3/9	Extra over brickwork for face brickwork in brick-on-edge header course lintel	m	24		
3/3/10	Extra over brickwork for face brickwork in brick-on-edge header course sills, bedded in mortar and set slightly sloped	m	20		
3/3/11	Extra over brickwork for face brickwork to piers	m2	80		
3/3/12	Extra over brickwork for face brickwork in beamfilling	m2	11		
	BRICKWORK SUNDRIES				
	Brickwork reinforcement				
3/3/13	75mm Wide reinforcement built in horizontally	m	190		
3/3/14	150mm Wide reinforcement built in horizontally.	m	1 642		
	"Allied concrete" or similar approved prestressed fabricated lintels				
3/3/15	100 x 70mm Lintels in lengths not exceeding 3m	m	27		
3/3/16	175 x 70mm Lintels in lengths not exceeding 3m	m	19		
	Turning pieces				
3/3/17	110mm Wide turning piece to flat brick lintels	m	34		
	<u>Air bricks etc</u>				
3/3/18	Set of 2 240 x 155mm Terracota air bricks as per architects specification	No	5		
	Fair cutting to face brickwork				
3/3/19	Fair raking cutting at gables	m	77		
	Roof ties				
3/3/20	30 x 1.2mm galvanised steel strapping, built into wall for 5 courses and minimum 800mm to be fixed to trusses	No	64		
	Carried Forward			R	
	Section No. 3 2 GRADE R CLASSROOM BLOCK Bill No. 3 Masonry				

	Brought Forward			R	 <u> </u>
	MOVEMENTS JOINTS ETC,				
	Expansion joints				
3/3/21	30mm softboard between vertical brick surfaces not exceeding 300mm wide	m2	15		
	Carried Forward to Summary of Section No.			R	
	Section No. 3 2 GRADE R CLASSROOM BLOCK Bill No. 3 Masonry				
	C4.3/11				I

ltem No			Quantity	Rate	Amount
	BILL NO. 4				
	WATERPROOFING				
	PREAMBLES				
	NOTE : The tenderer is referred to the relevant clauses in the Model Preambles for Trades (2008 Edition) as issued by the Association of South African Quantity Surveyors before pricing this bill.				
	SUPPLEMENTARY PREAMBLES				
	Supplementary preamble items described in Bill No. 1, shall equally apply to this bill.				
	GENERAL NOTES TO TENDERERS				
	General notes, described in Bill No.1, shall equally apply to this Bill.				
	DAMP PROOFING OF WALLS AND FLOORS				
	One layer of 375 micron "Consol Plastic Brikgrip DPC" embossed damp proof course				
3/4/1	Under walls	m2	3		
3/4/2	Under cills, etc.	m2	4		
	One layer of 250 micron "USB Green" or similar approved dampproof membrane sealed at laps with PVC self -adhesive tape				
3/4/3	Under surface beds.	m2	330		
	JOINTS SEALANTS, ETC.				
	Mastic grey polysulphide sealing compound including raking out of joints filler as necessary				
3/4/4	3 x 30mm In saw cut joints in floors	m	34		
3/4/5	10mm Isolation Joints between surface bed concrete and brick wall	m	72		
	Carried Forward to Summary of Section No. Section No. 3 2 GRADE R CLASSROOM BLOCK Bill No. 4			R	
	Waterproofing				

ltem No			Quantity	Rate	Amount
	BILL NO. 5				
	ROOF COVERINGS				
	PREAMBLES				
	NOTE : The tenderer is referred to the relevant clauses in the Model Preambles for Trades (2008 Edition) as issued by the Association of South African Quantity Surveyors before pricing this bill.				
	SUPPLEMENTARY PREAMBLES				
	Supplementary preamble items described in Bill No. 1, shall equally apply to this bill.				
	GENERAL NOTES TO TENDERERS				
	General notes, described in Bill No.1, shall equally apply to this Bill.				
	ROOF SHEETING				
	0.6mm thick "Brownbuilt Klip-lok light Industrial" galvanised troughed roof sheeting with "Chromadek - Traffic Green" finish on one side, and 0.6mm galvanised steel accessories fixed to timber purlins or rails fixed in strict accordance to the manufacturer's instructions and fixed by an approved erector. A written and approved five (5) year guarantee of water-tightness shall be issued after approval of roofs by the manufacturer				
3/5/1	Roof sheeting pitch not exceeding 25 degrees	m2	366		
3/5/2	550mm girth Ridge capping, 3 times bent and notched on site to suit roof profile	m	28		
3/5/3	550mm girth Hip capping, 3 times bent and notched on site to suit roof profile.	m	21		
	Carried Forward Section No. 3			R	
	2 GRADE R CLASSROOM BLOCK Bill No. 5 Roof Coverings				

Brought Forward       Brought Forward         ROOF AND WALL INSULATION       Image: Constraint of the second		
<ul> <li>3/5/4</li> <li>3/5/4</li> <li>3/5/4</li> <li>135mm thick Insulation laid over purlins (at approximately 750mm centres), fixed concurrent with</li> </ul>		
approximately 750mm centres), fixed concurrent with		
Carried Forward to Summary of Section No.	R	
Section No. 3 2 GRADE R CLASSROOM BLOCK Bill No. 5 Roof Coverings		
C4.3/14		

ltem No		Quantity	Rate	Amount
	BILL NO. 6			
	CARPENTRY AND JOINERY			
	PREAMBLES			
	NOTE : The tenderer is referred to the relevant clauses in the Model Preambles for Trades (2008 Edition) as issued by the Association of South African Quantity Surveyors before pricing this bill.			
	SUPPLEMENTARY PREAMBLES			
	Supplementary preamble items described in Bill No. 1, shall equally apply to this bill.			
	GENERAL NOTES TO TENDERERS			
	General notes, described in Bill No.1, shall equally apply to this Bill.			
	Joinery			
	Descriptions of frames shall be deemed to include frames, transoms, mullions, rails, etc.			
	Descriptions of hardwood joinery shall be deemed to be fixed with hardened steel nails or shot pins to brickwork or concrete.			
	Fixing			
	Items described as nailed shall be deemed to be fixed with hardened steel nails or shot pins to brickwork or concrete			
	Decorative laminate finish			
	Laminate finish shall be glued under pressure. Edge strips shall be butt jointed at junctions with adjacent similar finish			
	Timber			
	All softwood to be South African Pine			
	Carried Forward		R	
	Section No. 3 2 GRADE R CLASSROOM BLOCK Bill No. 6 Carpentry and Joinery			

Brought Forward	R	
Descriptions		
Items described as "bolted" shall be deemed to exclude the bolts and include the holes unless otherwise described.		
Where the fixing of members is not stated it shall mean the nailing of one timber member to another.		
The term "planted on" shall mean the nailing of one timber member to another		
The term "screwed on" shall mean the countersunk screwing of one timber member to another.		
The term "screwed on and pelleted" shall mean the screwing of one timber member to another with the heads of screw sunk and pelleted.		
The term "plugged" shall mean the countersunk screwing of a timber member to and including plastic plugs in brickwork or concrete.		
The term "plugged and pelleted" shall mean the screwing of a timber member to and including plastic plugs in brickwork or concrete with heads of screw sunk and pelleted.		
Shelving, etc. described as screwed to steel must be fixed from underside and prices are to include for countersunk drilling through the steel for screw fixing.		
Descriptions of floors, ceilings, joinery, etc. shall be deemed to include for all square cutting		
Descriptions of items given in linear metre shall be deemed to include for mitres, stopped ends, fitted intersections, etc.		
Descriptions of rounded angles, rebates, grooves, chamfers, moulded edges, etc. shall be deemed to include for angles, ends, etc.		
Carried Forward	R	
Section No. 3 2 GRADE R CLASSROOM BLOCK		
Bill No. 6 Carpentry and Joinery		

	Brought Forward			R		Γ
	ROOFS, ETC					
	Plate nailed timber roof truss construction					
	The following is applicable in respect of roof trusses:					
	All timber to be sawn softwood in accordance with V4 or M4 as defined in SABS 563 or SABS 1245.					
	Metal connector plates shall have a minimum yield strength of 228 MPa and a minimum ultimate tensile strength of 330 Mpa with hot-dip galvanised finish.					
	All joints to be close fitted butt joints.					
	Trusses shall be designed by a registered supplier of prefabricated trusses who shall issue an Engineers Certificate upon completion of the installation.					
	The dimensions in the descriptions of the trusses are nominal and actual measurements are to be obtained on site before design or fabrication commences.					
	Tenderers must study the roof plan and sections as attached to the back of these bills of quantities and must obtain prices from a qualified and registered roof truss supplier as no claims in this regard will be entertained.					
	Roof trusses					
3/6/1	Design, supply, take delivery, temporary store, hoist in position and erect plate nailed timber roof trusses, purlins, gang boarding, temporary and permanent bracing, etc (measured on plan)	m2	305			
	Sawn softwood					
3/6/2	38 x 114mm Wall plates	m	76			
	Sundries					
3/6/3	Two coats creosote on sawn timbers	m2	28			
	Carried Forward			R		
	Section No. 3 2 GRADE R CLASSROOM BLOCK Bill No. 6 Carpentry and Joinery					
	I	I	I		11	I

	Brought Forward			R	[
	"Everite FC77" Fascia and badge boards				
3/6/4	15 x 225mm Pressed fibre cement fascia boards, fixed to supports and roof timbers with one brass screw at maximum 750mm centres, including standard aluminium half round cover strips at all joints, as per architect's				
	specification	m	77		
3/6/5	15 x 80 x 300mm fibre cement barge board	m	77		
	DOORS ETC				
	44mm thick solid R&F panel meranti timber doors with masonite backing with 15 horizontal slates on both sides hung to steel frames				
3/6/6	813 x 2032mm single door	No	4		
3/6/7	914 x 2032mm single door	No	13		
	WINDOWS				
	"Nutec" fibre cement window cills				
3/6/8	150mm x 15mm thick fibre cement Window sill set flat and slightly projecting, with window sill lug screwed to underside of sill at 400mm centres, minimum of 75mm from end of window sill and bedded in 1:4 cement sand mortar with plastic slip joints at end of sills at plaster reveals and projecting from finished face of wall, all as per manufacturer's recommendations	m	20		
	<b>Carried Forward to Summary of Section No.</b> Section No. 3 2 GRADE R CLASSROOM BLOCK Bill No. 6 Carpentry and Joinery			R	

ltem No		Quantity	Rate	Amount
	BILL NO. 7			 
	CEILINGS, PARTITIONS AND ACCESS FLOORING			
	PREAMBLES			
	NOTE : The tenderer is referred to the relevant clauses in the Model Preambles for Trades (2008 Edition) as issued by the Association of South African Quantity Surveyors before pricing this bill.			
	SUPPLEMENTARY PREAMBLES			
	Supplementary preamble items described in Bill No. 1, shall equally apply to this bill.			
	GENERAL NOTES TO TENDERERS			
	General notes, described in Bill No.1, shall equally apply to this Bill.			
	<u>Fixing</u>			
	Items described as "plugged" shall be deemed to include screwing to fibre, plastic or metal plugs at not exceeding 500mm centres, and where described as "bolted", the bolts have been given elsewhere.			
	Items described as "nailed" shall be deemed to be fixed with hardened steel nails or pins, or to be shot-pinned, to brickwork or concrete			
	Ceilings & Bulkheads			
	Unless otherwise described ceilings shall be deemed to be horizontal			
	Steel components			
	All steel components for ceilings, partitions, etc are to be galvanised in accordance with SANS 121			
	Carried Forward		R	
	Section No. 3 2 GRADE R CLASSROOM BLOCK Bill No. 7			
	Ceilings, Partitions and Access Flooring			

	Brought Forward		R		
	Proprietary suspended ceilings				1
	Hangers, suspension grids, "lay-in" panels, etc are to be in accordance with the manufacturers' recommendations				
	Where electrical light fittings, diffusers, panels etc are units of the same dimensions as the suspension grid described and allowance must be made in the rates accordingly for their support inclusive of any flexibility in setting out that may be required (ceiling panels have not been deducted and pricing is to take cognisance thereof)				
	Suspension systems				
	Where suspensions of ceilings require a sub-grid, the tenderer should include in his rates for the sub-grid. The design of the sub-grid support is not specified, the tenderer is to obtain the necessary requirements and recommendations for a safe installation from the board and suspension system manufacturer to the satisfaction of the structural engineer.				
	NAILED UP CEILINGS				
	FIBRE - CEMENT BOARDS				
	Similar Approved				
	<u>6mm "Everite Nutec" Fibre-cement boards, jointed</u> with and including galvanised H-type primed pressed steel jointing strips, including brandering as per architect's specifications				
3/7/1	2400 x 1200mm x 6mm Horizontal ceilings, fixed to and including 38 x 38mm sawn softwood brandering at maximum 400mm centres using 38mm long galvanised nails m2	211			
	CORNICES				1
	Similar Approved				
	"Rhino" plasterboard cornice				
3/7/2	75mm Coved cornice, plugged to brickwork m	226			1
	Carried Forward		R		
	Section No. 3 2 GRADE R CLASSROOM BLOCK Bill No. 7 Ceilings, Partitions and Access Flooring				
		1	I	1 1	

	Brought Forward			R	
	SUNDRIES			<u>p</u>	
	Extra over for Trap Doors				
3/7/3	Extra over ceiling for 600 x 600mm trap door of 38 x 50mm wrought softwood rebated framing, with one 38 x 38mm sawn softwood cross brander covered with ceiling board and fitted flush in opening	No	2		
	CEILING INSULATION				
	Insulation				
3/7/4	125mm thick Glass wool insulation blanket closely fitted and laid on top of ceiling panels, all in strict accordance with the manufacturer's specifications.	m2	211		
	Carried Forward to Summary of Section No.			R	
	Section No. 3 2 GRADE R CLASSROOM BLOCK			ĸ	
	Bill No. 7 Ceilings, Partitions and Access Flooring				
	- J-,				ł

ltem No		Quantity	Rate	Amount
	BILL NO. 8			
	IRONMONGERY			
	PREAMBLES			
	NOTE : The tenderer is referred to the relevant clauses in the Model Preambles for Trades (2008 Edition) as issued by the Association of South African Quantity Surveyors before pricing this bill.			
	SUPPLEMENTARY PREAMBLES			
	Supplementary preamble items described in Bill No. 1, shall equally apply to this bill.			
	GENERAL NOTES TO TENDERERS			
	General notes, described in Bill No.1, shall equally apply to this Bill.			
	Where ironmongery is described as plugged, prices are to include for screwing to and including approved patent plugs in concrete or brickwork with plaster or tiled finish, etc.			
	Proprietary items			
	Where applicable the manufacturers' names or product catalogue titles are given in sub-headings preceding the items			
	Prices are to be based on the specific products/articles specified. If tenderers wish to offer alternative products/articles for certain items, these items are to be clearly marked and the alternative specification given with supporting brochures etc clarifying the features of the products/articles offered			
	On request returnable samples are to be provided to the principal agent for consideration			
	Carried Forward		R	
	Section No. 3 2 GRADE R CLASSROOM BLOCK Bill No. 8 Ironmongery			

	Brought Forward			R	Τ
	Finishes to ironmongery				
	Where applicable finishes to ironmongery are indicated by suffixes in accordance with the following list: BS Satin bronze lacquered CH Chromium plated SC Satin chromium plated SE Silver enamelled GE Grey enamelled AN Anodised natural AS Anodised silver AB Anodised bronze AG Anodised gold ABL Anodised black PB Polished brass PL Polished and lacquered PT Epoxy coated SD Sanded				
	Rates				
	The tenderer is to price for supply, taking delivery of, storing and fixing of the ironmongery listed below.				
	DOOR FURNITURE				
	Similar Approved				
	Handles				
3/8/1	SS 325 x 25mm straight tubular pull handle with flange fixing (Code: DPH301B)	No	4		
3/8/2	SS Pull handle BT fixed on a 75 x 170 x 1.2mm thick Grade 430 steel plate with no cylinder cutout, with steel plate to have 4 countersunk holes for screw fixing (Code: DHP-430-BL 75X170)	No	4		
3/8/3	SS Pull handle BT fixed on a 150 x 300 x 1.2mm thick Grade 430 steel plate with no cylinder cutout, with steel plate to have 6 countersunk holes for screw fixing (Code: DHP-430-BL 150X300)	No	6		
	Locks				
3/8/4	SS Bathroom deadlock, with case size 102 x 78mm, with forend size 155 x 22mm, with 57mm backset (Code: D032D SS)	No	6		
	Carried Forward Section No. 3			R	
	2 GRADE R CLASSROOM BLOCK Bill No. 8 Ironmongery				

	Draught Eamourd		I	R	[]
3/8/5	Brought Forward SS Cylinder deadlock, with case size 116.5 x 78mm, with forend size 168 x 22mm, with 57mm backset (Code: D037D SS)	No	6		
3/8/6	SN 43mm five pin Euro-profile single cylinder master keyed (Code: DSC104301 MK)	No	10		
3/8/7	SC 150mm Cabin hook (Code: CH 150)	No	4		
3/8/8	SS disabled WC indicator (red and white) and turnknob for the physically impaired (Code: DWC-006)	Sets	2.0		
3/8/9	SS bathroom WC indicator (red and white) and turnknob (Code: DWC-005)	Sets	4.0		
	Kick and push plates				
3/8/10	SS 200 x 813 x 1.2mm thick Grade 430 kick plate, with 10 countersunk holes for screw fixing (Code: DKP-430-200)	No	32		
3/8/11	SS 75 x 170 x 1.2mm thick Grade 430 steel plate, with steel plate to have 4 countersunk holes for screw fixing (Code: DPP-430-BL 75X170)	No	4		
3/8/12	SS 150 x 300 x 1.2mm thick Grade 430 steel plate, with cylinder cutout right, with steel plate to have 6 countersunk holes for screw fixing (Code: DPP-430-CR 150X300)	No	6		
	Signage				
3/8/13	SS 150 x 150mm "DISABLED PERSONS" sign (Code: DSS-133 P)	No	2		
	Panic hardware				
3/8/14	Three point locking panic bar for single door (Code: PHA3/S DD)	Sets	4.0		
3/8/15	Exterior access lock with lever handle (cylinder not included) (Code: PHT3901)	No	4		
	Carried Forward			R	
	Section No. 3 2 GRADE R CLASSROOM BLOCK Bill No. 8 Ironmongery				

	Brought Forward			R	
	Door closers				
3/8/16	EN 2-4 parallel arm delayed action door closer, with push side fixing ( parallel arm bracket included) EN 2 750-850, EN3 850-950, EN4 950-1100 (Colour: Silver) (Code: TS73V PA DC + parallel arm bracket)	No	2		
3/8/17	Non hold open cam action slide channel door closer for 950mm maximum door width, with closing force EN 3, with hydraulic speed control, with pull-side door leaf fixing (standard) and push-side transom fixing (Colour: Silver) (Code: TS91B)	No	6		
	<u>Sundries</u>				
3/8/18	Male / Female fixing screws (Qty 4 per pack)	Sets	10.0		
3/8/19	SS Hat and coat hook with rubber buffer (Code: DHC- SS-031B)	No	4		
3/8/20	NP floor mounted Door stop (Code: DDS-NP-018)	No	8		
	PINNING BOARDS, WRITING BOARDS, PROJECTION SCREENS, etc.				
	Pinning board consisting of pinning material/carpet surface laminated to a soft board core, complete with beading all around with a natural anodised aluminium channel surround, and surround mitred at the corners				
3/8/21	2400 x 1200mm high board (Colour: Light Grey), fixed to wall in strict accordance with manufacturer's recommendations	No	2		
	Porcelain magnetic marker board, complete with anodised aluminium frame and slide-in aluminium pen tray				
3/8/22	2000 x 1300mm high board (Colour: White), fixed to wall in strict accordance with manufacturer's recommendations	No	4		
	SUNDRIES				
	Carried Forward			R	
	Section No. 3 2 GRADE R CLASSROOM BLOCK Bill No. 8 Ironmongery				
	nonmongery				

	Brought Forward		R	
	Approved			
3/8/23	"CZ8730SC" Door stop or similarly approved to wall or floors No	17		
	Carried Forward to Summary of Section No.		R	
	Section No. 3 2 GRADE R CLASSROOM BLOCK Bill No. 8 Ironmongery			
				I
	C1 3/26			

ltem No		Quantity	Rate	Amount
	<u>BILL NO. 9</u>			
	METALWORK			
	PREAMBLES			
	NOTE : The tenderer is referred to the relevant clauses in the Model Preambles for Trades (2008 Edition) as issued by the Association of South African Quantity Surveyors before pricing this bill.			
	SUPPLEMENTARY PREAMBLES			
	Supplementary preamble items described in Bill No. 1, shall equally apply to this bill.			
	GENERAL NOTES TO TENDERERS			
	General notes, described in Bill No.1, shall equally apply to this Bill.			
	ALUMINIUM			
	The contractor is to make due allowance in his prices for complying with the following requirements.			
	SPECIFICATIONS			
	User Note:			
	Glazing			
	All Safety glazing material (individual panes) are to conform to all standards as stipulated in SANS 10400 Part N and SANS 10137 and any additional Engineer Specifications or relevant SANS glazing regulations not stipulated in this document. All tenderers are referred to the drawings for the glazing specification.			
	<u>Ironmongery</u>			
	All rates for windows, shopfronts and doors etc. must include for the supply, taking delivery or/and installation of the ironmongery to be specified.			
	Carried Forward		R	
	Section No. 3 2 GRADE R CLASSROOM BLOCK Bill No. 9 Metalwork			

Brought Forward	R	
Actuators		
All rates for shopfronts with actuators to include for the supply and installation of actuators as specified		
Scaffolding		
All scaffolding should be provided by the contractor and no claims/ qualifications will be accepted.		
Protection		
With this tender, the glazing sub-contractor must supply a statement concerning protection that will be provided to finishes and components until Practical Completion. This to include specific references to the method of removal of such protection. All tenderers to include cost of protection in tender price.		
Installation		
All measurements to be checked on site prior to ordering and manufacturing.		
Aluminium sections and shop drawings to be accepted by Architect prior to manufacturing.		
Allow for water and weather proof polysulphide sealant to approved specifications all around frame junctions to plaster and other materials.		
Profiles		
Tenderers to provide typical details of proposed aluminium section to be used in the design.		
Structural Silicone		
Tenderers to allow a 10 year guarantee on all powdercoating.		
Preliminary and Shop Drawings:		
The contractor shall submit preliminary design drawings showing basic system sections for the Architect's approval.		
Carried Forward	R	
Section No. 3 2 GRADE R CLASSROOM BLOCK Bill No. 9 Metalwork		

Brought Forward	R	
After approval and prior to fabrication detailed shop drawings shall be prepared and submitted to the Architect for approval.		
Fixing:		
The contractor is to take special note of all fixing details of all aluminium elements and must allow in his price for properly securing the aluminium sections to the structure with and including all necessary steel brackets, rails, timber grounds and sub-frames, including all necessary holing and bolting, etc. This fixing is to be adequately spaced and securely fixed to ensure total stiffness of the door frames, windows, etc. as no sagging causing improper functioning of the windows and doors will be accepted.		
Deflection of structure:		
The contractor is advised to make adequate provision for the design deflection of the structure.		
Tolerances:		
Sizes are approximate only and measurements on site must be taken before fabrication. Due allowance must be made for tolerances in accordance with the Architect's details.		
Protection:		
The contractor will be required to protect his work during the course of construction, which protection shall be adequate for the purpose and to the full approval of the Architect.		
Such protection shall only be removed after a written instruction from the Architect.		
<u>Cleaning:</u>		
All work must be cleaned down upon completion. Glazing as installed will not be accepted as clean glass and the contractor must allow for polishing glass as and when instructed by the Architect.		
Note: All windows and doors should be read in conjunction with window and door schedules		
Carried Forward	R	
Section No. 3 2 GRADE R CLASSROOM BLOCK Bill No. 9		

	Brought Forward			R		
	WELDED SCREENS, GATES, ETC.					
	Welded MS gate consisting of 50 x 50 x 2.5mm rectangular tubing section frame with 45 degrees mitre at corners, bolted to reveals with 10mm (10M) rawlbolts and welded with 50 x 50 x 5mm mild steel to walls, with 50 x 50 x 2.5mm mild steel rectangular tube gate leaf with 45 degree mitre at corners and two 50 x 50 x 2.5mm horizontal sections, with 12 x					
	12mm mild steel vertical style solid square bars at 100mm c/c, including 3x pair of 20mm diameter bullet-hinges per gate, with "Solid blesbok" 460/313 four lever lockset with rebate set, including welding, bolting, holes, bolts etc., all complete as per the architect's specifications					
3/9/1	Steel gate to door, size 914 x 2032mm high	No	4			
	PRESSED STEEL DOOR FRAMES					
	1.2mm thick Single rebated frame suitable for half brick walls, complete with lugs and base ties, with red oxide primer factory finish by manufacturer					
3/9/2	813 x 2032mm single door	No	4			
3/9/3	914 x 2032mm single door	No	6			
	<u>1.2mm thick Single rebated frame suitable for one</u> brick walls, complete with lugs and base ties, with red oxide primer factory finish by manufacturer					
3/9/4	914 x 2032mm single door	No	7			
	WINDOWS FRAMES, etc.					
	Standard mild steel school type Top-hung open out window frame (with brass fittings), with burglar bars to opening and fixed sections, consisting of 10mm diameter mild steel round bars to standard NBP2 pattern, welded at intersections and window frames, all as per architect's specification					
3/9/5	Window size 881 x 1240mm high	No	12			
3/9/6	Window size 881 x 820mm high	No	8			
3/9/7	Window size 534 x 648mm high	No	4			
	Carried Forward to Summary of Section No. Section No. 3 2 GRADE R CLASSROOM BLOCK Bill No. 9 Metalwork			R		_
		I	I	I	· · · · ·	

ltem No			Quantity	Rate	Amount
	BILL NO. 10				
	PLASTERING				
	PREAMBLES				
	NOTE : The tenderer is referred to the relevant clauses in the Model Preambles for Trades (2008 Edition) as issued by the Association of South African Quantity Surveyors before pricing this bill.				
	SUPPLEMENTARY PREAMBLES				
	Supplementary preamble items described in Bill No. 1, shall equally apply to this bill.				
	GENERAL NOTES TO TENDERERS				
	General notes, described in Bill No.1, shall equally apply to this Bill.				
	<u>SCREEDS</u>				
	<u>1:4 Cement sand screed on concrete, worked down</u> to a true and even surface with a steel trowel				
3/10/1	30mm Thick on floors and landings	m2	174		
3/10/2	30mm Thick to falls and currents	m2	7		
	INTERNAL PLASTER				
	One coat smooth 1:5 cement sand plaster on brickwork to receive finish				
3/10/3	On brick walls	m2	496		
3/10/4	On narrow widths	m2	50		
	<u>CORNER PROTECTORS, DIVIDING STRIPS,</u> <u>ETC</u>				
3/10/5	Aluminium straight edge M-trim suitable for under- screed fixing in vinyl/ceramic, etc. installed as per manufactures recommendation and specification.	m	100		
	Carried Forward to Summary of Section No.			R	
	Section No. 3 2 GRADE R CLASSROOM BLOCK Bill No. 10 Plastering				

ltem No		Quantity	Rate	Amount
	BILL NO. 11			
	TILING			
	PREAMBLES			
	NOTE : The tenderer is referred to the relevant clauses in the Model Preambles for Trades (2008 Edition) as issued by the Association of South African Quantity Surveyors before pricing this bill.			
	SUPPLEMENTARY PREAMBLES			
	Supplementary preamble items described in Bill No. 1, shall equally apply to this Bill.			
	Pricing			
	Prices are to included for the following: Cutting, handling, labour, adhesive etc.			
	<u>Fixing</u>			
	Tiling described as "fixed with adhesive on power floated concrete" shall be deemed to include for approved tiling key-coat.			
	Ceramic, porcelain, marble and granite tiles are to be fixed, grouted and pointed with suitable adhesives and grouts, as recommended by the Architect. Costs are hereby deemed to include the cost of this requirement.			
	Payment for work that is deemed measurable, in respect of the conditions of contract, and which comprises cutting, leaving, or forming, rectangular holes and notches through tiling is hereby deemed to apply only to holes and notches that do not exceed 600mm girth. Those exceeding 600mm in girth are hereby deemed to be "square cutting", which is hereby deemed to be part of the work description for that type of tiling and is not measurable as a separate item of work.			
	<u>Wastage</u>			
	Tile wastage in excess of 10% will be for the tenderer's account.			
	Carried Forward		R	
	Section No. 3 2 GRADE R CLASSROOM BLOCK Bill No. 11 Tiling			

	Brought Forward			R	
	GENERAL NOTES TO TENDERERS				
	General notes, described in Bill No. 1, shall equally apply to this Bill.				
	Note				
	All scaffolding should be provided by the contractor and no claims/qualifications will be accepted.				
	WALL TILING				
	150 x 150 x 6mm ceramic tiles (PC allowance of R 120.00/m2 excludes V.A.T. but includes delivery to site), includes waste, laying, supply and fixing with an approved adhesive and jointing white grout all as per manufacturers specifications				
3/11/1	Splash backs	m2	1		
	FLOOR TILING				
	420 x 420 x 11.5mm Thick non-slip ceramic tiles (P.C allowance of R 200.00/m2 excludes V.A.T. but includes delivery to site), includes waste, laying, supply and fixing with an approved adhesive and jointing in waterproof cementetious grout				
3/11/2	On floors	m2	180		
3/11/3	75mm high skirting	m	156		
	ATTIC STOCK				
3/11/4	420 x 420 x 11.5mm Thick non-slip ceramic tiles (P.C allowance of R 200.00/m2 excludes V.A.T. but includes delivery to site)	m2	18		
	SUNDRIES				
	10mm aluminium straight edge trim				
3/11/5	Dividing strip between tiles and door frames	m	4		
	<b>Carried Forward to Summary of Section No.</b> Section No. 3			R	
	2 GRADE R CLASSROOM BLOCK Bill No. 11 Tiling				

ltem No		Quantity	Rate	Amount
	BILL NO. 12			
	PLUMBING AND DRAINAGE (PROVISIONAL)			
	PREAMBLES			
	NOTE : The tenderer is referred to the relevant clauses in the Model Preambles for Trades (2008 Edition) as issued by the Association of South African Quantity Surveyors before pricing this bill.			
	SUPPLEMENTARY PREAMBLES			
	Supplementary preamble items described in Bill No. 1, shall equally apply to this bill.			
	uPVC pipes and fittings:			
	Sewer and drainage pipes and fittings shall be jointed and sealed with butyl rubber rings			
	uPVC pressure pipes and fittings:			
	Pipes for water supply shall be of the class stated			
	Excavations:			
	No claim for excavation in material other than "earth" will be entertained unless the contractor has timeously notified the quantity surveyor thereof prior to backfilling, and has obtained, in writing , authorised classification thereof.			
	"Intermediate material" and " hard rock" shall be as defined in "Earthworks".			
	Quantities of all excavations, carting away excavated material and backfilling are calculated on the nett extent to be formed, or filled, in accordance with drawings and specifications, and the Contractor is to allow in his prices for any bulking.			
	Classes of excavation shall be as S.A.B.S 1200D clause 3.1.2.			
	Carried Forward		R	
	Section No. 3 2 GRADE R CLASSROOM BLOCK Bill No. 12 Plumbing and Drainage			

	Brought Forward			R	
	Laying, backfilling, bedding, etc., of pipes:				
	Pipes shall be laid and bedded, and trenches shall be carefully backfilled, in accordance with the specific instructions				
	GENERAL NOTES TO TENDERERS				
	General notes, described in Bill No.1, shall equally apply to this Bill.				
	RAINWATER GOODS				
	<u>Gutters</u>				
3/12/1	100 x 100 x 0.6mm thick Ogee profile eaves gutter aluminium box gutter, fixed with and including fixing clips to fascia boards	m	77		
3/12/2	Extra over eaves gutter for stopped end	No	8		
3/12/3	Extra over eaves gutter for corner	No	33		
3/12/4	Extra over eaves gutter for outlet	No	8		
	Rainwater downpipes				
3/12/5	100mm diameter x 0.6mm thick rainwater downpipe with Chromadek finish (Colour: TBC), fixed with and including brackets to wall face, with brackets spaced as per manufacturer's recommendations, and with downpipes spaced as per engineer's specification	m	28		
3/12/6	Extra over downpipe for offset	No	16		
3/12/7	Extra over downpipe for shoe	No	8		
	SANITARY FITTINGS				
	Refer to sanitary schedule drawing for full description of abbreviations				
	Carried Forward Section No. 3 2 GRADE R CLASSROOM BLOCK Bill No. 12 Plumbing and Drainage			R	

	Rrc	ought Forward		R	
		agin i oi wai u			
	WASH HAND BASINS				
	Vaal Sanitaryware "Hibiscus" vitreous c with three semi-punched holes tap holes integrated overflow, including chain stay through the centre semi-punched tap ho with plug and chain, hung to walls (PC a R450.00/no excludes V.A.T. but includes site), includes waste, supply and fixing	s, including <u>/ hole</u> .le, supplied .llowance of			
3/12/8	WHB, installed complete	No	4		
	WATER CLOSET				
	Vaal Sanitaryware "Daisy" semi-close co closet comprising double flap heavy dut thermoplastic seat rim pan and matching cistern complete with lid, fitments and fl elbow (PC allowance of R2 800.00/no ex V.A.T. but includes delivery to site), inclu supply and fixing	Y g 9 litre ush pipe cludes			
3/12/9	WC, installed complete	No	2		
	Vaal Sanitaryware "Pearl Paraplegic" se coupled water closet, comprising double duty thermoplastic seat rim pan and mar cisten, including dog leg twice bent 45 d straight cistern back grab rail, including made chromium plated side-flush lever. allowance of R9 300.00/no excludes V.A includes delivery to site), includes waste and fixing	e flap heavy tching 9 litre legrees and purpose (PC .T. but			
3/12/10	Paraplegic WC, installed complete	No	2		
	SINKS, etc. Stainless steel single bowl sink, size 138 complete on and including integrated su legs (PC allowance of R1500.00/no exclu but includes delivery to site), includes we and fixing	ipports and ides V.A.T.			
3/12/11	Stainless steel Sink, complete.	No	2		
	Ca Section No. 3 2 GRADE R CLASSROOM BLOCK Bill No. 12 Plumbing and Drainage	nrried Forward		R	

	Brought Forward	[		R	
	<u>CHROME PLATED WASTE UNIONS, ETC.</u> (Supply & Fit)				
3/12/12	32mm Basin waste union	No	4		
3/12/13	38mm Sink waste union	No	2		
	TOILET ROLL HOLDER				
	To be approved by Architect				
3/12/14	130 x 560 x 130mm mild steel vandal proof Toilet paper roll holder (Colour: White), plugged and screwed to walls	No	2		
	SOAP DISPENSER				
	To be approved by Architect				
3/12/15	110 x 170 x 35mm high plastic Soap dispenser (Colour: White and transparent), with lever button and pump, plugged and screwed to wall	No	3		
	PAPER TOWEL DISPENSER				
	To be approved by Architect				
3/12/16	360 x 380 x 240mm high lockable auto-cut (reflex) plastic Paper towel dispenser (Colour: White), plugged and screwed to wall	No	2		
	TAPS, VALVES, ETC				
	Similar Approved				
3/12/17	15mm Cobra brass watertight hose Bib tap (Code: 108- 15)	No	2		
3/12/18	15mm Cobra Watertech chrome plated single tap hole Sink mixer with overarm swivel sprout (Code: 3396ST)	No	2		
	Carried Forward Section No. 3 2 GRADE R CLASSROOM BLOCK Bill No. 12 Plumbing and Drainage			R	

	Brought Forward			R		
	FIRE FIGHTING EQUIPMENT					
	Extinguishers including initial charge and setting up in position:					
3/12/19	9kg dry chemical powder fire extinguisher	No	2			
3/12/20	Fire hose reel with 30m plastic hose, chromium plated stopcock, shut-off nozzle and wall bracket	No	2			
	TESTING					
3/12/21	Testing water pipe system		ltem			
	BUDGETARY ALLOWANCE					
3/12/22	Allow an amount of R170 000.00 (One Hundred and Seventy Thousand) for the supply and installation of Sanitary Fitting Sundries		Item		170 000.	00
	Carried Forward to Summary of Section No.			R		
	Section No. 3 2 GRADE R CLASSROOM BLOCK Bill No. 12					
	Plumbing and Drainage					

ltem No			Quantity	Rate	Amount
	BILL NO. 13				
	<u>GLAZING</u>				
	PREAMBLES				
	NOTE : The tenderer is referred to the relevant clauses in the Model Preambles for Trades (2008 Edition) as issued by the Association of South African Quantity Surveyors before pricing this bill.				
	SUPPLEMENTARY PREAMBLES				
	Supplementary preamble items described in Bill No. 1, shall equally apply to this Bill.				
	GENERAL NOTES TO TENDERERS				
	General notes, described in Bill No. 1, shall equally apply to this Bill.				
	Note:				
	All glazing to comply with SABS 1263 Part 3:1998. Light and ventilation to comply with Part O if NBR 0400				
	GLASS TO STEEL WITH PUTTY				
	5mm clear floated glass fixed glazing putty				
3/13/1	Panes not exceeding 0.1m2	m2	19		
	6mm obscure floated glass fixed glazing putty				
3/13/2	Panes not exceeding 0.1m2	m2	1		
	TOPS, SHELVES, DOORS, MIRROR ETC				
	6mm Polished plate float glass mirrors with square polished edges plugged with chrome plated detachable screws or similarly approved				
3/13/3	Mirror 400 x 600 mm high	No	2		
	Carried Forward to Summary of Section No. Section No. 3			R	
	2 GRADE R CLASSROOM BLOCK Bill No. 13 Glazing				

ltem No			Quantity	Rate	Amount
	BILL NO. 14				
	PAINTWORK				
	PREAMBLES				
	NOTE : The tenderer is referred to the relevant clauses in the Model Preambles for Trades (2008 Edition) as issued by the Association of South African Quantity Surveyors before pricing this bill.				
	SUPPLEMENTARY PREAMBLES				
	Supplementary preamble items described in Bill No. 1, shall equally apply to this Bill.				
	GENERAL NOTES TO TENDERERS				
	General notes, described in Bill No. 1, shall equally apply to this Bill.				
	FIBRE CEMENT				
	Prepare and apply one coat universal undercoat and two coats Super Acrylic PVA paint or similar approved, colour to be confirmed by architect				
3/14/1	On internal ceilings and cornices	m2	230		
3/14/2	Fibre cement fascias boards not exceeding 300mm high or wide painted on both side	m	155		
	Prepare and apply one coat alkali resistant sealer and two coats mat enamel paint, colour to be confirmed by architect				
3/14/3	Fiber cement window sill not exceeding 300mm high or wide	m	20		
	Carried Forward			R	
	Section No. 3 2 GRADE R CLASSROOM BLOCK Bill No. 14 Paintwork			i v	

	Dustraht Familia	I		R	<b>I</b>	<u> </u>
	Brought Forward			ĸ		
	FLOATED PLASTER INTERNAL WALLS					
	Prepare and apply one coat merit universal undercoat and two coats Super Acrylic PVA paint or similar approved, colour to be confirmed by architect					
3/14/4	Plastered walls	m2	496			
	METAL SURFACES					
	Prepare and apply one coat Duraphos, one coat universal under coat and two coats gloss enamel paint, colour to be confirmed by architect					
3/14/5	On gates, grilles, burglar screens, balustrades, etc (both sides measured on full flat area)	m2	19			
3/14/6	On window frames	m2	20			
3/14/7	On door frames	m2	22			
3/14/8	On gutters	m	77			
3/14/9	On downpipes	m	28			
	WOOD					
	Prepare and apply one coat universal undercoat and two coats acrylic PVA, colour to be confirmed by architect					
3/14/10	On door	m2	40			
	Prepare and paint three coats clear varnish:					
3/14/11	On door	m2	16			
	Carried Forward to Summary of Section No.			R		
	Section No. 3 2 GRADE R CLASSROOM BLOCK Bill No. 14 Paintwork					

	SECTION SUMMARY			
Bill No		Page No		Amount
3/1	Earthworks	3/3		
3/2	Concrete, Formwork and Reinforcement	3/7		
3/3	Masonry	3/11		
3/4	Waterproofing	3/12		
3/5	Roof Coverings	3/14		
3/6	Carpentry and Joinery	3/18		
3/7	Ceilings, Partitions and Access Flooring	3/21		
3/8	Ironmongery	3/26		
3/9	Metalwork	3/30		
3/10	Plastering	3/31		
3/11	Tiling	3/33		
3/12	Plumbing and Drainage	3/38		
3/13	Glazing	3/39		
3/14	Paintwork	3/41		
	Carried to Final Summary		R	
	Section No. 3 2 GRADE R CLASSROOM BLOCK			

ltem No		Quantity	Rate	Amount
	SECTION NO. 4			
	BILL NO. 1			
	EARTHWORKS (PROVISIONAL)			
	PREAMBLES			
	NOTE : The tenderer is referred to the relevant clauses in the Model Preambles for Trades (2008 Edition) as issued by the Association of South African Quantity Surveyors before pricing this bill.			
	SUPPLEMENTARY PREAMBLES			
	Supplementary preamble items described in Bill No. 1, shall equally apply to this Bill.			
	GENERAL NOTES TO TENDERERS			
	General notes, described in Bill No.1, shall equally apply to this Bill.			
	NOTES			
	Carting away of excavated material			
	Descriptions of carting away of excavated material shall be deemed to include loading excavated material onto trucks directly from the excavations or, alternatively, from stock piles situated on the building site			
	Filling			
	Notwithstanding the reference to prescribed multiple handling in clause 1 page 6 of the Standard System of Measuring Building Work, prices for filling and backfilling shall include for all selection and any multiple handling of material			
	Excavations measured in successive depths of 2m.			
	Carried Forward		R	
	Section No. 4 SMALL ADMINISTRATION BLOCK Bill No. 1			
	Earthworks			

	Brought Forward			R	
	SITE CLEARANCE ETC				
	Site clearance				
4/1/1	Digging up and removing rubbish, debris, vegetation, hedges, shrubs and trees not exceeding 200mm girth, bush, etc	m2	266		
	EXCAVATIONS				
	Excavation in earth not exceeding 2m deep				
4/1/2	Trenches	m3	74		
	Extra over excavations in earth to trenches and holes for				
4/1/3	Excavation in soft rock	m3	7		
4/1/4	Excavation in hard rock	m3	4		
	CARTING AWAY OF EXCAVATED MATERIAL				
	Note:				
	Description of carting away of excavated material shall be deemed to include loading excavated material onto trucks directly from the excavations or , alternatively, from stock piles situated on the building site.				
4/1/5	Extra over all excavation for carting away surplus material from excavation and / or stockpile on site to a dumping site to be located by the Contractor	m3	43		
	RISK OF COLLAPSE OF EXCAVATIONS				
	<u>Risk of collapse to side of excavation in earth not</u> exceeding 1,5m deep				
4/1/6	Trenches and holes	m2	238		
	Keeping excavations free of water				
4/1/7	Keeping excavations free of water		Item		
	Carried Forward			R	
	Section No. 4 SMALL ADMINISTRATION BLOCK Bill No. 1 Earthworks				

	Brought Forward			R	
	FILLING, ETC.				
	Earth filling obtained from the excavations and/or prescribed stock piles on site compacted to 93% Mod AASHTO density in layers not exceeding 150mm thick				
4/1/8	Backfilling to trenches, holes, etc	m3	35		
4/1/9	Under floors, steps, pavings, etc	m3	126		
	Imported gravel filling (G7) stabilise with 2-3% cement compacted to 93% Mod AASHTO density in layers not exceeding 150mm thick				
4/1/10	Backfilling to trenches, holes, etc	m3	11		
4/1/11	Under floors, steps, pavings, etc	m3	27		
	Filling supplied by the Contractor under floors, trenches, etc.				
4/1/12	Sub-base filling (G5) from excavations under solid floors, steps, etc. compacted to 95% modified AASHTO density in layers not exceeding 150mm thick	m3	27		
	COMPACTION OF SURFACES				
4/1/13	Prepare ground surface by scarifying sub-grade, rip and re-compact 150mm to 90% modified AASHTO density	m2	240		
	WEED KILLERS, INSECTICIDES, TERMITES, etc.				
	Protection against termites, ants, etc				
4/1/14	Under floors etc including forming and poisoning shallow furrows against foundation walls etc, filling in furrows and ramming	m2	240		
4/1/15	To bottom and sides of excavated trenches, Holes, etc.	m2	312		
	Carried Forward to Summary of Section No.			R	
	Section No. 4 SMALL ADMINISTRATION BLOCK Bill No. 1 Earthworks				

ו		Quantity	Rate	Amount
	BILL NO. 2			
	CONCRETE, FORMWORK AND REINFORCEMENT			
	PREAMBLES			
	NOTE : The tenderer is referred to the relevant clauses in the Model Preambles for Trades (2008 Edition) as issued by the Association of South African Quantity Surveyors before pricing this bill.			
	SUPPLEMENTARY PREAMBLES			
	Supplementary preamble items described in Bill No. 1, shall equally apply to this Bill.			
	Cost of tests			
	The costs of making, storing and testing of concrete test cubes as required under clause 7, "Tests" of SANS 1200 G, shall include the cost of providing cube moulds necessary for the purpose, for testing costs and for submitting reports on the tests to the principal agent. The testing shall be undertaken by an independent firm or institution nominated by the contractor to the approval of the principal agent. (Test cubes are measured separately)			
	<u>Formwork</u>			
	Descriptions of formwork shall be deemed to include use and waste only (except where described as "left in" or "permanent"), for fitting together in the required forms, wedging, plumbing and fixing to true angles and surfaces as necessary to ensure easy release during stripping and for reconditioning as necessary before re- use. The vertical strutting shall be carried down to such construction as is sufficiently strong to afford the required support without damage and shall remain in position until the newly constructed work is able to support itself.			
	Carried Forward		R	
	Section No. 4 SMALL ADMINISTRATION BLOCK Bill No. 2			

Brought Forward	R
Formwork to soffits of solid slabs, etc. shall be deemed to be to slabs not exceeding 250mm thick unless otherwise described. Formwork to soffits of slabs, beams, etc. shall be deemed to be propped up	
exceeding 1,5m and not exceeding 3,5m high unless otherwise described.	
Formwork to sides of bases, pile caps, ground beams, etc. will only be measured where it is prescribed by the engineer for design reasons. Formwork necessitated by irregularity or collapse of excavated faces will not be measured and the cost thereof shall be deemed to be included in the allowance for taking the risk of collapse of the sides of the excavations, provision for which is made in "Earthworks".	
The Tenderer is to note that for the "off-shutter" concrete finish shall be in accordance with the architectural specification 616 CON-140: Smooth + fair	
finish:- · Degree of accuracy: I · Finish: Smooth and even · Form facing material to produce a smooth, hard,	
<ul> <li>uniform texture on the concrete</li> <li>Steel faced formwork. Joints grout-tight.</li> <li>Panels shall be as large as practicable and arranged in a regular pattern as a feature of the</li> </ul>	
<ul> <li>surface</li> <li>Formwork tie holes: to the approval of the architect</li> <li>Repair imperfections: not allowed. Tie bolt holes</li> </ul>	
shall be patched Not permitted: blowholes, small fins, bulges, irregularities, voids, honeycombing, segregation and other large defects.	
<ul> <li>Concrete surfaces: No further treatment to form a smooth finish of uniform texture, appearance and colour</li> </ul>	
Structural Concrete	
Tenderers are referred to the Structural Engineer's - Standard Specifications which should be read before pricing this trade in particular, but also the other trades. The use of extenders, fly-ash, etc. are clearly described on this drawing.	
Carried Forward	R
Section No. 4 SMALL ADMINISTRATION BLOCK Bill No. 2	
Concrete, Formwork and Reinforcement	

	Brought Forward			R	
	GENERAL NOTES TO TENDERERS				
	General notes, described in Bill No.1, shall equally apply to this Bill.				
	UNREINFORCED CONCRETE CAST AGAINST EXCAVATED SURFACES				
	15Mpa/19mm concrete				
4/2/1	Blinding	m3	4		
	REINFORCED CONCRETE CAST AGAINST EXCAVATED SURFACE				
	25MPa/19mm Concrete				
4/2/2	Strip footings	m3	18		
	REINFORCED CONCRETE CAST IN FORMWORK				
	20Mpa/19mm concrete				
4/2/3	Concrete Apron cast to fall etc,	m3	6		
	25MPa/19mm Concrete				
4/2/4	Surface beds cast in panels	m3	23		
	TEST BLOCKS				
	Notes:				
	Concrete strength test cubes, label and send to an approved laboratory for testing, pay all charges and submit report to the Regional Representative. Only successful tests will be paid for (Provisional)				
4/2/5	Making and testing 150 x 150 x 150mm concrete strength test cube (Provisional)	No	23		
	Carried Forward			R	
	Section No. 4 SMALL ADMINISTRATION BLOCK Bill No. 2 Concrete, Formwork and Reinforcement				

	Brought Forward			R	$\square$
	SUNDRIES TO CONCRETE				
	Surface treatment				
4/2/6	Power float top surface of concrete surface bed to a true and even level finish	m2	240		
	ROUGH FORMWORK (DEGREE OF ACCURACY II)				
	Rough formwork to sides				
4/2/7	Edges, risers, ends and reveals not exceeding 300mm high or wide	m	118		
	MOVEMENTS JOINTS ETC,				
	Expansion joints				
4/2/8	10mm soft board or similar approved between concrete and brick wall	m	58		
	REINFORCEMENT (PROVISIONAL)				
	High and mild tensile steel reinforcement to structural concrete work				
4/2/9	All diameter bars	t	1		
	Fabric reinforcement:				
4/2/10	Type 245 fabric reinforcement in concrete surface beds, slabs, etc.	m2	179		
	Carried Forward to Summary of Section No. Section No. 4			R	_
	SMALL ADMINISTRATION BLOCK Bill No. 2				
	Concrete, Formwork and Reinforcement				

ltem No		Quantity	Rate	Amount
	BILL NO. 3			
	MASONRY			
	PREAMBLES			
	NOTE : The tenderer is referred to the relevant clauses in the Model Preambles for Trades (2008 Edition) as issued by the Association of South African Quantity Surveyors before pricing this bill.			
	SUPPLEMENTARY PREAMBLES			
	Supplementary preamble items described in Bill No. 1, shall equally apply to this Bill.			
	GENERAL NOTES TO TENDERERS			
	General notes, described in Bill No.1, shall equally apply to this Bill.			
	Sizes in descriptions			
	Where sizes in descriptions are given in brick units, "one brick" shall represent the length and "half brick" the width of a brick			
	Hollow walls etc			
	Descriptions of hollow walls shall be deemed to include leaving every fifth perpend of the bottom course of the external skin open as a weep hole. Walls in two skins described as "bagged and sealed" shall be deemed to include having the outer face of the inner skin bagged with 1:6 cement and sand mixture and sealed with two coats "Brickseal" bitumen emulsion waterproofing coating.			
	Face bricks			
	Bricks shall be ordered timeously to obtain uniformity in size and colour			
	Carried Forward Section No. 4 SMALL ADMINISTRATION BLOCK		R	
	Bill No. 3 Masonry			

	Brought Forward			R	
	Pointing				
	Descriptions of recessed pointing to fair face brickwork and face brickwork shall be deemed to include square recessed, hollow recessed, weathered pointing, etc				
	BRICKWORK IN FOUNDATION				
	Brickwork in 73mm burnt clay masonry units class NFP in Class II mortar, laid in stretcher bond with 10mm flush joints				
4/3/1	One brick wall	m2	89		
	SUPERSTRUCTURE BRICKWORK				
	Brickwork of NFP brick in class II mortar laid in stretcher bond with 10mm flush joints				
4/3/2	One brick wall	m2	223		
4/3/3	Half brick wall	m2	133		
	<u>Mass brickwork in regular piers of NFP brick in</u> <u>class II mortar laid in stretcher bond</u>				
4/3/4	330 x 330mm Brick Piers	m3	1		
	<u>Mass brickwork in L-shaped piers of NFP brick in</u> <u>class II mortar laid in stretcher bond</u>				
4/3/5	310 x 330mm L-shaped Brick Piers	m3	0.5		
	FACE BRICKWORK				
	Bricks shall be ordered timeously to obtain uniformity in size and colour				
	"Corobrick" face bricks (Colour: TBC) with PC sum amount of R 4 500.00 per thousand bricks delivered to site (excluding VAT) manufactured in accordance with SANS 227-2007, bedded and jointed in Class II mortar and pointed with recessed 6mm joints in both directions				
4/3/6	Extra over brickwork for face brickwork in foundations (Provisional)	m2	178		
	Carried Forward Section No. 4 SMALL ADMINISTRATION BLOCK Bill No. 3 Masonry			R	

	Brought Forward			R	
4/3/7	Extra over brickwork for face brickwork in superstructure	m2	239		
4/3/8	Extra over brickwork for face brickwork in brick-on-edge header course lintel	m	26		
4/3/9	Extra over brickwork for face brickwork in brick-on-edge header course sills, bedded in mortar and set slightly sloped	m	22		
4/3/10	Extra over brickwork for face brickwork to piers	m2	14		
	BRICKWORK SUNDRIES				
	Brickwork reinforcement				
4/3/11	75mm Wide reinforcement built in horizontally	m	391		
4/3/12	150mm Wide reinforcement built in horizontally.	m	1 190		
	"Allied concrete" or similar approved prestressed fabricated lintels				
4/3/13	100 x 70mm Lintels in lengths not exceeding 3m	m	29		
4/3/14	175 x 70mm Lintels in lengths not exceeding 3m	m	9		
	Turning pieces				
4/3/15	110mm Wide turning piece to flat brick lintels	m	29		
	<u>Air bricks etc</u>				
4/3/16	Set of 2 240 x 155mm Terracota air bricks as per architects specification	No	2		
	Fair cutting to face brickwork				
4/3/17	Fair raking cutting at gables	m	27		
	Roof ties				
4/3/18	30 x 1.2mm galvanised steel strapping, built into wall for 5 courses and minimum 800mm to be fixed to trusses	No	50		
	Carried Forward			R	
	Section No. 4 SMALL ADMINISTRATION BLOCK Bill No. 3 Masonry				

	Brought Forward		R		
	MOVEMENTS JOINTS ETC,				
	Expansion joints				
4/3/19	30mm softboard between vertical brick surfaces not exceeding 300mm wide m	2 10			
	Carried Forward to Summary of Section No. Section No. 4		R		╞
	SMALL ADMINISTRATION BLOCK Bill No. 3 Masonry				
	C4.4/11	1		l	I

ltem No			Quantity	Rate	Amount
	BILL NO. 4				
	WATERPROOFING				
	PREAMBLES				
	NOTE : The tenderer is referred to the relevant clauses in the Model Preambles for Trades (2008 Edition) as issued by the Association of South African Quantity Surveyors before pricing this bill.				
	SUPPLEMENTARY PREAMBLES				
	Supplementary preamble items described in Bill No. 1, shall equally apply to this bill.				
	GENERAL NOTES TO TENDERERS				
	General notes, described in Bill No.1, shall equally apply to this Bill.				
	DAMP PROOFING OF WALLS AND FLOORS				
	One layer of 375 micron "Consol Plastic Brikgrip DPC" embossed damp proof course				
4/4/1	Under cills, etc.	m2	5		
	One layer of 250 micron "USB Green" or similar approved dampproof membrane sealed at laps with PVC self -adhesive tape				
4/4/2	Under surface beds.	m2	240		
	JOINTS SEALANTS, ETC.				
	Mastic grey polysulphide sealing compound including raking out of joints filler as necessary				
4/4/3	10mm Isolation Joints between surface bed concrete and brick wall	m	58		
	Carried Forward to Summary of Section No.			R	
	Section No. 4 SMALL ADMINISTRATION BLOCK Bill No. 4 Weterproofing				
	Waterproofing				

ltem No			Quantity	Rate	Amount
	BILL NO. 5				
	ROOF COVERINGS				
	PREAMBLES				
	NOTE : The tenderer is referred to the relevant clauses in the Model Preambles for Trades (2008 Edition) as issued by the Association of South African Quantity Surveyors before pricing this bill.				
	SUPPLEMENTARY PREAMBLES				
	Supplementary preamble items described in Bill No. 1, shall equally apply to this bill.				
	GENERAL NOTES TO TENDERERS				
	General notes, described in Bill No.1, shall equally apply to this Bill.				
	ROOF SHEETING				
	0.6mm thick "Brownbuilt Klip-lok light Industrial" galvanised troughed roof sheeting with "Chromadek - Traffic Green" finish on one side, and 0.6mm galvanised steel accessories fixed to timber purlins or rails fixed in strict accordance to the manufacturer's instructions and fixed by an approved erector. A written and approved five (5) year guarantee of water-tightness shall be issued after approval of roofs by the manufacturer				
4/5/1	Roof sheeting pitch not exceeding 25 degrees	m2	237		
4/5/2	550mm girth Ridge capping, 3 times bent and notched on site to suit roof profile	m	22		
4/5/3	550mm girth close cut and mitred Valley gutter, 4 times bent and including soakers, etc	m	6		
	Carried Forward Section No. 4 SMALL ADMINISTRATION BLOCK Bill No. 5 Roof Coverings			R	

	Brought Forward		R	
	ROOF AND WALL INSULATION			
	Sisalation "Bubble Foil" aluminium foil binded insulation			
4/5/4	135mm thick Insulation laid over purlins (at approximately 750mm centres), fixed concurrent with sheeting with and including galvanised steel accessories m2	237		
	Carried Forward to Summary of Section No.		R	
	Section No. 4			 ╞
	SMALL ADMINISTRATION BLOCK Bill No. 5			
	Roof Coverings			
	C4 4/14			

ltem No		Quantity	Rate	Amount
	BILL NO. 6			
	CARPENTRY AND JOINERY			
	PREAMBLES			
	NOTE : The tenderer is referred to the relevant clauses in the Model Preambles for Trades (2008 Edition) as issued by the Association of South African Quantity Surveyors before pricing this bill.			
	SUPPLEMENTARY PREAMBLES			
	Supplementary preamble items described in Bill No. 1, shall equally apply to this bill.			
	GENERAL NOTES TO TENDERERS			
	General notes, described in Bill No.1, shall equally apply to this Bill.			
	Joinery			
	Descriptions of frames shall be deemed to include frames, transoms, mullions, rails, etc.			
	Descriptions of hardwood joinery shall be deemed to be fixed with hardened steel nails or shot pins to brickwork or concrete.			
	Fixing			
	Items described as nailed shall be deemed to be fixed with hardened steel nails or shot pins to brickwork or concrete			
	Decorative laminate finish			
	Laminate finish shall be glued under pressure. Edge strips shall be butt jointed at junctions with adjacent similar finish			
	Timber			
	All softwood to be South African Pine			
	Carried Forward		R	
	Section No. 4 SMALL ADMINISTRATION BLOCK Bill No. 6 Carpentry and Joinery			

Brought Forward	R	
Descriptions		
Items described as "bolted" shall be deemed to exclude the bolts and include the holes unless otherwise described.		
Where the fixing of members is not stated it shall mean the nailing of one timber member to another.		
The term "planted on" shall mean the nailing of one timber member to another		
The term "screwed on" shall mean the countersunk screwing of one timber member to another.		
The term "screwed on and pelleted" shall mean the screwing of one timber member to another with the heads of screw sunk and pelleted.		
The term "plugged" shall mean the countersunk screwing of a timber member to and including plastic plugs in brickwork or concrete.		
The term "plugged and pelleted" shall mean the screwing of a timber member to and including plastic plugs in brickwork or concrete with heads of screw sunk and pelleted.		
Shelving, etc. described as screwed to steel must be fixed from underside and prices are to include for countersunk drilling through the steel for screw fixing.		
Descriptions of floors, ceilings, joinery, etc. shall be deemed to include for all square cutting		
Descriptions of items given in linear metre shall be deemed to include for mitres, stopped ends, fitted intersections, etc.		
Descriptions of rounded angles, rebates, grooves, chamfers, moulded edges, etc. shall be deemed to include for angles, ends, etc.		
Carried Forward	R	
Section No. 4 SMALL ADMINISTRATION BLOCK Bill No. 6		
Carpentry and Joinery		

	Brought Forward			R		
	ROOFS, ETC					
	Plate nailed timber roof truss construction					
	The following is applicable in respect of roof trusses:					
	All timber to be sawn softwood in accordance with V4 or M4 as defined in SABS 563 or SABS 1245.					
	Metal connector plates shall have a minimum yield strength of 228 MPa and a minimum ultimate tensile strength of 330 Mpa with hot-dip galvanised finish.					
	All joints to be close fitted butt joints.					
	Trusses shall be designed by a registered supplier of prefabricated trusses who shall issue an Engineers Certificate upon completion of the installation.					
	The dimensions in the descriptions of the trusses are nominal and actual measurements are to be obtained on site before design or fabrication commences.					
	Tenderers must study the roof plan and sections as attached to the back of these bills of quantities and must obtain prices from a qualified and registered roof truss supplier as no claims in this regard will be entertained.					
	Roof trusses					
4/6/1	Design, supply, take delivery, temporary store, hoist in position and erect plate nailed timber roof trusses, purlins, gang boarding, temporary and permanent bracing, etc (measured on plan)	m2	197			
	Sawn softwood					
4/6/2	38 x 114mm Wall plates	m	60			
	Sundries					
4/6/3	Two coats creosote on sawn timbers	m2	22			
	Carried Forward			R		
	Section No. 4 SMALL ADMINISTRATION BLOCK Bill No. 6 Carpentry and Joinery					
	I	I	I		и І	

	Brought Forward	[		R	
	"Everite FC77" Fascia and badge boards				
4/6/4	15 x 225mm Pressed fibre cement fascia boards, fixed to supports and roof timbers with one brass screw at maximum 750mm centres, including standard aluminium half round cover strips at all joints, as per architect's				
	specification	m	35		
4/6/5	15 x 80 x 300mm fibre cement barge board	m	27		
	DOORS ETC				
	44mm thick solid R&F panel meranti timber doors with masonite backing with 15 horizontal slates on both sides hung to steel frames				
4/6/6	914 x 2032mm single door	No	6		
	<u>WINDOWS</u>				
	"Nutec" fibre cement window cills				
4/6/7	150mm x 15mm thick fibre cement Window sill set flat and slightly projecting, with window sill lug screwed to underside of sill at 400mm centres, minimum of 75mm from end of window sill and bedded in 1:4 cement sand mortar with plastic slip joints at end of sills at plaster reveals and projecting from finished face of wall, all as per manufacturer's recommendations		22		
	<b>Carried Forward to Summary of Section No.</b> Section No. 4 SMALL ADMINISTRATION BLOCK Bill No. 6 Carpentry and Joinery			R	

ltem No		Quantity	Rate	Amount
	BILL NO. 7			
	CEILINGS, PARTITIONS AND ACCESS FLOORING			
	PREAMBLES			
	NOTE : The tenderer is referred to the relevant clauses in the Model Preambles for Trades (2008 Edition) as issued by the Association of South African Quantity Surveyors before pricing this bill.			
	SUPPLEMENTARY PREAMBLES			
	Supplementary preamble items described in Bill No. 1, shall equally apply to this bill.			
	GENERAL NOTES TO TENDERERS			
	General notes, described in Bill No.1, shall equally apply to this Bill.			
	<u>Fixing</u>			
	Items described as "plugged" shall be deemed to include screwing to fibre, plastic or metal plugs at not exceeding 500mm centres, and where described as "bolted", the bolts have been given elsewhere.			
	Items described as "nailed" shall be deemed to be fixed with hardened steel nails or pins, or to be shot-pinned, to brickwork or concrete			
	Ceilings & Bulkheads			
	Unless otherwise described ceilings shall be deemed to be horizontal			
	Steel components			
	All steel components for ceilings, partitions, etc are to be galvanised in accordance with SANS 121			
	Carried Forward		R	
	Section No. 4 SMALL ADMINISTRATION BLOCK			
	Bill No. 7 Ceilings, Partitions and Access Flooring			

	Brought Forward			R	
	Proprietary suspended ceilings				
	Hangers, suspension grids, "lay-in" panels, etc are to be in accordance with the manufacturers' recommendations				
	Where electrical light fittings, diffusers, panels etc are units of the same dimensions as the suspension grid described and allowance must be made in the rates accordingly for their support inclusive of any flexibility in setting out that may be required (ceiling panels have not been deducted and pricing is to take cognisance thereof)				
	Suspension systems				
	Where suspensions of ceilings require a sub-grid, the tenderer should include in his rates for the sub-grid. The design of the sub-grid support is not specified, the tenderer is to obtain the necessary requirements and recommendations for a safe installation from the board and suspension system manufacturer to the satisfaction of the structural engineer.				
	NAILED UP CEILINGS				
	FIBRE - CEMENT BOARDS				
	Similar Approved				
	<u>6mm "Everite Nutec" Fibre-cement boards, jointed</u> with and including galvanised H-type primed pressed steel jointing strips, including brandering as per architect's specifications				
4/7/1	2400 x 1200mm x 6mm Horizontal ceilings, fixed to and including 38 x 38mm sawn softwood brandering at maximum 400mm centres using 38mm long galvanised nails	m2	144		
	CORNICES				
	Similar Approved				
	"Rhino" plasterboard cornice				
4/7/2	75mm Coved cornice, plugged to brickwork	m	169		
					l
	Carried Forward Section No. 4 SMALL ADMINISTRATION BLOCK Bill No. 7 Ceilings, Partitions and Access Flooring			R	

	Brought Forward			R	
	SUNDRIES				
	Extra over for Trap Doors				
4/7/3	Extra over ceiling for 600 x 600mm trap door of 38 x 50mm wrought softwood rebated framing, with one 38 x 38mm sawn softwood cross brander covered with ceiling board and fitted flush in opening	No	1		
	CEILING INSULATION				
	Insulation				
4/7/4	125mm thick Glass wool insulation blanket closely fitted and laid on top of ceiling panels, all in strict accordance with the manufacturer's specifications.	m2	144		
	Carried Forward to Summary of Section No. Section No. 4			R	
	SMALL ADMINISTRATION BLOCK Bill No. 7 Ceilings Dertitions and Assess Flasting				
	Ceilings, Partitions and Access Flooring				

ltem No		Quantity	Rate	Amount
	BILL NO. 8			
	IRONMONGERY			
	PREAMBLES			
	NOTE : The tenderer is referred to the relevant clauses in the Model Preambles for Trades (2008 Edition) as issued by the Association of South African Quantity Surveyors before pricing this bill.			
	SUPPLEMENTARY PREAMBLES			
	Supplementary preamble items described in Bill No. 1, shall equally apply to this bill.			
	GENERAL NOTES TO TENDERERS			
	General notes, described in Bill No.1, shall equally apply to this Bill.			
	Where ironmongery is described as plugged, prices are to include for screwing to and including approved patent plugs in concrete or brickwork with plaster or tiled finish, etc.			
	Proprietary items			
	Where applicable the manufacturers' names or product catalogue titles are given in sub-headings preceding the items			
	Prices are to be based on the specific products/articles specified. If tenderers wish to offer alternative products/articles for certain items, these items are to be clearly marked and the alternative specification given with supporting brochures etc clarifying the features of the products/articles offered			
	On request returnable samples are to be provided to the principal agent for consideration			
	Carried Forward		R	
	Section No. 4 SMALL ADMINISTRATION BLOCK Bill No. 8 Ironmongery		, , , , , , , , , , , , , , , , , , ,	

	Duction by Fairman			R	
	Brought Forward			ĸ	
	Finishes to ironmongery				
	Where applicable finishes to ironmongery are indicated by suffixes in accordance with the following list: BS Satin bronze lacquered CH Chromium plated SC Satin chromium plated SE Silver enamelled GE Grey enamelled AN Anodised natural AS Anodised silver AB Anodised bronze AG Anodised gold ABL Anodised black PB Polished brass PL Polished and lacquered PT Epoxy coated SD Sanded				
	Rates				
	The tenderer is to price for supply, taking delivery of, storing and fixing of the ironmongery listed below.				
	DOOR FURNITURE				
	Similar Approved				
	Handles				
4/8/1	SS Lever handle on rose with cylinder escutcheons (Code: TH120 Cyl S.S)				
		Sets	2.0		
4/8/2	SS Pull handle BT fixed on a 150 x 300 x 1.2mm thick Grade 430 steel plate with no cylinder cutout, with steel plate to have 6 countersunk holes for screw fixing (Code: DHP-430-BL 150X300)	No	6		
	<u>Locks</u>				
4/8/3	SS Cylinder sash lock, with case size 116.5 x 78mm, with forend size 168 x 22mm, with 57mm backset and 61mm centre (Code: D036S SS)	No	2		
	Carried Forward Section No. 4 SMALL ADMINISTRATION BLOCK Bill No. 8 Ironmongery			R	
	SMALL ADMINISTRATION BLOCK				

	<b>-</b> • <i>i</i>	<u> </u>	I		ГГ	
	Brought Forward			R		
4/8/4	SS Cylinder deadlock, with case size 116.5 x 78mm, with forend size 168 x 22mm, with 57mm backset (Code: D037D SS)	No	6			
4/8/5	SN 66mm five pin Euro-profile double cylinder master keyed (Code: DDC106601 MK)	No	2			
4/8/6	SN 43mm five pin Euro-profile single cylinder master keyed (Code: DSC104301 MK)	No	6			
4/8/7	NP Rebate conversion kit for Euro-profile locks D036S, D037D (Code: D038R NP)	No	2			
4/8/8	SC heavy duty 150 x 32mm Barrel bolt (Code: BHD 150)	No	2			
4/8/9	SC heavy duty 150 x 32mm Necked barrel bolt (Code: NBHD 150)	No	2			
4/8/10	SC 150mm Cabin hook (Code: CH 150)	No	4			
	Kick and push plates					
4/8/11	SS 200 x 813 x 1.2mm thick Grade 430 kick plate, with 10 countersunk holes for screw fixing (Code: DKP-430-200)	No	20			
4/8/12	SS 150 x 300 x 1.2mm thick Grade 430 steel plate, with cylinder cutout right, with steel plate to have 6 countersunk holes for screw fixing (Code: DPP-430-CR 150X300)	No	6			
	Door closers					
4/8/13	Non hold open cam action slide channel door closer for 950mm maximum door width, with closing force EN 3, with hydraulic speed control, with pull-side door leaf fixing (standard) and push-side transom fixing (Colour: Silver) (Code: TS91B)	No	6			
	<u>Sundries</u>					
4/8/14	Male / Female fixing screws (Qty 4 per pack)	Sets	6.0			
4/8/15	NP floor mounted Door stop (Code: DDS-NP-018)	No	6			
	Carried Forward			R		
	Section No. 4 SMALL ADMINISTRATION BLOCK Bill No. 8 Ironmongery					

	Brought Forward		R	
	SUNDRIES			
	Approved			
4/8/16	"CZ8730SC" Door stop or similarly approved to wall or floors No	6		
	Carried Forward to Summary of Section No.		R	
	Section No. 4 SMALL ADMINISTRATION BLOCK			 <u> </u>
	Bill No. 8 Ironmongery			
	C4 4/25			

ltem No		Quantity	Rate	Amount
	BILL NO. 9			
	METALWORK			
	PREAMBLES			
	NOTE : The tenderer is referred to the relevant clauses in the Model Preambles for Trades (2008 Edition) as issued by the Association of South African Quantity Surveyors before pricing this bill.			
	SUPPLEMENTARY PREAMBLES			
	Supplementary preamble items described in Bill No. 1, shall equally apply to this bill.			
	GENERAL NOTES TO TENDERERS			
	General notes, described in Bill No.1, shall equally apply to this Bill.			
	ALUMINIUM			
	The contractor is to make due allowance in his prices for complying with the following requirements.			
	SPECIFICATIONS			
	User Note:			
	Glazing			
	All Safety glazing material (individual panes) are to conform to all standards as stipulated in SANS 10400 Part N and SANS 10137 and any additional Engineer Specifications or relevant SANS glazing regulations not stipulated in this document. All tenderers are referred to the drawings for the glazing specification.			
	Ironmongery			
	All rates for windows, shopfronts and doors etc. must include for the supply, taking delivery or/and installation of the ironmongery to be specified.			
	Carried Forward Section No. 4 SMALL ADMINISTRATION BLOCK Bill No. 9		R	
	Metalwork			

Brought Forward	R	
Actuators		
All rates for shopfronts with actuators to include for the supply and installation of actuators as specified		
Scaffolding		
All scaffolding should be provided by the contractor and no claims/ qualifications will be accepted.		
Protection		
With this tender, the glazing sub-contractor must supply a statement concerning protection that will be provided to finishes and components until Practical Completion. This to include specific references to the method of removal of such protection. All tenderers to include cost of protection in tender price.		
Installation		
All measurements to be checked on site prior to ordering and manufacturing.		
Aluminium sections and shop drawings to be accepted by Architect prior to manufacturing.		
Allow for water and weather proof polysulphide sealant to approved specifications all around frame junctions to plaster and other materials.		
Profiles		
Tenderers to provide typical details of proposed aluminium section to be used in the design.		
Structural Silicone		
Tenderers to allow a 10 year guarantee on all powdercoating.		
Preliminary and Shop Drawings:		
The contractor shall submit preliminary design drawings showing basic system sections for the Architect's approval.		
Carried Forward	R	
Section No. 4 SMALL ADMINISTRATION BLOCK Bill No. 9 Metalwork		

Brought Forward	R	
After approval and prior to fabrication detailed shop drawings shall be prepared and submitted to the Architect for approval.		
Fixing:		
The contractor is to take special note of all fixing details of all aluminium elements and must allow in his price for properly securing the aluminium sections to the structure with and including all necessary steel brackets, rails, timber grounds and sub-frames, including all necessary holing and bolting, etc. This fixing is to be adequately spaced and securely fixed to ensure total stiffness of the door frames, windows, etc. as no sagging causing improper functioning of the windows and doors will be accepted.		
Deflection of structure:		
The contractor is advised to make adequate provision for the design deflection of the structure.		
Tolerances:		
Sizes are approximate only and measurements on site must be taken before fabrication. Due allowance must be made for tolerances in accordance with the Architect's details.		
Protection:		
The contractor will be required to protect his work during the course of construction, which protection shall be adequate for the purpose and to the full approval of the Architect.		
Such protection shall only be removed after a written instruction from the Architect.		
<u>Cleaning:</u>		
All work must be cleaned down upon completion. Glazing as installed will not be accepted as clean glass and the contractor must allow for polishing glass as and when instructed by the Architect.		
Note: All windows and doors should be read in conjunction with window and door schedules		
Carried Forward	R	
Section No. 4 SMALL ADMINISTRATION BLOCK Bill No. 9		

	Brought Fo	orward		R	T
	Brought Fo				
	WELDED SCREENS, GATES, ETC.				
	Welded MS gate consisting of 50 x 50 x 2.5mm rectangular tubing section frame with 45 degree mitre at corners, bolted to reveals with 10mm (1 rawlbolts and welded with 50 x 50 x 5mm mild s to walls, with 50 x 50 x 2.5mm mild steel rectan- tube gate leaf with 45 degree mitre at corners a two 50 x 50 x 2.5mm horizontal sections, with 1 12mm mild steel vertical style solid square bars 100mm c/c, including 3x pair of 20mm diameter bullet-hinges per gate, with "Solid blesbok" 460 four lever lockset with rebate set, including wel bolting, holes, bolts etc., all complete as per the architect's specifications	0M) <u>steel</u> <u>gular</u> <u>nd</u> <u>2 x</u> <u>5 at</u> /313 ding,			
4/9/1	Steel gate to door, size 1015 x 2100mm high	No	2		
	PRESSED STEEL DOOR FRAMES				
	1.2mm thick Single rebated frame suitable for h brick walls, complete with lugs and base ties, w red oxide primer factory finish by manufacturer	<u>vith</u>			
4/9/2	914 x 2032mm single door	No	6		
	STRONG ROOM DOORS ETC, SUITABLE FOR 220MM WALLS FIXED TO BRICKWORK AND CONCRETE DS-70mm SABS Category 2 ADM strong room of 190mm thick and steel frame, 813 x 2032mm including 8 bolts of 40 diameter-4 front and 4 bo 2x7- lever security keylock, non-deteriorating insulation material, rust proof undercoat for final painting by contractors, weight- 630 kg	D loor, ack,			
4/9/3	Door size 813 x 2032mm				
		No	1		
	WINDOWS FRAMES, etc.				
	Carried Fo Section No. 4 SMALL ADMINISTRATION BLOCK Bill No. 9 Metalwork	orward		R	

		Brought Forward			R	
	Standard mild steel school type Top window frame (with brass fittings), v	o-hung open out				
	to opening and fixed sections, cons diameter mild steel round bars to st pattern, welded at intersections and all as per architect's specification	isting of 10mm andard NBP2				
4/9/4	Window size 1200 x 1800mm high		No	13		
4/9/5	Window size 1200 x 1200mm high		No	2		
4/9/6	Window size 900 x 1200mm high		No	2		
4/9/7	Window size 900 x 1240mm high		No	2		
	Section No. 4	Carried Forward			R	
	SMALL ADMINISTRATION BLOCK Bill No. 9 Metalwork					
		C4.4/30		l		

	Brought Forward			R	
	ALUMINIUM WINDOWS, DOORS, ETC				
	Extruded aluminium door frame in configuration with glazed double doors, with laminated safety glass accordingly to ISO 9001:200 Quality Management Standards, including installation of ironmongery, actuators, smoke seal around door frame and all necessary framework, doors, spandrels panels, sealants, closure pieces, gaskets etc, all complete to architect's approval and as per architect's drawings and specifications				
4/9/8	Size 1015mm x 2100mm	No	2		
	FLAG POST				
4/9/9	2 x 15m high flag poles bolted to steel channel (211mm x 100mm) & channel to be anchored in concrete bases		Item		
	Carried Forward to Summary of Section No.			R	
	Section No. 4 SMALL ADMINISTRATION BLOCK Bill No. 9 Metalwork				
	INE LAIWOIN				

ltem No			Quantity	Rate	Amount
	BILL NO. 10				
	PLASTERING				
	PREAMBLES				
	NOTE : The tenderer is referred to the releva in the Model Preambles for Trades (2008 Ed issued by the Association of South African G Surveyors before pricing this bill.	ition) as			
	SUPPLEMENTARY PREAMBLES				
	Supplementary preamble items described in shall equally apply to this bill.	Bill No. 1,			
	GENERAL NOTES TO TENDERERS				
	General notes, described in Bill No.1, shall e to this Bill.	qually apply			
	SCREEDS				
	<u>1:4 Cement sand screed on concrete, wor</u> to a true and even surface with a steel tro				
4/10/1	30mm Thick on floors and landings	m2	153		
	Granolithic screed on concrete, worked d true and even surface with a wood trowel				
4/10/2	30mm Thick on floors	m2	7		
	INTERNAL PLASTER				
	One coat smooth 1:5 cement sand plaster brickwork to receive finish	<u>· on</u>			
4/10/3	On brick walls	m2	516		
4/10/4	On narrow widths	m2	52		
	Car	ried Forward		R	
	Section No. 4 SMALL ADMINISTRATION BLOCK Bill No. 10 Plastering				

	Brought Forward		R		
	<u>CORNER PROTECTORS, DIVIDING STRIPS,</u> <u>ETC</u>				
4/10/5	Aluminium straight edge M-trim suitable for under- screed fixing in vinyl/ceramic, etc. installed as per manufactures recommendation and specification.	1 2			
4/10/6	38 x 1.2mm Aluminium retro-fit similar approved corner protector installed as per manufactures recommendation and specification.	ı 9			
	Carried Forward to Summary of Section No. Section No. 4 SMALL ADMINISTRATION BLOCK Bill No. 10 Plastering		R		
	C4.4/33	I	I	I	1

ltem No		Quantity	Rate	Amount
	BILL NO. 11			
	TILING			
	PREAMBLES			
	NOTE : The tenderer is referred to the relevant clauses in the Model Preambles for Trades (2008 Edition) as issued by the Association of South African Quantity Surveyors before pricing this bill.			
	SUPPLEMENTARY PREAMBLES			
	Supplementary preamble items described in Bill No. 1, shall equally apply to this Bill.			
	Pricing			
	Prices are to included for the following: Cutting, handling, labour, adhesive etc.			
	<u>Fixing</u>			
	Tiling described as "fixed with adhesive on power floated concrete" shall be deemed to include for approved tiling key-coat.			
	Ceramic, porcelain, marble and granite tiles are to be fixed, grouted and pointed with suitable adhesives and grouts, as recommended by the Architect. Costs are hereby deemed to include the cost of this requirement.			
	Payment for work that is deemed measurable, in respect of the conditions of contract, and which comprises cutting, leaving, or forming, rectangular holes and notches through tiling is hereby deemed to apply only to holes and notches that do not exceed 600mm girth. Those exceeding 600mm in girth are hereby deemed to be "square cutting", which is hereby deemed to be part of the work description for that type of tiling and is not measurable as a separate item of work.			
	<u>Wastage</u>			
	Tile wastage in excess of 10% will be for the tenderer's account.			
	Carried Forward		R	
	Section No. 4 SMALL ADMINISTRATION BLOCK Bill No. 11 Tiling			

	Brought Forward			R	
	GENERAL NOTES TO TENDERERS				
	General notes, described in Bill No. 1, shall equally apply to this Bill.				
	Note				
	All scaffolding should be provided by the contractor and no claims/qualifications will be accepted.				
	WALL TILING				
	150 x 150 x 6mm ceramic tiles (PC allowance of R 120.00/m2 excludes V.A.T. but includes delivery to site), includes waste, laying, supply and fixing with an approved adhesive and jointing white grout all as per manufacturers specifications				
4/11/1	Splash backs	m2	1		
	FLOOR TILING				
	420 x 420 x 11.5mm Thick non-slip ceramic tiles (P.C allowance of R 200.00/m2 excludes V.A.T. but includes delivery to site), includes waste, laying, supply and fixing with an approved adhesive and jointing in waterproof cementetious grout				
4/11/2	On floors	m2	153		
4/11/3	75mm high skirting	m	172		
	ATTIC STOCK				
4/11/4	420 x 420 x 11.5mm Thick non-slip ceramic tiles (P.C allowance of R 200.00/m2 excludes V.A.T. but includes delivery to site)	m2	15		
	SUNDRIES				
	10mm aluminium straight edge trim				
4/11/5	Dividing strip between tiles and door frames	m	4		
	Carried Forward to Summary of Section No. Section No. 4 SMALL ADMINISTRATION BLOCK Bill No. 11 Tilling			R	

ltem No		Quantity	Rate	Amount
	BILL NO. 12			
	PLUMBING AND DRAINAGE (PROVISIONAL)			
	PREAMBLES			
	NOTE : The tenderer is referred to the relevant clauses in the Model Preambles for Trades (2008 Edition) as issued by the Association of South African Quantity Surveyors before pricing this bill.			
	SUPPLEMENTARY PREAMBLES			
	Supplementary preamble items described in Bill No. 1, shall equally apply to this bill.			
	uPVC pipes and fittings:			
	Sewer and drainage pipes and fittings shall be jointed and sealed with butyl rubber rings			
	uPVC pressure pipes and fittings:			
	Pipes for water supply shall be of the class stated			
	Excavations:			
	No claim for excavation in material other than "earth" will be entertained unless the contractor has timeously notified the quantity surveyor thereof prior to backfilling, and has obtained, in writing , authorised classification thereof.			
	"Intermediate material" and " hard rock" shall be as defined in "Earthworks".			
	Quantities of all excavations, carting away excavated material and backfilling are calculated on the nett extent to be formed, or filled, in accordance with drawings and specifications, and the Contractor is to allow in his prices for any bulking.			
	Classes of excavation shall be as S.A.B.S 1200D clause 3.1.2.			
	Carried Forward		R	
	Section No. 4 SMALL ADMINISTRATION BLOCK Bill No. 12 Plumbing and Drainage			

	Brought Forward			R	
	Laying, backfilling, bedding, etc., of pipes:				
	Pipes shall be laid and bedded, and trenches shall be carefully backfilled, in accordance with the specific instructions				
	GENERAL NOTES TO TENDERERS				
	General notes, described in Bill No.1, shall equally apply to this Bill.				
	RAINWATER GOODS				
	<u>Gutters</u>				
4/12/1	100 x 100 x 0.6mm thick Ogee profile eaves gutter aluminium box gutter, fixed with and including fixing clips to fascia boards	m	35		
4/12/2	Extra over eaves gutter for stopped end	No	6		
4/12/3	Extra over eaves gutter for corner	No	17		
4/12/4	Extra over eaves gutter for outlet	No	4		
	Rainwater downpipes				
4/12/5	100mm diameter x 0.6mm thick rainwater downpipe with Chromadek finish (Colour: TBC), fixed with and including brackets to wall face, with brackets spaced as per manufacturer's recommendations, and with downpipes spaced as per engineer's specification	m	14		
4/12/6	Extra over downpipe for offset	No	8		
4/12/7	Extra over downpipe for shoe	No	4		
	Carried Forward Section No. 4			R	
	SMALL ADMINISTRATION BLOCK Bill No. 12 Plumbing and Drainage				

	Brought Forward	<u> </u>		R	
	Brought i of ward				
	WASH HAND BASINS				
	Vaal Sanitaryware "Hibiscus" vitreous china basin with three semi-punched holes tap holes, including integrated overflow, including chain stay hole through the centre semi-punched tap hole, supplied with plug and chain, hung to walls (PC allowance of R450.00/no excludes V.A.T. but includes delivery to site), includes waste, supply and fixing				
4/12/8	WHB, installed complete	No	1		
	WATER CLOSET				
	Vaal Sanitaryware "Daisy" semi-close coupled water closet comprising double flap heavy duty thermoplastic seat rim pan and matching 9 litre cistern complete with lid, fitments and flush pipe elbow (PC allowance of R2 800.00/no excludes V.A.T. but includes delivery to site), includes waste, supply and fixing				
4/12/9	WC, installed complete	No	2		
	<u>CHROME PLATED WASTE UNIONS, ETC.</u> (Supply & Fit)				
4/12/10	32mm Basin waste union	No	1		
	TOILET ROLL HOLDER				
	To be approved by Architect				
4/12/11	130 x 560 x 130mm mild steel vandal proof Toilet paper roll holder (Colour: White), plugged and screwed to walls				
	Wand	No	2		
	SOAP DISPENSER				
	To be approved by Architect				
4/12/12	110 x 170 x 35mm high plastic Soap dispenser (Colour: White and transparent), with lever button and pump, plugged and screwed to wall	No	1		
	Carried Forward			R	
	Section No. 4 SMALL ADMINISTRATION BLOCK Bill No. 12 Plumbing and Drainage				

	Brought Forward			R	
	PAPER TOWEL DISPENSER				
	To be approved by Architect				
4/12/13	360 x 380 x 240mm high lockable auto-cut (reflex) plastic Paper towel dispenser (Colour: White), plugged and screwed to wall	No	1		
	TAPS, VALVES, ETC				
	Similar Approved				
4/12/14	15mm Cobra brass watertight hose Bib tap (Code: 108- 15)	No	1		
	FIRE FIGHTING EQUIPMENT				
	Extinguishers including initial charge and setting up in position:				
4/12/15	9kg dry chemical powder fire extinguisher	No	2		
4/12/16	Fire hose reel with 30m plastic hose, chromium plated stopcock, shut-off nozzle and wall bracket	No	2		
	TESTING				
4/12/17	Testing water pipe system		ltem		
	BUDGETARY ALLOWANCE				
4/12/18	Allow an amount of R42 000.00 (Forty Two Thousand) for the supply and installation of Sanitary Fitting Sundries		ltem		42 000.00
	Carried Forward to Summary of Section No.			R	
	Section No. 4 SMALL ADMINISTRATION BLOCK Bill No. 12				
	Plumbing and Drainage				

ltem No			Quantity	Rate	Amount
	BILL NO. 13				
	<u>GLAZING</u>				
	PREAMBLES				
	NOTE : The tenderer is referred to the relevant clauses in the Model Preambles for Trades (2008 Edition) as issued by the Association of South African Quantity Surveyors before pricing this bill.				
	SUPPLEMENTARY PREAMBLES				
	Supplementary preamble items described in Bill No. 1, shall equally apply to this Bill.				
	GENERAL NOTES TO TENDERERS				
	General notes, described in Bill No. 1, shall equally apply to this Bill.				
	Note:				
	All glazing to comply with SABS 1263 Part 3:1998. Light and ventilation to comply with Part O if NBR 0400				
	GLASS TO STEEL WITH PUTTY				
	6mm obscure floated glass fixed glazing putty				
4/13/1	Panes exceeding 0.1m2 and not exceeding 0.5m2	m2	35		
	TOPS, SHELVES, DOORS, MIRROR ETC				
	6mm Polished plate float glass mirrors with square polished edges plugged with chrome plated detachable screws or similarly approved				
4/13/2	Mirror 400 x 600 mm high	No	1		
	Carried Ecryward to Summary of Section No.			R	
	Carried Forward to Summary of Section No. Section No. 4			ĸ	
	SMALL ADMINISTRATION BLOCK Bill No. 13				
	Glazing				

ltem No			Quantity	Rate	Amount
	BILL NO. 14				
	PAINTWORK				
	PREAMBLES				
	NOTE : The tenderer is referred to the relevant clauses in the Model Preambles for Trades (2008 Edition) as issued by the Association of South African Quantity Surveyors before pricing this bill.				
	SUPPLEMENTARY PREAMBLES				
	Supplementary preamble items described in Bill No. 1, shall equally apply to this Bill.				
	GENERAL NOTES TO TENDERERS				
	General notes, described in Bill No. 1, shall equally apply to this Bill.				
	PAINTWORK TO PREVIOUS PAINTED				
	FIBRE CEMENT				
	Prepare and apply one coat universal undercoat and two coats Super Acrylic PVA paint or similar approved, colour to be confirmed by architect				
4/14/1	On internal ceilings and cornices	m2	158		
4/14/2	Fibre cement fascias boards not exceeding 300mm high or wide painted on both side	m	62		
	Prepare and apply one coat alkali resistant sealer and two coats mat enamel paint, colour to be confirmed by architect				
4/14/3	Fiber cement window sill not exceeding 300mm high or wide	m	22		
	Carried Forward			R	
	Section No. 4 SMALL ADMINISTRATION BLOCK Bill No. 14 Paintwork				

	Dualiaht Eamuard	[		R	
	Brought Forward			r.	
	FLOATED PLASTER INTERNAL WALLS				
	Prepare and apply one coat merit universal undercoat and two coats Super Acrylic PVA paint or similar approved, colour to be confirmed by architect				
4/14/4	Plastered walls	m2	516		
	METAL SURFACES				
	Prepare and apply one coat Duraphos, one coat universal under coat and two coats gloss enamel paint, colour to be confirmed by architect				
4/14/5	On gates, grilles, burglar screens, balustrades, etc (both sides measured on full flat area)	m2	10		
4/14/6	On window frames	m2	35		
4/14/7	On door frames	m2	10		
4/14/8	On gutters	m	35		
4/14/9	On downpipes	m	14		
	WOOD				
	Prepare and apply one coat universal undercoat and two coats acrylic PVA, colour to be confirmed by architect				
4/14/10	On door	m2	20		
	Prepare and paint three coats clear varnish:				
4/14/11	On door	m2	9		
	Carried Forward to Summary of Section No.			R	
	Section No. 4 SMALL ADMINISTRATION BLOCK Bill No. 14 Paintwork				
	Paintwork				

	SECTION SUMMARY			
Bill No		Page No		Amount
4/1	Earthworks	4/3		
4/2	Concrete, Formwork and Reinforcement	4/7		
4/3	Masonry	4/11		
4/4	Waterproofing	4/12		
4/5	Roof Coverings	4/14		
4/6	Carpentry and Joinery	4/18		
4/7	Ceilings, Partitions and Access Flooring	4/21		
4/8	Ironmongery	4/25		
4/9	Metalwork	4/31		
4/10	Plastering	4/33		
4/11	Tiling	4/35		
4/12	Plumbing and Drainage	4/39		
4/13	Glazing	4/40		
4/14	Paintwork	4/42		
	Carried to Final Summary		R	
	Section No. 4 SMALL ADMINISTRATION BLOCK			
	l l		I	

m o		Quantity	Rate	Amount
-	SECTION NO. 5			
	BILL NO. 1			
	EARTHWORKS (PROVISIONAL)			
	PREAMBLES			
	NOTE : The tenderer is referred to the relevant clauses in the Model Preambles for Trades (2008 Edition) as issued by the Association of South African Quantity Surveyors before pricing this bill.			
	SUPPLEMENTARY PREAMBLES			
	Supplementary preamble items described in Bill No. 1, shall equally apply to this Bill.			
	GENERAL NOTES TO TENDERERS			
	General notes, described in Bill No.1, shall equally apply to this Bill.			
	<u>NOTES</u>			
	Carting away of excavated material			
	Descriptions of carting away of excavated material shall be deemed to include loading excavated material onto trucks directly from the excavations or, alternatively, from stock piles situated on the building site			
	Filling			
	Notwithstanding the reference to prescribed multiple handling in clause 1 page 6 of the Standard System of Measuring Building Work, prices for filling and backfilling shall include for all selection and any multiple handling of material			
	Excavations measured in successive depths of 2m.			
	Carried Forward		R	
	Section No. 5 4 SEATS WATERBORNE TOILET BLOCK Bill No. 1			
	Earthworks			

18 2 1 1	
2	
2	
1	
1	
1	
11	
11	
11	
11	
63	
tem	
8	
20	
R	
	20

	Brought Forward			R	
	Imported gravel filling (G7) stabilise with 2-3% cement compacted to 93% Mod AASHTO density in layers not exceeding 150mm thick				
5/1/9	Backfilling to trenches, holes, etc	m3	3		
5/1/10	Under floors, steps, pavings, etc	m3	3		
	Filling supplied by the Contractor under floors, trenches, etc.				
5/1/11	Sub-base filling (G5) from excavations under solid floors, steps, etc. compacted to 95% modified AASHTO density in layers not exceeding 150mm thick	m3	3		
	COMPACTION OF SURFACES				
5/1/12	Prepare ground surface by scarifying sub-grade, rip and re-compact 150mm to 90% modified AASHTO density	m2	44		
	<u>WEED KILLERS, INSECTICIDES, TERMITES,</u> etc.				
	Protection against termites, ants, etc				
5/1/13	Under floors etc including forming and poisoning shallow furrows against foundation walls etc, filling in furrows and ramming	m2	44		
5/1/14	To bottom and sides of excavated trenches, Holes, etc.	m2	81		
	Carried Forward to Summary of Section No. Section No. 5			R	
	4 SEATS WATERBORNE TOILET BLOCK Bill No. 1 Earthworks				

ו		Quantity	Rate	Amount
	BILL NO. 2			
	CONCRETE, FORMWORK AND REINFORCEMENT			
	PREAMBLES			
	NOTE : The tenderer is referred to the relevant clauses in the Model Preambles for Trades (2008 Edition) as issued by the Association of South African Quantity Surveyors before pricing this bill.			
	SUPPLEMENTARY PREAMBLES			
	Supplementary preamble items described in Bill No. 1, shall equally apply to this Bill.			
	Cost of tests			
	The costs of making, storing and testing of concrete test cubes as required under clause 7, "Tests" of SANS 1200 G, shall include the cost of providing cube moulds necessary for the purpose, for testing costs and for submitting reports on the tests to the principal agent. The testing shall be undertaken by an independent firm or institution nominated by the contractor to the approval of the principal agent. (Test cubes are measured separately)			
	Formwork			
	Descriptions of formwork shall be deemed to include use and waste only (except where described as "left in" or "permanent"), for fitting together in the required forms, wedging, plumbing and fixing to true angles and surfaces as necessary to ensure easy release during stripping and for reconditioning as necessary before re- use. The vertical strutting shall be carried down to such construction as is sufficiently strong to afford the required support without damage and shall remain in position until the newly constructed work is able to support itself.			
	Carried Forward		R	
	Section No. 5 4 SEATS WATERBORNE TOILET BLOCK Bill No. 2			

Brought Forward	R	
Formwork to politic of polid clobal ata shall be desired		
Formwork to soffits of solid slabs, etc. shall be deemed		
to be to slabs not exceeding 250mm thick unless		
otherwise described. Formwork to soffits of slabs, beams, etc. shall be deemed to be propped up		
exceeding 1,5m and not exceeding 3,5m high		
unless otherwise described.		
Formwork to sides of bases, pile caps, ground beams,		
etc. will only be measured where it is prescribed by the		
engineer for design reasons. Formwork necessitated by		
irregularity or collapse of excavated faces will not be		
measured and the cost thereof shall be deemed to be		
included in the allowance for taking the risk of collapse		
of the sides of the excavations, provision for which is		
made in "Earthworks".		
The Tenderer is to note that for the "off-shutter"		
concrete finish shall be in accordance with the		
architectural specification 616 CON-140: Smooth + fair		
finish:-		
Degree of accuracy: I		
· Finish: Smooth and even		
• Form facing material to produce a smooth, hard,		
uniform texture on the concrete		
Steel faced formwork. Joints grout-tight.		
Panels shall be as large as practicable and arranged in a regular pattern as a feature of the		
surface		
• Formwork tie holes: to the approval of the		
architect		
· Repair imperfections: not allowed. Tie bolt holes		
shall be patched		
Not permitted: blowholes, small fins, bulges,		
irregularities, voids, honeycombing, segregation		
and other large defects.		
Concrete surfaces: No further treatment to form		
a smooth finish of uniform texture, appearance and colour		
Structural Concrete		
Tenderers are referred to the Structural Engineer's -		
Standard Specifications which should be read before		
pricing this trade in particular, but also the other trades.		
The use of extenders, fly-ash, etc. are clearly described		
on this drawing.		
Carried Forward	R	
Section No. 5		
4 SEATS WATERBORNE TOILET BLOCK		
Bill No. 2 Concrete, Formwork and Reinforcement		

	R
1	
5	
2	
3	
5	
	R

	Brought Forward			R	
	SUNDRIES TO CONCRETE				1
					1
5/2/6	<u>Surface treatment</u> Power float top surface of concrete surface bed to a true and even level finish	m2	44		l
	ROUGH FORMWORK (DEGREE OF ACCURACY <u>II)</u>				l
	Rough formwork to sides				1
5/2/7	Edges, risers, ends and reveals not exceeding 300mm high or wide	m	45		
	Rough formwork to soffits				1
	MOVEMENTS JOINTS ETC,				I
	Expansion joints				1
5/2/8	10mm soft board or similar approved between concrete and brick wall	m	22		l
	REINFORCEMENT (PROVISIONAL)				1
	High and mild tensile steel reinforcement to structural concrete work				
5/2/9	All diameter bars	t	0.4		1
	Fabric reinforcement:				1
5/2/10	Type 245 fabric reinforcement in concrete surface beds, slabs, etc.	m2	22		l
					1
					l
					1
					1
					l
					1
	<b>Carried Forward to Summary of Section No.</b> Section No. 5			R	
	4 SEATS WATERBORNE TOILET BLOCK Bill No. 2				1
	Concrete, Formwork and Reinforcement				I

ltem No		Quantity	Rate	Amount
	BILL NO. 3			
	MASONRY			
	PREAMBLES			
	NOTE : The tenderer is referred to the relevant clauses in the Model Preambles for Trades (2008 Edition) as issued by the Association of South African Quantity Surveyors before pricing this bill.			
	SUPPLEMENTARY PREAMBLES			
	Supplementary preamble items described in Bill No. 1, shall equally apply to this Bill.			
	GENERAL NOTES TO TENDERERS			
	General notes, described in Bill No.1, shall equally apply to this Bill.			
	Sizes in descriptions			
	Where sizes in descriptions are given in brick units, "one brick" shall represent the length and "half brick" the width of a brick			
	Hollow walls etc			
	Descriptions of hollow walls shall be deemed to include leaving every fifth perpend of the bottom course of the external skin open as a weep hole. Walls in two skins described as "bagged and sealed" shall be deemed to include having the outer face of the inner skin bagged with 1:6 cement and sand mixture and sealed with two coats "Brickseal" bitumen emulsion waterproofing coating.			
	Face bricks			
	Bricks shall be ordered timeously to obtain uniformity in size and colour			
	Carried Forward Section No. 5 4 SEATS WATERBORNE TOILET BLOCK Bill No. 3 Masonry		R	

	Brought Forward			R	
	Pointing				
	Descriptions of recessed pointing to fair face brickwork and face brickwork shall be deemed to include square recessed, hollow recessed, weathered pointing, etc				
	BRICKWORK IN FOUNDATION				
	Brickwork in 73mm burnt clay masonry units class NFP in Class II mortar, laid in stretcher bond with 10mm flush joints				
5/3/1	One brick wall	m2	24		
	SUPERSTRUCTURE BRICKWORK				
	Brickwork of NFP brick in class II mortar laid in stretcher bond with 10mm flush joints				
5/3/2	One brick wall	m2	74		
5/3/3	Half brick wall	m2	22		
5/3/4	Half brick wall, in beamfilling	m2	3		
	FACE BRICKWORK				
	Bricks shall be ordered timeously to obtain uniformity in size and colour				
	"Corobrick" face bricks (Colour: TBC) with PC sum amount of R 4 500.00 per thousand bricks delivered to site (excluding VAT) manufactured in accordance with SANS 227-2007, bedded and jointed in Class II mortar and pointed with recessed 6mm joints in both directions				
5/3/5	Extra over brickwork for face brickwork in foundations (Provisional)	m2	47		
5/3/6	Extra over brickwork for face brickwork in superstructure	m2	64		
5/3/7	Extra over brickwork for face brickwork in brick-on-edge header course lintel	m	4		
	Carried Forward Section No. 5 4 SEATS WATERBORNE TOILET BLOCK Bill No. 3			R	
	Masonry				

	Brought Forward			R	
5/3/8	Extra over brickwork for face brickwork in brick-on-edge header course sills, bedded in mortar and set slightly sloped	m	4		
5/3/9	Extra over brickwork for face brickwork in beamfilling	m2	3		
	BRICKWORK SUNDRIES				
	Brickwork reinforcement				
5/3/10	75mm Wide reinforcement built in horizontally	m	66		
5/3/11	150mm Wide reinforcement built in horizontally.	m	357		
	"Allied concrete" or similar approved prestressed fabricated lintels				
5/3/12	100 x 70mm Lintels in lengths not exceeding 3m	m	5		
5/3/13	175 x 70mm Lintels in lengths not exceeding 3m	m	5		
	Turning pieces				
5/3/14	110mm Wide turning piece to flat brick lintels	m	8		
	<u>Air bricks etc</u>				
5/3/15	Set of 2 240 x 155mm Terracota air bricks as per architects specification	No	2		
	Fair cutting to face brickwork				
5/3/16	Fair raking cutting at gables	m	23		
	Roof ties				
5/3/17	30 x 1.2mm galvanised steel strapping, built into wall for 5 courses and minimum 800mm to be fixed to trusses	No	19		
	MOVEMENTS JOINTS ETC,				
	Expansion joints				
5/3/18	30mm softboard between vertical brick surfaces not exceeding 300mm wide	m2	4		
	Carried Forward to Summary of Section No. Section No. 5 4 SEATS WATERBORNE TOILET BLOCK Bill No. 3 Masonry			R	
				I	

ltem No			Quantity	Rate	Amount
	BILL NO. 4				
	WATERPROOFING				
	PREAMBLES				
	NOTE : The tenderer is referred to the relevant clauses in the Model Preambles for Trades (2008 Edition) as issued by the Association of South African Quantity Surveyors before pricing this bill.				
	SUPPLEMENTARY PREAMBLES				
	Supplementary preamble items described in Bill No. 1, shall equally apply to this bill.				
	GENERAL NOTES TO TENDERERS				
	General notes, described in Bill No.1, shall equally apply to this Bill.				
	DAMP PROOFING OF WALLS AND FLOORS				
	One layer of 375 micron "Consol Plastic Brikgrip DPC" embossed damp proof course				
5/4/1	Under walls	m2	1		
5/4/2	Under cills, etc.	m2	1		
	One layer of 250 micron "USB Green" or similar approved dampproof membrane sealed at laps with PVC self -adhesive tape				
5/4/3	Under surface beds.	m2	44		
	JOINTS SEALANTS, ETC.				
	Mastic grey polysulphide sealing compound including raking out of joints filler as necessary				
5/4/4	10mm Isolation Joints between surface bed concrete and brick wall	m	22		
	Carried Forward to Summary of Section No.			R	
	Section No. 5 4 SEATS WATERBORNE TOILET BLOCK Bill No. 4 Waterproofing				

ltem No			Quantity	Rate	Amount
	BILL NO. 5				
	ROOF COVERINGS				
	PREAMBLES				
	NOTE : The tenderer is referred to the relevant clauses in the Model Preambles for Trades (2008 Edition) as issued by the Association of South African Quantity Surveyors before pricing this bill.				
	SUPPLEMENTARY PREAMBLES				
	Supplementary preamble items described in Bill No. 1, shall equally apply to this bill.				
	GENERAL NOTES TO TENDERERS				
	General notes, described in Bill No.1, shall equally apply to this Bill.				
	ROOF SHEETING				
	Similar Approved				
	0.6mm thick "Brownbuilt Klip-lok light Industrial" galvanised troughed roof sheeting with "Chromadek - Traffic Green" finish on one side, and 0.6mm galvanised steel accessories fixed to timber purlins or rails fixed in strict accordance to the manufacturer's instructions and fixed by an approved erector. A written and approved five (5) year guarantee of water-tightness shall be issued after approval of roofs by the manufacturer				
5/5/1	Roof sheeting pitch not exceeding 25 degrees	m2	37		
5/5/2	550mm girth Ridge capping, 3 times bent and notched on site to suit roof profile	m	6		
5/5/3	550mm girth Hip capping, 3 times bent and notched on site to suit roof profile.	m	10		
	Carried Forward			R	
	Section No. 5 4 SEATS WATERBORNE TOILET BLOCK Bill No. 5 Roof Coverings				

	Brought Forward		R		
	LOUVRES				
	Similar Approved				
	NTY Steelworks purpose-made louvre panels fixed to timber purlins including watertight heading joints, necessary sealing strips, fixing accessories etc., pre-painted to match roof sheeting				
5/5/4	Steel triangular louvre, 1600 x 600mm high overall No	2			
	ROOF AND WALL INSULATION				
	Similar Approved				
	Sisalation "Bubble Foil" aluminium foil binded insulation				
5/5/5	135mm thick Insulation laid over purlins (at approximately 750mm centres), fixed concurrent with sheeting with and including galvanised steel accessories m2	37			
	Carried Forward to Summary of Section No. Section No. 5		R		
	4 SEATS WATERBORNE TOILET BLOCK Bill No. 5 Roof Coverings				
	č				J

ltem No		Quantity	Rate	Amount
	BILL NO. 6			
	CARPENTRY AND JOINERY			
	PREAMBLES			
	NOTE : The tenderer is referred to the relevant clauses in the Model Preambles for Trades (2008 Edition) as issued by the Association of South African Quantity Surveyors before pricing this bill.			
	SUPPLEMENTARY PREAMBLES			
	Supplementary preamble items described in Bill No. 1, shall equally apply to this bill.			
	GENERAL NOTES TO TENDERERS			
	General notes, described in Bill No.1, shall equally apply to this Bill.			
	Joinery			
	Descriptions of frames shall be deemed to include frames, transoms, mullions, rails, etc.			
	Descriptions of hardwood joinery shall be deemed to be fixed with hardened steel nails or shot pins to brickwork or concrete.			
	Fixing			
	Items described as nailed shall be deemed to be fixed with hardened steel nails or shot pins to brickwork or concrete			
	Decorative laminate finish			
	Laminate finish shall be glued under pressure. Edge strips shall be butt jointed at junctions with adjacent similar finish			
	Timber			
	All softwood to be South African Pine			
	Carried Forward		R	
	Section No. 5 4 SEATS WATERBORNE TOILET BLOCK Bill No. 6			
	Carpentry and Joinery			

Brought Forward	R	
Descriptions		
Items described as "bolted" shall be deemed to exclude the bolts and include the holes unless otherwise described.		
Where the fixing of members is not stated it shall mean the nailing of one timber member to another.		
The term "planted on" shall mean the nailing of one timber member to another		
The term "screwed on" shall mean the countersunk screwing of one timber member to another.		
The term "screwed on and pelleted" shall mean the screwing of one timber member to another with the heads of screw sunk and pelleted.		
The term "plugged" shall mean the countersunk screwing of a timber member to and including plastic plugs in brickwork or concrete.		
The term "plugged and pelleted" shall mean the screwing of a timber member to and including plastic plugs in brickwork or concrete with heads of screw sunk and pelleted.		
Shelving, etc. described as screwed to steel must be fixed from underside and prices are to include for countersunk drilling through the steel for screw fixing.		
Descriptions of floors, ceilings, joinery, etc. shall be deemed to include for all square cutting		
Descriptions of items given in linear metre shall be deemed to include for mitres, stopped ends, fitted intersections, etc.		
Descriptions of rounded angles, rebates, grooves, chamfers, moulded edges, etc. shall be deemed to include for angles, ends, etc.		
Carried Forward	R	
Section No. 5 4 SEATS WATERBORNE TOILET BLOCK		
Bill No. 6 Carpentry and Joinery		

	Brought Forward			R		
	ROOFS, ETC					
	Plate nailed timber roof truss construction					
	The following is applicable in respect of roof trusses:					
	All timber to be sawn softwood in accordance with V4 or M4 as defined in SABS 563 or SABS 1245.					
	Metal connector plates shall have a minimum yield strength of 228 MPa and a minimum ultimate tensile strength of 330 Mpa with hot-dip galvanised finish.					
	All joints to be close fitted butt joints.					
	Trusses shall be designed by a registered supplier of prefabricated trusses who shall issue an Engineers Certificate upon completion of the installation.					
	The dimensions in the descriptions of the trusses are nominal and actual measurements are to be obtained on site before design or fabrication commences.					
	Tenderers must study the roof plan and sections as attached to the back of these bills of quantities and must obtain prices from a qualified and registered roof truss supplier as no claims in this regard will be entertained.					
	Roof trusses					
5/6/1	Design, supply, take delivery, temporary store, hoist in position and erect plate nailed timber roof trusses, purlins, gang boarding, temporary and permanent bracing, etc (measured on plan)	m2	31			
	Sawn softwood					
5/6/2	38 x 114mm Wall plates	m	22			
	Sundries					
5/6/3	Two coats creosote on sawn timbers	m2	8			
	Carried Forward			R		
	Section No. 5 4 SEATS WATERBORNE TOILET BLOCK Bill No. 6 Carpentry and Joinery					
	1	I	I		II I	

	Brought Forward			R	
	Similar Approved				
	"Everite FC77" Fascia and badge boards				
5/6/4	15 x 225mm Pressed fibre cement fascia boards, fixed to supports and roof timbers with one brass screw at maximum 750mm centres, including standard aluminium half round cover strips at all joints, as per architect's specification	m	23		
5/6/5	15 x 80 x 300mm fibre cement barge board	m	23		
	DOORS ETC				
	44mm thick solid R&F panel meranti timber doors with masonite backing with 15 horizontal slates on both sides hung to steel frames				
5/6/6	813 x 2032mm single door	No	4		
5/6/7	914 x 2032mm single door	No	2		
	WINDOWS				
	Similar Approved				
5/6/8	"Nutec" fibre cement window cills 150mm x 15mm thick fibre cement Window sill set flat and slightly projecting, with window sill lug screwed to underside of sill at 400mm centres, minimum of 75mm from end of window sill and bedded in 1:4 cement sand mortar with plastic slip joints at end of sills at plaster reveals and projecting from finished face of wall, all as per manufacturer's recommendations	m	4		
	Carried Forward to Summary of Section No.			R	
	Section No. 5 4 SEATS WATERBORNE TOILET BLOCK Bill No. 6 Carpentry and Joinery				

ltem No		Quantity	Rate	Amount
	<u>BILL NO. 7</u>			
	CEILINGS, PARTITIONS AND ACCESS FLOORING			
	PREAMBLES			
	NOTE : The tenderer is referred to the relevant clauses in the Model Preambles for Trades (2008 Edition) as issued by the Association of South African Quantity Surveyors before pricing this bill.			
	SUPPLEMENTARY PREAMBLES			
	Supplementary preamble items described in Bill No. 1, shall equally apply to this bill.			
	GENERAL NOTES TO TENDERERS			
	General notes, described in Bill No.1, shall equally apply to this Bill.			
	<u>Fixing</u>			
	Items described as "plugged" shall be deemed to include screwing to fibre, plastic or metal plugs at not exceeding 500mm centres, and where described as "bolted", the bolts have been given elsewhere.			
	Items described as "nailed" shall be deemed to be fixed with hardened steel nails or pins, or to be shot-pinned, to brickwork or concrete			
	Ceilings & Bulkheads			
	Unless otherwise described ceilings shall be deemed to be horizontal			
	<u>Steel components</u>			
	All steel components for ceilings, partitions, etc are to be galvanised in accordance with SANS 121			
	Carried Forward		R	
	Section No. 5 4 SEATS WATERBORNE TOILET BLOCK			
	Bill No. 7 Ceilings, Partitions and Access Flooring			

	Brought Forward			R	
	Proprietary suspended ceilings				
	Hangers, suspension grids, "lay-in" panels, etc are to be in accordance with the manufacturers' recommendations				
	Where electrical light fittings, diffusers, panels etc are units of the same dimensions as the suspension grid described and allowance must be made in the rates accordingly for their support inclusive of any flexibility in setting out that may be required (ceiling panels have not been deducted and pricing is to take cognisance thereof)				
	Suspension systems				
	Where suspensions of ceilings require a sub-grid, the tenderer should include in his rates for the sub-grid. The design of the sub-grid support is not specified, the tenderer is to obtain the necessary requirements and recommendations for a safe installation from the board and suspension system manufacturer to the satisfaction of the structural engineer.				
	NAILED UP CEILINGS				
	FIBRE - CEMENT BOARDS				
	Similar Approved				
	<u>6mm "Everite Nutec" Fibre-cement boards, jointed</u> with and including galvanised H-type primed pressed steel jointing strips, including brandering as per architect's specifications				
5/7/1	2400 x 1200mm x 6mm Horizontal ceilings, fixed to and including 38 x 38mm sawn softwood brandering at maximum 400mm centres using 38mm long galvanised nails	m2	14		
	CORNICES				
	"Rhino" plasterboard cornice				
5/7/2	75mm Coved cornice, plugged to brickwork	m	16		
	Carried Forward			R	
	Section No. 5 4 SEATS WATERBORNE TOILET BLOCK Bill No. 7				
	Ceilings, Partitions and Access Flooring				

	Brought Forward			R	
	SUNDRIES				1
	Extra over for Trap Doors				1
5/7/3	Extra over ceiling for 600 x 600mm trap door of 38 x 50mm wrought softwood rebated framing, with one 38 x 38mm sawn softwood cross brander covered with ceiling board and fitted flush in opening	No	1		
	CEILING INSULATION				I
	Insulation				1
5/7/4	125mm thick Glass wool insulation blanket closely fitted and laid on top of ceiling panels, all in strict accordance with the manufacturer's specifications.	m2	14		
					1
					1
					1
					1
					I
					I
					I
					I
					I
					I
					I
					I
					I
					1
	<b>Carried Forward to Summary of Section No.</b> Section No. 5			R	
	4 SEATS WATERBORNE TOILET BLOCK Bill No. 7				1
	Ceilings, Partitions and Access Flooring				

ltem No		Quantity	Rate	Amount
	BILL NO. 8			
	IRONMONGERY			
	PREAMBLES			
	NOTE : The tenderer is referred to the relevant clauses in the Model Preambles for Trades (2008 Edition) as issued by the Association of South African Quantity Surveyors before pricing this bill.			
	SUPPLEMENTARY PREAMBLES			
	Supplementary preamble items described in Bill No. 1, shall equally apply to this bill.			
	GENERAL NOTES TO TENDERERS			
	General notes, described in Bill No.1, shall equally apply to this Bill.			
	Where ironmongery is described as plugged, prices are to include for screwing to and including approved patent plugs in concrete or brickwork with plaster or tiled finish, etc.			
	Proprietary items			
	Where applicable the manufacturers' names or product catalogue titles are given in sub-headings preceding the items			
	Prices are to be based on the specific products/articles specified. If tenderers wish to offer alternative products/articles for certain items, these items are to be clearly marked and the alternative specification given with supporting brochures etc clarifying the features of the products/articles offered			
	On request returnable samples are to be provided to the principal agent for consideration			
	Carried Forward		R	
	Section No. 5 4 SEATS WATERBORNE TOILET BLOCK Bill No. 8 Ironmongery			

	Brought Forward			R	
	Finishes to ironmongery				
	Where applicable finishes to ironmongery are indicated by suffixes in accordance with the following list: BS Satin bronze lacquered CH Chromium plated SC Satin chromium plated SE Silver enamelled GE Grey enamelled AN Anodised natural AS Anodised silver AB Anodised bronze AG Anodised gold ABL Anodised black PB Polished brass PL Polished and lacquered PT Epoxy coated SD Sanded				
	Rates				
	The tenderer is to price for supply, taking delivery of, storing and fixing of the ironmongery listed below.				
	DOOR FURNITURE				
	Similar Approved				
	<u>Handles</u>				
5/8/1	SS Pull handle BT fixed on a 75 x 170 x 1.2mm thick Grade 430 steel plate with no cylinder cutout, with steel plate to have 4 countersunk holes for screw fixing (Code: DHP-430-BL 75X170)	No	4		
	<u>Locks</u>				
5/8/2	SS Bathroom deadlock, with case size 102 x 78mm, with forend size 155 x 22mm, with 57mm backset (Code: D032D SS)	No	4		
5/8/3	SN 43mm five pin Euro-profile single cylinder master keyed (Code: DSC104301 MK)	No	2		
5/8/4	SC 150mm Cabin hook (Code: CH 150)	No	2		
5/8/5	SS bathroom WC indicator (red and white) and turnknob (Code: DWC-005)	Sets	4.0		
	Carried Forward			R	
	Section No. 5 4 SEATS WATERBORNE TOILET BLOCK Bill No. 8 Ironmongery				

	Brought Forward			R	
	Kick and push plates				
5/8/6	SS 200 x 813 x 1.2mm thick Grade 430 kick plate, with 10 countersunk holes for screw fixing (Code: DKP-430-200)	No	12		
5/8/7	SS 75 x 170 x 1.2mm thick Grade 430 steel plate, with steel plate to have 4 countersunk holes for screw fixing (Code: DPP-430-BL 75X170)	No	4		
	Panic hardware				
5/8/8	Three point locking panic bar for single door (Code: PHA3/S DD)	Sets	2.0		
5/8/9	Exterior access lock with lever handle (cylinder not included) (Code: PHT3901)	No	2		
	<u>Sundries</u>				
5/8/10	Male / Female fixing screws (Qty 4 per pack)	Sets	4.0		
5/8/11	SS Hat and coat hook with rubber buffer (Code: DHC- SS-031B)	No	4		
	SUNDRIES				
	Approved				
5/8/12	"CZ8730SC" Door stop or similarly approved to wall or floors	No	4		
	Carried Forward to Summary of Section No.			R	
	Section No. 5 4 SEATS WATERBORNE TOILET BLOCK				
	Bill No. 8 Ironmongery				

n >		Quantity	Rate	Amount
	BILL NO. 9			
	<u>METALWORK</u>			
	PREAMBLES			
	NOTE : The tenderer is referred to the relevant clauses in the Model Preambles for Trades (2008 Edition) as issued by the Association of South African Quantity Surveyors before pricing this bill.			
	SUPPLEMENTARY PREAMBLES			
	Supplementary preamble items described in Bill No. 1, shall equally apply to this bill.			
	GENERAL NOTES TO TENDERERS			
	General notes, described in Bill No.1, shall equally apply to this Bill.			
	ALUMINIUM			
	The contractor is to make due allowance in his prices for complying with the following requirements.			
	SPECIFICATIONS			
	User Note:			
	<u>Glazing</u>			
	All Safety glazing material (individual panes) are to conform to all standards as stipulated in SANS 10400 Part N and SANS 10137 and any additional Engineer Specifications or relevant SANS glazing regulations not stipulated in this document. All tenderers are referred to the drawings for the glazing specification.			
	<u>Ironmongery</u>			
	All rates for windows, shopfronts and doors etc. must include for the supply, taking delivery or/and installation of the ironmongery to be specified.			
	Carried Forward		R	
	Section No. 5 4 SEATS WATERBORNE TOILET BLOCK Bill No. 9 Metalwork			

Brought Forward	R	
Actuators		
All rates for shopfronts with actuators to include for the supply and installation of actuators as specified		
Scaffolding		
All scaffolding should be provided by the contractor and no claims/ qualifications will be accepted.		
Protection		
With this tender, the glazing sub-contractor must supply a statement concerning protection that will be provided to finishes and components until Practical Completion. This to include specific references to the method of removal of such protection. All tenderers to include cost of protection in tender price.		
Installation		
All measurements to be checked on site prior to ordering and manufacturing.		
Aluminium sections and shop drawings to be accepted by Architect prior to manufacturing.		
Allow for water and weather proof polysulphide sealant to approved specifications all around frame junctions to plaster and other materials.		
Profiles		
Tenderers to provide typical details of proposed aluminium section to be used in the design.		
Structural Silicone		
Tenderers to allow a 10 year guarantee on all powdercoating.		
Preliminary and Shop Drawings:		
The contractor shall submit preliminary design drawings showing basic system sections for the Architect's approval.		
Carried Forward	R	
Section No. 5 4 SEATS WATERBORNE TOILET BLOCK Bill No. 9 Metalwork		

Brought Forward	R
After approval and prior to fabrication detailed shop drawings shall be prepared and submitted to the Architect for approval.	
Fixing:	
The contractor is to take special note of all fixing details of all aluminium elements and must allow in his price for properly securing the aluminium sections to the structure with and including all necessary steel brackets, rails, timber grounds and sub-frames, including all necessary holing and bolting, etc. This fixing is to be adequately spaced and securely fixed to ensure total stiffness of the door frames, windows, etc. as no sagging causing improper functioning of the windows and doors will be accepted.	
Deflection of structure:	
The contractor is advised to make adequate provision for the design deflection of the structure.	
Tolerances:	
Sizes are approximate only and measurements on site must be taken before fabrication. Due allowance must be made for tolerances in accordance with the Architect's details.	
Protection:	
The contractor will be required to protect his work during the course of construction, which protection shall be adequate for the purpose and to the full approval of the Architect.	
Such protection shall only be removed after a written instruction from the Architect.	
<u>Cleaning:</u>	
All work must be cleaned down upon completion. Glazing as installed will not be accepted as clean glass and the contractor must allow for polishing glass as and when instructed by the Architect.	
Note: All windows and doors should be read in conjunction with window and door schedules	
Carried Forward	R
Section No. 5 4 SEATS WATERBORNE TOILET BLOCK Bill No. 9	

	Brought Forward			R	
	PRESSED STEEL DOOR FRAMES				
	1.2mm thick Single rebated frame suitable for half brick walls, complete with lugs and base ties, with red oxide primer factory finish by manufacturer				
5/9/1	813 x 2032mm single door	No	4		
	<u>1.2mm thick Single rebated frame suitable for one brick walls, complete with lugs and base ties, with red oxide primer factory finish by manufacturer</u>				
5/9/2	914 x 2032mm single door	No	2		
	WINDOWS FRAMES, etc.				
	Standard mild steel school type Top-hung open out window frame (with brass fittings), with burglar bars to opening and fixed sections, consisting of 10mm diameter mild steel round bars to standard NBP2 pattern, welded at intersections and window frames, all as per architect's specification				
5/9/3	Window size 1022 x 949mm high	No	4		
	Carried Forward to Summary of Section No.			R	
	Section No. 5 4 SEATS WATERBORNE TOILET BLOCK Bill No. 9 Metalwork				

ltem No			Quantity	Rate	Amount
	BILL NO. 10				
	PLASTERING				
	PREAMBLES				
	NOTE : The tenderer is referred to the relevant clauses in the Model Preambles for Trades (2008 Edition) as issued by the Association of South African Quantity Surveyors before pricing this bill.				
	SUPPLEMENTARY PREAMBLES				
	Supplementary preamble items described in Bill No. 1, shall equally apply to this bill.				
	GENERAL NOTES TO TENDERERS				
	General notes, described in Bill No.1, shall equally apply to this Bill.				
	<u>SCREEDS</u>				
	<u>1:4 Cement sand screed on concrete, worked down</u> to a true and even surface with a steel trowel				
5/10/1	30mm Thick on floors and landings	m2	33		
5/10/2	30mm Thick to falls and currents	m2	3		
	INTERNAL PLASTER				
	One coat smooth 1:5 cement sand plaster on brickwork to receive finish				
5/10/3	On brick walls	m2	115		
5/10/4	On narrow widths	m2	12		
				_	
	Carried Forward to Summary of Section No. Section No. 5			R	
	4 SEATS WATERBORNE TOILET BLOCK Bill No. 10 Plastering				
					II

ltem No		Quantity	Rate	Amount
	BILL NO. 11			
	TILING			
	PREAMBLES			
	NOTE : The tenderer is referred to the relevant clauses in the Model Preambles for Trades (2008 Edition) as issued by the Association of South African Quantity Surveyors before pricing this bill.			
	SUPPLEMENTARY PREAMBLES			
	Supplementary preamble items described in Bill No. 1, shall equally apply to this Bill.			
	<u>Pricing</u>			
	Prices are to included for the following: Cutting, handling, labour, adhesive etc.			
	<u>Fixing</u>			
	Tiling described as "fixed with adhesive on power floated concrete" shall be deemed to include for approved tiling key-coat.			
	Ceramic, porcelain, marble and granite tiles are to be fixed, grouted and pointed with suitable adhesives and grouts, as recommended by the Architect. Costs are hereby deemed to include the cost of this requirement.			
	Payment for work that is deemed measurable, in respect of the conditions of contract, and which comprises cutting, leaving, or forming, rectangular holes and notches through tiling is hereby deemed to apply only to holes and notches that do not exceed 600mm girth. Those exceeding 600mm in girth are hereby deemed to be "square cutting", which is hereby deemed to be part of the work description for that type of tiling and is not measurable as a separate item of work.			
	<u>Wastage</u>			
	Tile wastage in excess of 10% will be for the tenderer's account.			
	Carried Forward		R	
	Section No. 5 4 SEATS WATERBORNE TOILET BLOCK Bill No. 11 Tiling			

	Brought Forward			R	
	GENERAL NOTES TO TENDERERS				
	General notes, described in Bill No. 1, shall equally apply to this Bill.				
	Note				
	All scaffolding should be provided by the contractor and no claims/qualifications will be accepted.				
	WALL TILING				
	150 x 150 x 6mm ceramic tiles (PC allowance of R 120.00/m2 excludes V.A.T. but includes delivery to site), includes waste, laying, supply and fixing with an approved adhesive and jointing white grout all as per manufacturers specifications				
5/11/1	Plastered walls	m2	62		
5/11/2	On narrow widths	m2	6		
5/11/3	Splash backs	m2	1		
	FLOOR TILING				
	420 x 420 x 11.5mm Thick non-slip ceramic tiles (P.C allowance of R 200.00/m2 excludes V.A.T. but includes delivery to site), includes waste, laying, supply and fixing with an approved adhesive and jointing in waterproof cementetious grout				
5/11/4	On floors	m2	37		
5/11/5	75mm high skirting	m	81		
	ATTIC STOCK				
5/11/6	150 x 150 x 6mm ceramic tiles (PC allowance of R 120.00/m2 excludes V.A.T. but includes delivery to site)	m2	6		
5/11/7	420 x 420 x 11.5mm Thick non-slip ceramic tiles (P.C allowance of R 200.00/m2 excludes V.A.T. but includes delivery to site)	m2	4		
	<b>Carried Forward to Summary of Section No.</b> Section No. 5			R	
	4 SEATS WATERBORNE TOILET BLOCK Bill No. 11 Tiling				

ltem No		Quantity	Rate	Amount
	BILL NO. 12			
	PLUMBING AND DRAINAGE (PROVISIONAL)			
	PREAMBLES			
	NOTE : The tenderer is referred to the relevant clauses in the Model Preambles for Trades (2008 Edition) as issued by the Association of South African Quantity Surveyors before pricing this bill.			
	SUPPLEMENTARY PREAMBLES			
	Supplementary preamble items described in Bill No. 1, shall equally apply to this bill.			
	uPVC pipes and fittings:			
	Sewer and drainage pipes and fittings shall be jointed and sealed with butyl rubber rings			
	uPVC pressure pipes and fittings:			
	Pipes for water supply shall be of the class stated			
	Excavations:			
	No claim for excavation in material other than "earth" will be entertained unless the contractor has timeously notified the quantity surveyor thereof prior to backfilling, and has obtained, in writing, authorised classification thereof.			
	"Intermediate material" and " hard rock" shall be as defined in "Earthworks".			
	Quantities of all excavations, carting away excavated material and backfilling are calculated on the nett extent to be formed, or filled, in accordance with drawings and specifications, and the Contractor is to allow in his prices for any bulking.			
	Classes of excavation shall be as S.A.B.S 1200D clause 3.1.2.			
	Carried Forward		R	
	Section No. 5 4 SEATS WATERBORNE TOILET BLOCK Bill No. 12 Plumbing and Drainage			

	Brought Forward			R	
	Laying, backfilling, bedding, etc., of pipes:				
	Pipes shall be laid and bedded, and trenches shall be carefully backfilled, in accordance with the specific instructions				
	GENERAL NOTES TO TENDERERS				
	General notes, described in Bill No.1, shall equally apply to this Bill.				
	RAINWATER GOODS				
	Similar Approved				
	<u>Gutters</u>				
5/12/1	100 x 100 x 0.6mm thick Ogee profile eaves gutter aluminium box gutter, fixed with and including fixing clips to fascia boards	m	23		
5/12/2	Extra over eaves gutter for stopped end	No	8		
5/12/3	Extra over eaves gutter for corner	No	17		
5/12/4	Extra over eaves gutter for outlet	No	4		
	Rainwater downpipes				
5/12/5	100mm diameter x 0.6mm thick rainwater downpipe with Chromadek finish (Colour: TBC), fixed with and including brackets to wall face, with brackets spaced as per manufacturer's recommendations, and with downpipes spaced as per engineer's specification	m	14		
5/12/6	Extra over downpipe for offset	No	8		
5/12/7	Extra over downpipe for shoe	No	4		
	SANITARY FITTINGS				
	Refer to sanitary schedule drawing for full description of abbreviations				
	Carried Forward Section No. 5 4 SEATS WATERBORNE TOILET BLOCK Bill No. 12 Plumbing and Drainage			R	
	Plumbing and Drainage				

	Brought Forward			R	
	WASH HAND BASINS				
	Similar Approved				
	Vaal Sanitaryware "Hibiscus" vitreous china basin with three semi-punched holes tap holes, including integrated overflow, including chain stay hole through the centre semi-punched tap hole, supplied with plug and chain, hung to walls (PC allowance of R450.00/no excludes V.A.T. but includes delivery to site), includes waste, supply and fixing				
5/12/8	WHB, installed complete	No	4		
	WATER CLOSET				
	Similar Approved				
	Vaal Sanitaryware "Daisy" semi-close coupled water closet comprising double flap heavy duty thermoplastic seat rim pan and matching 9 litre cistern complete with lid, fitments and flush pipe elbow (PC allowance of R2 800.00/no excludes V.A.T. but includes delivery to site), includes waste, supply and fixing				
5/12/9	WC, installed complete	No	4		
	TOILET ROLL HOLDER				
	To be approved by Architect				
5/12/10	130 x 560 x 130mm mild steel vandal proof Toilet paper roll holder (Colour: White), plugged and screwed to walls	No	4		
	SOAP DISPENSER				
	To be approved by Architect				
5/12/11	110 x 170 x 35mm high plastic Soap dispenser (Colour: White and transparent), with lever button and pump, plugged and screwed to wall	No	1		
	<b>_</b>				
	Carried Forward Section No. 5 4 SEATS WATERBORNE TOILET BLOCK Bill No. 12 Plumbing and Drainage			R	

	Brought Forward			R	
	PAPER TOWEL DISPENSER	l			
	To be approved by Architect				
5/12/12	360 x 380 x 240mm high lockable auto-cut (reflex) plastic Paper towel dispenser (Colour: White), plugged and screwed to wall	No	1		
	TAPS, VALVES, ETC				
	Similar Approved				
5/12/13	15mm Cobra brass watertight hose Bib tap (Code: 108- 15)	No	4		
	TESTING				
5/12/14	Testing water pipe system		Item		
	BUDGETARY ALLOWANCE				
5/12/15	Allow an amount of R107 380.80 (One Hundred and Seven Thousand Three Hundred and Eighty and Eighty) for the supply and installation of Sanitary Fitting Sundries		Item		107 380.80
	<b>Carried Forward to Summary of Section No.</b> Section No. 5			R	
	4 SEATS WATERBORNE TOILET BLOCK Bill No. 12 Plumbing and Drainage				

ltem No			Quantity	Rate	Amount
	BILL NO. 13				
	<u>GLAZING</u>				
	PREAMBLES				
	NOTE : The tenderer is referred to the relevant clauses in the Model Preambles for Trades (2008 Edition) as issued by the Association of South African Quantity Surveyors before pricing this bill.				
	SUPPLEMENTARY PREAMBLES				
	Supplementary preamble items described in Bill No. 1, shall equally apply to this Bill.				
	GENERAL NOTES TO TENDERERS				
	General notes, described in Bill No. 1, shall equally apply to this Bill.				
	<u>Note:</u>				
	All glazing to comply with SABS 1263 Part 3:1998. Light and ventilation to comply with Part O if NBR 0400				
	GLASS TO STEEL WITH PUTTY				
	5mm clear floated glass fixed glazing putty				
5/13/1	Panes not exceeding 0.1m2	m2	4		
	TOPS, SHELVES, DOORS, MIRROR ETC				
	6mm Polished plate float glass mirrors with square polished edges plugged with chrome plated detachable screws or similarly approved				
5/13/2	Mirror 400 x 600 mm high	No	4		
				_	
	Carried Forward to Summary of Section No. Section No. 5			R	
	4 SEATS WATERBORNE TOILET BLOCK Bill No. 13				
	Glazing				

ltem No			Quantity	Rate	Amount
	BILL NO. 14				
	PAINTWORK				
	PREAMBLES				
	NOTE : The tenderer is referred to the relevant clauses in the Model Preambles for Trades (2008 Edition) as issued by the Association of South African Quantity Surveyors before pricing this bill.				
	SUPPLEMENTARY PREAMBLES				
	Supplementary preamble items described in Bill No. 1, shall equally apply to this Bill.				
	GENERAL NOTES TO TENDERERS				
	General notes, described in Bill No. 1, shall equally apply to this Bill.				
	PAINTWORK ETC TO NEW WORK				
	FIBRE CEMENT				
	Prepare and apply one coat universal undercoat and two coats Super Acrylic PVA paint or similar approved, colour to be confirmed by architect				
5/14/1	On internal ceilings and cornices	m2	16		
5/14/2	Fibre cement fascias boards not exceeding 300mm high or wide painted on both side	m	46		
	Prepare and apply one coat alkali resistant sealer and two coats mat enamel paint, colour to be confirmed by architect				
5/14/3	Fiber cement window sill not exceeding 300mm high or wide	m	4		
	Carried Forward			R	
	Section No. 5 4 SEATS WATERBORNE TOILET BLOCK Bill No. 14 Paintwork				

	Brought Forward	I		R	
	FLOATED PLASTER INTERNAL WALLS				
	Prepare and apply one coat merit universal undercoat and two coats Super Acrylic PVA paint or similar approved, colour to be confirmed by architect				
5/14/4	Plastered walls	m2	115		
	METAL SURFACES				
	Prepare and apply one coat Duraphos, one coat universal under coat and two coats gloss enamel paint, colour to be confirmed by architect				
5/14/5	On window frames	m2	4		
5/14/6	On door frames	m2	5		
5/14/7	On gutters	m	23		
5/14/8	On downpipes	m	14		
	WOOD				
	Prepare and apply one coat universal undercoat and two coats acrylic PVA, colour to be confirmed by architect				
5/14/9	On door	m2	15		
	Carried Forward to Summary of Section No. Section No. 5			R	 —
	4 SEATS WATERBORNE TOILET BLOCK Bill No. 14 Paintwork				

	SECTION SUMMARY			
Bill No		Page No		Amount
5/1	Earthworks	5/3		
5/2	Concrete, Formwork and Reinforcement	5/7		
5/3	Masonry	5/10		
5/4	Waterproofing	5/11		
5/5	Roof Coverings	5/13		
5/6	Carpentry and Joinery	5/17		
5/7	Ceilings, Partitions and Access Flooring	5/20		
5/8	Ironmongery	5/23		
5/9	Metalwork	5/27		
5/10	Plastering	5/28		
5/11	Tiling	5/30		
5/12	Plumbing and Drainage	5/34		
5/13	Glazing	5/35		
5/14	Paintwork	5/37		
	Carried to Final Summary		R	
	Section No. 5 4 SEATS WATERBORNE TOILET BLOCK			
	l l		I	I I

ltem No		Quantity	Rate	Amount
	SECTION NO. 6			
	<u>BILL NO. 1</u>			
	DEMOLITIONS AND ALTERATIONS			
	PREAMBLES			
	NOTE : The tenderer is referred to the relevant clauses in the Model Preambles for Trades (2008 Edition) as issued by the Association of South African Quantity Surveyors before pricing this bill.			
	SUPPLEMENTARY PREAMBLES			
	Subterranean water			
	No subterranean water is expected			
	Excavation for working space in rock			
	Notwithstanding clause 11 page 8 of the Standard System of Measuring Building Work, excavation for working space in rock will be measured in cubic metres to the extent executed and given as "extra over" bulk excavation or trench and hole excavation as the case may be			
	Carting away of excavated material			
	Descriptions of carting away of excavated material shall be deemed to include loading excavated material onto trucks directly from the excavations or, alternatively, from stock piles situated on the building site			
	Filling			
	Notwithstanding the reference to prescribed multiple handling in clause 1 page 6 of the Standard System of Measuring Building Work, prices for filling and backfilling shall include for all selection and any necessary multiple handling of material			
	Carried Forward		R	
	Section No. 6 RENOVATIONS (06 CLASSROOMS AND 20 ENVIROLO Bill No. 1 Demolitions and Alterations		ĸ	

Brought Forward	R	
Testing		
Prices for filling are to include for all necessary density tests in accordance with SABS 1200D		
Existing structures		
In taking down and removing existing work, the utmost care shall be taken to prevent any structural or other damage to the remaining portions on the building and the Contractor shall provide all shoring, needling, strutting, etc. to ensure the stability of all structures during the alteration work, Any damage to the structure and/or building as well as the rectification of same will be for the contractor's account		
Services		
Special care shall be exercised during the progress of the work to ensure that electrical installation, water supply pipes, telephone and other services which may be encountered are not interfered with and notice shall be given to the Representative/Agent if any disconnection or alterations become necessary.		
Dust and noise		
The Contractor is to take all necessary precautions to the satisfaction of the Representative/Agent to prevent any nuisance from the dust and /or noise whilst carrying out the work.		
Disposal of debris		
The Contractor shall be responsible for the removal from site of all materials, debris and rubbish resulting from the work which removal is deemed to be included in the rates unless otherwise stated.		
Rates for taking out and removing doors and frames shall include for removing door stops, cabin hooks, etc and making good floor and wall finishes to match existing		
Making good of finishes shall include making good of the brick and concrete surfaces onto which the new finishes are applied, where necessary		
Carried Forward	R	
Section No. 6 RENOVATIONS (06 CLASSROOMS AND 20 ENVIROLO Bill No. 1		
Demolitions and Alterations		

Brought Forward	R	
Temporary support to openings through existing walls		
Making openings, altering openings in existing walls and removing lintels above existing openings shall be done with the utmost care to prevent any structural damage. All necessary supports, propping, shoring, needling, strutting, turning pieces, etc. to walls openings is deemed to be included in the contractor's rates.		
Electrical and Mechanical		
Where items include for taking down electrical and mechanical fittings the disconnection and making safe electrically is deemed to be included.		
GENERAL NOTES TO TENDERERS		
Tenderers are to inspect the drawings issued with these Bills of Quantities and to satisfy themselves with the nature and the requirements of the Contract works. Failure to do so will be the complete responsibility of the Tenderer and no claims whatsoever will be entertained in this regard.		
Tenderers are to read the descriptions, which are intended as a means of identifying various facets of the work, in conjunction with the drawings. Tenderers shall allow for all costs in connection with the various items taking full cognisance of both the drawings and the Bills of Quantities.		
Tenderers shall notify the Quantity Surveyor in writing of any discrepancies encountered upon which clarification will be given by the Quantity Surveyor in writing to the Tenderer. Failure to do so will be the complete responsibility of the Tenderer and no claims whatsoever will be entertained in this regard		
Operational Expressed		
Carried Forward Section No. 6 RENOVATIONS (06 CLASSROOMS AND 20 ENVIROLO Bill No. 1 Demolitions and Alterations	R	

	Brought Forward			R	
	<b>Brought Forward</b> Tenderers are to note that setting out of the works will be the complete responsibility of the Tenderer and they should therefore acquaint themselves with the site boundaries, site co-ordinates, datum levels etc. Failure to do so will be the complete responsibility of the Tenderer and no claims whatsoever will be entertained in this regard. Tenderers are to note that all items with ZERO quantities are Rate Only items and should be priced as such. Tenderers are to note that there might be specified suppliers to be used for certain trades as per the annexure to this tender document. Tenderers should familiarise themselves with the suppliers on the list and ensure to allow for accordingly. Failure to do so will be the complete responsibility of the Tenderer and no claims whatsoever will be entertained in this regard. Tenderers are to fully acquaint themselves with the construction period and shall allow for any night shift if required. Failure to do so will be the complete responsibility of the Tenderer and no claims whatsoever			R	
	will be entertained in this regard.				
	REMOVAL OF EXISTING WORK				
	Demolitions of existing structures all complete				
6/1/1	Single storey brick and mortar classroom block with pitched roof, comprising of surface bed, external and internal brick walls, corrugated roof covering on timber trusses, including wash hand basins & WC porcelain close couple and with plumbing complete.	m2	540		
6/1/2	Single storey brick and mortar admin block with pitched roof, comprising of surface bed, external and internal brick walls, corrugated roof covering on timber trusses, including wash hand basins & WC porcelain close couple and with plumbing complete.	m2	134		
	Breaking up/demolishing and removal of walls, slabs, surface beds etc				
6/1/3	100mm thick concrete aprons	m2	92		
6/1/4	25mm thick concrete screed	m2	80		
	Carried Forward Section No. 6 RENOVATIONS (06 CLASSROOMS AND 20 ENVIROLO Bill No. 1 Demolitions and Alterations			R	

	Brought Forward			R	
	Taking out and removing glass and mirrors				
6/1/5	Glass from steel windows including cleaning out rebates and preparing to receive new glass	m2	119		
	<u>Taking up and removing floor coverings carpeting, tiles etc</u>				
6/1/6	Vinyl tile floor covering including preparing screed for new tile flooring	m2	256		
	<u>Taking out and removing doors, windows, etc</u> <u>including making good frame (paintwork measured</u> <u>elsewhere)</u>				
6/1/7	813mm x 2032mm high timber door including metal frame, ironmongery etc.	No	36		
	Taking out and removing ironmongery				
6/1/8	Remove all ironmongery to a single door	No	34		
6/1/9	Remove pinning board and make good wall finishes	No	12		
6/1/10	Remove green chalk board and make good wall finishes	No	6		
6/1/11	Remove brass sliding stays, peg stay, handles window ironmongery	No	328		
	Taking out and removing piping, sanitary fittings, etc including disconnecting piping from fittings and making good floor and wall finishes (making good tiling and paintwork elsewhere)				
6/1/12	Remove wash trough including all fittings and make good wall and floor finishes	No	10		
6/1/13	Remove water closet with cistern and make good wall and floor finishes	No	18		
6/1/14	Remove urinal and make good wall finishes	No	6		
6/1/15	Remove wash hand basin and make good wall finishes	No	10		
	Taking out and removing sundry joinery work				
6/1/16	Timber skirting from brickwork	m	157		
	Carried Forward			R	
	Section No. 6 RENOVATIONS (06 CLASSROOMS AND 20 ENVIROLO Bill No. 1 Demolitions and Alterations				

	Brought Forward			R	
	Taking out and removing metalwork				
6/1/17	Security gate including framing bolted to brickwork and making good mortar joints between face brickwork	No	16		
	Taking out and removing roof coverings, roof accessories and rainwater disposal fittings				
6/1/18	Remove roof sheeting, roof accessories, timber roof structure, ceilings etc.	m2	488		
6/1/19	Remove steel gutters, keeping barge boards intact	m	121		
6/1/20	Remove rainwater downpipe	m	34		
6/1/21	Remove barge board	m	119		
6/1/22	Remove fascia board	m	212		
	Repairing cracks				
6/1/23	On plastered brick walls	m2	22		
	Making good plaster				
6/1/24	Wall plaster in patches	m2	22		
	Face bricks				
6/1/25	Clean and treat face bricks with approved oxidation preventative solution	m2	794		
	<b>REPAIR/MAINTAIN OF EXISTING WORK</b>				
	Enviro-loos				
6/1/26	Clean Enviro-loo septic tank and replace ventilation system		Item		
					 +
	Carried Forward to Summary of Section No.			R	
	Section No. 6 RENOVATIONS (06 CLASSROOMS AND 20 ENVIROLO Bill No. 1 Demolitions and Alterations				

ltem No		C	Quantity	Rate	Amount
	BILL NO. 2				
	EARTHWORKS (PROVISIONAL)				
	PREAMBLES				
	NOTE : The tenderer is referred to the relevant clauses in the Model Preambles for Trades (2008 Edition) as issued by the Association of South African Quantity Surveyors before pricing this bill.				
	SUPPLEMENTARY PREAMBLES				
	Supplementary preamble items described in Bill No. 1, shall equally apply to this Bill.				
	GENERAL NOTES TO TENDERERS				
	General notes, described in Bill No.1, shall equally apply to this Bill.				
	NOTES				
	Carting away of excavated material				
	Descriptions of carting away of excavated material shall be deemed to include loading excavated material onto trucks directly from the excavations or, alternatively, from stock piles situated on the building site				
	Filling				
	Notwithstanding the reference to prescribed multiple handling in clause 1 page 6 of the Standard System of Measuring Building Work, prices for filling and backfilling shall include for all selection and any multiple handling of material				
	EXCAVATION OTHER THAN BULK, ETC				
	Excavation in earth not exceeding 2m deep				
6/2/1	Trenches	m3	19		
6/2/2	Holes	m3	13		
	Carried Forward			R	
	Section No. 6 RENOVATIONS (06 CLASSROOMS AND 20 ENVIROLO Bill No. 2 Earthworks				

	Brought Forward			R	
	Extra over trench and hole excavations in earth for excavations in earth for				
6/2/3	Soft rock	m3	3		
6/2/4	Hard rock	m3	2		
	Extra over all excavations for carting away				
6/2/5	Surplus material from excavations and/or stock piles on site to a dumping site to be located by the contractor	m3	31		
	Risk of collapse of excavations				
6/2/6	Sides of trench excavations not exceeding 1.5m deep	m2	54		
	Keeping excavations free of water				
6/2/7	Keeping excavations free of water		Item		
	FILLING, ETC.				
	Earth filling obtained from the excavations and/or prescribed stock piles on site compacted to 93% Mod AASHTO density in layers not exceeding 150mm thick				
6/2/8	Under floors, steps, pavings, etc	m3	6		
	Selected (G5) layer earth filling supplied by the contractor, compacted in 150mm thick layers, compacted to 93% Mod AASHTO density				
6/2/9	Under floors, steps, pavings, etc	m3	7		
	COMPACTION OF SURFACES				
	Prepare ground surface by scarifying for a depth of <u>150mm, breaking down oversized material, adding</u> suitable material where necessary and re- compacting to 90% modified AASHTO density				
6/2/10	Under floors, steps, paving, etc	m2	145		
	Carried Forward			R	
	Section No. 6 RENOVATIONS (06 CLASSROOMS AND 20 ENVIROLO Bill No. 2 Earthworks				

	Brought Forward			R	
	WEED KILLERS, INSECTICIDES, TERMITES, etc.				
	Protection against termites, ants, etc				
6/2/11	Under floors etc including forming and poisoning shallow furrows against foundation walls etc, filling in furrows and ramming	m2	145		
6/2/12	Weedkiller: To bottoms and sides of trenches etc.	m2	92		
	Carried Forward to Summary of Section No. Section No. 6 RENOVATIONS (06 CLASSROOMS AND 20 ENVIROLO Bill No. 2 Earthworks			R	
	Earthworks				

R	
	R

Brought Forward	R
Formwork to soffits of solid slabs, etc. shall be deemed to be to slabs not exceeding 250mm thick unless	
otherwise described. Formwork to soffits of slabs, beams, etc. shall be deemed to be propped up exceeding 1,5m and not exceeding 3,5m high	
unless otherwise described.	
Formwork to sides of bases, pile caps, ground beams, etc. will only be measured where it is prescribed by the engineer for design reasons. Formwork necessitated by irregularity or collapse of excavated faces will not be measured and the cost thereof shall be deemed to be included in the allowance for taking the risk of collapse	
of the sides of the excavations, provision for which is made in "Earthworks".	
The Tenderer is to note that for the "off-shutter"	
concrete finish shall be in accordance with the architectural specification 616 CON-140: Smooth + fair finish:-	
Degree of accuracy: I     Finish: Smooth and even	
<ul> <li>Form facing material to produce a smooth, hard, uniform texture on the concrete</li> </ul>	
<ul> <li>Steel faced formwork. Joints grout-tight.</li> <li>Panels shall be as large as practicable and</li> </ul>	
arranged in a regular pattern as a feature of the surface	
<ul> <li>Formwork tie holes: to the approval of the architect</li> </ul>	
<ul> <li>Repair imperfections: not allowed. Tie bolt holes shall be patched</li> </ul>	
<ul> <li>Not permitted: blowholes, small fins, bulges, irregularities, voids, honeycombing, segregation</li> </ul>	
and other large defects. <ul> <li>Concrete surfaces: No further treatment to form</li> </ul>	
a smooth finish of uniform texture, appearance and colour	
Structural Concrete	
Tenderers are referred to the Structural Engineer's - Standard Specifications which should be read before pricing this trade in particular, but also the other trades. The use of extenders, fly-ash, etc. are clearly described on this drawing.	
Carried Forward	R
Section No. 6 RENOVATIONS (06 CLASSROOMS AND 20 ENVIROLO Bill No. 3	
Concrete, Formwork and Reinforcement	

	Brought Forward			R	
	GENERAL NOTES TO TENDERERS				
	General notes, described in Bill No.1, shall equally apply to this Bill.				
	UNREINFORCED CONCRETE CAST AGAINST EXCAVATED SURFACES				
	10MPa/19mm concrete				
6/3/1	Surface blinding under bases	m3	3		
	20MPa/19mm concrete				
6/3/2	Footings	m3	15		
6/3/3	Concrete apron, cast to falls	m3	9		
	REINFORCED CONCRETE CAST AGAINST EXCAVATED SURFACES				
	25MPa/19mm Concrete				
6/3/4	Ramps	m3	12		
	<u>30MPa/19mm concrete</u>				
6/3/5	Surface beds	m3	1		
	TEST BLOCKS				
	Notes:				
	Concrete strength test cubes, label and send to an approved laboratory for testing, pay all charges and submit report to the Regional Representative. Only successful tests will be paid for (Provisional)				
6/3/6	Making and testing 150 x 150 x 150mm concrete strength test cube (Provisional)	No	17		
	Carried Forward			R	
	Section No. 6 RENOVATIONS (06 CLASSROOMS AND 20 ENVIROLO Bill No. 3 Concrete, Formwork and Reinforcement			K	

	Brought Forward			R	
	SUNDRIES TO CONCRETE				
	Surface treatment				
6/3/7	Power float top surface of concrete surface bed to a true and even level finish	m2	141		
	ROUGH FORMWORK (DEGREE OF ACCURACY				
	Rough formwork to sides				
6/3/8	Sloping sides of ramps not exceeding 600mm high extreme	m2	32		
6/3/9	Edges, risers, ends and reveals not exceeding 300mm high or wide	m	92		
	REINFORCEMENT				
	High tensile steel reinforcement				
6/3/10	All diameter bars	t	0.18		
	Fabric reinforcement				
6/3/11	Type 193 mesh reinforcement in concrete surface beds, slabs, etc	m2	13		
	<b>Carried Forward to Summary of Section No.</b> Section No. 6			R	
	RENOVATIONS (06 CLASSROOMS AND 20 ENVIROLO Bill No. 3 Concrete, Formwork and Reinforcement				

Item		Quantity	Rate	Amount
No	BILL NO. 4			
	MASONRY			
	PREAMBLES			
	NOTE : The tenderer is referred to the relevant clauses in the Model Preambles for Trades (2008 Edition) as issued by the Association of South African Quantity Surveyors before pricing this bill.			
	SUPPLEMENTARY PREAMBLES			
	Supplementary preamble items described in Bill No. 1, shall equally apply to this Bill.			
	GENERAL NOTES TO TENDERERS			
	General notes, described in Bill No.1, shall equally apply to this Bill.			
	Sizes in descriptions			
	Where sizes in descriptions are given in brick units, "one brick" shall represent the length and "half brick" the width of a brick			
	Hollow walls etc			
	Descriptions of hollow walls shall be deemed to include leaving every fifth perpend of the bottom course of the external skin open as a weep hole. Walls in two skins described as "bagged and sealed" shall be deemed to include having the outer face of the inner skin bagged with 1:6 cement and sand mixture and sealed with two coats "Brickseal" bitumen emulsion waterproofing coating.			
	Face bricks			
	Bricks shall be ordered timeously to obtain uniformity in size and colour			
	Carried Forward		R	
	Section No. 6 RENOVATIONS (06 CLASSROOMS AND 20 ENVIROLO Bill No. 4 Masonry			

	Brought Forward			R	
	Pointing				
	Descriptions of recessed pointing to fair face brickwork and face brickwork shall be deemed to include square recessed, hollow recessed, weathered pointing, etc				
	BRICKWORK IN FOUNDATION				
	Brickwork of NFX bricks (14MPa nominal compressive strength) in class I mortar				
6/4/1	One brick wall	m2	23		
	SUPERSTRUCTURE BRICKWORK				
	<u>Brickwork of NFP brick in class II mortar laid in</u> stretcher bond with 10mm flush joints				
6/4/2	One brick wall	m2	778		
6/4/3	Half brick wall	m2	83		
	FACE BRICKWORK				
	Bricks shall be ordered timeously to obtain uniformity in size and colour				
	"Corobrick" face bricks (Colour: TBC) with PC sum amount of R 4 500.00 per thousand bricks delivered to site (excluding VAT) manufactured in accordance with SANS 227-2007, bedded and jointed in Class II mortar and pointed with recessed 6mm joints in both directions				
6/4/4	Extra over brickwork for face brickwork in superstructure	m2	897		
6/4/5	Extra over brickwork for face brickwork in brick-on-edge header coping	m	54		
	BRICKWORK SUNDRIES				
	Brickwork reinforcement				
6/4/6	75mm wide reinforcement built in horizontally	m	244		
6/4/7	150mm wide reinforcement built in horizontally.	m	2 347		
	Carried Forward to Summary of Section No.			R	
	Section No. 6 RENOVATIONS (06 CLASSROOMS AND 20 ENVIROLO Bill No. 4 Masonry				
		•	•		

ltem No		Quantity	/ Rate	Amount
	BILL NO. 5			
	WATERPROOFING			
	PREAMBLES			
	NOTE : The tenderer is referred to the relevant clauses in the Model Preambles for Trades (2008 Edition) as issued by the Association of South African Quantity Surveyors before pricing this bill.			
	SUPPLEMENTARY PREAMBLES			
	Supplementary preamble items described in Bill No. 1, shall equally apply to this bill.			
	GENERAL NOTES TO TENDERERS			
	General notes, described in Bill No.1, shall equally apply to this Bill.			
	DAMP PROOFING OF WALLS AND FLOORS			
	One layer of 250 micron "USB Green" or similar approved dampproof membrane sealed at laps with PVC self -adhesive tape			
6/5/1	Under surface beds.	m2 4	1	
	Carried Forward to Summary of Section No.		R	
	Section No. 6 RENOVATIONS (06 CLASSROOMS AND 20 ENVIROLO Bill No. 5 Waterproofing			
		I	I	II I

ltem No			Quantity	Rate	Amount
	BILL NO. 6				
	ROOF COVERINGS				
	PREAMBLES				
	NOTE : The tenderer is referred to the relevant clauses in the Model Preambles for Trades (2008 Edition) as issued by the Association of South African Quantity Surveyors before pricing this bill.				
	SUPPLEMENTARY PREAMBLES				
	Supplementary preamble items described in Bill No. 1, shall equally apply to this bill.				
	GENERAL NOTES TO TENDERERS				
	General notes, described in Bill No.1, shall equally apply to this Bill.				
	ROOF SHEETING				
	Similar Approved				
	0.6mm thick "Brownbuilt Klip-lok light Industrial" galvanised troughed roof sheeting with "Chromadek - Traffic Green" finish on one side, and 0.6mm galvanised steel accessories fixed to timber purlins or rails fixed in strict accordance to the manufacturer's instructions and fixed by an approved erector. A written and approved five (5) year guarantee of water-tightness shall be issued after approval of roofs by the manufacturer				
6/6/1	Roof sheeting pitch not exceeding 25 degrees	m2	634		
	ROOF AND WALL INSULATION				
	Similar Approved				
	Sisalation "Bubble Foil" aluminium foil binded insulation				
6/6/2	135mm thick Insulation laid over purlins (at approximately 750mm centres), fixed concurrent with sheeting with and including galvanised steel accessories	m2	634		
	Carried Forward to Summary of Section No.			R	
	Section No. 6 RENOVATIONS (06 CLASSROOMS AND 20 ENVIROLO Bill No. 6 Roof Coverings				

n >		Quantity	Rate	Amount
	BILL NO. 7			
	CARPENTRY AND JOINERY			
	PREAMBLES			
	NOTE : The tenderer is referred to the relevant clauses in the Model Preambles for Trades (2008 Edition) as issued by the Association of South African Quantity Surveyors before pricing this bill.			
	SUPPLEMENTARY PREAMBLES			
	Supplementary preamble items described in Bill No. 1, shall equally apply to this bill.			
	GENERAL NOTES TO TENDERERS			
	General notes, described in Bill No.1, shall equally apply to this Bill.			
	Joinery			
	Descriptions of frames shall be deemed to include frames, transoms, mullions, rails, etc.			
	Descriptions of hardwood joinery shall be deemed to be fixed with hardened steel nails or shot pins to brickwork or concrete.			
	<u>Fixing</u>			
	Items described as nailed shall be deemed to be fixed with hardened steel nails or shot pins to brickwork or concrete			
	Decorative laminate finish			
	Laminate finish shall be glued under pressure. Edge strips shall be butt jointed at junctions with adjacent similar finish			
	<u>Timber</u>			
	All softwood to be South African Pine			
	Carried Forward		R	
	Section No. 6 RENOVATIONS (06 CLASSROOMS AND 20 ENVIROLO Bill No. 7 Carpentry and Joinery			

Brought Forward	R	
Descriptions		
Items described as "bolted" shall be deemed to exclude the bolts and include the holes unless otherwise described.		
Where the fixing of members is not stated it shall mean the nailing of one timber member to another.		
The term "planted on" shall mean the nailing of one timber member to another		
The term "screwed on" shall mean the countersunk screwing of one timber member to another.		
The term "screwed on and pelleted" shall mean the screwing of one timber member to another with the heads of screw sunk and pelleted.		
The term "plugged" shall mean the countersunk screwing of a timber member to and including plastic plugs in brickwork or concrete.		
The term "plugged and pelleted" shall mean the screwing of a timber member to and including plastic plugs in brickwork or concrete with heads of screw sunk and pelleted.		
Shelving, etc. described as screwed to steel must be fixed from underside and prices are to include for countersunk drilling through the steel for screw fixing.		
Descriptions of floors, ceilings, joinery, etc. shall be deemed to include for all square cutting		
Descriptions of items given in linear metre shall be deemed to include for mitres, stopped ends, fitted intersections, etc.		
Descriptions of rounded angles, rebates, grooves, chamfers, moulded edges, etc. shall be deemed to include for angles, ends, etc.		
Carried Forward	R	
Section No. 6 RENOVATIONS (06 CLASSROOMS AND 20 ENVIROLO Bill No. 7		
Carpentry and Joinery		

	Brought Forward			R	
	ROOFS, ETC				
	Similar Approved				
	Roof trusses				
6/7/1	Design, supply, take delivery, temporary store, hoist in position and erect plate nailed timber roof trusses, purlins, gang boarding, temporary and permanent bracing, etc (measured on plan)	m2	488		
	"Everite FC77" fascia and barge boards				
6/7/2	15 x 225mm pressed fibre cement fascia boards, fixed to supports and roof timbers with one brass screw at maximum 750mm centres, including standard aluminium half round cover strips at all joints, as per Architect's specification	m	212		
6/7/3	15 x 225mm pressed fibre cement barge boards, fixed to supports and roof timbers with one brass screw at maximum 750mm centres, including standard aluminium half round cover strips at all joints, as per Architect's specification	m	119		
	DOORS ETC				
	44mm thick solid R&F panel meranti timber doors with masonite backing with 15 horizontal slates on both sides hung to steel frames				
6/7/4	813 x 2032mm single door	No	20		
6/7/5	914 x 2032mm single door	No	8		
	Carried Forward to Summary of Section No.			R	
	Section No. 6 RENOVATIONS (06 CLASSROOMS AND 20 ENVIROLO Bill No. 7 Carpentry and Joinery				

ltem No		Quantity	Rate	Amount
	BILL NO. 8			
	CEILINGS, PARTITIONS AND ACCESS FLOORING			
	PREAMBLES			
	NOTE : The tenderer is referred to the relevant clauses in the Model Preambles for Trades (2008 Edition) as issued by the Association of South African Quantity Surveyors before pricing this bill.			
	SUPPLEMENTARY PREAMBLES			
	Supplementary preamble items described in Bill No. 1, shall equally apply to this bill.			
	GENERAL NOTES TO TENDERERS			
	General notes, described in Bill No.1, shall equally apply to this Bill.			
	<u>Fixing</u>			
	Items described as "plugged" shall be deemed to include screwing to fibre, plastic or metal plugs at not exceeding 500mm centres, and where described as "bolted", the bolts have been given elsewhere.			
	Items described as "nailed" shall be deemed to be fixed with hardened steel nails or pins, or to be shot-pinned, to brickwork or concrete			
	Ceilings & Bulkheads			
	Unless otherwise described ceilings shall be deemed to be horizontal			
	Steel components			
	All steel components for ceilings, partitions, etc are to be galvanised in accordance with SANS 121			
	Carried Forward		R	
	Section No. 6 RENOVATIONS (06 CLASSROOMS AND 20 ENVIROLO Bill No. 8 Ceilings, Partitions and Access Flooring			

	Brought Forward			R	Τ
	Proprietary suspended ceilings				
	Hangers, suspension grids, "lay-in" panels, etc are to be in accordance with the manufacturers' recommendations				
	Where electrical light fittings, diffusers, panels etc are units of the same dimensions as the suspension grid described and allowance must be made in the rates accordingly for their support inclusive of any flexibility in setting out that may be required (ceiling panels have not been deducted and pricing is to take cognisance thereof)				
	Suspension systems				
	Where suspensions of ceilings require a sub-grid, the tenderer should include in his rates for the sub-grid. The design of the sub-grid support is not specified, the tenderer is to obtain the necessary requirements and recommendations for a safe installation from the board and suspension system manufacturer to the satisfaction of the structural engineer.				
	NAILED UP CEILINGS				
	FIBRE - CEMENT BOARDS				
	Similar Approved				
	<u>6mm "Everite Nutec" Fibre-cement boards, jointed</u> with and including galvanised H-type primed pressed steel jointing strips, including brandering as per architect's specifications				
6/8/1	2400 x 1200mm x 6mm Horizontal ceilings, fixed to and including 38 x 38mm sawn softwood brandering at maximum 400mm centres using 38mm long galvanised nails	m2	824		
6/8/2	Extra over ceiling for 600 x 600mm trap door of 38 x 50mm wrought softwood rebated framing, with one 38 x 38mm sawn softwood cross brander covered with ceiling board and fitted flush in opening	No	15		
					 +
	Carried Forward			R	
	Section No. 6 RENOVATIONS (06 CLASSROOMS AND 20 ENVIROLO Bill No. 8 Ceilings, Partitions and Access Flooring				

	Brought Forward			R	
	CORNICES				
	Similar Approved				
	"Rhino" plasterboard cornice				
6/8/3	75mm Coved cornice, plugged to brickwork	m	340		
	CEILING INSULATION				
	Insulation				
6/8/4	125mm thick Glass wool insulation blanket closely fitted and laid on top of ceiling panels, all in strict accordance with the manufacturer's specifications.	m2	824		
					╞
	Carried Forward to Summary of Section No.			R	<u> </u>
	Section No. 6 RENOVATIONS (06 CLASSROOMS AND 20 ENVIROLO Bill No. 8 Ceilings, Partitions and Access Flooring				
	Centrys, Farmons and Access Flooring				

ltem No		Quantity	Rate	Amount
	BILL NO. 9			
	IRONMONGERY			
	PREAMBLES			
	NOTE : The tenderer is referred to the relevant clauses in the Model Preambles for Trades (2008 Edition) as issued by the Association of South African Quantity Surveyors before pricing this bill.			
	SUPPLEMENTARY PREAMBLES			
	Supplementary preamble items described in Bill No. 1, shall equally apply to this bill.			
	GENERAL NOTES TO TENDERERS			
	General notes, described in Bill No.1, shall equally apply to this Bill.			
	Where ironmongery is described as plugged, prices are to include for screwing to and including approved patent plugs in concrete or brickwork with plaster or tiled finish, etc.			
	Proprietary items			
	Where applicable the manufacturers' names or product catalogue titles are given in sub-headings preceding the items			
	Prices are to be based on the specific products/articles specified. If tenderers wish to offer alternative products/articles for certain items, these items are to be clearly marked and the alternative specification given with supporting brochures etc clarifying the features of the products/articles offered			
	On request returnable samples are to be provided to the principal agent for consideration			
	Carried Forward		R	
	Section No. 6 RENOVATIONS (06 CLASSROOMS AND 20 ENVIROLO Bill No. 9 Ironmongery			

	Brought Forward			R	
	-				
	Finishes to ironmongery				
	Where applicable finishes to ironmongery are indicated by suffixes in accordance with the following list:				
	AB Anodised bronze ABL Anodised black AG Anodised gold AN Anodised natural AS Anodised silver BS Satin bronze lacquered CH Chromium plated GE Grey enamelled NP Nickel plated PB Polished brass PL Polished and lacquered PT Epoxy coated SC Satin chromium plated SD Sanded SE Silver enamelled SN Satin nickel				
	SS Stainless steel				
	Rates				
	The tenderer is to price for supply, taking delivery of, storing and fixing of the ironmongery listed below.				
	PINNING BOARDS, WRITING BOARDS, PROJECTION SCREENS, etc.				
	Similar Approved				
	Pinning board consisting of pinning material/carpet surface laminated to a soft board core, complete with beading all around with a natural anodised aluminium channel surround, and surround mitred at the corners				
6/9/1	2400 x 1200mm high board (Colour: Light Grey), fixed to wall in strict accordance with manufacturer's recommendations	No	12		
	Carried Forward Section No. 6			R	
	RENOVATIONS (06 CLASSROOMS AND 20 ENVIROLO Bill No. 9 Ironmongery				

	Brought Forward			R	
	Porcelain magnetic marker board, complete with anodised aluminium frame and slide-in aluminium pen tray				
6/9/2	2000 x 1300mm high board (Colour: White), fixed to wall in strict accordance with manufacturer's recommendations	No	12		
	DOOR FURNITURE				
	Similar Approved				
	Handles				
6/9/3	SS Pull handle BT fixed on a 75 x 170 x 1.2mm thick Grade 430 steel plate with no cylinder cutout, with steel plate to have 4 countersunk holes for screw fixing (Code: DHP-430-BL 75X170)	No	20		
	Locks				
6/9/4	SS Bathroom deadlock, with case size 102 x 78mm, with forend size 155 x 22mm, with 57mm backset (Code: D032D SS)	No	20		
6/9/5	SN 43mm five pin Euro-profile single cylinder master keyed (Code: DSC104301 MK)	No	16		
6/9/6	SC 150mm Cabin hook (Code: CH 150)	No	16		
6/9/7	SS bathroom WC indicator (red and white) and turnknob (Code: DWC-005)	Sets	20.0		
	Kick and push plates				
6/9/8	SS 200 x 813 x 1.2mm thick Grade 430 kick plate, with 10 countersunk holes for screw fixing (Code: DKP-430-200)	No	72		
6/9/9	SS 75 x 170 x 1.2mm thick Grade 430 steel plate, with steel plate to have 4 countersunk holes for screw fixing (Code: DPP-430-BL 75X170)	No	20		
	Panic hardware				
6/9/10	Three point locking panic bar for single door (Code: PHA3/S DD)	Sets	16.0		
	Carried Forward			R	
	Section No. 6 RENOVATIONS (06 CLASSROOMS AND 20 ENVIROLO Bill No. 9 Ironmongery				

	Brought Forward			R	
6/9/11	Exterior access lock with lever handle (cylinder not included) (Code: PHT3901)	No	16		
	<u>Sundries</u>				
6/9/12	Male / Female fixing screws (Qty 4 per pack)	Sets	20.0		
6/9/13	SS Hat and coat hook with rubber buffer (Code: DHC- SS-031B)	No	20		
	WINDOW FURNITURE				
	Similar Approved				
6/9/14	Brass spring catch	No	136		
6/9/15	Brass peg stay	No	96		
6/9/16	Brass handle	No	96		
	<b>Carried Forward to Summary of Section No.</b> Section No. 6			R	
	RENOVATIONS (06 CLASSROOMS AND 20 ENVIROLO Bill No. 9 Ironmongery				
					I

ltem No		Quantity	Rate	Amount
	BILL NO. 10			
	<u>METALWORK</u>			
	PREAMBLES			
	NOTE : The tenderer is referred to the relevant clauses in the Model Preambles for Trades (2008 Edition) as issued by the Association of South African Quantity Surveyors before pricing this bill.			
	SUPPLEMENTARY PREAMBLES			
	Supplementary preamble items described in Bill No. 1, shall equally apply to this bill.			
	GENERAL NOTES TO TENDERERS			
	General notes, described in Bill No.1, shall equally apply to this Bill.			
	ALUMINIUM			
	The contractor is to make due allowance in his prices for complying with the following requirements.			
	SPECIFICATIONS			
	User Note:			
	Glazing			
	All Safety glazing material (individual panes) are to conform to all standards as stipulated in SANS 10400 Part N and SANS 10137 and any additional Engineer Specifications or relevant SANS glazing regulations not stipulated in this document. All tenderers are referred to the drawings for the glazing specification.			
	<u>Ironmongery</u>			
	All rates for windows, shopfronts and doors etc. must include for the supply, taking delivery or/and installation of the ironmongery to be specified.			
	Carried Forward		R	
	Section No. 6 RENOVATIONS (06 CLASSROOMS AND 20 ENVIROLO Bill No. 10 Metalwork			
	C/ 6/28			

Brought Forward	R	
Actuators		
All rates for shopfronts with actuators to include for the supply and installation of actuators as specified		
Scaffolding		
All scaffolding should be provided by the contractor and no claims/ qualifications will be accepted.		
Protection		
With this tender, the glazing sub-contractor must supply a statement concerning protection that will be provided to finishes and components until Practical Completion. This to include specific references to the method of removal of such protection. All tenderers to include cost of protection in tender price.		
Installation		
All measurements to be checked on site prior to ordering and manufacturing.		
Aluminium sections and shop drawings to be accepted by Architect prior to manufacturing.		
Allow for water and weather proof polysulphide sealant to approved specifications all around frame junctions to plaster and other materials.		
Profiles		
Tenderers to provide typical details of proposed aluminium section to be used in the design.		
Structural Silicone		
Tenderers to allow a 10 year guarantee on all powdercoating.		
Preliminary and Shop Drawings:		
The contractor shall submit preliminary design drawings showing basic system sections for the Architect's approval.		
Carried Forward	R	
Section No. 6 RENOVATIONS (06 CLASSROOMS AND 20 ENVIROLO Bill No. 10 Metalwork		

Brought Forward	R	
After approval and prior to fabrication detailed shop drawings shall be prepared and submitted to the Architect for approval.		
Fixing:		
The contractor is to take special note of all fixing details of all aluminium elements and must allow in his price for properly securing the aluminium sections to the structure with and including all necessary steel brackets, rails, timber grounds and sub-frames, including all necessary holing and bolting, etc. This fixing is to be adequately spaced and securely fixed to ensure total stiffness of the door frames, windows, etc. as no sagging causing improper functioning of the windows and doors will be accepted.		
Deflection of structure:		
The contractor is advised to make adequate provision for the design deflection of the structure.		
Tolerances:		
Sizes are approximate only and measurements on site must be taken before fabrication. Due allowance must be made for tolerances in accordance with the Architect's details.		
Protection:		
The contractor will be required to protect his work during the course of construction, which protection shall be adequate for the purpose and to the full approval of the Architect.		
Such protection shall only be removed after a written instruction from the Architect.		
<u>Cleaning:</u>		
All work must be cleaned down upon completion. Glazing as installed will not be accepted as clean glass and the contractor must allow for polishing glass as and when instructed by the Architect.		
Note: All windows and doors should be read in conjunction with window and door schedules		
Carried Forward	R	
Section No. 6 RENOVATIONS (06 CLASSROOMS AND 20 ENVIROLO Bill No. 10 Metalwork		

	Brought Forward	[		R	
	WELDED SCREENS, GATES, ETC.				
	Welded MS gate consisting of 50 x 50 x 2.5mm rectangular tubing section frame with 45 degrees mitre at corners, bolted to reveals with 10mm (10M) rawlbolts and welded with 50 x 50 x 5mm mild steel to walls, with 50 x 50 x 2.5mm mild steel rectangular tube gate leaf with 45 degree mitre at corners and two 50 x 50 x 2.5mm horizontal sections, with 12 x 12mm mild steel vertical style solid square bars at 100mm c/c, including 3x pair of 20mm diameter bullet-hinges per gate, with "Solid blesbok" 460/313 four lever lockset with rebate set, including welding, bolting, holes, bolts etc., all complete as per the architect's specifications				
6/10/1	Steel gate to door, size 914mm x 2032mm high	No	6		
	<u>Welded MS screen consisting of 10mm diameter</u> <u>bars, all complete as per the architect's</u> <u>specifications</u>				
6/10/2	Steel screen to window, size 1020 x 1533mm high	No	48		
	PRESSED STEEL DOOR FRAMES				
	<u>1.2mm thick Single rebated frame suitable for half</u> brick walls, complete with lugs and base ties, with red oxide primer factory finish by manufacturer				
6/10/3	813 x 20232mm single door	No	20		
	<u>1.2mm thick Single rebated frame suitable for one</u> brick walls, complete with lugs and base ties, with red oxide primer factory finish by manufacturer				
6/10/4	914 x 2032mm single door	No	8		
	Carried Forward to Summary of Section No.			R	
	Section No. 6 RENOVATIONS (06 CLASSROOMS AND 20 ENVIROLO Bill No. 10 Metalwork				_

ltem No			Quantity	Rate	Amount
	BILL NO. 11				
	PLASTERING				
	PREAMBLES				
	NOTE : The tenderer is referred to the relevant clauses in the Model Preambles for Trades (2008 Edition) as issued by the Association of South African Quantity Surveyors before pricing this bill.				
	SUPPLEMENTARY PREAMBLES				
	Supplementary preamble items described in Bill No. 1, shall equally apply to this bill.				
	GENERAL NOTES TO TENDERERS				
	General notes, described in Bill No.1, shall equally apply to this Bill.				
	<u>SCREEDS</u>				
	<u>1:4 Cement sand screed on concrete, worked down</u> to a true and even surface with a steel trowel				
6/11/1	30mm thick on floors and landings	m2	80		
	INTERNAL PLASTER				
	One coat smooth 1:5 cement sand plaster on brickwork to receive finish				
6/11/2	On brick walls	m2	823		
6/11/3	On narrow widths	m2	41		
				_	
	Carried Forward to Summary of Section No. Section No. 6			R	
	RENOVATIONS (06 CLASSROOMS AND 20 ENVIROLO Bill No. 11 Plastering				

	Quantity	Rate	Amount
BILL NO. 12			
TILING			
PREAMBLES			
NOTE : The tenderer is referred to the relevant clauses in the Model Preambles for Trades (2008 Edition) as issued by the Association of South African Quantity Surveyors before pricing this bill.			
SUPPLEMENTARY PREAMBLES			
Supplementary preamble items described in Bill No. 1, shall equally apply to this Bill.			
Pricing			
Prices are to included for the following: Cutting, handling, labour, adhesive etc.			
<u>Fixing</u>			
Tiling described as "fixed with adhesive on power floated concrete" shall be deemed to include for approved tiling key-coat.			
Ceramic, porcelain, marble and granite tiles are to be fixed, grouted and pointed with suitable adhesives and grouts, as recommended by the Architect. Costs are hereby deemed to include the cost of this requirement.			
Payment for work that is deemed measurable, in respect of the conditions of contract, and which comprises cutting, leaving, or forming, rectangular holes and notches through tiling is hereby deemed to apply only to holes and notches that do not exceed 600mm girth. Those exceeding 600mm in girth are hereby deemed to be "square cutting", which is hereby deemed to be part of the work description for that type of tiling and is not measurable as a separate item of work.			
<u>Wastage</u>			
Tile wastage in excess of 10% will be for the tenderer's account.			
Carried Forward		R	
Section No. 6 RENOVATIONS (06 CLASSROOMS AND 20 ENVIROLO Bill No. 12 Tiling			

	Brought Forward			R		
	GENERAL NOTES TO TENDERERS					
	General notes, described in Bill No. 1, shall equally apply to this Bill.					
	Note					
	All scaffolding should be provided by the contractor and no claims/qualifications will be accepted.					
	FLOOR TILING					
	420 x 420 x 11.5mm Thick non-slip ceramic tiles (P.C allowance of R 200.00/m2 excludes V.A.T. but includes delivery to site), includes waste, laying, supply and fixing with an approved adhesive and jointing in waterproof cementetious grout					
6/12/1	On floors	m2	336			
6/12/2	75mm high skirting	m	157			
	ATTIC STOCK					
6/12/3	420 x 420 x 11.5mm Thick non-slip ceramic tiles (P.C allowance of R 200.00/m2 excludes V.A.T. but includes delivery to site)	m2	34			
	SUNDRIES					
	10mm aluminium straight edge trim					
6/12/4	Dividing strip between tiles and door frames	m	15			
	<u>25 x 25mm aluminium angle</u>					
6/12/5	Trim to edge of concrete, to be secured with screws	m	5			
					-	
	Carried Forward to Summary of Section No.			R		
	Section No. 6 RENOVATIONS (06 CLASSROOMS AND 20 ENVIROLO Bill No. 12 Tiling					

		Quantity	Rate	Amount
BI	ILL NO. 13			
	LUMBING AND DRAINAGE PROVISIONAL)			
PF	REAMBLES			
in f iss	OTE : The tenderer is referred to the relevant clauses the Model Preambles for Trades (2008 Edition) as sued by the Association of South African Quantity urveyors before pricing this bill.			
<u>s</u>	UPPLEMENTARY PREAMBLES			
	upplementary preamble items described in Bill No. 1, all equally apply to this bill.			
<u>uP</u>	PVC pipes and fittings:			
	ewer and drainage pipes and fittings shall be jointed id sealed with butyl rubber rings			
<u>uP</u>	PVC pressure pipes and fittings:			
Pip	pes for water supply shall be of the class stated			
Ex	ccavations:			
be not and	o claim for excavation in material other than "earth" will e entertained unless the contractor has timeously otified the quantity surveyor thereof prior to backfilling, nd has obtained, in writing , authorised classification ereof.			
	ntermediate material" and " hard rock" shall be as fined in "Earthworks".			
to spe	uantities of all excavations, carting away excavated aterial and backfilling are calculated on the nett extent be formed, or filled, in accordance with drawings and pecifications, and the Contractor is to allow in his ices for any bulking.			
-	asses of excavation shall be as S.A.B.S 1200D clause 1.2.			
	Carried Forward		R	
RE Bill	ection No. 6 ENOVATIONS (06 CLASSROOMS AND 20 ENVIROLO II No. 13 umbing and Drainage			

	Brought Forward			R	1
	Brought Forward				ļ
	Laying, backfilling, bedding, etc., of pipes:				
	Pipes shall be laid and bedded, and trenches shall be carefully backfilled, in accordance with the specific instructions				
	GENERAL NOTES TO TENDERERS				
	General notes, described in Bill No.1, shall equally apply to this Bill.				
	RAINWATER GOODS				
	Similar Approved				
	<u>Gutters</u>				
6/13/1	100 x 100 x 0.6mm thick Ogee profile eaves gutter aluminium box gutter, fixed with and including fixing clips to fascia boards	m	121		
6/13/2	Extra over eaves gutter for outlet	No	12		
6/13/3	Extra over eaves gutter for closed end	No	17		
	Rainwater downpipes				
6/13/4	100mm diameter x 0.6mm thick rainwater downpipe with Chromadek finish (Colour: TBC), fixed with and including brackets to wall face, with brackets spaced as per manufacturer's recommendations, and with				
	downpipes spaced as per engineer's specification	m	42		
6/13/5	Extra over rainwater pipe for offset	No	16		
6/13/6	Extra over rainwater pipe for shoe	No	12		
6/13/7	Extra over rainwater pipe for bend	No	14		
	SANITARY FITTINGS				
	Refer to sanitary schedule drawing for full description of abbreviations				
	Carried Forward			R	
	Section No. 6 RENOVATIONS (06 CLASSROOMS AND 20 ENVIROLO Bill No. 13 Plumbing and Drainage				

	Brought Forward			R	—
	URINAL				
	Similar Approved				
	Vaal Sanitaryware "Lavatera" vitreous china wall hung urinal with top inlet (Code: 705426) or back inlet (Code: 705427), overall size 600 x 385 x 380mm, incl. top inlet fittings (Code: 7054Z1) and back fittings (Code: 7054Z2), incl. 38mm CP domical grating, incl. spreader with 20mm diameter thread, and incl. 2x hanger brackets (PC allowance of R950.00/no excludes V.A.T. but includes delivery to site), includes waste, supply and fixing				
6/13/8	Urinal, installed complete	No	6		
	WASH HAND BASINS				
	Similar Approved				
	Vaal Sanitaryware "Hibiscus" vitreous china basin with three semi-punched holes tap holes, including integrated overflow, including chain stay hole through the centre semi-punched tap hole, supplied with plug and chain, hung to walls (PC allowance of R450.00/no excludes V.A.T. but includes delivery to site), includes waste, supply and fixing				
6/13/9	WHB, installed complete	No	10		
	WATER CLOSET				
	Similar Approved				
	Vaal Sanitaryware "Daisy" semi-close coupled water closet comprising double flap heavy duty thermoplastic seat rim pan and matching 9 litre cistern complete with lid, fitments and flush pipe elbow (PC allowance of R2 800.00/no excludes V.A.T. but includes delivery to site), includes waste, supply and fixing				
6/13/10	WC, installed complete	No	18		
	Carried Forward Section No. 6 RENOVATIONS (06 CLASSROOMS AND 20 ENVIROLO Bill No. 13 Plumbing and Drainage			R	

	Brought Forward			R	
	SINKS, etc.				
	<u>Concrete double wash trough 1400 x 530 x 340mm</u> <u>deep with outlets and three pedestals (PC allowance</u> <u>of R780.00/no excludes V.A.T. but includes delivery</u> <u>to site), includes waste, supply and fixing</u>				
6/13/11	Wash trough, installed complete	No	10		
	TOILET ROLL HOLDER				
	To be approved by Architect				
6/13/12	130 x 560 x 130mm mild steel vandal proof Toilet paper roll holder (Colour: White), plugged and screwed to walls				
		No	18		
	TAPS, VALVES, ETC				
	Similar Approved				
6/13/13	15mm Cobra brass watertight hose Bib tap (Code: 108- 15)	No	22		
	TANKS				
	Similar Approved				
6/13/14	1900mm dia. x 2040mm high 2500L JoJo water storage tank (Colour: JoJo Green), installed on a brick base with compacted fill (measured elsewhere)	No	2		
	FIRE FIGHTING EQUIPMENT				
	Extinguishers including initial charge and setting up in position:				
6/13/15	9kg dry chemical powder fire extinguisher	No	6		
6/13/16	Fire hose reel with 30m plastic hose, chromium plated stopcock, shut-off nozzle and wall bracket	No	1		
	Pipes shall be laid and bedded, and trenches shall be carefully backfilled, in accordance with the specific instructions				
	Carried Forward			R	
	Section No. 6 RENOVATIONS (06 CLASSROOMS AND 20 ENVIROLO Bill No. 13 Plumbing and Drainage				

	Brought Forward		R		
	TESTING				
6/13/17	Testing water pipe system	Item			
	BUDGETARY ALLOWANCE				
6/13/18	Allow an amount of R288 337.76 (Two Hundred and Eighty Eight Thousand Three Hundred and Thirty Seven and Seventy Six) for the supply and installation of Sanitary Fitting Sundries	Item		288 337.	.76
	Carried Forward to Summary of Section No.		R		
	Section No. 6 RENOVATIONS (06 CLASSROOMS AND 20 ENVIROLO Bill No. 13 Plumbing and Drainage				

ltem No			Quantity	Rate	Amount
	BILL NO. 14				
	GLAZING				
	PREAMBLES				
	NOTE : The tenderer is referred to the relevant clauses in the Model Preambles for Trades (2008 Edition) as issued by the Association of South African Quantity Surveyors before pricing this bill.				
	SUPPLEMENTARY PREAMBLES				
	Supplementary preamble items described in Bill No. 1, shall equally apply to this Bill.				
	GENERAL NOTES TO TENDERERS				
	General notes, described in Bill No. 1, shall equally apply to this Bill.				
	Note:				
	All glazing to comply with SABS 1263 Part 3:1998. Light and ventilation to comply with Part O if NBR 0400				
	GLASS TO STEEL WITH PUTTY				
	5mm clear floated glass fixed glazing putty				
6/14/1	Panes not exceeding 0.1m2	m2	107		
6/14/2	Panes exceeding 0.1m2 and not exceeding 0.5m2	m2	12		
	TOPS, SHELVES, DOORS, MIRROR ETC				
	6mm Polished plate float glass mirrors with square polished edges plugged with chrome plated detachable screws or similarly approved				
6/14/3	Mirror 400 x 600 mm high	No	10		
	Carried Forward to Summary of Section No.			R	
	Section No. 6				
	RENOVATIONS (06 CLASSROOMS AND 20 ENVIROLO Bill No. 14 Glazing				

ltem No			Quantity	Rate	Amount
	BILL NO. 15				
	PAINTWORK				
	PREAMBLES				
	NOTE : The tenderer is referred to the relevant clauses in the Model Preambles for Trades (2008 Edition) as issued by the Association of South African Quantity Surveyors before pricing this bill.				
	SUPPLEMENTARY PREAMBLES				
	Supplementary preamble items described in Bill No. 1, shall equally apply to this Bill.				
	GENERAL NOTES TO TENDERERS				
	General notes, described in Bill No. 1, shall equally apply to this Bill.				
	PAINTWORK TO PREVIOUS PAINTED				
	FLOATED PLASTER INTERNAL WALLS				
	Prepare and apply one coat merit universal undercoat and two coats super Acrylic PVA paint or similar approved, colour to be confirmed by Architect				
6/15/1	On walls	m2	881		
	METAL SURFACES				
	Similar Approved				
	Prepare and apply one coat Duraphos, one coat universal under coat and two coats gloss enamel paint, colour to be confirmed by Architect				
6/15/2	On window frames	m2	238		
6/15/3	On door frames	m2	286		
	Carried Forward			R	
	Section No. 6 RENOVATIONS (06 CLASSROOMS AND 20 ENVIROLO Bill No. 15 Paintwork				

	Brought Forward			R	
	PAINTWORK ETC TO NEW WORK				
	FLOATED PLASTER INTERNAL WALLS				
	Prepare and apply one coat merit universal undercoat and two coats super Acrylic PVA paint or similar approved, colour to be confirmed by Architect				
6/15/4	On walls	m2	823		
	FIBRE CEMENT				
	Prepare and apply one coat universal undercoat and two coats Super Acrylic PVA paint or similar approved, colour to be confirmed by Architect				
6/15/5	On internal ceilings and cornices	m2	857		
6/15/6	Fibre cement fascia/barge boards	m2	196		
	METAL SURFACES				
	Similar Approved				
	Prepare and apply one coat Duraphos, one coat universal under coat and two coats gloss enamel paint, colour to be confirmed by Architect				
6/15/7	On gates, grilles, burglar screens, balustrades, etc (both sides measured on full flat area)	m2	202		
6/15/8	On door frames	m2	49		
6/15/9	On gutters	m	121		
6/15/10	On downpipes	m	12		
	WOOD				
	Prepare and apply one coat universal undercoat and two coats acrylic PVA, colour to be confirmed by Architect				
6/15/11	On door	m2	133		
	Carried Forward			R	
	Section No. 6 RENOVATIONS (06 CLASSROOMS AND 20 ENVIROLO Bill No. 15 Paintwork			X	

	Brought Forward		R		
	BRICKWORK				
	Similar Approved				
	Three coats brick dressing				
6/15/12	On face brickwork m	2 794			
	Carried Forward to Summary of Section No.		R		
	Section No. 6 RENOVATIONS (06 CLASSROOMS AND 20 ENVIROLO				
	Bill No. 15 Paintwork				
		1	I	11	

	SECTION SUMMARY			
Bill No		Page No		Amount
6/1	Demolitions and Alterations	6/6		
6/2	Earthworks	6/9		
6/3	Concrete, Formwork and Reinforcement	6/13		
6/4	Masonry	6/15		
6/5	Waterproofing	6/16		
6/6	Roof Coverings	6/17		
6/7	Carpentry and Joinery	6/20		
6/8	Ceilings, Partitions and Access Flooring	6/23		
6/9	Ironmongery	6/27		
6/10	Metalwork	6/31		
6/11	Plastering	6/32		
6/12	Tiling	6/34		
6/13	Plumbing and Drainage	6/39		
6/14	Glazing	6/40		
6/15	Paintwork	6/43		
	Carried to Final Summary		R	
	Section No. 6 RENOVATIONS (06 CLASSROOMS AND 20 ENVIROLO			

ltem No		Quantity	Rate	Amount
	BILL NO. 1			
	BUDGETARY ALLOWANCES			
	PREAMBLES			
	NOTE : The tenderer is referred to the relevant clauses in the Model Preambles for Trades (2008 Edition) as issued by the Association of South African Quantity Surveyors before pricing this bill.			
	SUPPLEMENTARY PREAMBLES			
	Supplementary preamble items described in Bill No. 1, shall equally apply to this bill.			
	GENERAL NOTES TO TENDERERS			
	General notes, described in Bill No.1, shall equally apply to this Bill.			
	Provisional Sums are to be expended/utilized only upon:			
	·i) the submission of a minimum of three market related quotations. Quotations for service providers may be solicited by any of the following entities: the main contractor, a member of the consultant team, the implementing agent or the end user.			
	Cash discount			
	The following provisional sums and prime cost amounts are NET and represent the NET COST of the work described. The contractor shall not be entitled to any discount, percentage or allowance whatsoever on the value of any provisional sum or prime cost amount other than the priced value for profit and attendance as provided for. The provisional sums and prime cost amounts may be deducted in whole or in part from the contract and are subject to adjustment upon completion			
	Profit			
	Where stated, the contractor may allow for profit if required			
	Carried Forward		R	
	Section No. 7 PROVISIONAL SUMS Bill No. 1 Budgetary Allowance			

	Brought Forward		R	
	General attendance on nominated/selected			
	subcontractors			
	The item "Attendance" which follows each provisional sum for nominated/selected subcontractors' work, shall be deemed to cover all the contractor's costs incurred in providing free of charge to the nominated/selected subcontractors, the following:			
	Builder's work			
	Builder's work in connection with specialist services is given elsewhere in these bills of quantities			
	LOCAL AUTHORITY FEES			
	Local authority fees for connections			
7/1/1	Provide the sum of R35 000.00 (Thirty Five Thousand) for sewer, water and electrical connections, etc to the local authority	Item		35 000.00
	Relocation of mobiles			
7/1/2	Provide the sum of R250 000.00 (Two Hundred and Fifty Thousand) for the relocation of mobiles	Item		250 000.00
	Carried Forward to Summary of Section No.		R	
	Section No. 7 PROVISIONAL SUMS			
	Bill No. 1			
	Budgetary Allowance			

ltem No		Quantity	Rate	Amount
	BILL NO. 2			
	PROVISIONAL SUMS			
	PREAMBLES			
	NOTE : The tenderer is referred to the relevant clauses in the Model Preambles for Trades (2008 Edition) as issued by the Association of South African Quantity Surveyors before pricing this bill.			
	SUPPLEMENTARY PREAMBLES			
	Supplementary preamble items described in Bill No. 1, shall equally apply to this bill.			
	GENERAL NOTES TO TENDERERS			
	General notes, described in Bill No.1, shall equally apply to this Bill			
	Provisional Sums are to be expended/utilized only upon:			
	·i) the submission of a minimum of three market related quotations. Quotations for service providers may be solicited by any of the following entities: the main contractor, a member of the consultant team, the implementing agent or the end user.			
	Cash discount			
	The following provisional sums and prime cost amounts are NET and represent the NET COST of the work described. The contractor shall not be entitled to any discount, percentage or allowance whatsoever on the value of any provisional sum or prime cost amount other than the priced value for profit and attendance as provided for. The provisional sums and prime cost amounts may be deducted in whole or in part from the contract and are subject to adjustment upon completion			
	Profit			
	Where stated, the contractor may allow for profit if required			
	Carried Forward Section No. 7		R	
	PROVISIONAL SUMS Bill No. 2 Provisional Sums			

	Brought Forward		R	
	General attendance on nominated/selected subcontractors			
	The item "Attendance" which follows each provisional sum for nominated/selected subcontractors' work, shall be deemed to cover all the contractor's costs incurred in providing free of charge to the nominated/selected subcontractors, the following:			
	Builder's work			
	Builder's work in connection with specialist services is given elsewhere in these bills of quantities			
	Signage Installation			
7/2/1	Allow an amount of R56 950.00 (Fifty Six Thousand Nine Hundred and Fifty) for the supply and installation of Signage	Item		56 950.00
7/2/2	Attendance		%	
7/2/3	Profit		%	
	Joinery Fittings			
7/2/4	Allow an amount of R4 500.00 (Four Thousand Five Hundred) for the supply and installation of Joinery Fittings	Item		4 500.00
7/2/5	Attendance		%	
7/2/6	Profit		%	
	School Furniture and Fittings			
7/2/7	Allow an amount of R615 000.00 (Six Hundred and Fifteen Thousand) for the supply and installation of School Furniture and Fittings	Item		615 000.00
7/2/8	Attendance		%	
7/2/9	Profit		%	
	Carried Forward Section No. 7		R	
	PROVISIONAL SUMS Bill No. 2 Provisional Sums			

	Brought Forward		R		—
	Community Liaison Officer				
7/2/10	Allow an amount of R180 000.00 (One Hundred and Eighty Thousand) for provision of Community Liaison Officer	Item		180 000.0	)0
7/2/11	Attendance		%		
7/2/12	Profit		%		
	Project Steering Committee				
7/2/13	Allow an amount of R36 000.00 (Thirty Six Thousand) for provision of Project Steering Committee	ltem		36 000.0	)0
7/2/14	Attendance		%		
7/2/15	Profit		%		
	WORK EXECUTED BY SEPARATE DIRECT SERVICE PROVIDERS				
	The following work will be executed by Service Providers under direct agreement with the Employer. The Contractor is to accommodate these Service Providers and allow them to execute their work unhindered and allow them the use of water and toilet facilities. Damage caused by these Service Providers to work completed by the principal Contractor is to be recorded in detail to enable the Employer to counter- charge the direct Service Providers the cost of making good such damages.				
	Occupational Health and Safety Consultant				
7/2/16	Allow an amount of R500 000.00 (Five Hundred Thousand) for provision of an Occupational Health and Safety Consultant	ltem		500 000.0	00
7/2/17	Attendance		%		
7/2/18	Profit		%		
	Social Facilitator				
7/2/19	Allow an amount of R306 000.00 (Three Hundred and Six Thousand) for provision of a Social Facilitator	ltem		306 000.0	)0
	Carried Forward		R		
	Section No. 7 PROVISIONAL SUMS Bill No. 2 Provisional Sums				

	Brought Forward	R	
7/2/20	Attendance	%	
7/2/21	Profit	%	
	Carried Forward to Summary of Section No.	R	
	Section No. 7 PROVISIONAL SUMS		
	Bill No. 2 Provisional Sums		
	C4.7/6		

	SECTION SUMMARY				
Bill No			Page No		Amount
7/1	Budgetary Allowance		7/2		
7/2	Provisional Sums		7/6		
		Carried to Final Summary		R	
	Section No. 7	,			
	PROVISIONAL SUMS				

ITEM	DESCRIPTION	UNIT	QTY	RATE	AMOUNT
1	MV RETICULATION				
	Provide the sum of R 110 000.00 for the supply and Install 25kVA 22kV or 11kV/400V pole mounted transformer complete with structures and poles. Supply and install fox conductor ACSR incl. meter Box c/w 3-phase meter	Sum	1		
1.2	Profit	%	10		
1.3	Attendense	%	5		

ITEM	DESCRIPTION	UNIT	QTY	RATE	TOTAL
2	LV RETICULATION				
2.1	Distribution Kiosks,				
	equipment as specified				
2.1.1	Main Kiosk	No	1		
2.1.2	Plinth	No	1		
2.2	Trenching				
	Excavating, bedding, backfilling, consolidating and making good as specified,				
2.2.1	Pickable soil	m³	140,00		
2.2.2	Hard rock	m³	60,00		
2.2.3	Very hard rock	m³	-		rate only
2.2.4	Backfilling and compaction	m³	200,00		
2.3	110mm dia PVC sleeves for road crossings/cable entries into the building-rate must include for galv steel draw wires in spare sleeves and sealing of ends	m	210		
2.4	Concrete slabs for crossing of other services - rate must include installation 200mm below existing services	m	0		rate only
2.5	Cable warning tape, 300mm above cables	m	500		
2.6	Cable markers, above cables	No	10		
2.7	600/1000V PVC SWA cables, in trenches and sleeves, including labels				
	TOTAL FOR BILL - CARRIED FORWARD			•	

TOTAL FOR BILL - BROUGHT FORWARD				
7.1		95		
25mm <sup>2</sup> 4core 7.2	m	75		
16mm <sup>2</sup> 2core	m	385		
7.3		000		
10mm <sup>2</sup> 2core	m	180		
7.4				
4mm <sup>2</sup> 2core	m	170		
7.5				
600/1000V Cable terminations,				
for PVC PVC SWA PVC Cu cables, for indoor or				
.8 outdoor				
use, as required				
Gland no 5 complete with shroud	No	4		
8.1		•		
Gland no 3 complete with shroud	No	6		
8.2				
Gland no 2 complete with shroud	No	6		
.9				
Earth conductors (HDHC), including ends				
9.1		0.5		
25mm <sup>2</sup> 4core 9.2	m	95		
1.2 16mm <sup>2</sup> 2core	m	385		
9.3		000		
10mm <sup>2</sup> 2core	m	180		
9.4				
4mm <sup>2</sup> 2core	m	170		
9.5				
Testing of this section in the presence of				
10 the Employer and/or the Engineer, including		1		
all equipment, power generator, etc.	No	1		
TOTAL FOR BILL - CARRIED FORWARD TO SUMMARY			1	

ITEM	DESCRIPTION	UNIT	QUANTITY	RATE	AMOUNT
3	MEDIUM ADMINISTRATION BLOCK				
3.1					
	General trenching workfor sleeves along the routes as pegged out on site after co-ordination with other services				
	Allowance must be made for the sifting of soil when required, removal and carting away of all stones and rocks including dumping off site. Backfilling and compaction shall be carried out as specified for overall siteworks.				
3.1.1	Trenching through floor for sleeves	m³			rate only
3.1.2	Excavation and backfilling in soft soil	m³			rate only
3.1.3	Excavation and backfilling in hard rock	m³			rate only
3.2	Cable and Data Sleeves				
	Supply and installation of PVC Sleeves through floor construction to power distribution board and communication board complete with standard radius sleeve bends				
3.2.1	75mm Diameter for Data	m			rate only
3.2.2	110mm Diameter for power cable	m			rate only
	Radius bends:				
3.2.3	75mm Diameter	No			rate only
3.2.4	110mm Diameter	No			rate only
3.3	Draw Wires				
3.3.1	Supply and install a 0,6mm diameter galvanised draw wire in sleeves and conduit for data installation	m	610		
3.4	Distribution Boards				
	Supply, delivery, storage and submission of workshop drawings for the Flush mounted architrave steel type power distribution boards complete with flush trays,doors,switch gear mounting trays, copper busbars, neutral and earth bars, correctly sized interna				
3.4.1	Distribution Board (DB-ADM)	No.	1		
	TOTAL FOR BILL - CARRIED FORWARD		l		

TOTAL FO	DR BILL - BROUGHT FORWARD		1	1	
3.5	Low Voltage PVC Cables				
	Supply and installation of PVC SWA PVC cable which is quantified under LV Reticulation and Bare Copper Earth Wire in sleeves and in trenches				
3.5.1	16mm 4 core PVC SWA Cable	m			rate only
3.5.2	10mm BCEW	m			rate only
	Terminations:				
3.5.3	16mm 4 core cable	No	2		
3.5.4	10mm BCEW	No	2		
3,6	Conduit Work				
	Supply, delivery and installation of SABS approved PVC / Galvanised Conduits completed with all required conduit accessories.				
	Built or Chase into brick or concrete work:				
3.6.1	20mm PVC Conduit	m	110		
3.6.2	25mm PVC Conduit	m	200		
	In Ceiling space and Timber work or along Purlins				
3.6.3	20mm PVC Conduit	m	210		
3.6.4	25mm PVC Conduit	m	70		
3.6.5	Girder clamp for chain and wire, STRUTFAST Type AH-1420	No.			rate only
3.6.6	Conduit Boxes				
	Supply and installation of SABS approved conduit boxes, installed in the run of the conduit installation, cast into concrete and built into brickwork or flush inside false ceiling spaces, complete with all required conduit termination accessories.				
3.6.7	20mm diameter 4 way type(round box)	No	47		
3.6.8	450 x 450mm Bonding tray in roof space	No			rate only
3,7	Wall Boxes				
	Supply and installation of SABS approved galvanised pressed steel wall boxes for building flush into brickwork or cast into concrete work.				
	Flush mounted type:				
3.7.1	100 x 50 x 50mm	No	9		
3.7.2	100 x 100 x 50mm	No	17		
3.7.3	88 x 275 x 62mm One tier cluster`	No	4		
	TOTAL FOR BILL - CARRIED FORWARD		l		

TOTAL FO	DR BILL - BROUGHT FORWARD			
3.8	PVC Wiring in conduits:			
3.8.1	2.5 mm <sup>2</sup> for lights circuits	m	630	
3.8.2	4 mm <sup>2</sup> for plug sockets circuits	m	400	
	Stranded Bare Copper Earth Wire			
	Supply and installation of stranded bare copper earth wire along with PVC wiring in conduits. Tendered rates shall make provision for wastage.			
3.8.3	2.5 mm²	m	630	
3.8.3	4 mm²	m	400	
3.9	Light Switches			
	Supply and installation of SABS approved type 16A flush and surface type light switches. Final paint finishes shall be confirmed at a later stage, allowance shall however be made as specified in the general specification. All boxes for flush mounting meas			
3.9.1	16A Single Lever Light Switch	No	8	
3.9.2	2Way 16A Single Lever Light switch	No	2	
3.9.3	2 Lever 2 way	No		rate only
3.9.4	Outdoor Photocell Switch	No	1	
3.9.5	90 degree motion sensor light switch	No	2	
3.10	Socket Outlets			
	Supply and installation of SABS approved switched and unswitched type flush and surface mounted type 16A switched socket outlets suitable for mounting in flush steel wall boxes or in steel pedestal units or on surface.			
	The final colour of the paint finish shall be confirmed at a later stage, allowance shall be made as specified in the specification.			
	All flush type boxes and special pedestals measured elsewhere.			
	Flush switched sockets type:			
3.10.1	SA/Euro 16A SOCKET OUTLET @1200 A.F.F.L	No	3	
3.10.2	SA/Euro 16A SOCKET OUTLET @300 A.F.F.L	No	13	
	ONE TIER CLUSTER WALL BOX CONSISTING OF THE FOLLOWING: - 16A NORMAL SOCKET UN-SWITCHED - 16A DEDICATED SOCKET UN-SWITCHED - 5A 2 PIN SOCKET UN-SWITCHED			
3.10.3	- 2x RJ45 DATA & TELEPHONE POINTS	No	4	
	TOTAL FOR BILL - CARRIED FORWARD			

TOTAL FC	DR BILL - BROUGHT FORWARD		-		
3.11	Light Fittings				
	Suppy, delievery to site, storage and installation of the below specified light fittings complete with lamps, fixing material, mounting and tubes. Allowance must be made in the rates for all the required fixing materials and accessories.				
	Fittings to be equal and similar approved to the below quoted manufacture.				
3.11.1	1200mm 34W LED IP66 CORROSION PROOF LIGHT FITTING	No	13		
3.11.2	8 Inch 15W LED DOWNLIGHT	No	9		
3.11.3	10W LED RONDO DOWNLIGHT WITH DALI MODIFICATION	No	2		
3.11.4	15W LED ROUND BULKHEAD WITH DALI MODIFICATION	No	8		
3.12	Electrical Tests				
	Making provision for the required inspection, tests and the commissioning of the complete installation and the issuing of the required certificate.				
3.12.1	Building installation	Sum	1		
3.13	Others				
3.13.1	2 compartment power skirting installed in offices	m	8		
3.13.2	Telephone points on Powerskirting; must include draw box, blank cover plate, etc,	No	2		
	Telephone points on Powerskirting; must include draw box, blank cover plate, etc,	No			rate only
3.13.4	Provide the sum of R15000-00 for earthing and lightning protection installations by specialist	Sum	1		
3.13.5	20A 2pole Isolator, in suitable York Box, for HVAC	No	2		
3.13.6	Supply and install a 150L Solar Water Geyser	No			rate only
3.13.7	Provide the sum of R5500-00 for the supply and installation of school motorised siren c/w timer	Sum	1		
	TOTAL FOR BILL - CARRIED FORWARD TO SUMMARY	I	L	I	

ITEM	DESCRIPTION	UNIT	QUANTITY	RATE	AMOUNT
4	4 CLASSROOM BLOCK				
4.1					
	General trenching workfor sleeves along the routes as pegged out on site after co-ordination with other services				
	removal and carting away of all stones and rocks including dumping off site. Backfilling and compaction shall be carried				
4.1.1	Trenching through floor for sleeves	m³			rate only
4.1.2	Excavation and backfilling in soft soil	m³			rate only
4.1.3	Excavation and backfilling in hard rock	m³			rate only
4.2	Cable and Data Sleeves				
	Supply and installation of PVC Sleeves through floor construction to power distribution board and communication board complete with standard radius sleeve bends				
4.2.1	75mm Diameter for Data	m			rate only
4.2.2	110mm Diameter for power cable	m			rate only
	Radius bends:				
4.2.3	75mm Diameter	No			rate only
4.2.4	110mm Diameter	No			rate only
4.3	Draw Wires				
4.3.1	Supply and install a 0,6mm diameter galvanised draw wire in sleeves and conduit for data installation	m	1000		
4.4	Distribution Boards				
	Supply, delivery, storage and submission of workshop drawings for the Flush mounted architrave steel type power distribution boards complete with flush trays, doors, switch gear mounting trays, copper busbars, neutral and earth bars, correctly sized interna				
4.4.1	Distribution Board	No.	1		
	TOTAL FOR BILL - CARRIED FORWARD	1	1		

TOTAL FC	DR BILL - BROUGHT FORWARD		-		
	Low Voltage PVC Cables Supply and installation of PVC SWA PVC cable which is quantified under LV Reticulation and Bare Copper Earth Wire in sleeves and in trenches				
	Terminations:				
4.5.1	16mm 2 core cable	No	2		
4.5.2	16mm BCEW	No	2		
.,•	<b>Conduit Work</b> Supply, delivery and installation of SABS approved PVC / Galvanised Conduits completed with all required conduit accessories.				
	Built or Chase into brick or concrete work:				
4.6.1	20mm PVC Conduit	m	120		
4.6.2	25mm PVC Conduit	m	440		
	In Ceiling space and Timber work or along Purlins				
4.6.3	20mm PVC Conduit	m	400		
4.6.4	25mm PVC Conduit	m	40		
	Girder clamp for chain and wire, STRUTFAST Type AH-1420	No.			rate only
4.6.5	Conduit Boxes				
	Supply and installation of SABS approved conduit boxes, installed in the run of the conduit installation, cast into concrete and built into brickwork or flush inside false ceiling spaces, complete with all required conduit termination accessories.				
4.6.6	20mm diameter 4 way type(round box)	No	50		
4.6.7	450 x 450mm Bonding tray in roof space	No			rate only
4,7	Wall Boxes				
	Supply and installation of SABS approved galvanised pressed steel wall boxes for building flush into brickwork or cast into concrete work.				
	Flush mounted type:				
4.7.1	100 x 50 x 50mm	No	8		
4.7.2	100 x 100 x 50mm	No	12		
4.7.3	88 x 275 x 62mm one tier cluster	No	4		
	TOTAL FOR BILL - CARRIED FORWARD				

TOTAL FC	DR BILL - BROUGHT FORWARD				
	PVC Wiring in conduits: 2.5 mm <sup>2</sup> for lights circuits	m	800		
4.8.2	4 mm <sup>2</sup> for plug sockets circuits	m	470		
	Stranded Bare Copper Earth Wire				
	Supply and installation of stranded bare copper earth wire along with PVC wiring in conduits. Tendered rates shall make provision for wastage.				
4.8.3	2.5 mm <sup>2</sup>	m	800		
4.8.4	4 mm²	m	470		
4.9	Light Switches				
	Supply and installation of SABS approved type 16A flush and surface type light switches. Final paint finishes shall be confirmed at a later stage, allowance shall however be made as specified in the general specification. All boxes for flush mounting meas				
4,9,1	16A Single Lever Light Switch	No	4		
4,9,2	2Way 16A Single Lever Light switch	No	0		rate only
4,9,3	2 Lever 2 way	No			rate only
4,9,4	Outdoor Photocell Switch	No	1		
4.10	Socket Outlets				
	Supply and installation of SABS approved switched and unswitched type flush and surface mounted type 16A switched socket outlets suitable for mounting in flush steel wall boxes or in steel pedestal units or on surface. The final colour of the paint finish shall be confirmed at a later stage, allowance shall be made as specified in the specification.				
	All flush type boxes and special pedestals measured elsewhere.				
	Flush switched sockets type:				
4.10.1	SA/Euro 16A Socket Outlet @300 A.F.F.L	No	12		
4.10.2	ONE TIER CLUSTER WALL BOX CONSISTING OF THE FOLLOWING: - 16A NORMAL SOCKET UN-SWITCHED - 16A DEDICATED SOCKET UN-SWITCHED - 5A 2 PIN SOCKET UN-SWITCHED - 2x RJ45 DATA & TELEPHONE POINTS	No	4		
	TOTAL FOR BILL - CARRIED FORWARD	<u> </u>	[		
				Į	I

TOTAL FOR BILL - BROUGHT FORWARD						
4.11	Light Fittings					
	Suppy, delievery to site, storage and installation of the below specified light fittings complete with lamps, fixing material, mounting and tubes. Allowance must be made in the rates for all the required fixing materials and accessories.					
	Fittings to be equal and similar approved to the below quoted manufacture.					
4.11.1	1200mm 34W LED IP66 CORROSION PROOF LIGHT FITTING	No	20			
4.11.4	15W LED ROUND BULKHEAD WITH DALI MODIFICATION	No	10			
4.12	Electrical Tests					
	Making provision for the required inspection, tests and the commissioning of the complete installation and the issuing of the required certificate.					
4.12.1	Building installation	Sum	1			
4.13	Others					
4.13.1	Provide the sum of R10000-00 for earthing and lightning protection installations by specialist	Sum	1			
	TOTAL FOR BILL - CARRIED FORWARD TO SUMMARY					

ITEM	DESCRIPTION	UNIT	QUANTITY	RATE	AMOUNT
5	GRADE R BLOCK (2 CLASSROOM)				
5.1					
	General trenching workfor sleeves along the routes as pegged out on site after co-ordination with other services				
	removal and carting away of all stones and rocks including dumping off site. Backfilling and compaction shall be carried				
5.1.1	Trenching through floor for sleeves	m³			rate only
5.1.2	Excavation and backfilling in soft soil	m³			rate only
5.1.3	Excavation and backfilling in hard rock	m³			rate only
5.2	Cable and Data Sleeves				
	Supply and installation of PVC Sleeves through floor construction to power distribution board and communication board complete with standard radius sleeve bends				
5.2.1	75mm Diameter for Data	m			rate only
5.2.2	110mm Diameter for power cable	m			rate only
	Radius bends:				
5.2.3	75mm Diameter	No			rate only
5.2.4	110mm Diameter	No			rate only
5.3	Draw Wires				
5.3.1	Supply and install a 0,6mm diameter galvanised draw wire in sleeves and conduit for data installation	m	790		
5.4	Distribution Boards				
	Supply, delivery, storage and submission of workshop drawings for the Flush mounted architrave steel type power distribution boards complete with flush trays,doors,switch gear mounting trays, copper busbars, neutral and earth bars, correctly sized interna				
5.4.1	Distribution Board	No.	1		
	TOTAL FOR BILL - CARRIED FORWARD	1		1	

TOTAL FC	DR BILL - BROUGHT FORWARD		-	
	Low Voltage PVC Cables Supply and installation of PVC SWA PVC cable which is quantified under LV Reticulation and Bare Copper Earth Wire in sleeves and in trenches			
	Terminations:			
5.5.3	10mm 2 core cable	No	2	
5.5.4	10mm BCEW	No	2	
5,6	<b>Conduit Work</b> Supply, delivery and installation of SABS approved PVC / Galvanised Conduits completed with all required conduit accessories.			
	Built or Chase into brick or concrete work:			
5.6.1	20mm PVC Conduit	m	80	
5.6.2	25mm PVC Conduit	m	180	
	In Ceiling space and Timber work or along Purlins			
5.6.3	20mm PVC Conduit	m	450	
5.6.4	25mm PVC Conduit	m	80	
5.6.5	Girder clamp for chain and wire, STRUTFAST Type AH-1420	No.		
5.6.6	Conduit Boxes			
	Supply and installation of SABS approved conduit boxes, installed in the run of the conduit installation, cast into concrete and built into brickwork or flush inside false ceiling spaces, complete with all required conduit termination accessories.			
5.6.7	20mm diameter 4 way type(round box)	No	30	
5.6.8	450 x 450mm Bonding tray in roof space	No		rate only
•,.	Wall Boxes Supply and installation of SABS approved galvanised pressed steel wall boxes for building flush into brickwork or cast into concrete work. Flush mounted type:			
5.7.1	100 x 50 x 50mm	No	8	
5.7.2	100 x 100 x 50mm	No	10	
5.7.3	88 x 275 x 62mm one tier cluster	No	2	
	TOTAL FOR BILL - CARRIED FORWARD			

	R BILL - BROUGHT FORWARD			
	VC Wiring in conduits: .5 mm² for lights circuits	m	350	
5.8.2 4	mm <sup>2</sup> for plug sockets circuits	m	250	
St	tranded Bare Copper Earth Wire			
a	upply and installation of stranded bare copper earth wire along with PVC wiring in conduits. Tendered rates shall make provision for wastage.			
5.8.3 2.	.5 mm²	m	350	
5.8.4 4	mm²	m	250	
5.9 Li	ight Switches			
su Ci	upply and installation of SABS approved type 16A flush and urface type light switches. Final paint finishes shall be confirmed at a later stage, allowance shall however be made is specified in the general specification. All boxes for flush nounting meas			
5.9.1 10	6A Single Lever Light Switch	No	7	
5.9.2 2	Way 16A Single Lever Light switch	No	2	
5.9.3 2	Lever 2 way	No		rate only
5.9.4 C	Dutdoor Photocell Switch	No	1	
5.10 Se	ocket Outlets			
U SV D Tř	upply and installation of SABS approved switched and inswitched type flush and surface mounted type 16A witched socket outlets suitable for mounting in flush steel wall boxes or in steel pedestal units or on surface. he final colour of the paint finish shall be confirmed at a later tage, allowance shall be made as specified in the pecification.			
	NI flush type boxes and special pedestals measured elsewhere.			
FI	lush switched sockets type:			
5.10.1 SA	A/Euro 16A Socket Outlet @300 A.F.F.L	No	6	
- - 	DNE TIER CLUSTER WALL BOX CONSISTING OF THE FOLLOWING: 16A NORMAL SOCKET UN-SWITCHED 16A DEDICATED SOCKET UN-SWITCHED 5A 2 PIN SOCKET UN-SWITCHED 2x RJ45 DATA & TELEPHONE POINTS	No	2	

TOTAL FC	DR BILL - BROUGHT FORWARD				
5.11	Light Fittings				
	Suppy, delievery to site, storage and installation of the below specified light fittings complete with lamps, fixing material, mounting and tubes. Allowance must be made in the rates for all the required fixing materials and accessories.				
	Fittings to be equal and similar approved to the below quoted manufacture.				
5.11.1	1200mm 34W LED IP66 CORROSION PROOF LIGHT FITTING	No	12		
5.11.2	15W LED ROUND BULKHEAD WITH DALI MODIFICATION	No	8		
5.11.3	10W LED RONDO DOWNLIGHT WITH DALI MODIFICATION	No	12		
5.11.4	Type B1: Wall mounted bulkhead 2x 18W CFL	No			rate only
5.12	Electrical Tests				
	Making provision for the required inspection, tests and the commissioning of the complete installation and the issuing of the required certificate.				
5.12.1	Building installation	Sum	1		
5.13	Others				
5.13.1	Provide the sum of R7000-00 for earthing and lightning protection installations by specialist	Sum	1	7 000,00	7 000,00
5.13.2	20A 2pole Isolator, in suitable York Box, for HVAC	No	2		
	TOTAL FOR BILL - CARRIED FORWARD TO SUMMARY	l			

ITEM	DESCRIPTION	UNIT	QUANTITY	RATE	AMOUNT
6 6.1	<u>6 CLASSROOM BLOCK</u>				
	General trenching workfor sleeves along the routes as pegged out on site after co-ordination with other services				
	removal and carting away of all stones and rocks including dumping off site. Backfilling and compaction shall be carried				
6.1.1	Trenching through floor for sleeves	m³			rate only
6.1.2	Excavation and backfilling in soft soil	m³			rate only
6.1.3	Excavation and backfilling in hard rock	m³			rate only
6.2	Cable and Data Sleeves				
	Supply and installation of PVC Sleeves through floor construction to power distribution board and communication board complete with standard radius sleeve bends				
6.2.1	75mm Diameter for Data	m			rate only
6.2.2	110mm Diameter for power cable	m			rate only
	Radius bends:				
6.2.3	75mm Diameter	No			rate only
6.2.4	110mm Diameter	No			rate only
6.3	Draw Wires				
6.3.1	Supply and install a 0,6mm diameter galvanised draw wire in sleeves and conduit for data installation	m	1120		
6.4	Distribution Boards				
	Supply, delivery, storage and submission of workshop drawings for the Flush mounted architrave steel type power distribution boards complete with flush trays, doors, switch gear mounting trays, copper busbars, neutral and earth bars, correctly sized interna				
6.4.1	Distribution Board	No.	1		
	TOTAL FOR BILL - CARRIED FORWARD	I			

TOTAL FO	DR BILL - BROUGHT FORWARD			
6.5	Low Voltage PVC Cables Supply and installation of PVC SWA PVC cable which is quantified under LV Reticulation and Bare Copper Earth Wire in sleeves and in trenches			
6.5.1	10mm 4 core PVC SWA Cable	m		rate only
6.5.2	10mm BCEW	m		rate only
	Terminations:			
6.5.3	10mm 4 core cable	No	2	
6.5.4	10mm BCEW	No	2	
6,6	Conduit Work			
	Supply, delivery and installation of SABS approved PVC / Galvanised Conduits completed with all required conduit accessories.			
	Built or Chase into brick or concrete work:			
6.6.1	20mm PVC Conduit	m	100	
6.6.2	25mm PVC Conduit	m	100	
6.6.3	In Ceiling space and Timber work or along Purlins 20mm PVC Conduit	m	500	
6.6.4	25mm PVC Conduit	m	400	
6.6.5	Girder clamp for chain and wire, STRUTFAST Type AH-1420	No.		rate only
6.6.6	Conduit Boxes			
	Supply and installation of SABS approved conduit boxes, installed in the run of the conduit installation, cast into concrete and built into brickwork or flush inside false ceiling spaces, complete with all required conduit termination accessories.			
6.6.7	20mm diameter 4 way type(round box)	No	60	
6.6.8	450 x 450mm Bonding tray in roof space	No		rate only
6,7	Wall Boxes			
	Supply and installation of SABS approved galvanised pressed steel wall boxes for building flush into brickwork or cast into concrete work.			
	Flush mounted type:			
6.7.1	100 x 50 x 50mm	No	6	
6.7.2	100 x 100 x 50mm	No	12	
6.7.3	88 x 275 x 62mm One tier cluster`	No	6	
	TOTAL FOR BILL - CARRIED FORWARD			

TOTAL FC	DR BILL - BROUGHT FORWARD			
/ 0	PVC Wing in conduite:			
6.8	PVC Wiring in conduits:			
6.8.1	2.5 mm <sup>2</sup> for lights circuits	m	650	
6.8.2	4 mm <sup>2</sup> for plug sockets circuits	m	550	
	Stranded Bare Copper Earth Wire			
	Supply and installation of stranded bare copper earth wire along with PVC wiring in conduits. Tendered rates shall make provision for wastage.			
6.8.3	2.5 mm²	m	650	
6.8.4	4 mm²	m	550	
6.9	Light Switches			
	Supply and installation of SABS approved type 16A flush and surface type light switches. Final paint finishes shall be confirmed at a later stage, allowance shall however be made as specified in the general specification. All boxes for flush mounting meas			
6.9.1	16A Single Lever Light Switch	No	6	
6.9.2	Outdoor Photocell Switch	No	1	
6.10	Socket Outlets			
	Supply and installation of SABS approved switched and unswitched type flush and surface mounted type 16A switched socket outlets suitable for mounting in flush steel wall boxes or in steel pedestal units or on surface.			
	The final colour of the paint finish shall be confirmed at a later stage, allowance shall be made as specified in the specification.			
	All flush type boxes and special pedestals measured elsewhere.			
	Flush switched sockets type:			
6.10.1	SA/Euro 16A Socket Outlet @300 A.F.F.L	No	12	
	ONE TIER CLUSTER WALL BOX CONSISTING OF THE FOLLOWING: - 16A NORMAL SOCKET UN-SWITCHED - 16A DEDICATED SOCKET UN-SWITCHED - 5A 2 PIN SOCKET UN-SWITCHED			
6.10.2	- 2x RJ45 DATA & TELEPHONE POINTS	No	6	
	TOTAL FOR BILL - CARRIED FORWARD		l	

TOTAL FC	DR BILL - BROUGHT FORWARD				
6.11	Light Fittings				
	Suppy, delievery to site, storage and installation of the below specified light fittings complete with lamps, fixing material, mounting and tubes. Allowance must be made in the rates for all the required fixing materials and accessories.				
	Fittings to be equal and similar approved to the below quoted manufacture.				
6.11.1	1200mm 34W LED IP66 CORROSION PROOF LIGHT FITTING	No	24		
6.11.2	15W LED ROUND BULKHEAD WITH DALI MODIFICATION	No	10		
6.12	Electrical Tests				
	Making provision for the required inspection, tests and the commissioning of the complete installation and the issuing of the required certificate.				
6.12.1	Building installation	Sum	1		
6.13	Others				
	Provide the sum of R10000-00 for earthing and lightning protection installations by specialist	Sum	1	10 000,00	10 000,00
	TOTAL FOR BILL - CARRIED FORWARD TO SUMMARY	I	ı	I	R 10 000,00

ITEM	DESCRIPTION	UNIT	QUANTITY	RATE	AMOUNT
7	ABLUTION BLOCK (4 SEATER)				
7.1					
	General trenching workfor sleeves along the routes as pegged out on site after co-ordination with other services				
	removal and carting away of all stones and rocks including dumping off site. Backfilling and compaction shall be carried				
7.1.1	Trenching through floor for sleeves	m³			rate only
7.1.2	Excavation and backfilling in soft soil	m³			rate only
7.1.3	Excavation and backfilling in hard rock	m³			rate only
7.2	Cable and Data Sleeves				
	Supply and installation of PVC Sleeves through floor construction to power distribution board and communication board complete with standard radius sleeve bends				
7.2.1	75mm Diameter for Data	m			rate only
7.2.2	113mm Diameter for power cable	m			rate only
	Radius bends:				
7.2.3	75mm Diameter	No			rate only
7.2.4	113mm Diameter	No			rate only
7.3	Draw Wires				
7.3.1	Supply and install a 0,6mm diameter galvanised draw wire in sleeves and conduit for data installation	m	50		
7.4	Distribution Boards				
	Supply, delivery, storage and submission of workshop drawings for the Flush mounted architrave steel type power distribution boards complete with flush trays,doors,switch gear mounting trays, copper busbars, neutral and earth bars, correctly sized interna				
7.4.1	Distribution Board (DB-ADM)	No.	1		
	TOTAL FOR BILL - CARRIED FORWARD			<u> </u>	

TOTAL FO	DR BILL - BROUGHT FORWARD			
7.5	Low Voltage PVC Cables Supply and installation of PVC SWA PVC cable which is quantified under LV Reticulation and Bare Copper Earth Wire in sleeves and in trenches			
7.5.1	4mm 2 core PVC SWA Cable	m		rate only
7.5.2	4mm BCEW	m		rate only
	Terminations:			
7.5.3	4mm 2core cable	No	2	
7.5.4	4mm BCEW	No	2	
7,6	Conduit Work			
	Supply, delivery and installation of SABS approved PVC / Galvanised Conduits completed with all required conduit accessories.			
	Built or Chase into brick or concrete work:			
7.6.1	20mm PVC Conduit	m		rate only
7.6.2	25mm PVC Conduit	m	15	
	In Ceiling space and Timber work or along Purlins			
7.6.3	20mm PVC Conduit	m	10	
7.6.4	25mm PVC Conduit	m		rate only
7.6.5	Girder clamp for chain and wire, STRUTFAST Type AH-11320	No.		rate only
	Conduit Boxes			
	Supply and installation of SABS approved conduit boxes, installed in the run of the conduit installation, cast into concrete and built into brickwork or flush inside false ceiling spaces, complete with all required conduit termination accessories.			
7.6.6	20mm diameter 13 way type(round box)	No	7	
7.6.7	1350 x 1350mm Bonding tray in roof space	No		rate only
7,7	Wall Boxes			
	Supply and installation of SABS approved galvanised pressed steel wall boxes for building flush into brickwork or cast into concrete work.			
	Flush mounted type:			
7.7.1	100 x 50 x 50mm	No	2	
7.7.2	100 x 100 x 50mm	No	2	
	TOTAL FOR BILL - CARRIED FORWARD			

TOTAL FC	DR BILL - BROUGHT FORWARD			•	
7.8	PVC Wiring in conduits:				
7.8.1	2.5 mm <sup>2</sup> for lights circuits	m	20		
7.8.2	4 mm <sup>2</sup> for plug sockets circuits	m			rate only
	Stranded Bare Copper Earth Wire				
	Supply and installation of stranded bare copper earth wire along with PVC wiring in conduits. Tendered rates shall make provision for wastage.				
7.8.3	2.5 mm²	m	20		
7.8.4	4 mm²	m			rate only
7.9	Light Switches				
	Supply and installation of SABS approved type 16A flush and surface type light switches. Final paint finishes shall be confirmed at a later stage, allowance shall however be made as specified in the general specification. All boxes for flush mounting meas				
7.9.1	1 Lever 1 way	No	2		
7.9.2	1 Lever 2 way	No			rate only
7.9.3	2 Lever 2 way	No			rate only
7.9.4	Outdoor Photocell Switch	No	1		
7.10	Socket Outlets				
	Supply and installation of SABS approved switched and unswitched type flush and surface mounted type 16A switched socket outlets suitable for mounting in flush steel wall boxes or in steel pedestal units or on surface.				
	The final colour of the paint finish shall be confirmed at a later stage, allowance shall be made as specified in the specification.				
	All flush type boxes and special pedestals measured elsewhere.				
	Flush switched sockets type:				
7.10.1	SA/Euro 16A Socket Outlet @300 A.F.F.L	No			rate only
	TOTAL FOR BILL - CARRIED FORWARD				

7.11.2       13W LED RONDO DOWNLIGHT WITH DALI MODIFICATION       N         7.11.3       10W LED RONDO DOWNLIGHT WITH DALI MODIFICATION       N         7.11.4       Type D1: 17 W Ceiling mounted downlighter       N         7.11.4       Type B1: Wall mounted bulkhead 2x 17W CFL       N         7.12       Electrical Tests       Making provision for the required inspection, tests and the commissioning of the complete installation and the issuing of the required certificate.	No No	4		
specified light fiftings complete with lamps, fixing material, mounting and tubes. Allowance must be made in the rates for all the required fixing materials and accessories.         Fittings to be equal and similar approved to the below quoted manufacture.         7.11.1       1200mm 313W LED IP66 CORROSION PROOF LIGHT FITTING         7.11.2       13W LED RONDO DOWNLIGHT WITH DALI MODIFICATION         7.11.3       10W LED RONDO DOWNLIGHT WITH DALI MODIFICATION         7.11.4       Type D1: 17 W Ceiling mounted downlighter         Type B1: Wall mounted bulkhead 2x 17W CFL         Making provision for the required inspection, tests and the commissioning of the complete installation and the issuing of the required certificate.         7.12.1       Building installation	No	4		
manufacture.7.11.11200mm 313W LED IP66 CORROSION PROOF LIGHT FITTING7.11.213W LED RONDO DOWNLIGHT WITH DALI MODIFICATION7.11.310W LED RONDO DOWNLIGHT WITH DALI MODIFICATION7.11.4Type D1: 17 W Ceiling mounted downlighter7.11.4Type B1: Wall mounted bulkhead 2x 17W CFL7.12Electrical TestsMaking provision for the required inspection, tests and the commissioning of the complete installation and the issuing of the required certificate.7.12.1Building installation	No	4		
7.11.2       13W LED RONDO DOWNLIGHT WITH DALI MODIFICATION       N         7.11.3       10W LED RONDO DOWNLIGHT WITH DALI MODIFICATION       N         7.11.4       Type D1: 17 W Ceiling mounted downlighter       N         7.11.4       Type B1: Wall mounted bulkhead 2x 17W CFL       N         7.12       Electrical Tests       N         Making provision for the required inspection, tests and the commissioning of the complete installation and the issuing of the required certificate.       Su         7.12.1       Building installation       Su	No	4		
<ul> <li>7.11.3 10W LED RONDO DOWNLIGHT WITH DALI MODIFICATION</li> <li>7.11.4 Type D1: 17 W Ceiling mounted downlighter</li> <li>Type B1: Wall mounted bulkhead 2x 17W CFL</li> <li>7.12 Electrical Tests</li> <li>Making provision for the required inspection, tests and the commissioning of the complete installation and the issuing of the required certificate.</li> <li>7.12.1 Building installation</li> </ul>		4		
7.11.4       Type D1: 17 W Ceiling mounted downlighter       N         Type B1: Wall mounted bulkhead 2x 17W CFL       N         7.12       Electrical Tests         Making provision for the required inspection, tests and the commissioning of the complete installation and the issuing of the required certificate.         7.12.1       Building installation				
Type B1: Wall mounted bulkhead 2x 17W CFL       N         7.12       Electrical Tests         Making provision for the required inspection, tests and the commissioning of the complete installation and the issuing of the required certificate.         7.12.1       Building installation	No	4		
<ul> <li>7.12 Electrical Tests</li> <li>Making provision for the required inspection, tests and the commissioning of the complete installation and the issuing of the required certificate.</li> <li>7.12.1 Building installation</li> </ul>	No			rate only
Making provision for the required inspection, tests and the commissioning of the complete installation and the issuing of the required certificate. 7.12.1 Building installation Su	No			rate only
commissioning of the complete installation and the issuing of the required certificate. 7.12.1 Building installation				
7.13 Others	Sum	1		
7.13.1 2 compartment power skirting installed in offices	m			rate only
Provide the sum of R2500-00 for earthing and lightning 7.13.2 protection installations by specialist		1	2 500,00	2 500,00
TOTAL FOR BILL - CARRIED FORWARD TO SUMMARY	Sum			

ITEM	DESCRIPTION	UNIT	QUANTITY	RATE	AMOUNT
8	Area Lighting				
8.1	Supply and installation of SABS approved light fittings as per the specification, complete with lamps, mounted as described including accessories necessary to complete the mounting as specified and are measured separately				
8.1.1	3,5m Steel Pole with brackets and foundation bolts including Delivery to Site and offloading	Sum	4		
8.1.2	54W LED Post Top 4000K as described including accessories	no.	4		
8.1.3	22W LED Vapour Proof Light Fitting IP65	No	6		
8.2	Cabling				
	PVC Wiring :				
8.2.1	4mm² x 2core copper cable	m	300		
8.2.2	4mm² bare copper earth wire (BCEW)	m	300		
8.3	TESTING AND COMISSIONING				
8.3.1	Testing and comissioning of the entire medium and low voltage network and area lighting including the provision of all test equipment required and issuing of a certificate of compliance for the installation.	Sum	1		
	1	I	CARRIEI	D TO SUMMARY	

ITEM	DESCRIPTION	UNIT	QTY	RATE	AMOUNT					
9	PROVISIONAL AMOUNTS : ICT									
9.1	Provide the sum of R 86 956.50 for the instalation of Information and Communication Technologies by specialist service provider in consultation with the Engineer/Consultant	Sum	1	R 86 956,50	R 86 956,50					
9.2	Profit	%	10	R 8 695,65	R 8 695,65					
9.3	Attendense	%	5	R 8 688,00	R 8 688,00					
TOTAL FOR BILL - CARRIED FORWARD TO SUMMARY										

	PHAPHAMANI PRIMARY SCHOOL SUMMARY: ELECTRICAL WORKS											
Section	DESCRIPTION	QTY	AMOUNT	TOTAL								
1 2 3 4 5 6 7 8 9	MV Reticulation LV Reticulation Administration Four classroom blocks 2 Classroom Grade R Six Classrom Blocks 4 Seater Ablution Area Lighting Provitional Sum: ICT	SUM Lot 1 1 1 6 SUM SUM										
	SUB TOTAL 1											
	SUB TOTAL 1 TOTAL BID PRICE VAT INCL											

3         1         70         Extra control of a particle for marked on the local particle by the Association of South Alfrein Quality Surveyors shall apply.         14           3         1         70         Networks for an end of a particle for marked on marked on the local particle by the Association of South Alfrein Quality Surveyors shall apply.         14         14           3         1         70         Networks for marked on marked on the local particle by the South Alfrein Quality Surveyors shall apply.         144           3         1         70         Networks for marked on marked on marked on the local particle by the South Alfrein Quality Surveyors the lange the Channel of the formation of the one channel of the formation of the one channel of the Chan	SEC	BILL	PG	ITEM	DESCRIPTION	UNIT	QTY	RATE	AMOUNT
3     1     70     Public EARTINGORKS     Help       3     1     70     Public EARTINGORKS     Help       3     1     70     Public EARTINGORKS     Help       3     1     70     Bandbeer Formalise for Trading 2008 as publicand by the Association of South African Quantity Surveyers shall apply.     Help       3     1     70     Bandbeer Formalise for Trading 2008 as publicand by the Association of South African Quantity Surveyers abell apply.     Help       3     1     70     Bandbeer Formalise for Trading 2008 as publicand by the Association of the Information of the Informatio Information of the Information of the Information of the Inform	3	1							-
3       1       70       Node: Preambles for Tackes 2008 as published by the Association of Sourt Artican Quanty Surveyors shall apply.         3       1       70       SUPPLEMENTIARY PREABLES.       H4         3       1       70       Image, materials or methods.       H4         3       1       70       Encounters.       H4       H4         3       1       70       Stringer Activity stri									
3       1       70       Node: Preambles for Tackes 2008 as published by the Association of Sourt Artican Quanty Surveyors shall apply.         3       1       70       SUPPLEMENTIARY PREABLES.       H4         3       1       70       Image, materials or methods.       H4         3       1       70       Encounters.       H4       H4         3       1       70       Stringer Activity stri	3	1	70		Preambles	H4			
Association of South African Quartity Surveyors shall apply.H43170SupPLEMENTERY PREAMELES.H43170Berna, materials or methods, to be used specified by trade names or another approved - on the condition methods abaliation materials or methods in the accuration methods abaliation materials or methods and in the accuration methods abaliation materials or methods in the accuration methods abaliation materials or methods in the accuration of the accuration will be entertained unrease the profect induces 2008H43170No datified for for de accuration will be entertained unrease the profect induces 2008H43170No datified for mode accuration will be entertained unrease the profect induces 2008H43170No datified for mode accuration will be entertained unrease the profect induces 2008H43170Status over all accurations for carding avery.H33170Status over all accurations for carding avery.H33170Status over all accuration or stock place in sile to a entourback method in the dation of accurationH33170Status over all accurationH3H33170Status over all accurationH3		1							
3170Image: Interface methods is an exploriable to be associated by made interface methods for interface or only an infinite or methods and apply required. The use of inde marked for its endition of the quanty required. The use of inde marked for its endition of the interface or only and infinite or interface or only and infinite prior approved is obtained from the architect.14141431702Extension of its infinite or interface or only and infinite prior approved is obtained from the architect.1414317002Extension of its infinite or	3		70						
S170Image: set of the s									
3.1.7.01.Rest, materials or methods to be used specified by trade numbers or calaboge numbers are only an indication of the operity requires. The used that make to iteration and the condition that prior approval is obtained from the orbitality methods to the used specified by trade operity requires its obtained from the architect.1141143.1.7.02.Executions.1141143.1.7.02.Executions of the operity of the ope	3	1	70		SUPPLEMENTARY PREAMBLES	H4			
3       1       70       Image: Contraction practice and the information of the quality required. The use of other approval - on the condition in the prior operation is the prior operation is obtained from the architect.       H4         3       1       70       Image: Contraction has informed with the meritained unless the contraction has informed with the duarty Surveyor thereof prior to backfind from the architect.       H4         3       1       70       Image: Contraction has informed with the duarty Surveyor thereof prior to backfind from the architect.       H4         3       1       70       Image: Contraction has informed with the duarty Surveyor thereof prior to backfind from the architect.       H4         3       1       70       Image: Contraction has informed with the duarty Surveyor thereof prior to backfind from the architect.       H4         3       1       70       Image: Contraction has informed with the duarty Surveyor thereof prior to backfind in the Model Preambles for Tractes 208.       H4         3       1       70       Image: Contraction for carting away.       H3         3       1       70       Image: Contraction for carting away.       H3         3       1       70       Image: Contraction for carting away.       H3         3       1       70       Image: Contraction for carting away.       H3         3       1       70 <td>3</td> <td>1</td> <td>70</td> <td></td> <td>Items, materials or methods</td> <td>H4</td> <td></td> <td></td> <td></td>	3	1	70		Items, materials or methods	H4			
3170No claim for rock excavation will be entertained unless the contractor has timeously notified the Quantity Surveyor thereof prior to baddiling. Soft rock and 'Hard rock' shall be as defined in the Model14431700SITE CLEARANCE.14231702SITE CLEARANCE.14231702SITE CLEARANCE.14231702Site or an envolving nubbes, debris, vegetation, hedges, and maximum dim, bub, etc14331702Extra over all excavations for caring away.14331703Surplue material from exclusions for caring away.14331704Extra over all excavations or caring away.14331704Extra over all excavation are stock glies on site to a entractormkm6.45131704Extra over all excavation1333.22631704Extra over all excavation1343.22631705Intermediate for excavation1333.0631706Hard rock excavation16131707Extra over all excavation133.0631707Extra over all excavation133.031707Restricted Excavation133.131707Restricted Excavation133.2263 </td <td>3</td> <td>1</td> <td>70</td> <td></td> <td>names or catalogue numbers are only an indication of the quality required. The use of trade names for items, materials or methods shall also mean - or other approved - on the condition</td> <td></td> <td></td> <td></td> <td></td>	3	1	70		names or catalogue numbers are only an indication of the quality required. The use of trade names for items, materials or methods shall also mean - or other approved - on the condition				
Image: Section of the section of the contractor has three disposed in the ModelImage: Section of the additing Section of the addition of the ModelImage: Section of the addition Here Here31702Negling up and removing tubbleh, dabits, vegetation, hedges, shrubs and trees not exceeding 200mm gith, bush, etcH331702Negling up and trees not exceeding 200mm gith, bush, etcH331702Striptic material from excavations or stock plies on site to a dumping site to be located by the ContractorH331703Surplus materials and use for excavationH3H331704Extra-over for excavationH3322631705Intermediate for excavationm380831705Intermediate for excavationm380831705Restricted Excavationm380831707Restricted Excavationm330831708Restricted Excavationm332631707Restricted Excavationm332631707Restricted Excavationm332631708Isform the commercial secore or bororophil for Selected Javees	3	1	70		Excavations	H4			
Image: Section of the sectin of the section of the section of the	3	1	70		contractor has timeously notified the Quantity Surveyor thereof prior to backfilling				
3170X1STE CLEARANCE.H231702Digging up and removing nubbish, debris, vegetation, hedges, shrubs and trees not exceeding 200mm girth, bush, etcm232 25631703Extra over all excavations for carting away.H331703Surplus material from excavations or stock piles on site to a dumping site to be located by the Contractor.H231703EARTHWORKS.H231704ExcavationH331704ExcavationH331705Intermediate for excavationm331705Intermediate for excavationm331706Hard tock excavationm380631706Hard tock excavationm316131707Excavate for restricted pipe trenches in all A2.4 materials and use for desposem3031707Excavate for restricted pipe trenches in all A2.4 materials and use for backfill or disposem3031708Iomrwhile ASHTO maximum density.m33.22631708Iomrwhile ASHTO maximum density.m3031708Iomrwhile ASHTO maximum density.m33.22631718Iomrwhile ASHTO maximum density.m33.2263									
31702Digging up and trees not exceeding 200mm girth, bush, etcm232 25631702Extra over all excevations for carting away.H3A31703Surplus material from excavations or stock piles on site to a durping site to be located by the ContractorH231703EARTHWORKS.H231704EARTHWORKS.H331704Excavation.H331704Excavation.H331704Excavation.H331706EARTHWORKS.31706EARTHWORKS.31706Excavation.31706Excavation.31706Excavation.31706Excavation.31706Hard rock excavation31706Hard rock excavation31706Restricted Excavation31707Excavate for restricted pipe trenches in all A.2.4 materials and use for backfill or dispose31707Excavate for restricted pipe trenches in all A.2.4 materials and use for backfill or dispose31707Excavate for restricted pipe trenches in all A.2.4 materials and use for backfill or dispose31707Excavate for pr	3	1	70		WORK GROUP 102	H4			
3170Extra over all excavations for carting away.H331703Surplus material from excavations or stock piles on site to a dupping site to be located by the Contractorm.km6 45131703Surplus material from excavations or stock piles on site to a dupping site to be located by the ContractorH231704EARTHWORKSH231704Excavate in all materials and use for embankment or fill or dispose, as orderedm33 22631705Intermediate for excavationm380631706Hard rock excavationm380631706Hard rock excavationm3031707Excavate in restricted pipe trenches in all A.2.4 materials and use for restricted piposeH3031708Inoport 65 or better material from the commacted to 55% of modified AASHTO maximum density.m33 22631718150mm thickm33 22631718150mm thickm33 22631718150mm thickm33 22631719Overhaulmaterial from the commacted to 55% of modified AASHTO maximum density.m33 22631718150mm thickm33 22631719OverhaulmAterial from the commacted	3	1	70		SITE CLEARANCE	H2			
31703Surplus material from excavations or stock piles on site to a dumping site to be located by the Contractorm.km6 4513170AEARTHWORKSH23170AExcavate in all materials and use for embankment or fill or dispose, as orderedm33 2263170AExtra-over forH330631705Intermediate for excavationm380631705Intermediate for excavationm300631707077Extra-over forH331707077Extra-over forH331707077Extra-over forH331707077Extra-over forH331707077Extra-over forH331707077Excavate for restricted pipe trenches in all A2.4 materials and use for backfill or disposeM30031707183Import G5 or better material from the Commercial source or borrowpit for Selected lavers compacted to 95% of modified AASHTO maximum density.M33.226317184150rm thickm33.226317184150rm thickm33.226317184150rm thickM33.226317184150rm thickM3 <th< td=""><td>3</td><td>1</td><td>70</td><td>2</td><td></td><td>m2</td><td>32 256</td><td></td><td></td></th<>	3	1	70	2		m2	32 256		
3170Left EARTHWORKSH23170EARTHWORKSH33170Bulk excavation.H331704Excavate in all materials and use for embankment or fill or dispose, as orderedm33 22631705Intermediate for excavationm380631705Intermediate for excavationm380631706Hard rock excavationm390631707Excavate for restricted pipe trenches in all A.2.4 materials and use for boot compactedm30031707Excavate for restricted pipe trenches in all A.2.4 materials and use for boot compactedm3031707Excavate for restricted pipe trenches in all A.2.4 materials and use for boot compactedm3031718150mm thickm33.22631718150mm thickm33.22631719Overhaulcompacted lavers compacted to 55% of modified AASHTO maximum density.m33.22631719Overhaulm33.22631719LOFFELSTEIN RETAINING WALLS.H2	3	1	70		Extra over all excavations for carting away	H3			
3170MBulk excavation.H3A31704Excavate in all materials and use for embankment or fill or dispose, as orderedm33.22631706Extra-over for.H3M331705Intermediate for excavationm380631706Hard rock excavationm316131706Restricted Excavationm3031707Excavate for restricted pipe trenches in all A.2.4 materials and use for backfill or disposeM3031718Import G5 or better material from the Commercial source or borrowpit for Selected layers compacted.m33.22631718I50mm thickm33.22631718I50mm thickm33.22631719Overhaulm.km16.1284719IoFELSTEIN RETAINING WALLS.H2H2	3	1	70	3		m.km	6 451		
31704Excavate in all materials and use for embankment or fill or dispose, as orderedm33 226317050Extra-over for.H3H3317050Intermediate for excavationm3806317060Hard rock excavationm3161317060Restricted ExcavationM30317077Excavate for restricted pipe trenches in all A.2.4 materials and use for backfill or disposeM30317077Excavate for restricted pipe trenches in all A.2.4 materials and use for backfill or disposeH3031707181Import G5 or better material from the Commercial source or borrownit for Selected layers compacted to 95% of modified AASHTO maximum density.M33 226317181I50mm thickM33 22631719Overhaulmm16 12831719LOFFELSTEIN RETAINING WALLS.H2H2	3	1	70		EARTHWORKS	H2			
IIIIIIIIII31705Intermediate for excavationM380631705Intermediate for excavationM316131706Hard rock excavationM316131707Restricted ExcavationH3031707Excavate for restricted pipe trenches in all A.2.4 materials and use for backfill or disposeM303170718Import G5 or better material from the Commercial source or borrowpit for Selected layers compacted to 95% of modified AASHTO maximum density.M33.22631718Iomm thickM33.22631718Iomm thickM33.22631719Overhaulm.km16.12831718Iomm thickM33.22631719OverhaulM116.12831719OverhaulM116.12831719IoFFELSTEIN RETAINING WALLS.H2	3	1	70		Bulk excavation	H3			
31705Intermediate for excavationm380631706Hard rock excavationm316131706Restricted ExcavationH3A31707Restricted ExcavationH3A31707Excavate for restricted pipe trenches in all A.2.4 materials and use for backfill or disposeM3031707Import 65 or better material from the Commercial source or borrowpit for Selected layers compacted to 95% of modified AASHTO maximum density.M33.22631718ISomm thickm33.22631719Overhaulm.km16.12831719IoFFELSTEIN RETAINING WALLS.H2	3	1	70			m3	3 226		
31706Hard rock excavationm3161317070Restricted Excavation.H3317077Excavate for restricted pipe trenches in all A.2.4 materials and use for backfill or disposem3031717181Import G5 or better material from the Commercial to 95% of modified AASHTO maximum density.H3322631718150mm thickm3322631719Overhaulm11612831719LOFFELSTEIN RETAINING WALLS.H2H2	3	1	70		Extra-over for	H3			
3170XRestricted Excavation.H3H331707Excavate for restricted pipe trenches in all A.2.4 materials and use for backfill or disposem30317171Restricted Excavation the Commercial source or borrowpit for Selected layers compacted to 95% of modified AASHTO maximum density.H3H331718150mm thickm33.22631719Overhaulm.km16.12831719LOFFELSTEIN RETAINING WALLS.H2	3	1	70	5	Intermediate for excavation	m3	806		
3170XRestricted Excavation.H3H331707Excavate for restricted pipe trenches in all A.2.4 materials and use for backfill or disposem30317171Restricted Excavation the Commercial source or borrowpit for Selected layers compacted to 95% of modified AASHTO maximum density.H3H331718150mm thickm33.22631719Overhaulm.km16.12831719LOFFELSTEIN RETAINING WALLS.H2	3	1	70	6	Hard rock excavation	m3	161		
31707Excavate for restricted pipe trenches in all A.2.4 materials and use for backfill or disposem3031718Import G5 or better material from the Commercial source or borrowpit for Selected layers compacted to 95% of modified AASHTO maximum density.H3H331718150mm thickm33.22631719Overhaulm.km16.12831719LOFFELSTEIN RETAINING WALLS.H2									
31718Import G5 or better material from the Commercial source or borrowpit for Selected layers compacted to 95% of modified AASHTO maximum density.H3H331718150mm thickm33 22631719Overhaulm.km16 12831719LOFFELSTEIN RETAINING WALLS.H2	3	1	70		Restricted Excavation	H3			
Normal SectionSource or borrowpit for Selected layers compacted to 95% of modified AASHTO maximum density.m3Section31718150mm thickm33 22631719Overhaulm.km16 12831719LOFFELSTEIN RETAINING WALLS.H2Loff	3	1	70			m3	0		
3       1       71       9       Overhaul       m.km       16 128         3       1       71       V       LOFFELSTEIN RETAINING WALLS       H2       L	3	1	71		source or borrowpit for Selected layers compacted	НЗ			
3 1 71 LOFFELSTEIN RETAINING WALLS H2	3	1	71	8	150mm thick	m3	3 226		
	3	1	71	9	Overhaul	m.km	16 128		
	3	1	71		LOFFELSTEIN RETAINING WALLS	H2			
3     1     71     10     InfraBlok 425 (425x340x225) Waterloffel or other approved retaining wall stepped and curved to suit required slopes     m2     276	3	1	71			m2	276		
BULK EARTHWORKS     ST						ST			

SEC	BILL	PG	ITEM	DESCRIPTION	UNIT	QTY	RATE	AMOUNT
3	2	73		SECTION NO. 3				
3	2 2	73 73		BILL NO.2 WATER SUPPLY				
3	2	73		Preambles	H4			
3	2	73		Model Preambles for Trades 2008 as published by the				
				Association of South African Quantity Surveyors shall apply.				
		70						
3	2	73		SUPPLEMENTARY PREAMBLES	H4			
3	2	73		Items, materials or methods	H4			
3	2	73		Items, materials or methods to be used specified by trade				
				names or catalogue numbers are only an indication of the quality required. The use of trade names for items, materials or				
				methods shall also mean - or other approved - on the condition				
				that prior approval is obtained from the architect.				
3	2	73		uPVC Pressure pipes and fittings	H4			
3	2	73		Pipes for water supply shall be of the class stated				
				Pipes of 40mm diameter and smaller shall be plain ended with				
				solvent welded uPVC loose sockets and fittings				
				Pipes of 50mm diameter and greater shall have sockets and				
				spigots with push-in type integral rubber ring joints. Bends shall				
				be uPVC and all other fittings shall be cast iron, all with similar push-in type joints				
3	2	73		Copper pipes	H4			
3	2	73		Pipes shall be hard drawn and half-hard pipes of the class				
5	2	75		stated				
				Class 0 (thin walled hard drawn) pipes shall not be bent				
				Class 1 (thin walled half-hard), class 2 (half-hard) and class 3 (heavy walled half-hard) pipes shall only be bent with benders				
				with inner and outer formers				
				Fittings to copper waste, vent and anti-syphon pipes, capillary				
				solder fittings and compression fittings shall be "Cobra Watertech" type				
				Capillary solder fittings shall comply with ISO 2016				
				Only compression fittings shall be used in walls or in ground				
3	2	73		Lead pipes and traps	H4			
3	2	73		All soldered joints shall be wiped and brass unions shall be				
				used for jointing lead to steel				
3	2	74		Reducing fittings	H4			
3	2	74		Where fittings have reducing ends or branches they are				
				described as "reducing". In the case of pipes with diameters not exceeding 60mm only the largest end or branch size is				
				given. Should the Contractor wish to use other fittings and				
				bushes or reducers he may do so on the understanding that no claim in this regard will be entertained. In the case of pipes				
				with diameters exceeding 60mm all sizes are given and no				
				claim for extra bushes, reducers, etc will be entertained				
3	2	74		Steel sectional water tanks	H4			
					114			
3	2	74		Tanks shall comply with SABS CKS 114				
3	2	74		WORK GROUP 104	H4			
3	2	74		EARTHWORKS (PIPE TRENCHES)	H2			
3	2	74		Site clearance and removal of topsoil	НЗ			
3	2	74	1	Clear vegetation and small trees/shrubs up 2m wide	m	825		
3	2	74		Excavate in all materials for trenches, backfill,	H2			
				<u>compact and dispose of surplus material for water</u> pipes up to 90mm in diameter for depths:				
3	2	74	2		m	825		
		14		From 0m Up to 1.5m	m	020	<u> </u>	
I	1		I	I	l	I	I	

SEC	BILL	PG	ITEM	DESCRIPTION	UNIT	QTY	RATE	AMOUNT
3	2	74		Extra-over item (a) above for:	H3			
3	2	74		Intermidiate excavation	m3	149		
3	2	74	4	Hard rock excavation	m3	22		
3	2	74		Extra over all excavations for carting away	H3			
3	2	74	5	Surplus material from trench excavations to a dumping site to	m3	52		
				be located by the Contractor				
3	2	74		Excavation ancillaries	H3			
3	2	74		Make up deficiency in backfill material	H3			
3	2	74	6	From other necessary excavations on site	m3	52		
3	2	74	7	By importation from designated borrow pits	m3			
3	2	74	8	Compaction in road reserves	m			
3	2	74		WORK GROUP 148	H4			
3	2	74		MEDIUM PRESSURE PIPELINES	H2			
3	2	74		Supply, lay and bed pipes complete with couplings	H3			
3	2	74		50mm diameter uPVC Class 9 pipes	m	0		
3	2	74		50mm diameter uPVC Class 12 pipes	m	0		
3	2	74		63mm diameter uPVC Class 9 pipes	m	0		
3	2	74		63mm diameter uPVC Class 12 pipes	m			
3	2	74		75mm diameter uPVC Class 9 pipes	m	0		
3	2	74		75mm diameter uPVC Class 12 pipes	m	350		
3	2	74		90mm diameter uPVC Class 12 pipes	m	475		
3	2	74		65mm Pressure Reducing Valve	No			
3	2	74	17	75mm Pressure Reducing Valve	No			
3	2	74		BEDDING (PIPES)	H2			
3	2	74		Provision of Bedding from Trench Excavation	H3			
3	2	74	18	Selected granular material	m3	297		
3	2	74	19	Selected fill material	m3	495		
2	2	74			110			
3	2	74 75		ELEVATED STEEL TANK PLUS STAND	H2 H3			
3	<b>2</b> 2	75	20	The following in sectional steel water tanks and bases Blinding layer, class 15 Mpa/19mm concrete, 75mm thick for all	m2	27		
5	2	75	20	level where reinforced	1112	21		
3	2	75	21	Concrete for footings class 25 Mpa / 19mm concrete plus anchor blocks, filling where ordered by the engineer	m3	5		
3	2	75	22	Supply, deliver to site and erect 75KL Prestressed steel tank	No	1		
	2	70	22	complete with 6m stand,				
3	2	75	23	Supply and install 50 mm dia Water Meter	No	0		
3	2	75		Supply and install 63 mm dia Water Meter	No	0		
3	2	75		90 x 90 mm T piece section	No	25		
3	2	75		90mm diam. Gate valve	No	20		
3	2	75		75 mm diam. Gate valve	No	2		
3	2	75		Supply and install 75mm X 32mm dia Saddles	No	28		
3	2	75		32 mm diam. Gate valve	No	0		
3	2	75		Ref. 617 welded mesh in floor/walls/footing/slab	m2	60		
3	2	75	31	Supply and install a 5mm (1000 x 1000) Vastrap plate cover	m2	0		I
		-		and frame for the openning in the reservoir roof				

SEC	BILL	PG	ITEM	DESCRIPTION	UNIT	QTY	RATE	AMOUNT
3	2	75	32	Half brick wall including wire ties	m2	0		
3	2	75	33	Supply and install 75mm dia Resilient Seal Flanged Gate Valve (with rising spindle and handwheel, clockwise closing)	No	0		
3	2	75	34	1000mm long X 150mm diameter steel pipe, flanged both ends, 250mm flanged pipe with a 150 x 100 bellmouth, plain ended overflow pipe	No	0		
3	2	75	35	100mm flanged steel pipe with a 90 degree welded long radius bend	No	0		
3	2	75	36	1500 x 100mm flanged steel pipe with welded flanges both ends	No	0		
3	2	75	37	Sitting, Drilling and Equiping of new borehole	No	1		
3	2	75		TESTING	H2			
3	2	75	38	Testing of yield and water quality of existing borehole and supply and install water package plant as per specialist recommendation	No	1		
3	2	75	39	Testing water pipe system	Item	1		
3	2	75		FIRE BOOSTER PUMP	H3			
3	2	75	40	Supply and install Grundforce PM Pressure Pump (Q min 12 litres per second and 40m head) or similar with 90 mm inlet and outlet Complete with control panel, electrical connections, Brass Gate 50 mm valves (90 mm and 90mm), Brass Non Return valve (90 mm), Brass In-line Strainer (90 mm), fittings and pipings	No	1		
				WATER SUPPLY	ST			
3 3 3	3 3 3	77 77 77		SECTION NO. 3 BILL NO.3 SEWER RETICULATION				
3	3	77		Preambles	H4			
3	3	77		Model Preambles for Trades 2008 as published by the Association of South African Quantity Surveyors shall apply.				
3	3	77		SUPPLEMENTARY PREAMBLES	H4			
3	3	77		Items, materials or methods	H4			
3	3	77		Items, materials or methods to be used specified by trade names or catalogue numbers are only an indication of the quality required. The use of trade names for items, materials or methods shall also mean - or other approved - on the condition that prior approval is obtained from the architect.				
3	3	77		<u>Vitrified clay pipes, etc</u>	H4			
3	3	77		Pipes shall rest on solid ground and where necessary, pockets of sufficient size shall be cut around joints to enable the jointing to be properly performed or, alternatively, pipes shall be bedded full length on and including unreinforced concrete laid in a semi-dry state immediately before pipes are laid				
3	3	77		uPVC Pipes and fittings	H4			
3	3	77		Sewer and drainage pipes and fittings shall be jointed and sealed with butyl rubber rings				
				Soil, waste and vent pipes and fittings shall be solvent weld jointed				
3	3	77		Reducing fittings	H4			
3	3	77		Where fittings have reducing ends or branches they are described as "reducing". In the case of pipes with diameters not exceeding 60mm only the largest end or branch size is given. Should the Contractor wish to use other fittings and bushes or reducers he may do so on the understanding that no claim in this regard will be entertained. In the case of pipes with diameters exceeding 60mm all sizes are given and no claim for extra bushes, reducers, etc will be entertained				

SEC	BILL	PG	ITEM	DESCRIPTION	UNIT	QTY	RATE	AMOUNT
3	3	77		Septic Tanks	H4			
3	3	77		Descriptions of septic tanks shall be deemed to include excavation, bedding and jointing, concrete base slabs, jointing to drains and backfilling, compaction, etc all in accordance with				
				the manufacturer's instructions				
3	3	78		Laying, backfilling, bedding, etc. of pipes	H4			
3	3	78		Pipes shall be laid and bedded and trenches shall be carefully backfilled in accordance with manufacturer's instructions				
				Where no manufacturer's instructions exist pipes shall be laid in accordance with clauses 5.1 and 5.2 of each of the following:				
				SABS 1200				
				L : Medium-pressure pipelines				
				LD : Sewers				
				LE : Stormwater drainage				
				Pipe trenches, etc shall be backfilled in accordance with clauses 3, 5.5, 5.6, 5.7 and 7 of SABS 1200 DB: Earthworks (Pipe trenches)				
				Pipes shall be bedded in accordance with clauses 3.1 to 3.4.1, 5.1 to 5.3 and 7 of SABS 1200 LB: Bedding (Pipes)				
				Unless otherwise described bedding of rigid pipes shall be class B bedding				
3	3	78		WORK GROUP 104	H4			
3	3	78		EARTHWORKS (PIPE TRENCHES)	H2			
3	3	78		Site clearance and removal of topsoil	H3			
3	3	78	1	Clear vegetation and small trees/shrubs within 2m wide strip	m	287		
3	3	78		EXCAVATION	H2			
3	3	78		Excavate in all materials for trenches, backfill, compact	H3			
				and dispose of surplus material for sewers up to 160mm in diameter for depths:				
3	3	78	2	Up to 1.5m	m3	301		
3	3	78	3	Over 1.5m up to 2.5m	m3	0		
3	3	78	4	Over 2.5m up to 3.5m	m3			
3	3	78		<u>Extra-over item (a) above for:</u>	H3			
3	3	78	5	Intermidiate excavation	m3	201		
3	3	78	6	Hard rock excavation	m3	15		
3	3	78	7	Excavate and dispose of unsuitable material from trench	m3			
				bottom (provisional)				
3	3	78		Excavation ancillaries	H3			
3	3	78		Make up deficiency in backfill material	H3			
3	3	78	8	From other necessary excavations on site	m3	216		
3	3	78	9	By importation from designated borrow pits	m3			
3	3	78		WORK GROUP 146	H4			
3	3	78		<u>SEWERS</u>	H2			
3	3	78		Supply, lay, joint, bed and test 400KPa Maincore uPVC sewer pipes manufactured to SABS 1601	Н3			
3	3	78	10	110mm dia.	m	287		
3	3	78	11	160mm dia.	m	0		
	-	-				-		

SEC	BILL	PG	ITEM	DESCRIPTION	UNIT	QTY	RATE	AMOUNT
3	3	79		Extra -over uPVC pipe for specials	H3			
3	3	79	12	110mm 90 degree plain bend	m	3		
3	3	79	13	110mm 45 degree plain bend	m	2		
3	3	79	14	110mm 45 degree plain junction	m	1		
3	3	79	15	160mm 90 degree plain bend	m	0		
3	3	79	16	160mm 45 degree plain bend	m	0		
3	3	79	17	160mm 45 degree plain junction	m	0		
3	3	79		MANHOLES	H2			
3	3	79		Supply and construct pre-cast concrete manholes,	H3			
				<u>complete with cover and frame and step irons as per</u> drawings within the following depth ranges (depth				
				measured from invert level to top of the manhole)				
3	3	79		<u>1000mm dia. Manholes</u>	H3			
3	3	79	18	up to 1.5m	No	9		
3	3	79	19	over 1.5m up to 2.0m	No	0		
3	3	79	20	over 2.0m up to 2.5m	No	0		
3	3	79	21	over 2.5m up to 3.0m	No	0		
3	3	79		BEDDING AND BACKFILLING (PIPES)	H2			
3	3	79		Provision of Bedding from Trench Excavation	H3			
3	3	79	22	Selected granular material	m3	103		
3	3	79	23	Selected fill material	m3	172		
3	3	79		SEWER TREATMENT PLANT	H2			
3	3	79		<u>Concrete</u>	H3			
3	3	79		Blinding layer, class 15 Mpa/19mm concrete, 75mm thick for all	m2			
	0	10	27	level where reinforced	1112			
3	3	79	25	Concrete for footings/floors/slabs/walls class 25 Mpa / 19mm concrete plus anchor blocks, filling where ordered by the engineer	m3			
3	3	79		Mild steel reinforcement:	H3			
3	3	79	26	Mild steel bars	kg			
3	3	79		High-Tensile Welded mesh_	H3			
3	3	79	27	Ref. 617 welded mesh in floor/walls/footing/slab	m2			
3	3	79		Brickwork of NFX bricks in 3:1 cement mortar:	H3			
3	3	79		One brick wall including wire ties	m2			
3	3	79	29	Half brick wall including wire ties	m2			
3	3	79		Septic Tank	H3			
3	3	79	30	Construct septic tank with french drain as per specification	Item	1		
3	3	79		<u>Grease Trap</u>	H3			
3	3	79	30	Construct grease trap as per specification	Item	0		
3	3	79		1-4 Cement plaster finished with a wooden trowel on	H3			
				brickwork:				
3	3	79	31	Internal wall plaster	m2			
3	3	79	32	Supply and install 1600mm x 1200mm Galvanized frame and cover for septic tank and grease trap	No	5		
3	3	79		TESTING_	H2			
3	3	79	33	Testing drainage pipe system	Item	1		
				SEWER RETICULATION	ST			

SEC	BILL	PG	ITEM	DESCRIPTION	UNIT	QTY	RATE	AMOUNT
3	4	81 81		SECTION NO. 3 BILL NO.4				
3 3	4 4	81 81		ROADS AND PARKING				
3	4	81		Preambles	H4			
3	4	81		Model Preambles for Trades 2008 as published by the Association of South African Quantity Surveyors shall apply.				
3	4	81		SUPPLEMENTARY PREAMBLES	H4			
3	4	81		Items, materials or methods	H4			
3	4	81		Items, materials or methods to be used specified by trade names or catalogue numbers are only an indication of the quality required. The use of trade names for items, materials or methods shall also mean - or other approved - on the condition that prior approval is obtained from the architect.				
3	4	81		Excavations_	H4			
3	4	81		No claim for rock excavation will be entertained unless the contractor has timeously notified the Quantity Surveyor thereof prior to backfilling				
				"Soft rock" and "Hard rock" shall be as defined in the Model Preambles for Trades 2008				
3	4	81		WORK GROUP 154	H4			
3	4	81		EARTHWORKS (ROADS, SUBGRADE)	H2			
3	4	81		Road-bed preparation and compaction of material to	H3			
3	4	81	1	Minimum of 90% of modified AASHTO maximum density	m3	0		
3	4	81	2	Minimum of 93% of modified AASHTO maximum density	m3	0		
3	4	81		Selected layer compacted to 93% of modified AASHTO maximum density	H3			
3	4	81	3	150mm thick	m3	0		
3	4	81		Extra -over items 8.3.4 and 8.3.5 for excavation and breaking down material in	H3			
3	4	81	4	Intermidiate excavation	m3	0		
3	4	81	5	Hard excavation	m3	0		
3	4	81		Cut to spoil or stockpile from	НЗ			
3	4	81		Soft excavation	m3	952		
3	4	81	7	Intermidiate excavation	m3	40		
3	4	81	8	Hard excavation	m3	6		
3	4	81		Overhaul	m .km	998		
					·			
3	4	81		SUBBASE_	H2			
3	4	81		Construct the subbase course with material excavated in all materials or from borrow pit	H3			
3	4	81	10	Subbase 150mm thick and compacted to 95% Mod AASHTO density	m3	1 536		
3	4	81	11	Base 150mm thick constructed with Graded crushed stone from commercial source and compacted to 88% of apparent relative density	m3	0		
3	4	82		<u>Process subbase material by the following processes, as</u> <u>relevant, and use in the subbase</u>	H3			
3	4	82	12	Stabilization	m3	1 536		
3	4	82		Stabilizing agent	H3			
3	4	82	13	Ordinary Portland cement	t	44		
3	4	82	14	Lime	t	1		
3	4	82		Overbudden	m3	0		
	1	52	10					

SEC	BILL	PG	ITEM	DESCRIPTION		QTY	RATE	AMOUNT
3	4	82		BASE	H2			
3	4	82		Construct the base with gravel material from borrow pits	H3			
3	4	82	16	Base 150mm thick and compacted to 97% Mod AASHTO density	m3	1 124		
3	4	82		Process base material by the following processes, as relevant and use in base	H3			
3	4	82	18	Stabilization	m3	1 124		
3	4	82		Stabilizing agent	H3			
3	4	82	19	Ordinary Portland cement	t	81		
3	4	82	20	Lime	m			
3	4	82		SEGMENTED PAVING	H2			
3	4	82		Provision of edge Restraints	H3			
3	4	82	21	Cast in-situ edging, 200 x 150mm thick Class 25/19 concrete on curves and on straights	m	450		
3	4	82		Construction of paving complete	H3			
3	4	82	22	Supply and lay 60mm thick segmented paving blocks with 20mm sand (Assembly and walkways)	m2	2 200		
3	4	82	23	Supply and lay 80mm thick segmented paving blocks with 20mm sand	m2	1 545		
3	4	82	24	Cutting units to fit edge restraints (straight, raking, or circular cutting)	m	0		
3	4	82	25	Allow for soil poisoning	m2	3 745		
3	4	82		KERBING AND CHANNELING	H2			
3	4	82	26	Precast concrete kerbs 280 x 180 x 140 semi-mountable Figure 7	m	420		
3	4	82	27	Precast concrete kerbs Figure 5	m	310		
3	4	82		TESTING OF FILLING MATERIAL AND COMPACTION	H2			
3	4	82		<u>GENERAL</u>	H4			
3	4	82		The following tests are to be carried out when and only if required by the Architect/Engineer				
3	4	82		The letters S M T M, as used in the following descriptions refer to the publication, Standard Methods of Testing Materials and Specification, of the Department of Transport				
3	4	82	28	Allow for testing of approved filling material in an approved laboratory according to S M T M method No A7, to establish the 100% modified AASHTO density thereof	Item	1		
3	4	82	29	Allow for testing of density of compacted filling under roads, etc. by means of the Sand Replacement Method according to S M T M method No A10(a)	Item	1		
				BREAKING UP EXISTING PAVEMENT LAYERS				
3	4	83		Excavating and removing existing bituminous material				
3	4	83		(a) Material intended for recycling with the average depth of excavation				
3	4	83	30					
	4	00	04	(ii)Exceeding 30mm but not exceeding 60mm	m2	0		
3	4	83	31	Excavating and spoiling material from an existing pavement and /or the underlying fill:				
3	4	83		(b) Cemented material	m³	0		

3	4						AMOUNT
	4	83	32	Excavating material from an existing pavement and /or underlying fill in restricted			
				(a) Extra over item 38.01 for bituminous material excavated separately	m2	Rate Only	
3	4	83		(b)Extra over item 38.04 for other existing pavement			
3	4	83	33	(ii) Cemented material	m³	Rate Only	
3	4	83		Sawing or cutting asphalt or cemented pavement layers		,	
3	4	83		(a) Sawing asphalt	m2	0	
3	4	83	35	(a) oawing asphalt	1112	Ŭ	
5	4	00		Backfiling of excavations for patching with			
3	4	83		(a) Chemically stabilized base for a patch with a surface area			
3	4	83	36	(i) Not exceeding 5m2	m³	0	
				(ii)Exceeding 5m2 but not 100m2	m³	0	
3 3	5 5	85 85		Compacting the floor of excavations for patching	m2	0	
3	5	85		STABILIZATION	1112	Ŭ	
3	5	85		Chemical stabilization extra over unstabilized			
3	5	85		compacted layers:	m <sup>3</sup>	0	
5	5	00			111-	0	
2	5	0 <i>E</i>		Chemical stabilizing agent: (a) Ordinary portland cement	t	0	
3	5	85		(b) Slaked road lime	t	Rate Only	
3	5	85		Provision and application of water for curing	kl	0	
3	5	85		PRIME COAT			
				Prime coat:			
				(a) MC-30 cut back bitumen	litre	0	
3	5	85		(b) MSP1	litre	Rate Only	
3	5	85		Aggregate for blinding	m²	Rate Only	
3	5	85		Extra over item 41.01 for applying the prime coat in areas accessible only to hand held			
3	5	85			litre	0	
3	5	85		ASPHALT PAVEMENTS AND SEALS			
3	5	85		Asphalt surfacing ( 60/70 penetration grade bitumen)			
				(a) Medium continously graded asphalt			
				(i)Thickness -30mm	m²	0	
3	5	85		Rolled in chippings (9.5mm)			
3	5	85		(a) in surfacing	t	Rate Only	
3	5	85		Tack coat of 30% stable grade emulsion	litre	0	
3	5	85	1	ROADS AND PARKING	ST		
3	4	81		SECTION NO. 3			
33	4 4	81 81		BILL NO.5 STORMWATER DRAINAGE			
5	4	01		Preambles_	H4		
3	5	85		Model Preambles for Trades 2008 as published by the			
3	5	85	2	Association of South African Quantity Surveyors shall apply.			
3	5	85	3	SUPPLEMENTARY PREAMBLES	H4		
				Items, materials or methods	H4		
3	5	85		Items, materials or methods to be used specified by trade			
3	5	85		names or catalogue numbers are only an indication of the quality required. The use of trade names for items, materials or			
3	5	85	4	methods shall also mean - or other approved - on the condition that prior approval is obtained from the architect.			

SEC	BILL	PG	ITEM	DESCRIPTION	UNIT	QTY	RATE	AMOUNT
3	5	85	5	Concrete pipes	H4			
3	5	85		Pipes shall be jointed with ogee joints with rubber collars or				
3	5	85		socket and spigot joints with rubber rings				
3	5	85	6	Wire gratings	H4			
				Descriptions of gutter outlets, etc shall be deemed to include wire balloon gratings				
3	5	85	7	Exposed concrete surfaces	H4			
3	5	85		Exposed surfaces of concrete stormwater channels, cover slabs, inspection eve marker slabs, gulley tops, cleaning eye tops, catchpits, inspection chambers, etc shall be finished smooth with plaster				
3	5	85	8					
3	5	85	9	WORK GROUP 104	H4			
3	5	86	10	EARTHWORKS (OPEN CHANNEL)	H2			
3	5	86		EXCAVATION	H3			
3	5	86		Excavate in all materials for trenches, backfill, compact and dispose of surplus material for stormwater channel	m3	370		
3	5	86	11					
3	5	86	12	<u>Extra-over item (a) above for:</u>	H3			
				Intermidiate excavation	m3	167		
3	5	86		Hard rock excavation	m3	56		
3	5	86	13	BEDDING AND BACKFILLING	H2			
				Provision of Bedding from Trench Excavation	H3			
3	5	86	14	Selected granular material for bedding	m3			
3	5	86	15	Selected fill material and backfilling	m3			
3	5	86						
3	5	86		WORK GROUP 146	H4			
				CONCRETE AND REINFORCEMENT	H4			
				Blinding layer, class 15 Mpa/19mm concrete, 75mm thick for all level where reinforced	m2	278		
3	5	86	16	Concrete for footings/floors/slabs/walls class 25 Mpa / 19mm concrete plus anchor blocks, filling where ordered by the engineer	m3	28		
				High-Tensile Welded mesh	НЗ			
				Ref. 245 welded mesh in floor slab	m2	278		
3	5	86	17	Ref. 617 welded mesh in floor slab	m2			
				Mild steel bars	kg			
3	5	86			Ŭ			
3	5	86	18	CONCRETE PIPES	H4			
				Supply, lay and bed pipes complete with couplings	H3			
				450mm Diameter C50	m	60		
				600mm Diameter C50	m	20		
3	5	86		Supply and lay RS40 Grating Unbanded and	H3			
3	5	86		Banded Rectagrid or similar approved Grid for Storm water drainage				
_				2 400 x 1 200 x 50 x 4.5mm RS40 Grating Unbanded Bitumen	No	2		
3	5	86	19	1 000 x 500 x 50 x 4.5mm RS40 Grating Banded Bitumen	No	1		
				Supply and install 60 x 60 x 6mm Angle Iron cast into concrete	m	6		

SEC	BILL	PG	ITEM	DESCRIPTION	UNIT	QTY	RATE	AMOUNT
3 3	6 6	88 88		SURFACE V-CHANNELS	H2			
3	6	88		In-situ 20 MPa/19mm Concrete open stormwater channels	H3			
3	6	88		finished on all exposed surfaces with woodfloat finish and	пэ			
				with angles rounded, cast in approximately 2m lengths				
3	6	88		with construction joints and expansion joints formed with Flexcell joint filler and sealed with bitumastic joint sealant				
				at 6m intervals, including all formwork, moulds, shallow				
0	6	00		excavations and filling and laying to falls				
3	6	88		V-shaped channel 1200mm wide, 105mm (average) thick and 50	m	380		
3	6	88		mm deep (concrete = $0,10 \text{ m}/\text{m}$ ) next to existing wall and		000		
0	6	00		including the forming of an expansion joint with the existing wall				
3	6	88		formed with Flexcell joint filler and sealed with bitumastic joint sealant				
				Extra over 900 x 50mm deep stormwater channel for bends, junctions, ends, etc	No			
3	6	88		Stormwater outlet spreader, culvert headwall, etc.	H3			
3	6	88		Concrete 20MPa/19mm in spreader outlet 2,0m long and x 2,0m wide at open end with 100 x 50mm projecting kerbs along	No	1		
3	6	88		both sides and bricks cast in at 300mm centres and 150mm				
				apart to project 50mm above 75mmm concrete surface bed,				
3	6	88	1	including all necessary shallow excavations, formwork and finishing with a wood float				
3	6	88						
3	6	88		STONE PITCHING	H2			
5	Ŭ	00		Stone pitched of approximately 150mm diameter river	H3			
3	6	88		stones tightly packed including preparation of ground				
3	6	88		surface under, top soil filling and planted with grass				
•	-			150mm Thick lining to open ends of outfall spreaders, ditches, etc.	m2	75		
3	6	88		STORMWATER DRAINAGE	ST			
3	6	88	2	SECTION NO. 3 BILL NO.6				
				FENCING AND LANDSCAPING				
3	6	89		Dreambles	H4			
3	6	89		Preambles	Π4			
				Model Preambles for Trades 2008 as published by the				
3	6	89	3	Association of South African Quantity Surveyors shall apply.				
U	Ũ	00	Ŭ	SUPPLEMENTARY PREAMBLES	H4			
3	6	89	4	SUPPLEMENTART FREAMBLES	114			
				Items, materials or methods	H4			
3	6	89	5	Items, materials or methods to be used specified by trade				
				names or catalogue numbers are only an indication of the quality required. The use of trade names for items, materials or				
				methods shall also mean - or other approved - on the condition				
3	6	89		that prior approval is obtained from the architect.				
3	6	89	6	WORK GROUP 124	H4			
•	-							
3	7	92	1	GALVANIZED STEEL PALISADE FENCING	H2			
3	7	92	2		Цэ			
3	7	92	3	Palisade fencing, consisting of 75 x 75 x 4mm posts with 230 x 230mm foot plate welded on, 50 x 50 x 5mm angle	H3			
				section top and bottom rail, filled in with 40 x 40 x 4mm spear pales				
3	7	92	4	at 125mm centres. Posts to be spaced at 3.0m and cast in 600 x 600 x 800mm class C concrete bases on 600 x 600 x 150mm selected fill and with				
3	7	92	5	200 x 200mm Class C concrete ground beam along full length of fence				
3	7	92	6					
				Supply and install 2400mm high fencing	m			
				Supply and install 2100mm high fencing	m			
				Supply and install 1800mm high fencing	m	1 053		
				Gates formed of 50 x 75mm rectangular hollow section	H3			
				frame with two horizontal braces and filled in with 10mm				
				diameter solid vertical bars at 92mm centres complete with two 254 x 40 x 5mm hook and band hinges with flange built				
				into wall, barrel bolt to receive padlock, and vertical				
				extension 600mm long with 6 tying holes for and including barbed wire, all as detailed on drawing 107 attached as annexure.				
				Double pedestrian gate 1780mm wide x 2400mm high with 254	No	1		
				x 40 x 5mm hook and band hinges with flange built into walls, barrel bolt, and 600mm vertical extensions for razor wire coil (Gate type G6)				
				Double gate 2890mm wide x 1915mm high with 254 x 40 x 5mm hook and band hinges with flange built into walls and barrel bolt (Gate type G7)	No			
				onin nook and band ninges with hange built into waits and barrel bolt (Gate type G7)				
				Sliding gate 6000m wide x 2454mm high complete with rollers	No	1		
				and v-track including 600mm extension on top for razor wire coil (Gate type G8)				
	1 1				-	-		_

SEC	BILL	PG	ITEM	DESCRIPTION	UNIT	QTY	RATE	AMOUNT
				SUMMARY				
				Bulk Earthworks	Page	-72-		
				Water Supply	Page	-76-		
				Sewer Reticulation	Page	-80-		
				Roads and Parking	Page	-84-		
				Stormwater Drainage	Page	-87-		
				Fencing	Page	-91-		
					-		-	
				TOTAL	ST			

#### LIMPOPO DEPARTMENT OF EDUCATION DEMOLITIONS, REFURBISHMENT AND ADDITIONS AT PHAPHAMANI PRIMARY SCHOOL

	FINAL SUMMARY				
Section No		Page No		Amount	
1	PRELIMINARIES AND GENERAL	1/30			
2	4 CLASSROOM BLOCK	2/39			 
3	2 GRADE R CLASSROOM BLOCK	3/42			
4	SMALL ADMINISTRATION BLOCK	4/43			
5	4 SEATS WATERBORNE TOILET BLOCK	5/38			
6	RENOVATIONS (06 CLASSROOMS AND 20 ENVIROLOOS)	6/44			
7	PROVISIONAL SUMS	7/7			
	Sub- Total (PART A - MAIN BUILDING WORKS)		R		
	PART B - ELECTRICAL AND MECHANICAL WORK				
	TENDER AMOUNT CARRIED OVER FROM PART B (ELECTRICAL AND MECHANICAL WORK)	Item			
	PART C - CIVIL WORK				
	TENDER AMOUNT CARRIED OVER FROM PART C (CIVIL WORK)	ltem			
	Sub- Total - BUILDING COSTS		R		
	CONTINGENCY ALLOWANCE TO THE CONTRACT				
	Contingencies:				
	Allow an amount of R1 200 000.00 ( One Million Two Hundred Thousand ) for contingency allowance to the contract ,to be used at the discretion of the Employer and deducted in whole or in part if not required.	ltem			
	Carried Forward		R		

### LIMPOPO DEPARTMENT OF EDUCATION DEMOLITIONS, REFURBISHMENT AND ADDITIONS AT PHAPHAMANI PRIMARY SCHOOL

	FINAL SUMMARY				
Section		Page		Amount	
No		No			
	Brought Forward		R		
	Inflation:				r
	Allow an amount of R1 300 000.00 ( One Million Three Hundred Thousand ) for price adjustment for inflation.	Item			
		liem			
	Sub- Total Excluding VAT		R		
	Тах		R		
	Carried to Form of Tender		R		
					1
		I	I	l l	



# C4.1 DRAWINGS




TOTAL 60 44 32 35 39 42 41 55 <b>348</b> <b>09</b> <b>AREA</b> 133.00 m <sup>2</sup> 270.00 m <sup>2</sup> 270.00 m <sup>2</sup>
60 44 32 35 39 42 41 55 <b>348</b> <b>09</b> <b>AREA</b> 133.00 m <sup>2</sup> 270.00 m <sup>2</sup>
60 44 32 35 39 42 41 55 <b>348</b> <b>09</b> <b>AREA</b> 133.00 m <sup>2</sup> 270.00 m <sup>2</sup>
44 32 35 39 42 41 55 <b>348</b> <b>09</b> <b>AREA</b> 133.00 m <sup>2</sup> 270.00 m <sup>2</sup>
32 35 39 42 41 55 <b>348</b> <b>09</b> <b>AREA</b> 133.00 m <sup>2</sup> 270.00 m <sup>2</sup>
39 42 41 55 <b>348</b> <b>09</b> <b>AREA</b> 133.00 m <sup>2</sup> 270.00 m <sup>2</sup>
42 41 55 <b>348</b> 09 <b>AREA</b> 133.00 m <sup>2</sup> 270.00 m <sup>2</sup>
41 55 348 09 AREA 133.00 m <sup>2</sup> 270.00 m <sup>2</sup>
348 09 AREA 133.00 m <sup>2</sup> 270.00 m <sup>2</sup>
09 AREA 133.00 m <sup>2</sup> 270.00 m <sup>2</sup>
<b>AREA</b> 133.00 m <sup>2</sup> 270.00 m <sup>2</sup>
133.00 m <sup>2</sup> 270.00 m <sup>2</sup>
270.00 m <sup>2</sup>
270.00 111
52.00 m <sup>2</sup>
104.00 m <sup>2</sup>
118.00 m <sup>2</sup> 54.00 m <sup>2</sup>
54.00 m
<b>1001.00</b> m
AREA NA
340.00m <sup>2</sup>
22.00m <sup>2</sup>
22.00m <sup>2</sup>
22.00m <sup>2</sup>
22.00m <sup>2</sup>
450.00m <sup>2</sup>
AREA
180.00 m <sup>2</sup>
370.00 m <sup>2</sup> 260.00 m <sup>2</sup>
280.00 m <sup>2</sup>
<b>1,029.06</b> m <sup>2</sup>
<b>I,027.00</b> III
<u>183.36 m<sup>2</sup></u> 13.70 m <sup>2</sup>
254.00 m
260.00 m <sup>2</sup>
91.00 m
104.00 11
832.00 m
14
08
7015
ZONE
1,461.00 m <sup>2</sup>
2,076.49
768.75 m <sup>3</sup>
14 BAYS
35,831.7 m
844.70 m
3.58 %

DF

N		ISSUED FOR	
Â		ACT COL	$\backslash$
Ĩ		Y	
			(ND)
			rp \
LEGEND			
NEW WAL			
EXISTING		RETAINED DEMOLISHED	
		IG TO BE INSTAL	LED
ITEMS IN	RED AND (OF	R) DASHED LINES	
NOTES			
all dimensions af Stated	RE IN MILLI	METERS UNLE	SS OTHERWISE
DIMENSIONS TO BE DRAWING	READ, NO	t to scaled	FROM THIS
CONTRATORS TO C			
BEFORE CONSTRUC	TION COM	MMENCES & A	ANY
ARCHITECT			OJECT
FINISHE	S LEGI	IND	
CEILING FINISH-		+ /	FLOOR FINISH
		F	
	R	S	WALL
WALL FINISH-			SKIRTING
			FINISH
		RE TABLE	
DISCIPLINE		SIGN	DATE
CLIENT PLAN EXAMINER			
FIRE CONTROL			
ENVIRONMENTAL ROADS   STORMWATER	2		
WATER & SANITATION			
0 JUL 21 FI	rst issue foi descriptioi		
	REVIS	SIONS	
<u></u>	LI	MPO	PO
	PROV	INCIAL GOVERN	MENT
	DEPARTN		
PUBLIC WORK			STRUCTURE
(		UTION	
RESTORAT	•	PAIRS & AD	
DOCUME		I & PROCU	REMENT
			4
	RK DESCRIPTIO	ECTURAL	N
STAG			RAL
		PLAN	
drg no. E08-10 design SM1		01/0 SMT	
SCALE AS SHO	OWN	T.N PROFESSIONAL	
DATE NA	AME	PROFESSIONAL SIGN	PR. NUMBER PrArch
NOV 2019 T. MAI	NYADZA		43981757
	CONS	ULTANT	
<b>4</b>	CTURA	- INTERNI	ATIONAL
NORFOLK HOUSE M	DRTHWEST KRO PLAZA SHOP NO.9	NORTHERN ( 208 FLAXLEY	HOUSE
SANDTON CLOSE TWO CNR.NORWICH 5TH ST SANDTON POSTNET SUITE 155 P.J	DRNER FIRST & BESSEMER DUSTRIAL SITE MAFIKENG D.BOX 3158,MAFIKENG 2 L(018) 381 8386	STREET, DU-TOIT SPA KIMBERLY	N ROAD
SANDTON 2146 FA En Tel : +27 (0)11783 2084 Fax: +27 (0)11 783 2086 MI	.X: +27(0)18 381 8334 nail:maf@tecturai.com PUMALANGA	TEL: +27 (0)5 FAX: +27 (0). Email:kim@t LIMPOPO	3 831 2463 53 831 2475 ecturai.com
Email:rsa@tecturai.com UN 12 FREE STATE NE 58A KING EDWARD STREET WILLOWS TE	NIT 47.2G, CENTRAL PARK SUIKERIET STREET ELSPRUIT L: +27 (0)13 754 6579	POLOKWAN TEL: +27(0)1 FAX: +27(0) KWAZULU N	5 291 4611 15 295 6874 ATAL
BLOEMFONTEIN, 93015PRIVATE BAG FA FA Tel: +27 (0)71 692 0404 En Fax: +27 (0)51 430 5871	X: +27 (0)86 606 8396 X: 0866 578094 (RSA ON nail: mpuma@tecturai.c	1ST FLOOR, 21 AURORA	LIBERTY BUILDING DRIVE 4301 1 535 7132
ALSO IN NAIROBI, KENYA		BOTSWANA	31 535 7001
	CONTR	ACTOR	
CAD AUTC	CAD		FILE
SIZE	PROJECT	NUMBER	REV
	PW - PRO	DF/16002/E	0 80


### PART C3 SCOPE OF WORKS



# PART C3.1: SPECIAL NOTES TO BIDDERS

The following special conditions are for compliance and attention to bidders:

- 1.1. LDPWR&I reserve the right to call interviews with short-listed bidders before final selection.
- 1.2. LDPWR&I reserve the right to conduct supplier due diligence prior to final award or at any time during the contract period. This may include surprise site visits.
- 1.3. LDPWR&I reserve the right to appoint the bidder that proves to be fully capable and qualified to handle and execute the job.
- 1.4. The proposals submitted must be in line with the detailed specification.
- 1.5. LDPWR&I reserve the right to cancel or withdraw this bid if:
  - i. Due to changed circumstances, there is no longer a need for this services; or
  - ii. Funds are no longer available to cover the total envisaged expenditure; or
  - iii. No acceptable bids are received; or
  - iv. There is a material irregularity in the Bid process.
- 1.6. In the case of sub-contracting or joint venture agreement, LDPWR&I will enter into a single contract with the principal bidder.
- 1.7. Bidders who are not registered on Central Supplier Database (CSD) must register before submission of bids.
- 1.8. Any completion of the bid document in pencil or erasable ink will not be acceptable and will automatically disqualify the submitted bid.
- 1.9. Successful bidder will be required to sign and enter into a formal contract upon the award.
- 1.10. Notwithstanding shortcomings and/or inconsistencies, if any, in this specification, which is only a minimum specification, a bidder shall make provision for a complete solution that will deliver the required service efficiently and cost-effectively.
- 1.11. Bid documents must be submitted physically to the closing address as reflected on the Request for Quotations/Tender.
- 1.12. Quotations received after the closing date and time will not be accepted for consideration.
- 1.13. This request for bid document contains confidential information about LDPWR&I, which has been provided to supply potential bidders with the data necessary to provide a holistic response.
- 1.14. No part of the contents may be used, copied, disclosed or conveyed in whole or in part to any party, in any manner whatsoever without the prior written permission of LDPWR&I.
- 1.15. Any reproduction or transmission of information contained in this document except for the sole purpose of responding to this bid is strictly prohibited.
- 1.16. References to LDPWR&I must not be made in any literature, promotional material, and brochures or sales presentations without the express written consent of LDPWR&I.



# PART C3.2: OHS SPECIFICATIONS



# **PART C4 SITE INFORMATION**

#### FLOORS:

F1: PORCELAIN TILES - MATT (Corrosive Resistant & Anti-Slippery)

420 x420 11.5mm kilimanjaro floor tiles or similar approved by architects, fixed with adhesive, painted with tinted waterproof jointing compound. Grouting to be grey, tiles should have expansion joint and aluminium edging strip.

#### F2: PORCELAIN TILES -MATT

600 x 600 x10mm thick matt porcelain tile to comply with SABS 1449 laid on approved pattern by an approved specialist to comply with SABS 107 and approved adhesives and grout on screeds With Thickness/Specification in strict compliance to manufacturers instructions and SABS specification. Fittings to include, ribbed angle tiles where there is change of level & Movement Joints of 6mm Wide With Patent Aluminium Movement Joints Strips Consisting Of Synthetic Fibre Inserts Installed At Intervals As Per Manufacturer's Instruction. Colour and pattern to architects approval.

#### F3: CARPET TILES

500mm x 500mm , 100% PFX staple fibre carpet tiles To Comply With SABS 1419 (heavy commercial) consisting of fibres set out on waterproof vinyl backing and to comply with EN 1307 Wear Class 4 (heavy duty), laid with approved adhesive on 30mm thick cement screeds in strict compliance with manufacturer's instructions. Carpet tiles to conform to BS 4790 on fire rating, and DIN 54324 on wira test and ISO body test at less than 2Kv at 25% RH on static electricity. Colour and pattern to architects approval.

### F4: CEMENT SAND SCREED

30mm thick polished cement sand screed with 13mm Stone Nominal aggregate for Topping to comply with SABS 1083 or latest revision for concrete.

#### F5: EXTERIOR MULTI COLOURED CONCRETE INTERLOCKING PAVERS

65mm thick multi-coloured concrete pavers laid on sand bedding to civil/structural engineer's specification in approved pattern and compacted to approval and grouted in strict accordance to manufacturer's specifications. All to be manufactured and installed in strict compliance to SABS 1058 or Latest Revision.

### F6: GRANOLITHIC FINISH

22 mm thick untinted Granolithic finish composed of one part cement, one part fine sand, two parts coarse sand and one part granite that would pass through a 5mm mesh sieve; laid by specialist in panels not exceeding 10m2, divided with approved brass dividing strips. All to be manufactured and installed in strict compliance to the latest SABS approved standards. Colour, pattern and aggregate size to architects approval.

#### F7: INTERLOCKING PAVERS (RIGID PAVING/VEHICULAR WAYS)

220mm x 197mm x 80 mm thick concrete interlocking pavers, 25 mpa, manufactured to SABS spec 1058, laid on sand bedding to civil/structural engineer's specification to a 'herringbone' pattern to the Architect's approval.

#### F8: SEMI FLEXIBLE VINLY SHEETING (CORROSIVE RESISTANT/ANTI-SLIPPERY)

2.5mm Thick Heavy Traffic Use, Corrosive Resistant & Anti-Slippery Vinyl Sheeting Semi-Flexible To Comply With SABS 586, With Static Dissipative Properties Throughout Thickness, Engineered for ESD or SD (anti-static) Protection Vinyl Sheet, Laid on Self -Levelled Smooth Screed glued with conducive adhesive To SABS 070 or Latest Revision In Accordance To Manufacturer's Instructions And Installed By Approved Specialist. Joints Shall be Welded as Per Manufacturer's Specifications With No more than 2mm Gap. Clean & Polish Floor In Compliance With SABS 1042. Colour To Architect Approval On Sample Presentation. Contractor to provide Certificate of Static Current Conductivity. Contractor to provide Certificate of Static Current Conductivity, Corrosive resistant & Anti-Slippery.

#### F9: GRAVEL FINISH ON SAND LAYER

32mm Gravel On Compacted Sand Layer Base as Per PSE Details Installed in All Duct Chambers Accommodating Sanitary Services.

#### SKIRTING:

S1: HARDWOOD OR EQUAL AND APPROVED

"Ex 75mm x 20mm Moulded Hardwood Skirting" to comply with SANS 1099, fixed to walls in long lengths with splayed heading joints and mitred coners with screws and plugs at centres not exceeding 600mm, and fixed with a 19mm x 19mm quadrant beading. The skirting to be vanished with 3No. coats of egg shell clear vanish to comply with SABS/SANS 381 type 1.

#### S2: CERAMIC TILE SKIRTING

600mm wide x 100mm high x 7mm thick matt porcelain tile to comply with SABS 1449 laid with approved adhesives and grout on 22mm thick screeds in strict compliance to manufacturers instructions and SABS specification, with cove base and straight tops. Complete with corner and top trims. Fittings to include, ribbed angle tiles where there is change of level. Colour and pattern to architects approval.

#### S3: CEMENT SAND SCREED

75 mm high x 20 mm thick hardened cement sand screed skirting coved at 50 mm dia. to form a continuous joint with the adjoining screed floor finish to PA's approval. All to be manufactured and installed in strict compliance With SABS 1083 or latest revision.

### WALL FINISHES:

R1: FACE BRICK FBX face brick in common running bond to comply with SABS 227 and forming part of the structural work.

R2: EMULSION (PVA) PAINT – FULL HEIGHT 2 no. coats of PVA matt finish emulsion paint to SABS 1586 applied on plastered surface primed and with 1 no. coat undercoat to SABS 681

#### grade1, in accordance to manufacturer's instructions.

R3:ALKYD (ENAMEL) PAINT 2 no. coats matt (egg shell) finish alkyd (enamel) paint to SABS 630, type 2 applied on plastered surfaces with 1 no coat alkali resistant plaster primer to SABS 1416 and 1 no. coat undercoat to SABS 681 grade1, in accordance to manufacturer's instructions.

#### R4: GLAZED CERAMIC WALL TILES / ENAMEL PAINT COMBO

Combination of; 600mm wide x 300mm x 7mm thick high glazed ceramic tiles To Specification "R5", laid on 15 mm thick plaster prepared to receive wall tiles fixed with approved adhesives and grout in compliance to manufacturer's specifications and government standard specifications laid from finish floor level to window level AND ENAMEL paint to specification "R3" To Comply with SABS 630 or latest revision applied from 2100 mm above finished floor level to ceiling height all in strict compliance to manufacturer's instructions. All to be manufactured and installed in strict compliance to the latest SABS Standards.

#### R5:CERAMIC WALL TILES - FULL HEIGHT

600mm x 300mm x 7mm thick high glazed ceramic tiles to Comply with SABS 22 or Latest revision, laid on 15 mm thick plaster prepared to receive wall tiles fixed with approved adhesives and grout in compliance to manufacturer's specifications and government standard specifications. Tiles to be laid to full ceiling height. All to be manufactured and installed in strict compliance SABS 22 Standard. All to be manufactured and installed in strict compliance SABS 22 Standard.

#### **CEILING AND CORNICE:**

C1: 9mm GYPSUM BOARDS FLUSH PLASTERED CEILINGS OR EQUAL AND APPROVED

"GypCeil Classic" gypsum plasterboard ceilingor **EQUAL & APPROVED** consisting of 1 layer Gyproc RhinoBoard 9mm (locally manufactured, ISO 9001 & 14001 certification, recycled paper content, Ecospecifier listing) fixed to timber brandering installed at maximum 300mm centers using Gyproc RhinoBoard Sharp Point Grabber Screws 32mm at maximum 150mm centers. Apply . Gyproc RhinoTape to all joints and skim the ceiling using Gyproc RhinoLite.

#### C2: FIBRE CEMENT BOARDS (H-JOINTED)

6.4mm thick GypCeil Prestige S<sup>n</sup> fibre cement ceiling boards or **EQUAL & APPROVED** consisting of 1 layer Gyproc RhinoBoard 9 mm (locally manufactured, ISO 9001 & 14001 certification, recycled paper content, Ecospecifier listing, non-combustible to SANS 10177-5) fixed to EX 38mm x 50mm timber brandering installed at maximum 400mm centres using Gyproc RhinoBoard Sharp Point Grabber Screws 32mm at maximum 150mm centres with all necessary accessories, finished with 3 No. coats of super PVA external quality paint colour to PA's approval. Gyproc RhinoTape to all joints and skim the ceiling using Gyproc RhinoLite.

#### C3: PATENT SUSPENDED ACOUSTIC TILES OR EQUAL AND APPROVED

1200mm x 600mm X 15mm Gyproc Celotex Pin Perforated or Fine Fissured OR EQUAL & APPROVED laid into Donn ceiling grid and secured into place using Donn Hold Down Clips @ 200mm c/c. Donn Wall Angle M6 fixed to the perimeter wall using fixings at 300mm centres. Donn T38 FR Main Tees (0.4mm thickness, Z150 galv. coating, locally manufactured, recycled content, ISO 9001 & 14001 certification) at 1200 centres & Donn T38V (1200 long) Cross Tees at 600 centres. Suspend main tees @ 1200mm c/c using Donn Hanger Strap 19mm suitably fixed to the building structural members. Donn Galvanized Hanger Strap 19mm at maximum 150mm on both sides of the fire notch. All fire notches to be in line. Suspend all full length 1200 Cross Tees at their mid-point using Donn Hanger Strap 19mm suitably fixed to the building structural members. All to comply with latest SANS 803 including all necessary accessories and installed in strict accordance to manufacturer's specifications.

#### C4 EMULSION (PVA) PAINT OR EQUAL AND APPROVED

"Emulsion (PVA) Paint on Skimmed Plastered Slab" 3No. coats of PVA emulsion ceiling paint to latest SANS 1586 approved on 6mm thick light weight hemi-hydrate gypsum plaster on concrete slab soffit.

#### **ROOF COVERING AND INSULATION:**

ER1: EMBOSSED ROOFING SHEET (TWO SIDES)

Roofing Sheets: 0.58mm Thick concealed fixing roofing sheets manufactured from roll-formed from certified steel complying with ISQ 550 (31). The profile shall have three trapezoidal ribs at 203mm centers giving a net cover of 406mm. The rib height shall

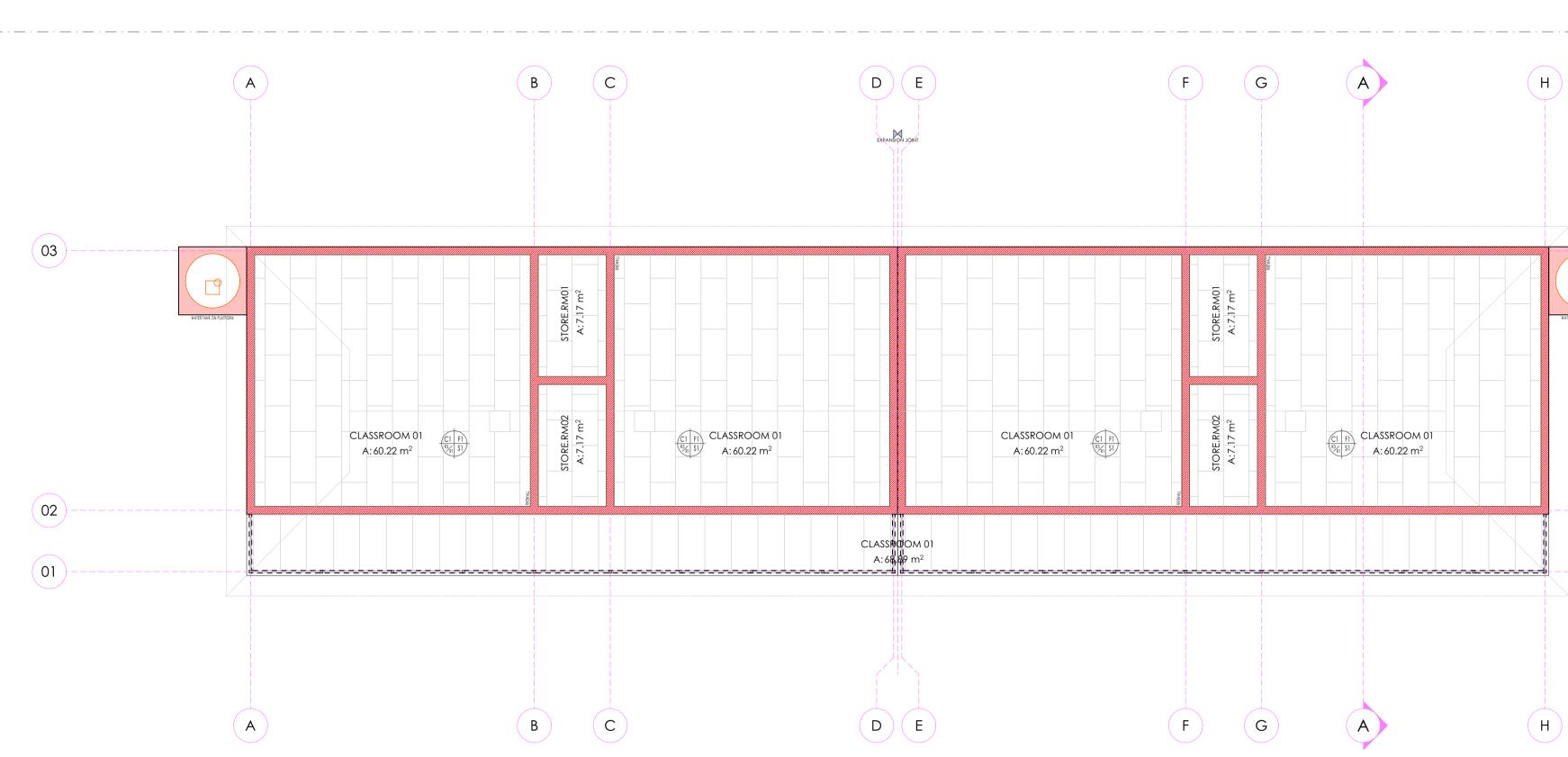
be 41mm and provide capillary breaks. The male rib shall have spurs at 283mm centers to ensure a positive double interlocking action at side-laps. Each pan shall incorporate two stiffener ribs. Profiled roofsheets to be coated on both sides with "Global Coat" or "Chromadek Colour" and laid on structural timber/steel structure incorporating all necessary accessories such as flashings and eave closers in strict compliance to manufacturer's instructions.

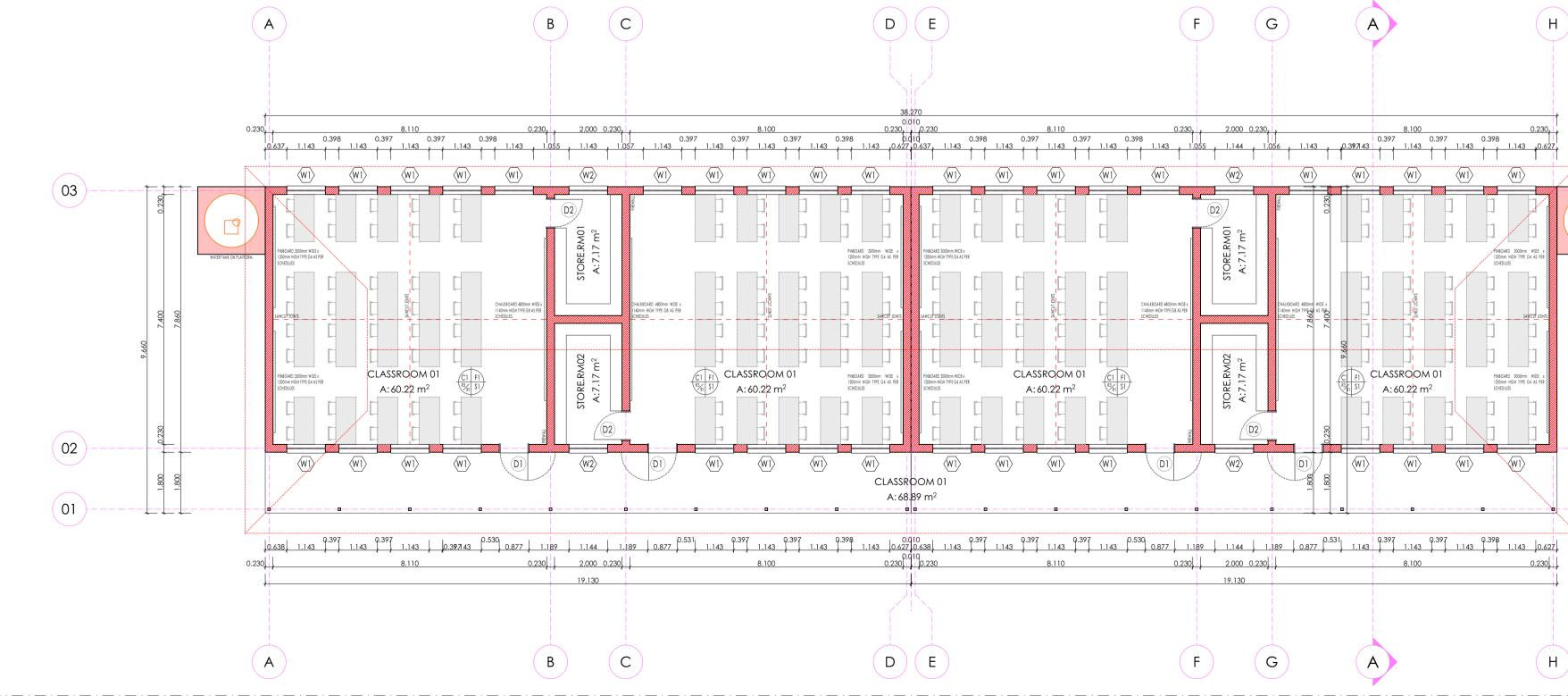
Insulation: SHALL EITHER BE: 1: where there are acoustic ceilings susspeded board, a heavy duty "Aluminium sisalation foil" shall be installed AND 2: where the steel work is exposed, a 50mm "FactoryBoard" manufactured from noncombustible glass fibres and thermo-setting resin binder supplied size 2400mm x 1200mm and 80kg/mÑ and finished with white metalized foil.

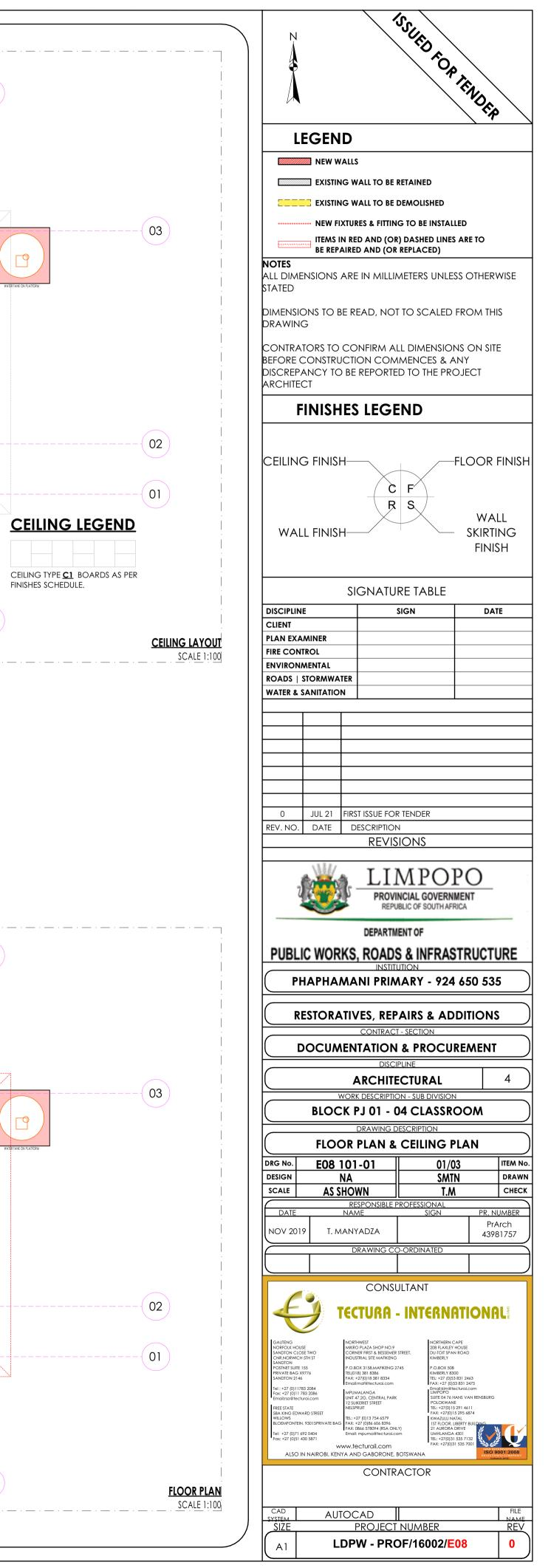
Galvanised Steel (GI) Gutter: 150mm Wide x 100mm Deep x 0.6mm Eaves Gutter of Commercial Grade Steel With Class Z275 Galvanising To Comply With SABS 934 or latest Revision Fixed To Painted Fibre Cement Fascia Board Together with standard accessories discharging into Rainwater Downpipes.

**Downpipe:** 110 x110 x 0.6mm Thick Commercial Grade Galvanised Steel Sheet With Class Z275 Galvanising To Comply With SABS 934 or Latest Revision to or built into walls or cast in concrete columns fixed to brickwork or steel including brackets and self-taping screws To Manufacturer Installation Instructions.

<u>Fascia board:</u> 250 x 10 mm Fibre- Cement Fascia/Barge Board, Screw Fixed To Truss Ends & Counter Batten With Countersunk Brass Screws. Prepare & Apply One Universal Undercoat & Two Coats Super Acrylic P.V.A.







#### FLOORS:

F1: PORCELAIN TILES - MATT (Corrosive Resistant & Anti-Slippery)

420 x420 11.5mm kilimanjaro floor tiles or similar approved by architects, fixed with adhesive, painted with tinted waterproof jointing compound. Grouting to be grey, tiles should have expansion joint and aluminium edging strip.

#### F2: PORCELAIN TILES -MATT

600 x 600 x10mm thick matt porcelain tile to comply with SABS 1449 laid on approved pattern by an approved specialist to comply with SABS 107 and approved adhesives and grout on screeds With Thickness/Specification in strict compliance to manufacturers instructions and SABS specification. Fittings to include, ribbed angle tiles where there is change of level & Movement Joints of 6mm Wide With Patent Aluminium Movement Joints Strips Consisting Of Synthetic Fibre Inserts Installed At Intervals As Per Manufacturer's Instruction. Colour and pattern to architects approval.

#### F3: CARPET TILES

500mm x 500mm , 100% PFX staple fibre carpet tiles To Comply With SABS 1419 (heavy commercial) consisting of fibres set out on waterproof vinyl backing and to comply with EN 1307 Wear Class 4 (heavy duty), laid with approved adhesive on 30mm thick cement screeds in strict compliance with manufacturer's instructions. Carpet tiles to conform to BS 4790 on fire rating, and DIN 54324 on wira test and ISO body test at less than 2Kv at 25% RH on static electricity. Colour and pattern to architects approval.

F4: CEMENT SAND SCREED 30mm thick polished cement sand screed with 13mm Stone Nominal aggregate for Topping to comply with SABS 1083 or latest revision for concrete.

#### F5: EXTERIOR MULTI COLOURED CONCRETE INTERLOCKING PAVERS

65mm thick multi-coloured concrete pavers laid on sand bedding to civil/structural engineer's specification in approved pattern and compacted to approval and grouted in strict accordance to manufacturer's specifications. All to be manufactured and installed in strict compliance to SABS 1058 or Latest Revision.

### F6: GRANOLITHIC FINISH

22 mm thick untinted Granolithic finish composed of one part cement, one part fine sand, two parts coarse sand and one part granite that would pass through a 5mm mesh sieve; laid by specialist in panels not exceeding 10m2. divided with approved brass dividing strips. All to be manufactured and installed in strict compliance to the latest SABS approved standards. Colour, pattern and aggregate size to architects approval.

#### F7: INTERLOCKING PAVERS (RIGID PAVING/VEHICULAR WAYS)

220mm x 197mm x 80 mm thick concrete interlocking pavers, 25 mpa, manufactured to SABS spec 1058, laid on sand bedding to civil/structural engineer's specification to a 'herringbone' pattern to the Architect's approval.

#### F8: SEMI FLEXIBLE VINLY SHEETING (CORROSIVE RESISTANT/ANTI-SLIPPERY)

2.5mm Thick Heavy Traffic Use, Corrosive Resistant & Anti-Slippery Vinyl Sheeting Semi-Flexible To Comply With SABS 586, With Static Dissipative Properties Throughout Thickness, Engineered for ESD or SD (anti-static) Protection Vinyl Sheet, Laid on Self -Levelled Smooth Screed glued with conducive adhesive To SABS 070 or Latest Revision In Accordance To Manufacturer's Instructions And Installed By Approved Specialist. Joints Shall be Welded as Per Manufacturer's Specifications With No more than 2mm Gap. Clean & Polish Floor In Compliance With SABS 1042. Colour To Architect Approval On Sample Presentation. Contractor to provide Certificate of Static Current Conductivity. Contractor to provide Certificate of Static Current Conductivity, Corrosive resistant & Anti-Slippery.

#### F9: GRAVEL FINISH ON SAND LAYER

32mm Gravel On Compacted Sand Layer Base as Per PSE Details Installed in All Duct Chambers Accommodating Sanitary Services.

#### SKIRTING:

S1: HARDWOOD OR EQUAL AND APPROVED

"Ex 75mm x 20mm Moulded Hardwood Skirting" to comply with SANS 1099, fixed to walls in long lengths with splayed heading joints and mitred coners with screws and plugs at centres not exceeding 600mm, and fixed with a 19mm x 19mm quadrant beading. The skirting to be vanished with 3No. coats of egg shell clear vanish to comply with SABS/SANS 381 type 1.

#### S2: CERAMIC TILE SKIRTING

600mm wide x 100mm high x 7mm thick matt porcelain tile to comply with SABS 1449 laid with approved adhesives and grout on 22mm thick screeds in strict compliance to manufacturers instructions and SABS specification, with cove base and straight tops. Complete with corner and top trims. Fittings to include, ribbed angle tiles where there is change of level. Colour and pattern to architects approval.

#### S3: CEMENT SAND SCREED

75 mm high x 20 mm thick hardened cement sand screed skirting coved at 50 mm dia. to form a continuous joint with the adjoining screed floor finish to PA's approval. All to be manufactured and installed in strict compliance With SABS 1083 or latest revision.

## WALL FINISHES:

R1: FACE BRICK FBX face brick in common running bond to comply with SABS 227 and forming part of the structural work.

R2: EMULSION (PVA) PAINT – FULL HEIGHT 2 no. coats of PVA matt finish emulsion paint to \$AB\$ 1586 applied on plastered surface primed and with 1 no. coat undercoat to \$AB\$ 681

#### grade1, in accordance to manufacturer's instructions.

R3:ALKYD (ENAMEL) PAINT 2 no. coats matt (egg shell) finish alkyd (enamel) paint to SABS 630, type 2 applied on plastered surfaces with 1 no coat alkali resistant plaster primer to SABS 1416 and 1 no. coat undercoat to SABS 681 grade1, in accordance to manufacturer's instructions.

#### R4: GLAZED CERAMIC WALL TILES / ENAMEL PAINT COMBO

Combination of; 600mm wide x 300mm x 7mm thick high glazed ceramic tiles To Specification "R5", laid on 15 mm thick plaster prepared to receive wall tiles fixed with approved adhesives and grout in compliance to manufacturer's specifications and government standard specifications laid from finish floor level to window level AND ENAMEL paint to specification "R3" To Comply with SABS 630 or latest revision applied from 2100 mm above finished floor level to ceiling height all in strict compliance to manufacturer's instructions. All to be manufactured and installed in strict compliance to the latest SABS Standards.

#### R5:CERAMIC WALL TILES - FULL HEIGHT

600mm x 300mm x 7mm thick high glazed ceramic tiles to Comply with SABS 22 or Latest revision, laid on 15 mm thick plaster prepared to receive wall tiles fixed with approved adhesives and grout in compliance to manufacturer's specifications and government standard specifications. Tiles to be laid to full ceiling height. All to be manufactured and installed in strict compliance SABS 22 Standard. All to be manufactured and installed in strict compliance SABS 22 Standard.

#### CEILING AND CORNICE:

#### C1: 9mm GYPSUM BOARDS FLUSH PLASTERED CEILINGS OR EQUAL AND APPROVED

"GypCeil Classic" gypsum plasterboard ceilingor EQUAL & APPROVED consisting of 1 layer Gyproc RhinoBoard 9mm (locally manufactured, ISO 9001 & 14001 certification, recycled paper content, Ecospecifier listing) fixed to timber brandering installed at maximum 300mm centers using Gyproc RhinoBoard Sharp Point Grabber Screws 32mm at maximum 150mm centers. Apply . Gyproc RhinoTape to all joints and skim the ceiling using Gyproc RhinoLite.

#### C2: FIBRE CEMENT BOARDS (H-JOINTED)

6.4mm thick GypCeil Prestige 5" fibre cement ceiling boards or **EQUAL & APPROVED** consisting of 1 layer Gyproc RhinoBoard 9 mm (locally manufactured, ISO 9001 & 14001 certification, recycled paper content, Ecospecifier listing, non-combustible to SANS 10177-5) fixed to EX 38mm x 50mm timber brandering installed at maximum 400mm centres using Gyproc RhinoBoard Sharp Point Grabber Screws 32mm at maximum 150mm centres with all necessary accessories, finished with 3 No. coats of super PVA external quality paint colour to PA's approval. Gyproc RhinoTape to all joints and skim the ceiling using Gyproc RhinoLite.

#### C3: PATENT SUSPENDED ACOUSTIC TILES OR EQUAL AND APPROVED

1200mm x 600mm X 15mm Gyproc Celotex Pin Perforated or Fine Fissured OR EQUAL & APPROVED laid into Donn ceiling grid and secured into place using Donn Hold Down Clips @ 200mm c/c. Donn Wall Angle M6 fixed to the perimeter wall using fixings at 300mm centres. Donn T38 FR Main Tees (0.4mm thickness, Z150 galv. coating, locally manufactured, recycled content, ISO 9001 & 14001 certification) at 1200 centres & Donn T38V (1200 long) Cross Tees at 600 centres. Suspend main tees @ 1200mm c/c using Donn Hanger Strap 19mm suitably fixed to the building structural members. Donn Galvanized Hanger Strap 19mm at maximum 150mm on both sides of the fire notch. All fire notches to be in line. Suspend all full length 1200 Cross Tees at their mid-point using Donn Hanger Strap 19mm suitably fixed to the building structural members. All to comply with latest SANS 803 including all necessary accessories and installed in strict accordance to manufacturer's specifications.

#### C4 EMULSION (PVA) PAINT OR EQUAL AND APPROVED

"Emulsion (PVA) Paint on Skimmed Plastered Slab" 3No. coats of PVA emulsion ceiling paint to latest SANS 1586 approved on 6mm thick light weight hemi-hydrate gypsum plaster on concrete slab soffit.

#### **ROOF COVERING AND INSULATION:**

ER1: EMBOSSED ROOFING SHEET (TWO SIDES)

Roofing Sheets: 0.58mm Thick concealed fixing roofing sheets manufactured from roll-formed from certified steel

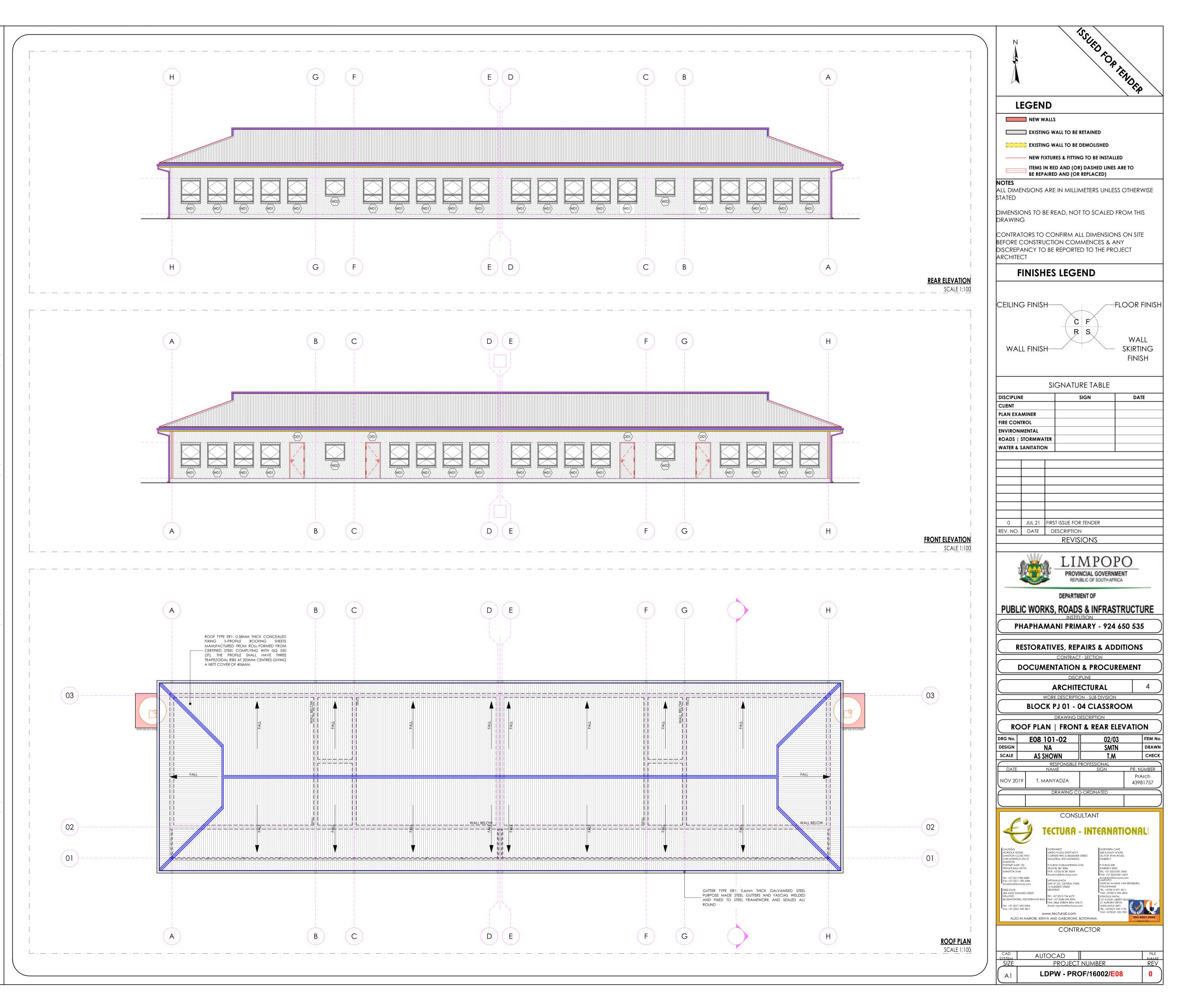
complying with ISQ 550 (3T). The profile shall have three trapezoidal ribs at 203mm centers giving a net cover of 406mm. The rib height shall be 41mm and provide capillary breaks. The male rib shall have spurs at 283mm centers to ensure a positive double interlocking action at side-laps. Each pan shall incorporate two stiffener ribs. Profiled roofsheets to be coated on both sides with "Global Coat" or "Chromadek Colour" and laid on structural timber/steel structure incorporating all necessary accessories such as flashings and eave closers in strict compliance to manufacturer's instructions.

Insulation: SHALL EITHER BE: 1: where there are acoustic ceilings susspeded board, a heavy duty "Aluminium sisalation foil" shall be installed AND 2: where the steel work is exposed, a 50mm "FactoryBoard" manufactured from noncombustible glass fibres and thermo-setting resin binder supplied size 2400mm x 1200mm and 80kg/mÑ and finished with white metalized foil.

Galvanised Steel (GI) Gutter: 150mm Wide x 100mm Deep x 0.6mm Eaves Gutter of Commercial Grade Steel With Class Z275 Galvanising To Comply With SABS 934 or latest Revision Fixed To Painted Fibre Cement Fascia Board Together with standard accessories discharging into Rainwater Downpipes.

**Downpipe:** 110 x110 x 0.6mm Thick Commercial Grade Galvanised Steel Sheet With Class Z275 Galvanising To Comply With SABS 934 or Latest Revision to or built into walls or cast in concrete columns fixed to brickwork or steel including brackets and self-taping screws To Manufacturer Installation Instructions.

Fascia board: 250 x 10 mm Fibre- Cement Fascia/Barge Board, Screw Fixed To Truss Ends & Counter Batten With Countersunk Brass Screws. Prepare & Apply One Universal Undercoat & Two Coats Super Acrylic P.V.A.



#### FLOORS:

F1: PORCELAIN TILES - MATT (Corrosive Resistant & Anti-Slippery)

420 x420 11.5mm kilimanjaro floor tiles or similar approved by architects, fixed with adhesive, painted with tinted waterproof jointing compound. Grouting to be grey, tiles should have expansion joint and aluminium edging strip.

#### F2: PORCELAIN TILES -MATT

600 x 600 x10mm thick matt porcelain tile to comply with \$AB\$ 1449 laid on approved pattern by an approved specialist to comply with SABS 107 and approved adhesives and grout on screeds With Thickness/Specification in strict compliance to manufacturers instructions and SABS specification. Fittings to include, ribbed angle tiles where there is change of level & Movement Joints of 6mm Wide With Patent Aluminium Movement Joints Strips Consisting Of Synthetic Fibre Inserts Installed At Intervals As Per Manufacturer's Instruction. Colour and pattern to architects approval.

#### F3: CARPET TILES

500mm x 500mm , 100% PFX staple fibre carpet tiles To Comply With SABS 1419 (heavy commercial) consisting of fibres set out on vaterproof vinyl backing and to comply with EN 1307 Wear Class 4 (heavy duty), laid with approved adhesive on 30mm thick cement screeds in strict compliance with manufacturer's instructions. Carpet tiles to conform to BS 4790 on fire rating, and DIN 54324 on wira test and ISO body test at less than 2Kv at 25% RH on static electricity. Colour and pattern to architects approval.

#### 4: CEMENT SAND SCREED

30mm thick polished cement sand screed with 13mm Stone Nominal aggregate for Topping to comply with SABS 1083 or latest revision for concrete.

#### **F5: EXTERIOR MULTI COLOURED CONCRETE INTERLOCKING PAVERS**

65mm thick multi-coloured concrete pavers laid on sand bedding to civil/structural engineer's specification in approved pattern and compacted to approval and grouted in strict accordance to manufacturer's specifications. All to be manufactured and installed in strict compliance to SABS 1058 or Latest Revision.

#### F6: GRANOLITHIC FINISH

22 mm thick untinted Granolithic finish composed of one part cement, one part fine sand, two parts coarse sand and one part granite that would pass through a 5mm mesh sieve; laid by specialist in panels not exceeding 10m2. divided with approved brass dividing strips. All to be manufactured and installed in strict compliance to the latest SABS approved standards. Colour, pattern and aggregate size to architects approval.

#### 7: INTERLOCKING PAVERS (RIGID PAVING/VEHICULAR WAYS)

220mm x 197mm x 80 mm thick concrete interlocking pavers, 25 mpa, manufactured to SABS spec 1058, laid on sand bedding to civil/structural engineer's specification to a 'herringbone' pattern to the Architect's approval.

#### F8: SEMI FLEXIBLE VINLY SHEETING (CORROSIVE RESISTANT/ANTI-SLIPPERY)

2.5mm Thick Heavy Traffic Use, Corrosive Resistant & Anti-Slippery Vinyl Sheeting Semi-Flexible To Comply With SABS 586, With Static Dissipative Properties Throughout Thickness, Engineered for ESD or SD (anti-static) Protection Vinyl Sheet, Laid on Self -Levelled Smooth Screed glued with conducive adhesive To SABS 070 or Latest Revision In Accordance To Manufacturer's Instructions And Installed By Approved Specialist. Joints Shall be Welded as Per Manufacturer's Specifications With No more than 2mm Gap. Clean & Polish Floor In Compliance With SABS 1042. Colour To Architect Approval On Sample Presentation. Contractor to provide Certificate of Static Current Conductivity. Contractor to provide Certificate of Static Current Conductivity, Corrosive resistant & Anti-Slippery.

#### F9: GRAVEL FINISH ON SAND LAYER

32mm Gravel On Compacted Sand Layer Base as Per PSE Details Installed in All Duct Chambers Accommodating Sanitary Services.

#### SKIRTING:

S1: HARDWOOD OR EQUAL AND APPROVED

"Ex 75mm x 20mm Moulded Hardwood Skirting" to comply with SANS 1099, fixed to walls in long lengths with splayed heading joints and nitred coners with screws and plugs at centres not exceeding 600mm , and fixed with a 19mm x 19mm quadrant beading. The skirting to be anished with 3No. coats of egg shell clear vanish to comply with SABS/SANS 381 type 1.

#### S2: CERAMIC TILE SKIRTING

600mm wide x 100mm high x 7mm thick matt porcelain tile to comply with SAB\$ 1449 laid with approved adhesives and grout on 22mm thick screeds in strict compliance to manufacturers instructions and SABS specification, with cove base and straight tops. Complete with corner and top trims. Fittings to include, ribbed angle tiles where there is change of level. Colour and pattern to architects approval.

#### S3: CEMENT SAND SCREED

5 mm high x 20 mm thick hardened cement sand screed skirting coved at 50 mm dia. to form a continuous joint with the adjoining screed floor finish to PA's approval. All to be manufactured and installed in strict compliance With SABS 1083 or latest revision.

### WALL FINISHES:

R1: FACE BRICK FBX face brick in common running bond to comply with SABS 227 and forming part of the structural work.

R2: EMULSION (PVA) PAINT - FULL HEIGHT no, coats of PVA matt finish emulsion paint to SABS 1586 applied on plastered surface primed and with 1 no, coat undercoat to SABS 68

#### grade1, in accordance to manufacturer's instructions.

R3:ALKYD (ENAMEL) PAINT no. coats matt (egg shell) finish alkyd (enamel) paint to SABS 630, type 2 applied on plastered surfaces with 1 no coat alkali resistant laster primer to SABS 1416 and 1 no. coat undercoat to SABS 681 grade1, in accordance to manufacturer's instructions.

#### R4: GLAZED CERAMIC WALL TILES / ENAMEL PAINT COMBO

ombination of; 600mm wide x 300mm x 7mm thick high glazed ceramic tiles To Specification "R5", laid on 15 mm thick plaster prepared receive wall tiles fixed with approved adhesives and grout in compliance to manufacturer's specifications and government standard specifications laid from finish floor level to window level AND ENAMEL paint to specification "R3" To Comply with SABS 630 or latest revision applied from 2100 mm above finished floor level to ceiling height all in strict compliance to manufacturer's instructions. All to be manufactured and installed in strict compliance to the latest SABS Standards.

#### R5:CERAMIC WALL TILES - FULL HEIGHT

600mm x 300mm x 7mm thick high glazed ceramic tiles to Comply with SABS 22 or Latest revision, laid on 15 mm thick plaster prepared to receive wall tiles fixed with approved adhesives and grout in compliance to manufacturer's specifications and government standard specifications. Tiles to be laid to full ceiling height. All to be manufactured and installed in strict compliance SABS 22 Standard. All to be manufactured and installed in strict compliance SABS 22 Standard.

#### **CEILING AND CORNICE:**

C1: 9mm GYPSUM BOARDS FLUSH PLASTERED CEILINGS OR EQUAL AND APPROVED

GypCeil Classic" gypsum plasterboard ceilingor EQUAL & APPROVED consisting of 1 layer Gyproc RhinoBoard 9mm (locally manufactured, 30 9001 & 14001 certification, recycled paper content, Ecospecifier listing) fixed to timber brandering installed at maximum 300mm centers using Gyproc RhinoBoard Sharp Point Grabber Screws 32mm at maximum 150mm centers. Apply . Gyproc RhinoTape to all joints and skim he ceiling using Gyproc RhinoLite.

#### C2: FIBRE CEMENT BOARDS (H-JOINTED)

6.4mm thick GypCeil Prestige 5" fibre cement ceiling boards or EQUAL & APPROVED consisting of 1 layer Gyproc RhinoBoard 9 mm (locally nanufactured, ISO 9001 & 14001 certification, recycled paper content, Ecospecifier listing, non-combustible to SANS 10177-5) fixed to EX 38mm x 50mm timber brandering installed at maximum 400mm centres using Gyproc RhinoBoard Sharp Point Grabber Screws 32mm at naximum 150mm centres with all necessary accessories, finished with 3 No. coats of super PVA external quality paint colour to PA's approval. Gyproc RhinoTape to all joints and skim the ceiling using Gyproc RhinoLite.

#### C3: PATENT SUSPENDED ACOUSTIC TILES OR EQUAL AND APPROVED

200mm x 600mm X 15mm Gyproc Celotex Pin Perforated or Fine Fissured OR EQUAL & APPROVED laid into Donn ceiling grid and secured to place using Donn Hold Down Clips @ 200mm c/c. Donn Wall Angle M6 fixed to the perimeter wall using fixings at 300mm centres. Donn T38 FR Main Tees (0.4mm thickness, Z150 galv. coating, locally manufactured, recycled content, ISO 9001 & 14001 certification) at 1200 entres & Donn T38V (1200 long) Cross Tees at 600 centres. Suspend main tees @ 1200mm c/c using Donn Hanger Strap 19mm suitably fixed o the building structural members. Donn Galvanized Hanger Strap 19mm at maximum 150mm on both sides of the fire notch. All fire notches to be in line. Suspend all full length 1200 Cross Tees at their mid-point using Donn Hanger Strap 19mm suitably fixed to the building structural members. All to comply with latest SANS 803 including all necessary accessories and installed in strict accordance to manufacturer's specifications.

#### C4 EMULSION (PVA) PAINT OR EQUAL AND APPROVED

Emulsion (PVA) Paint on Skimmed Plastered Slab" 3No. coats of PVA emulsion ceiling paint to latest SANS 1586 approved on 6mm thick light veight hemi-hydrate gypsum plaster on concrete slab soffit.

#### **ROOF COVERING AND INSULATION:**

ER1: EMBOSSED ROOFING SHEET (TWO SIDES)

Roofing Sheets: 0.58mm Thick concealed fixing roofing sheets manufactured from roll-formed from certified steel complying with ISQ 550 (31). The profile shall have three trapezoidal ribs at 203mm centers giving a net cover of 406mm. The rib height shall

be 41mm and provide capillary breaks. The male rib shall have spurs at 283mm centers to ensure a positive double interlocking action at side-laps. Each pan shall incorporate two stiffener ribs. Profiled roofsheets to be coated on both sides with "Global Coat" or "Chromadek Colour" and laid on structural timber/steel structure incorporating all necessary accessories such as flashings and eave closers in strict compliance to manufacturer's instructions.

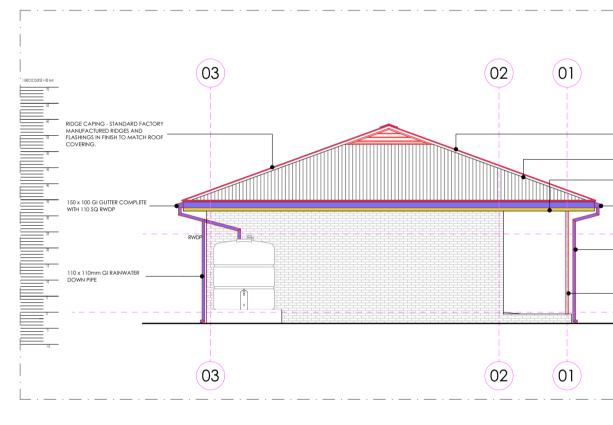
Insulation: SHALL EITHER BE: 1: where there are acoustic ceilings susspeded board, a heavy duty "Aluminium sisalation foil" shall be installed AND 2: where the steel work is exposed, a 50mm "FactoryBoard" manufactured from noncombustible glass fibres and thermo-setting resin binder supplied size 2400mm x 1200mm and 80kg/mÑ and finished with white metalized foil.

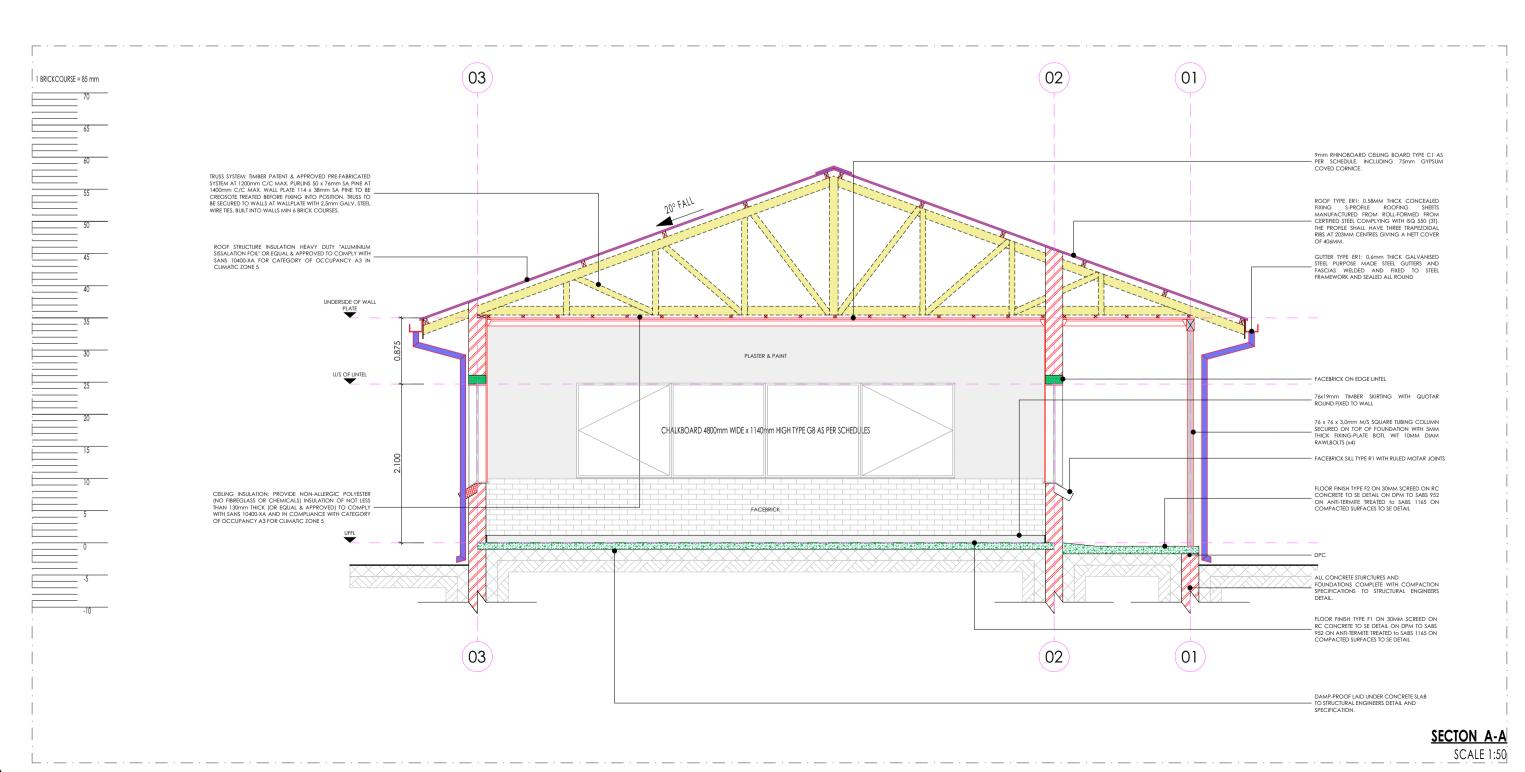
Galvanised Steel (G) Gutter: 150mm Wide x 100mm Deep x 0.6mm Eaves Gutter of Commercial Grade Steel With Class Z275 Galvanising To Comply With SABS 934 or latest Revision Fixed To Painted Fibre Cement Fascia Board Together with standard accessories discharging into Rainwater Downpipes.

Downpipe: 110 x110 x 0.6mm Thick Commercial Grade Galvanised Steel Sheet With Class Z275 Galvanising To Comply With SABS 934 or Latest Revision to or built into walls or cast in concrete columns fixed to brickwork or steel including brackets and self-taping screws To Manufacturer Installation Instructions.

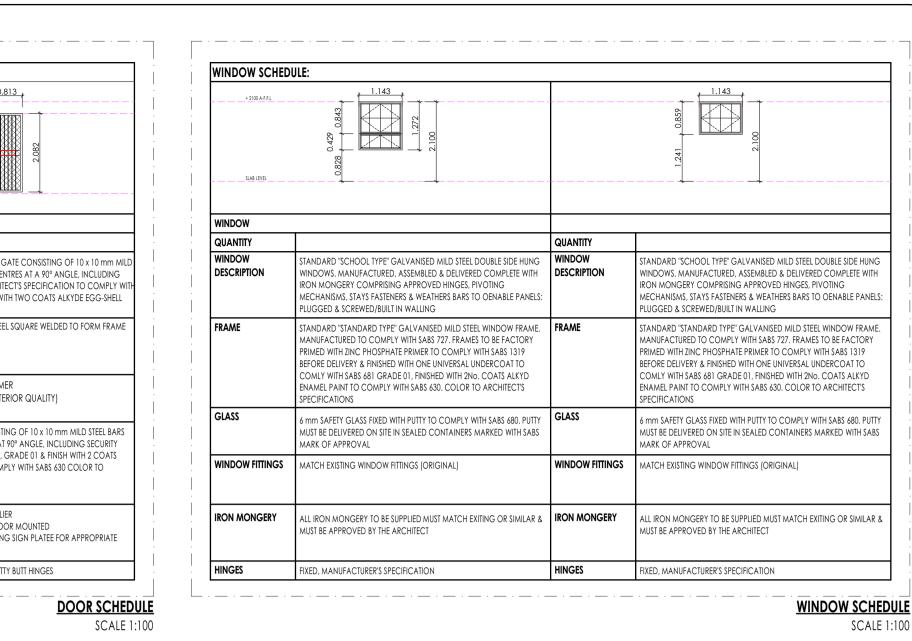
Fascia board: 250 x 10 mm Fibre- Cement Fascia/Barge Board, Screw Fixed To Truss Ends & Counter Batten With Countersunk Brass Screws. Prepare & Apply One Universal Undercoat & Two Coats Super Acrylic P.V.A.

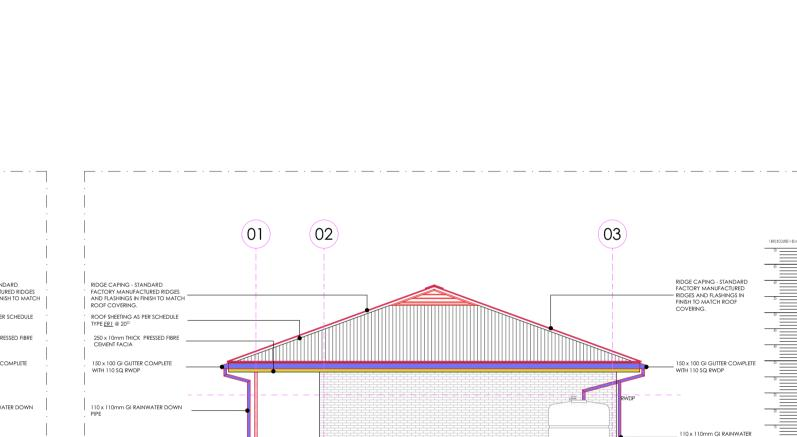
DOOR SCHEDULE			
	+ 2100 A-F.F.L		+ 2125 A-F.F.L
EXTERIOR DOOR	<b>•</b>	BURGLAR DOOR (SING	GLE)
QUANTITY		QUANTITY	
DOOR DESCRIPTION	813 x 2032 x 44 mm THICK HEAVY DUTY EXTERIOR QUALIY HORIZONTALLY SLATTED DOUBLE SIDED SALIGNA DOOR FITTED TO COMPLY WITH SABS 545 EXTERIOR GRADE OR LATEST REVISION.	DOOR DESCRIPTION	PAINTED GALVANISED MILD STEEL G. STEEL BARS PLACED AT 100 mm CEN SECURITY MESH. COLOR TO ARCHITE SABS 681, GRADE 01 AND FINISH WIT PAINT TO COMPLY WITH SABS 630
FRAME	STANDARD 1.6 mm IN DOUBLE REBATE PRESSED MILD STEEL DOOR FRAME WITH WALL MATCHING PROFILE IN COMPLIANCE WITH SABS 1129 OR THE LATEST VERSION COMPLETE WITH LUGS & FIXTURES TO ACCOMODATE 840 x 1910 DOOR LEAF	FRAME	50 x 50 mm GALVANISED MILD STEEL
FRAME FINISH	WASHABLE ENAMEL PAINT FINISH AS PER SABS 723 FOR PRIMER, SABS 681 FOR UNDERCOAT & SABS 630 TYPE 02 FOR FINISH COAT. COLOR TO ARCHITECT'S APPROVAL	FRAME FINISH	1 x COAT ZINC CHROMATE PRIME 2 x COATS GLOSS ENAMEL ( EXTER
DOOR FINISH	APPLY 3NO. CLEAR EGGSHELL VARNISH FOR INTERIOR TO COMPLY WITH SABS 887 TYPE 01, THIN DOWN FIRST COART WITH MINERAL TURPENTINE AS PER MANUFACTURER INSTRUCTIONS, ALLOWING EACH COAT TO DRY OVERNIGHT, APPLY WOOD PRESERVATIVE TO EXPOSED EXTERIOR WOOD TO SATURTE THE SURFACE, WITH EACH COAT SOAKING IN BEFORE FURTHER COATS, APPLY UNTIL NO FURTHER SOAKING TAKES PLACE	FRAME FINISH	PAINTED MILD STEEL GATE CONSISTIN PLACED AT 100 mm AT CENTRES AT 5 MESH, TO COMPLY WITH SABS 681, G ALKYDE EGG-SHELL PAINT TO COMPL ARCHITECT'S SPECIFICATION
IRON MONGERY	APPROVED LOCKSET AS PER SUPPLIER DOOR STOP - POLISHED BRASS FLOOR MOUNTED APPROVED ALUMINIUM ENGRAVING SIGN PLATEE FOR APPROPRIATE ROOMS	IRON MONGERY	APPROVED LOCKSET AS PER SUPPLIE DOOR STOP - POLISHED BRASS FLOO APPROVED ALUMINIUM ENGRAVING ROOMS
HINGES	3 No. STAINLESS STEEL MEDIUM DUTTY BUTT HINGES	HINGES	3 No. STAINLESS STEEL MEDIUM DUTTY

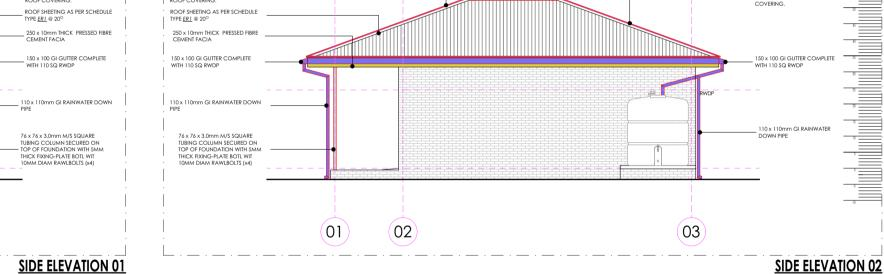




SCALE 1:100







**SANITARY SCHEDULE** WC'S URINALS & SHOWER

Z1: CERAMIC STANDARD WC (CC)- CONCEALED CISTERN blank flush plate.

Z2: CERAMIC PARAPLEGIC WC

**Z3: CERAMIC PARAPLEGIC WC** (CC)- CONCEALED CISTERN suitable extension lever, blank flush plate & offset push button for parapleaic access

Z4: CERAMIC STANDARD WC (BACK INLET) Vitreous china 900 outlet, back inlet pan to comply with SABS 497. Fitted complete with Back inlet exposed flush-valve complete with all necessary fittings as per manufacturer's specifications and applicable SABS standards. Flush valve to be fitted with suitable extension lever.

**Z5: CERAMIC STANDARD WC (CC)** 

Z4: CERAMIC WALL HUNG URINAL wall hang bowl urinal to comply with SABS 497. Supplied with suitable 38mmCP domical grating, CP top inlet spreader an two hanger brackets and fitted with exposed flush-valve, and suitable bottle trap chrome finish as per manufacturer's specifications and applicable SABS

SO1: SHOWER

fittina in corner position fitted with Shower set and complying with SABS 226 comprising of approved: • Glazed Shower Cubicle with access door as per standard supply from manufacturer and sized to fit space configuration Overhead shower arm with wall flange. Chrome Plated Shower Head with ball jointed connector

#### WASH-HAND BASIN

B1: WHB & MIXER TAP basin waste, 365/40 CP Bottle Trap, mounting kit and angle valves.

B3: WHITE GLAZED PORCELAIN WHB (VANITY)

accordance to manufacture's specification B4: SMALL BASIN & 2 TAPSTRAY & SHOWER SET (FOR WORKSHOPS)

s china size 455x290mm wash basin to comply with SABS 497 in 2-tap hole configuration supplied with integrated overflow and chainstay hole with; 2Nc pillar taps, chrome plated anti-theft plug with spindle plug, slotted basin waste, chrome plated Bottle Trap, mounting kit and angle valves with 400mm lor flexible inlets supplied with all necessary pipe connections. All brackets and fixing accessories in strict accordance to the manufacturer's specifications. B5: H/DUTY BASIN & 1No. TAP (FOR LABS)

Ceramic fire clay 560x405mm rectangular heavy duty basin in one taphole configuration to comply with SABS 497 and RHS hole plugged and fitted with INc pillar tap, Chrome Plated anti-theft plug with spindle plug, slotted basin waste, chrome plated Bottle Trap, mounting kit and angle valves with 400mm long flexible inlets supplied with all necessary pipe connections. Fitted to wall using 2No. Semi-concealed cast iron brackets in accordance to the manufacturer's

B6: MEDIC BASIN & FIITINGS (SICK BAY) Vireous china S10 x 420mm semi rounded lavatory basin to comply with SABS 497, in two tap hole configuration fitted with; 2 No.chrome plated Elbow action Vireous china S10 x 420mm semi rounded lavatory basin to comply with SABS 497, in two tap hole configuration fitted with; 2 No.chrome plated 2000 pillar-tap, with . turn ceramic disc head and blue & Red indicators water applications and flanged backnut, chrome plated waste, chrome plated 32mm standing overflow tube, chrome plated Bottle Trap supplied with all necessary pipe connections. Fixed with concealed wall bracket in accordance to t manufacturer's specifications. Combination of sanitaryware, accessories and general fittings comprising of:

 Mirror type K2. Paper towel dispenser K8 and bin type K3. Soap dispenser type K9 • Splashback comprising 2no. rows of wall tile finish type R5 as per finishes schedule and grout in compliance to manufacturer's specifications and government standard specifications. Installation heights as indicated in the drawings.

SINKS:

X1: STAINLESS STEEL SINK and supplied with suitable assessories in accordance to manufacturer's specifications. Sink installation height = 900mm AFFL. X2: STAINLESS STEEL SINK

Stainless steel 1500 x 457mm inset double end bowl with recessed drainage ledge and folded edges. Bowl to be fitted to kitchen cupboard (cupboard elsewhere measured), Grade 304 (18/10) Stainless Steel sink to comply with SABS 906 fitted with: Approved Sink mixer- wall tape, with chrome plated overarm swivel Outlet, adjustable wall flanges and supplied with suitable acesories in accordance to manufacturer's specifications. Sink installation height = 900mm AFFI X3: CERAMIC SINK Ceramic fireclay 435 x 335 x 180 mm rectangular laboratory sink without overflow, with a centre end waste outlet, fitted to the wall on two semi-concealer brackets supplied with all necessary accessories (all to be acid resistant

X4: SINGLE WASH TROUGH (inset) & 2 no. TAPS

X5: DOUBLE WASH TROUGH (inset) & 2 no. TAPS

piece at height of 915mm AFFL

# SANITARY ACCESSORIES

K1: SS TOILET ROLL HOLDER- 2 ROLL ndard stainless steel toilet roll holder (2 roll) 153mm width x 270mm high 275mm depth Toilet Roll Holder manufactured from 18/10 Stainless Steel, surface Sa finish, including screws and dowels and all other necessary accessories in accordance to manufacturer's specifications. K2: GLASS MIRROR Smm thick clear float glass silver-backed mirror, size 450x900mm height with polished bevelled edges 4 times holed for and fixed, with chromium plated dom headed mirror screws K3: SS WASTE BIN

328W x 826H x 203D Waste bin manufactured From 18/10 Stainless steel, Surface Satin Finish, Material Thickness 1.5mm, including Screws, dowels and all necessar accessories in accordance to manufacturer's specifications. K4: SANITARY BIN (PLASTIC)

## manufacturer's specifications.

SCALE 1:100

K5: SOAP HOLDER Single semi-recessed ceramic soap dish Complete with all necessary accessories and installed in accordance to manufacturer's specifications. K6: WALL GRAB RAILS-PARAPLEGIC Stainless steel 914 x 90 x 32mm diameter wall (rear) grab rail, in satin polished finish complete with SS fixing screws and plastic wall plugs. Installed as per manufacturer's instructions.

K7: GRAB RAILS (RIGHT/LEFT HAND)-PARAPLEGIC and plastic wall plugs. Installed as per manufacturer's instructions

K8: PAPER TOWEL DISPENSE

installed in accordance to manufacturer's specifications. K9: SOAP DISPENSER/DISH- WALL MOUNTED

manufacturer's specifications. K10: ALUMINIUM COAT HOOKS (Multirack) with Screws

K11: HAND DRYER (Hands free) As per Electrical Engineers specification

K12: TOWEL RAIL

architect's drawing. K13: SHOWER CURTAIN RAIL (straight)

# GENERAL FIXTURES

G1: DOOR PROTECTOR 200mm wide uPVC Door Protector manufactured in high impact resistant rigid uPVC (Colour Grey) and cut to suit door width from 3m length, installed strictly accordance to manufacturer's specifications. Installation height 900mm above FFL, or as specified. G2: PROJECTOR SCREEN Pull down PVC screen size 2440 x 1850mm (viewing area 2340 x 1750mm) with wall-mounted code \$C0400 Keystone Brackets Adjustable Set of 2, size 300mm. To be supplied complete with all accessories, and fitted in strict accordance with manufactures instructions. G3: PINBOARD 1500W X 1000H Pinboard size 1000mm H x 1500mm W comprising of laminated soft board core pinning material beaded all round with anodised aluminium channel surroun mitred at the corners. To be fitted complete with fixing brackets, screws and wall plugs at 900mm above floor level. G4: PINBOARD 3000W X 1200H Pinboard size 1200mm H x 3000mm W comprising of laminated soft board core pinning material beaded all round with anodised aluminium channel surrour mitred at the corners. To be fitted complete with fixing brackets, screws and wall plugs at 900mm above floor level <u>G5: WINDOW NORMAL BLINDS(vertical fabric)</u> 27 mm vertical deco blinds with anodised aluminium headrail fitted with colour coordinated insert. All runners o be wheeled and fitted with individual clute mechanism. All runners to be connected by stainless steel links. Tilt mechanism to be operated by a nylon ball chain with a reduction gear inside a fully enclose cap. Blinds to be face fixed (fixed over the window opening) by means of concealed type fixing brackets. G6: FLOOR DRAIN Cast iron flat type full-flow outlets size 110 mm diameter with centre bolt, , including connections to downpipes. G7: SS FLOOR EXPANSION JOINT COVER Co-extruded heavy-duty stainless steel movement joint strip, with polyurethane infill (colour grey). To be installed within the tile surface over the 20mm expansion joints, in accordance to the manufacturer's specifications. G8: CHALKBOARDS- GREEN SURFACE COLOUR

system 1000 standard WRITEBOARD or EQUAL & APPROVED vitreous enamelled steel utility school chalkboards wall-mounted size 4800mm x 1140mm higt manufactured in accordance with SABS Standard CKS 36/2004 Edition 4 and suitable for Class 1: Heavy Duty applications, as defined therein. Enamel steel Utili chalk board surfaces to be matt and finely structured, olive green in colour (Vitrex Colour Reference - Chalk Board Green LM1797/2), supplied complete with ntegral anodised aluminium chalk rail (ACR), fixing components and secured in position to brickwork. The Chalk boards are to be fixed in position strictly ir accordance with the manufacturer's instructions

Vitreous ching 90° outlet WC or equal and approved top inlet closed rim back-to-wall pan. Floor Mounted to comply with SABS 497 & Fitted with "Ic Thermoset Plastic Seat", Fitted with Concealed Flushing Cistern for WC 6-7 litres adjustable with small discharae valve access pneumatic discharae val Installed with dual flush ability & complete with all necessary fittings to manufacturer's specification and applicable SABS standards. Flush valve to be fitted with

itreous china 900 outlet or equal and approved, top inlet closed rim back-to-wall pan to comply with SABS 497. Fitted with Cistern Installed complete with c necessary fittings to manufacturer's specification and applicable SABS standards. Flush valve to be fitted with suitable extension lever.

Vitreous china 900 outlet WC or equal and approved top inlet closed rim back-to-wall pan, Floor Mounted to comply with SABS 497 & Fitted with "Jac Thermoset Plastic Seat". Fitted with Concealed Flushing Cistern for WC 6-7 litres adjustable with small discharge valve access pneumatic discharge valve Installed with dual flush ability & complete with all necessary fittings to manufacturer's specification and applicable SABS standards. Flush valve to be fitted with

/itreous china 90o outlet, back inlet pan to comply with SABS 497. Fitted complete with matching 7 litre pushbutton top dual flush cistern fitted with quality approved heavy duty thermoset lid, seat and complete with all necessary fittings as per manufacturer's specifications and applicable SABS standards.

mm thick Enamelled steel shower tray size 900x900x160 mm manufactured with anti slip pattern, with rounded internal corners, and 38 mm BSP grated waste

• Chrome Plated Bath/shower diverter mixer-wall type with sliding wall flanges and concealed connections adjustable from 178 mm to 203 mm centres. Shower tray to be recessed 50 mm into a 100mm high concrete plinth with exposed plinth face tiled.

ous china size 560 x 415mm rounded 'Tuscany', OR EQUAL AND APPROVE basin to comply with SABS 497 with single tapho configuration supplied with integrated overflow and chainstay hole through the centre semi-punched supplied with a 'Tuscany' pedestal and fitted with 1N 'Cobra Watertech' 15mm chrome pushbutton demand pillar tap with flanged backnut (code KM2.102) metering tap, 309-32 CP anti-theft plug with spindle, 308

B2: DISABLED BASIN 420mm semi rounded lavatory basin to comply with SABS 497, in two tap hole configuration fitted with; 2 No.chrome plated Elbow action pillar-tap, with 1/4 turn ceramic disc head and blue & Red indicators water applications and flanged backnut, chrome plated waste, chrome plated 32 mm standing overflow tube, chrome plated Bottle Trap supplied with all necessary pipe connections. Fixed with concealed wall bracket in accordance to th

imic fireclay size 450x350mm oval self-rimming vanity basin to comply with SABS 497 in one tap hole configuration supplied without overflow and fitted with INo. chrome plated tap with flanged backnut (code KM2.102) metering tap, mounting kit and angle valves 400mm long flexible inlets and chrome plated bottle trap supplied with all necessary pipe connections. Basin mounted on cabinet or vanity slab with silicon sealant between contact areas in stric

Stainless steel 1000 x 457mm inset single end bowl with recessed drainage ledge and folded edges. Bowl to be fitted to kitchen cupboard (cupboard elsewi measured), Grade 304 (18/10) Stainless Steel sink to comply with SABS 906 fitted with: Approved Sink mixer- wall type, chrome plated swivel Outlet, adjustab

x 500mm Inset washtrough, manufactured from grade 18/10 SS, stainless steel with radiused internal corners and provision for a 40mm dia, outlet. Fitter with Approved 2No. CP bibtaps - plain extended chrome plated, complete with sliding wall flanges, Un-slotted sink waste with back nut, plug with stirrup, cha and stay. CP, 'P' trap, with deep seal and cleaning eye. Rough brass. Sink installation height = 900mm AFFL. Cut out size 535 x 425mm.

0 x 553 x 260mm Double bowl wall hung washtub manufactured from grade 304 (18/10) SS, radiused internal corners and provision for a 40mm dia. outlet fitted with: Approved 2no wall type bibtaps, with Swivel Outlet, adjustable wall flanges and exposed adjustable connections. CP. Un-slotted sink waste with bac nut and plug with stirrup. CP, Double drain black rubber deep seal 'P'-Trap. Sink mounted on 2no. 25mm square SS gallow brackets, front leg and adjustable fo

1 x 320mm x 600mm Plastic Sanitary Pedal Bin with capacity of 100 Liners per pack Complete with all necessary accessories and installed in accordance to

stainless steel 1018 x 90 x 32mm diameter right/left hand side toilet grab rail with 450mm high centre flange, in satin polished finish complete with \$\$ fixing screw

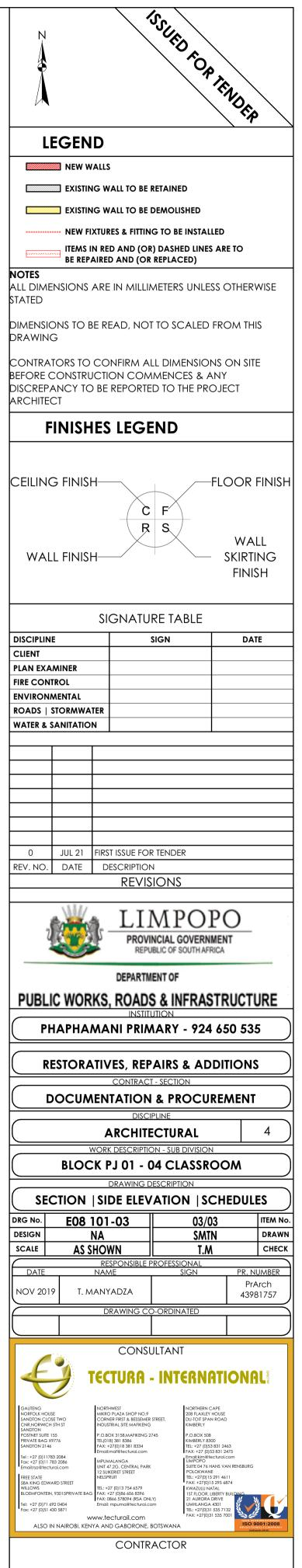
350mmWx365mmHx230mmD tear and dry paper hand towel dispenser in stainless steel. Complete with screws, locking key, and all necessary accessories and

115W x 270H x 110D Stailess steel Hands Free soap dispenser. Complete with screws, locking key, and all necessary accessories and installed in accordance

820mm Wide x 220mm High x 90mm High Aluminium Multi-rack Hat and Coat Hook in multi-track two Hooks Configuration With Anodised Silver Finish Comple

55mm dia. Polished 900mm long towel rail complete with all necessary accessories in accordance to manufacturer's specifications. Installation height as per

20mm dia. standard chromium plated shower curtain rail 1300mm long with flanged ends and screws CP fixing height as per PA's drawing.



AUTOCAD PROJECT NUMBER LDPW - PROF/16002/E08

## F1: FULLY FLEXIBLE TILES (Corrosive Resistant & Anti-Slippery)

300 x 300 x 2.0mm thick (colour type to architects approval), OR EQUAL AND APPROVED, quartz reinforced semi-flexible vinyl floor tiles to SABS Specification 581: 1992 (or later revision), and laid to SABS 070 (or later revision) and in accordance to manufacturer's specifications on cement screed subfloor. Fittings to include, ribbed angle tiles where there is change of level & Movement Joints of 6mm Wide With Patent Aluminium Movement Joints Strips Consisting Of Synthetic Fibre Inserts Installed At Intervals As Per Manufacturer's Instruction. Colour and pattern to architects approval. <u>F2: PORCELAIN TILES -MATT</u> 600 x 600 x10mm thick matt porcelain tile to comply with SABS 1449 laid on approved pattern by an approved specialist to comply with

SABS 107 and approved adhesives and grout on screeds With Thickness/Specification in strict compliance to manufacturers instructions and SABS specification. Fittings to include, ribbed angle tiles where there is change of level & Movement Joints of 6mm Wide With Patent Aluminium Movement Joints Strips Consisting Of Synthetic Fibre Inserts Installed At Intervals As Per Manufacturer's Instruction. Colour and pattern to architects approval.

#### F3: CARPET TILES

500mm x 500mm , 100% PFX staple fibre carpet tiles To Comply With SABS 1419 (heavy commercial) consisting of fibres set out on waterproof vinyl backing and to comply with EN 1307 Wear Class 4 (heavy duty), laid with approved adhesive on 30mm thick cement screeds in strict compliance with manufacturer's instructions. Carpet tiles to conform to BS 4790 on fire rating, and DIN 54324 on wira test and ISO body test at less than 2Kv at 25% RH on static electricity. Colour and pattern to architects approval.

#### F4: CEMENT SAND SCREED

30mm thick polished cement sand screed with 13mm Stone Nominal aggregate for Topping to comply with SABS 1083 or latest revision for concrete.

#### F5: EXTERIOR MULTI COLOURED CONCRETE INTERLOCKING PAVERS

65mm thick multi-coloured concrete pavers laid on sand bedding to civil/structural engineer's specification in approved pattern and compacted to approval and grouted in strict accordance to manufacturer's specifications. All to be manufactured and installed in strict compliance to SABS 1058 or Latest Revision.

#### F6: GRANOLITHIC FINISH

22 mm thick untinted Granolithic finish composed of one part cement, one part fine sand, two parts coarse sand and one part granite that would pass through a 5mm mesh sieve; laid by specialist in panels not exceeding 10m2. divided with approved brass dividing strips. All to be manufactured and installed in strict compliance to the latest SABS approved standards. Colour, pattern and aggregate size to architects approval.

#### F7: INTERLOCKING PAVERS (RIGID PAVING/VEHICULAR WAYS)

220mm x 197mm x 80 mm thick concrete interlocking pavers, 25 mpa, manufactured to SABS spec 1058, laid on sand bedding to civil/structural engineer's specification to a 'herringbone' pattern to the Architect's approval.

#### F8: SEMI FLEXIBLE VINLY SHEETING (CORROSIVE RESISTANT/ANTI-SLIPPERY)

2.5mm Thick Heavy Traffic Use, Corrosive Resistant & Anti-Slippery Vinyl Sheeting Semi-Flexible To Comply With SABS 586, With Static Dissipative Properties Throughout Thickness, Engineered for ESD or SD (anti-static) Protection Vinyl Sheet, Laid on Self -Levelled Smooth Screed glued with conducive adhesive To SABS 070 or Latest Revision In Accordance To Manufacturer's Instructions And Installed By Approved Specialist. Joints Shall be Welded as Per Manufacturer's Specifications With No more than 2mm Gap. Clean & Polish Floor In Compliance With SABS 1042. Colour To Architect Approval On Sample Presentation. Contractor to provide Certificate of Static Current Conductivity. Contractor to provide Certificate of Static Current Conductivity, Corrosive resistant & Anti-Slippery.

#### F9: GRAVEL FINISH ON SAND LAYER

32mm Gravel On Compacted Sand Layer Base as Per PSE Details Installed in All Duct Chambers Accommodating Sanitary Services.

#### SKIRTING:

#### S1: HARDWOOD OR EQUAL AND APPROVED

"Ex 75mm x 20mm Moulded Hardwood Skirting" to comply with SANS 1099, fixed to walls in long lengths with splayed heading joints and mitred coners with screws and plugs at centres not exceeding 600mm, and fixed with a 19mm x 19mm quadrant beading. The skirting to be vanished with 3No. coats of egg shell clear vanish to comply with SABS/SANS 381 type 1.

#### S2: CERAMIC TILE SKIRTING

600mm wide x 100mm high x 7mm thick matt porcelain tile to comply with SABS 1449 laid with approved adhesives and grout on 22mm thick screeds in strict compliance to manufacturers instructions and SABS specification, with cove base and straight tops. Complete with corner and top trims. Fittings to include, ribbed angle tiles where there is change of level. Colour and pattern to architects approval.

#### S3: CEMENT SAND SCREED

75 mm high x 20 mm thick hardened cement sand screed skirting coved at 50 mm dia. to form a continuous joint with the adjoining screed floor finish to PA's approval. All to be manufactured and installed in strict compliance With SABS 1083 or latest revision.

#### WALL FINISHES:

R1: FACE BRICK FBX face brick in common running bond to comply with SABS 227 and forming part of the structural work.

#### R2: EMULSION (PVA) PAINT - FULL HEIGHT

2 no. coats of PVA matt finish emulsion paint to SABS 1586 applied on plastered surface primed and with 1 no. coat undercoat to SABS 681 grade1, in accordance to manufacturer's instructions.

#### R3:ALKYD (ENAMEL) PAINT

2 no. coats matt (egg shell) finish alkyd (enamel) paint to SABS 630, type 2 applied on plastered surfaces with 1 no coat alkali resistant plaster primer to SABS 1416 and 1 no. coat undercoat to SABS 681 grade1, in accordance to manufacturer's instructions.

#### R4: GLAZED CERAMIC WALL TILES / ENAMEL PAINT COMBO

Combination of; 600mm wide x 300mm x 7mm thick high glazed ceramic tiles To Specification "R5", laid on 15 mm thick plaster prepared to receive wall tiles fixed with approved adhesives and grout in compliance to manufacturer's specifications and government standard specifications laid from finish floor level to window level AND ENAMEL paint to specification "R3" To Comply with SABS 630 or latest revision applied from 2100 mm above finished floor level to ceiling height all in strict compliance to manufacturer's instructions. All to be manufactured and installed in strict compliance to the latest SABS Standards.

#### R5:CERAMIC WALL TILES - FULL HEIGHT

600mm x 300mm x 7mm thick high glazed ceramic tiles to Comply with SABS 22 or Latest revision, laid on 15 mm thick plaster prepared to receive wall tiles fixed with approved adhesives and grout in compliance to manufacturer's specifications and government standard specifications. Tiles to be laid to full ceiling height. All to be manufactured and installed in strict compliance SABS 22 Standard. All to be manufactured and installed in strict compliance SABS 22 Standard.

#### **CEILING AND CORNICE:**

C1: 9mm GYPSUM BOARDS FLUSH PLASTERED CEILINGS OR EQUAL AND APPROVED "GypCeil Classic" gypsum plasterboard ceilingor EQUAL & APPROVED consisting of 1 layer Gyproc RhinoBoard 9mm (locally manufactured,

ISO 9001 & 14001 certification, recycled paper content, Ecospecifier listing) fixed to timber brandering installed at maximum 300mm centers using Gyproc RhinoBoard Sharp Point Grabber Screws 32mm at maximum 150mm centers. Apply . Gyproc RhinoTape to all joints and skim the ceiling using Gyproc RhinoLite.

#### C2: FIBRE CEMENT BOARDS (H-JOINTED)

6.4mm thick GypCeil Prestige S<sup>un</sup> fibre cement ceiling boards or **EQUAL & APPROVED** consisting of 1 layer Gyproc RhinoBoard 9 mm (locally manufactured, ISO 9001 & 14001 certification, recycled paper content, Ecospecifier listing, non-combustible to SANS 10177-5) fixed to EX 38mm x 50mm timber brandering installed at maximum 400mm centres using Gyproc RhinoBoard Sharp Point Grabber Screws 32mm at maximum 150mm centres with all necessary accessories, finished with 3 No. coats of super PVA external quality paint colour to PA's approval. Gyproc RhinoTape to all joints and skim the ceiling using Gyproc RhinoLite.

#### C3: PATENT SUSPENDED ACOUSTIC TILES OR EQUAL AND APPROVED

1200mm x 600mm X 15mm Gyproc Celotex Pin Perforated or Fine Fissured OR EQUAL & APPROVED laid into Donn ceiling grid and secured into place using Donn Hold Down Clips @ 200mm c/c. Donn Wall Angle M6 fixed to the perimeter wall using fixings at 300mm centres. Donn T38 FR Main Tees (0.4mm thickness, Z150 galv. coating, locally manufactured, recycled content, ISO 9001 & 14001 certification) at 1200 centres & Donn T38V (1200 long) Cross Tees at 600 centres. Suspend main tees @ 1200mm c/c using Donn Hanger Strap 19mm suitably fixed to the building structural members. Donn Galvanized Hanger Strap 19mm at maximum 150mm on both sides of the fire notch. All fire notches to be in line. Suspend all full length 1200 Cross Tees at their mid-point using Donn Hanger Strap 19mm suitably fixed to the building structural members. All to comply with latest SANS 803 including all necessary accessories and installed in strict accordance to manufacturer's specifications.

#### C4 EMULSION (PVA) PAINT OR EQUAL AND APPROVED

"Emulsion (PVA) Paint on Skimmed Plastered Slab" 3No. coats of PVA emulsion ceiling paint to latest SANS 1586 approved on 6mm thick light weight hemi-hydrate gypsum plaster on concrete slab soffit.

#### ROOF COVERING AND INSULATION:

ER1: EMBOSSED ROOFING SHEET (TWO SIDES)


Roofing Sheets: 0.58mm Thick concealed fixing roofing sheets manufactured from roll-formed from certified steel complying with ISQ 550 (3T). The profile shall have three trapezoidal ribs at 203mm centers giving a net cover of 406mm. The rib height shall be 41mm and provide capillary breaks. The male rib shall have spurs at 283mm centers to ensure a positive double interlocking action at side-laps. Each pan shall incorporate two stiffener ribs. Profiled roofsheets to be coated on both sides with "Global Coat" or "Chromadek Colour" and laid on structural timber/steel structure incorporating all necessary accessories such as flashings and eave closers in strict compliance to manufacturer's instructions.

Insulation: SHALL EITHER BE: 1: where there are acoustic ceilings susspeded board, a heavy duty "Aluminium sisalation foil" shall be installed AND 2: where the steel work is exposed, a 50mm "FactoryBoard" manufactured from noncombustible glass fibres and thermo-setting resin binder supplied size 2400mm x 1200mm and 80kg/mÑ and finished with white metalized foil.

Galvanised Steel (GI) Gutter: 150mm Wide x 100mm Deep x 0.6mm Eaves Gutter of Commercial Grade Steel With Class 2275 Galvanising To Comply With SABS 934 or latest Revision Fixed To Painted Fibre Cement Fascia Board Together with standard accessories discharging into Rainwater Downpipes.

**Downpipe:** 110 x110 x 0.6mm Thick Commercial Grade Galvanised Steel Sheet With Class Z275 Galvanising To Comply With SABS 934 or Latest Revision to or built into walls or cast in concrete columns fixed to brickwork or steel including brackets and self-taping screws To Manufacturer Installation Instructions.

Fascia board: 250 x 10 mm Fibre- Cement Fascia/Barge Board, Screw Fixed To Truss Ends & Counter Batten With Countersunk Brass Screws. Prepare & Apply One Universal Undercoat & Two Coats Super Acrylic P.V.A.



# F1: FULLY FLEXIBLE TILES (Corrosive Resistant & Anti-Slippery)

300 x 300 x 2.0mm thick (colour type to architects approval), OR EQUAL AND APPROVED, quartz reinforced semi-flexible vinyl floor tiles to SABS Specification 581: 1992 (or later revision), and laid to SABS 070 (or later revision) and in accordance to manufacturer's specifications on cement screed subfloor. Fittings to include, ribbed angle tiles where there is change of level & Movement Joints of 6mm Wide With Patent Aluminium Movement Joints Strips Consisting Of Synthetic Fibre Inserts Installed At Intervals As Per Manufacturer's Instruction. Colour and pattern to architects approval F2: PORCELAIN TILES -MATT

600 x 600 x10mm thick matt porcelain tile to comply with SABS 1449 laid on approved pattern by an approved specialist to comply with SABS 107 and approved adhesives and grout on screeds With Thickness/Specification in strict compliance to manufacturers instructions and SABS specification. Fittings to include, ribbed angle tiles where there is change of level & Movement Joints of 6mm Wide With Patent Aluminium Movement Joints Strips Consisting Of Synthetic Fibre Inserts Installed At Intervals As Per Manufacturer's Instruction. Colour and pattern to architects approval.

#### F3: CARPET TILES

500mm x 500mm , 100% PFX staple fibre carpet tiles To Comply With SABS 1419 (heavy commercial) consisting of fibres set out on waterproof vinyl backing and to comply with EN 1307 Wear Class 4 (heavy duty), laid with approved adhesive on 30mm thick cement ccreeds in strict compliance with manufacturer's instructions. Carpet tiles to conform to BS 4790 on fire rating, and DIN 54324 on wira test and ISO body test at less than 2Kv at 25% RH on static electricity. Colour and pattern to architects approval.

#### F4: CEMENT SAND SCREED

30mm thick polished cement sand screed with 13mm Stone Nominal aggregate for Topping to comply with SABS 1083 or latest revision for concrete.

#### **F5: EXTERIOR MULTI COLOURED CONCRETE INTERLOCKING PAVERS**

55mm thick multi-coloured concrete pavers laid on sand bedding to civil/structural engineer's specification in approved pattern and compacted to approval and grouted in strict accordance to manufacturer's specifications. All to be manufactured and installed in strict compliance to SABS 1058 or Latest Revision.

#### F6: GRANOLITHIC FINISH

22 mm thick untinted Granolithic finish composed of one part cement, one part fine sand, two parts coarse sand and one part granite that would pass through a 5mm mesh sieve; laid by specialist in panels not exceeding 10m2. divided with approved brass dividing strips. All to be manufactured and installed in strict compliance to the latest SABS approved standards. Colour, pattern and aggregate size to architects approval.

#### F7: INTERLOCKING PAVERS (RIGID PAVING/VEHICULAR WAYS)

220mm x 197mm x 80 mm thick concrete interlocking pavers, 25 mpa, manufactured to SABS spec 1058, laid on sand bedding to civil/structural engineer's specification to a 'herringbone' pattern to the Architect's approval.

#### F8: SEMI FLEXIBLE VINLY SHEETING (CORROSIVE RESISTANT/ANTI-SLIPPERY)

2.5mm Thick Heavy Traffic Use, Corrosive Resistant & Anti-Slippery Vinyl Sheeting Semi-Flexible To Comply With SABS 586, With Static Dissipative Properties Throughout Thickness, Engineered for ESD or SD (anti-static) Protection Vinyl Sheet, Laid on Self -Levelled Smooth Screed alued with conducive adhesive To SABS 070 or Latest Revision In Accordance To Manufacturer's Instructions And Installed By Approved Specialist. Joints Shall be Welded as Per Manufacturer's Specifications With No more than 2mm Gap. Clean & Polish Floor In Compliance With SABS 1042. Colour To Architect Approval On Sample Presentation. Contractor to provide Certificate of Static Current Conductivity. Contractor to provide Certificate of Static Current Conductivity, Corrosive resistant & Anti-Slippery.

#### F9: GRAVEL FINISH ON SAND LAYER

32mm Gravel On Compacted Sand Layer Base as Per PSE Details Installed in All Duct Chambers Accommodating Sanitary Services.

#### SKIRTING:

#### S1: HARDWOOD OR EQUAL AND APPROVED

"Ex 75mm x 20mm Moulded Hardwood Skirting" to comply with SANS 1099, fixed to walls in long lengths with splayed heading joints and mitred coners with screws and plugs at centres not exceeding 600mm, and fixed with a 19mm x 19mm quadrant beading. The skirting to be vanished with 3No. coats of egg shell clear vanish to comply with SABS/SANS 381 type 1.

#### S2: CERAMIC TILE SKIRTING

600mm wide x 100mm high x 7mm thick matt porcelain tile to comply with SABS 1449 laid with approved adhesives and grout on 22mm thick screeds in strict compliance to manufacturers instructions and SABS specification, with cove base and straight tops. Complete with corner and top trims. Fittings to include, ribbed angle tiles where there is change of level. Colour and pattern to architects approval.

#### S3: CEMENT SAND SCREED

5 mm high x 20 mm thick hardened cement sand screed skirting coved at 50 mm dia. to form a continuous joint with the adjoining screed floor finish to PA's approval. All to be manufactured and installed in strict compliance With SABS 1083 or latest revision.

#### WALL FINISHES:

R1: FACE BRICK BX face brick in common running bond to comply with SABS 227 and forming part of the structural work.

#### <u>R2: EMULSION (PVA) PAINT – FULL HEIGHT</u>

no. coats of PVA matt finish emulsion paint to SABS 1586 applied on plastered surface primed and with 1 no. coat undercoat to SABS 681 grade1, in accordance to manufacturer's instructions.

#### R3:ALKYD (ENAMEL) PAINT

no. coats matt (egg shell) finish alkyd (enamel) paint to SABS 630, type 2 applied on plastered surfaces with 1 no coat alkali resistant laster primer to SABS 1416 and 1 no. coat undercoat to SABS 681 grade1, in accordance to manufacturer's instructions.

#### R4: GLAZED CERAMIC WALL TILES / ENAMEL PAINT COMBO

Combination of; 600mm wide x 300mm x 7mm thick high glazed ceramic tiles To Specification "R5", laid on 15 mm thick plaster prepared to receive wall tiles fixed with approved adhesives and grout in compliance to manufacturer's specifications and government standard specifications laid from finish floor level to window level AND ENAMEL paint to specification "R3" To Comply with SABS 630 or latest revision applied from 2100 mm above finished floor level to ceiling height all in strict compliance to manufacturer's instructions. All to be manufactured and installed in strict compliance to the latest SABS Standards.

#### R5:CERAMIC WALL TILES - FULL HEIGHT

600mm x 300mm x 7mm thick high glazed ceramic tiles to Comply with SABS 22 or Latest revision, laid on 15 mm thick plaster prepared to receive wall tiles fixed with approved adhesives and grout in compliance to manufacturer's specifications and government standard specifications. Tiles to be laid to full ceiling height. All to be manufactured and installed in strict compliance SABS 22 Standard. All to be nanufactured and installed in strict compliance SABS 22 Standard.

#### CEILING AND CORNICE:

C1: 9mm GYPSUM BOARDS FLUSH PLASTERED CEILINGS OR EQUAL AND APPROVED

SypCeil Classic" gypsum plasterboard ceilingor EQUAL & APPROVED consisting of 1 layer Gyproc RhinoBoard 9mm (locally manufactured, ISO 9001 & 14001 certification, recycled paper content, Ecospecifier listing) fixed to timber brandering installed at maximum 300mm centers using Gyproc RhinoBoard Sharp Point Grabber Screws 32mm at maximum 150mm centers. Apply . Gyproc RhinoTape to all joints and skim the ceiling using Gyproc RhinoLite.

#### C2: FIBRE CEMENT BOARDS (H-JOINTED)

6.4mm thick GypCeil Prestige S" fibre cement ceiling boards or EQUAL & APPROVED consisting of 1 layer Gyproc RhinoBoard 9 mm (locally manufactured, ISO 9001 & 14001 certification, recycled paper content, Ecospecifier listing, non-combustible to SANS 10177-5) fixed to EX 38mm x 50mm timber brandering installed at maximum 400mm centres using Gyproc RhinoBoard Sharp Point Grabber Screws 32mm at maximum 150mm centres with all necessary accessories, finished with 3 No. coats of super PVA external quality paint colour to PA's approval. Gyproc RhinoTape to all joints and skim the ceiling using Gyproc RhinoLite.

#### C3: PATENT SUSPENDED ACOUSTIC TILES OR EQUAL AND APPROVED

200mm x 600mm X 15mm Gyproc Celotex Pin Perforated or Fine Fissured OR EQUAL & APPROVED laid into Donn ceiling grid and secured into place using Donn Hold Down Clips @ 200mm c/c. Donn Wall Angle M6 fixed to the perimeter wall using fixings at 300mm centres. Donn T38 FR Main Tees (0.4mm thickness, Z150 galv. coating, locally manufactured, recycled content, ISO 9001 & 14001 certification) at 1200 centres & Donn T38V (1200 long) Cross Tees at 600 centres. Suspend main tees @ 1200mm c/c using Donn Hanger Strap 19mm suitably fixed o the building structural members. Donn Galvanized Hanger Strap 19mm at maximum 150mm on both sides of the fire notch. All fire otches to be in line. Suspend all full length 1200 Cross Tees at their mid-point using Donn Hanger Strap 19mm suitably fixed to the building structural members. All to comply with latest SANS 803 including all necessary accessories and installed in strict accordance to manufacturer's specifications.

#### C4 EMULSION (PVA) PAINT OR EQUAL AND APPROVED

mulsion (PVA) Paint on Skimmed Plastered Slab" 3No. coats of PVA emulsion ceiling paint to latest SANS 1586 approved on 6mm thick light weight hemi-hydrate gypsum plaster on concrete slab soffit.

#### **ROOF COVERING AND INSULATION:**

ER1: EMBOSSED ROOFING SHEET (TWO SIDES)


Roofing Sheets: 0.58mm Thick concealed fixing roofing sheets manufactured from roll-formed from certified steel complying with ISQ 550 (31). The profile shall have three trapezoidal ribs at 203mm centers giving a net cover of 406mm. The rib height shall be 41mm and provide capillary breaks. The male rib shall have spurs at 283mm centers to ensure a positive double interlocking action at side-laps. Each pan shall incorporate two stiffener ribs. Profiled roofsheets to be coated on both sides with "Global Coat" or "Chromadek Colour" and laid on structural timber/steel structure incorporating all necessary accessories such as flashings and eave closers in strict compliance to manufacturer's instruction


Insulation: SHALL EITHER BE: 1: where there are acoustic ceilings susspeded board, a heavy duty "Aluminium sisalation foil" shall be installed AND 2: where the steel work is exposed, a 50mm "FactoryBoard" manufactured from noncombustible glass fibres and thermo-setting resin binder supplied size 2400mm x 1200mm and 80kg/mÑ and finished with white metalized foil.

Galvanised Steel (GI) Gutter: 150mm Wide x 100mm Deep x 0.6mm Eaves Gutter of Commercial Grade Steel With Class Z275 Galvanising To Comply With SABS 934 or latest Revision Fixed To Painted Fibre Cement Fascia Board Together with standard accessories discharging into Rainwater Downpipes.

Downpipe: 110 x110 x 0.6mm Thick Commercial Grade Galvanised Steel Sheet With Class Z275 Galvanising To Comply With SABS 934 or Latest Revision to or built into walls or cast in concrete columns fixed to brickwork or steel including brackets and self-taping screws To Manufacturer Installation Instructions.

Fascia board: 250 x 10 mm Fibre- Cement Fascia/Barge Board, Screw Fixed To Truss Ends & Counter Batten With Countersunk Brass Screws. Prepare & Apply One Universal Undercoat & Two Coats Super Acrylic P.V.A.





#### **SANITARY SCHEDULE** WC'S URINALS & SHOWER

Z1: CERAMIC STANDARD WC (CC)- CONCEALED CISTERN

## Z2: CERAMIC PARAPLEGIC WC

**Z3: CERAMIC PARAPLEGIC WC** (CC)- CONCEALED CISTERN suitable extension lever, blank flush plate & offset push button for paraplegic access

Z4: CERAMIC STANDARD WC (BACK INLET) Vitreous china 900 outlet, back inlet pan to comply with SABS 497. Fitted complete with Back inlet exposed flush-valve complete with all necessary fittings as per manufacturer's specifications and applicable SABS standards. Flush valve to be fitted with suitable extension lever.

Z5: CERAMIC STANDARD WC (CC) Vitreous china 900 outlet, back inlet pan to comply with SABS 497. Fitted complete with matchina 7 litre pushbutton top dual flush cistern fitted with guality

Z4: CERAMIC Wall Hung URINAL wall hang bowl urinal to comply with SABS 497. Supplied with suitable 38mmCP domical grating, CP top inlet spreader an two hanger brackets and fitted with exposed flush-valve, and suitable bottle trap chrome finish as per manufacturer's specifications and applicable SABS

mm thick fammelled steel shower tray size 900x900x160 mm manufactured with anti slip pattern, with rounded internal corners, and 38 mm BSP grated waste fittina in corner position fitted with Shower set and complying with SABS 226 comprising of approved: • Glazed Shower Cubicle with access door as per standard supply from manufacturer and sized to fit space configuration Overhead shower arm with wall flange. Chrome Plated Shower Head with ball jointed connector Chrome Plated Bath/shower diverter mixer-wall type with sliding wall flanges and concealed connections adjustable from 178 mm to 203 mm centres. Shows tray to be recessed 50 mm into a 100mm high concrete plinth with exposed plinth face tiled.

# WASH-HAND BASIN

B1: WHB & MIXER TAP eous china size 560 x 415mm rounded 'Tuscany', OR EQUAL AND APPROVE basin to comply with SABS 497 with single tapho configuration supplied with integrated overflow and chainstay hole through the centre semi-punched supplied with a 'Tuscany' pedestal and fitted with 1N 'Cobra Watertech' 15mm chrome pushbutton demand pillar tap with flanged backnut (code KM2.102) metering tap, 309-32 CP anti-theft plug with spindle, 308 pasin waste, 365/40 CP Bottle Trap, mounting kit and angle valves. Bring BASIN 420mm semi rounded lavatory basin to comply with SABS 497, in two tap hole configuration fitted with; 2 No.chrome plated Elbow action pillar-tap, with 1/4 turn ceramic disc head and blue & Red indicators water applications and flanged backnut, chrome plated waste, chrome plated 32 mm standing overflow tube, chrome plated Bottle Trap supplied with all necessary pipe connections. Fixed with concealed wall bracket in accordance to th

# B3: WHITE GLAZED PORCELAIN WHB (VANITY)

Ceramic fireclay size 450x350mm oval self-rimming vanity basin to comply with SABS 497 in one tap hole configuration supplied without overflow and fitted with: 1No. chrome plated tap with flanged backnut (code KM2.102) metering tap, mounting kit and angle valves 400mm long flexible inlets and chrome plated bottle trap supplied with all necessary pipe connections. Basin mounted on cabinet or vanity slab with silicon sealant between contact areas in stric accordance to manufacture's specifications B4: SMALL BASIN & 2 TAPSTRAY & SHOWER SET (FOR WORKSHOPS) s china size 455x290mm wash basin to comply with SABS 497 in 2-tap hole configuration supplied with integrated overflow and chainstay hole with; 2Nc pillar taps, chrome plated anti-theft plug with spindle plug, slotted basin waste, chrome plated Bottle Trap, mounting kit and angle valves with 400mm long flexible inlets supplied with all necessary pipe connections. All brackets and fixing accessories in strict accordance to the manufacturer's specifications.

# B5: H/DUTY BASIN & 1No. TAP (FOR LABS)

B6: MEDIC BASIN & FITTINGS (SICK BAY) Vitreous china 310 x 420mm semi rounded lavatory basin to comply with SABS 497, in two tap hole configuration fitted with; 2 No.chrome plated Elbow action pillar-tap, with . turn ceramic disc head and blue & Red indicators water applications and flanged backnut, chrome plated waste, chrome plated 32mn standing overflow tube, chrome plated Bottle Trap supplied with all necessary pipe connections. Fixed with concealed wall bracket in accordance to the manufacturer's specifications. Combination of sanitaryware, accessories and general fittings comprising of: Paper towel dispenser K8 and bin type K3.

#### • Splashback comprising 2no. rows of wall tile finish type R5 as per finishes schedule and grout in compliance to manufacturer's specifications and government standard specifications. Installation heights as indicated in the drawings.

X1: STAINLESS STEEL SINK Stainless steel 1000 x 457mm inset single end bowl with recessed drainage ledge and folded edges. Bowl to be fitted to kitchen cupboard (cupboard elsew measured), Grade 304 (18/10) Stainless Steel sink to comply with SABS 906 fitted with: Approved Sink mixer- wall type, chrome plated swivel Outlet, adjustab and supplied with suitable assessories in accordance to manufacturer's specifications. Sink installation height = 900mm AFFL. X2: STAINLESS STEEL SINK

brackets supplied with all necessary accessories (all to be acid resistant X4: SINGLE WASH TROUGH (inset) & 2 no. TAPS

X5: DOUBLE WASH TROUGH (inset) & 2 no. TAPS

# piece at height of 915mm AFFL

SANITARY ACCESSORIES K1: SS TOILET ROLL HOLDER- 2 ROLL ndard stainless steel toilet roll holder (2 roll) 153mm width x 270mm high 275mm depth Toilet Roll Holder manufactured from 18/10 Stainless Steel, surface Sa finish, including screws and dowels and all other necessary accessories in accordance to manufacturer's specifications. K2: GLASS MIRROR omm thick clear float glass silver-backed mirror, size 450x900mm height with polished bevelled edges 4 times holed for and fixed, with chromium plated dom headed mirror screws

# K3: SS WASTE BIN accessories in accordance to manufacturer's specifications.

K4: SANITARY BIN (PLASTIC) Plastic Sanitary Pedal Bin with capacity of 100 Liners per pack Complete with all necessary accessories and installed in accordance to manufacturer's specifications.

K5: SOAP HOLDER Single semi-recessed ceramic soap dish Complete with all necessary accessories and installed in accordance to manufacturer's specifications. K6: WALL GRAB RAILS-PARAPLEGIC Stainless steel 914 x 90 x 32mm diameter wall (rear) grab rail, in satin polished finish complete with SS fixing screws and plastic wall plugs. Installed as pe manufacturer's instructions.

# K7: GRAB RAILS (RIGHT/LEFT HAND)-PARAPLEGIC

stainless steel 1018 x 90 x 32mm diameter right/left hand side toilet grab rail with 450mm high centre flange, in satin polished finish complete with \$\$ fixing screw and plastic wall plugs. Installed as per manufacturer's instructions **K8: PAPER TOWEL DISPENSER** 350mmWx365mmHx230mmD tear and dry paper hand towel dispenser in stainless steel. Complete with screws, locking key, and all necessary accessories a

# installed in accordance to manufacturer's specification K9: SOAP DISPENSER/DISH- WALL MOUNTED

115W x 270H x 110D Stailess steel Hands Free soap dispenser. Complete with screws, locking key, and all necessary accessories and installed in accordance manufacturer's specifications.

# K10: ALUMINIUM COAT HOOKS (Multirack

K11: HAND DRYER (Hands free) As per Electrical Engineers specification

# architect's drawing.

K13: SHOWER CURTAIN RAIL (straight) 20mm dia. standard chromium plated shower curtain rail 1300mm long with flanged ends and screws CP fixing height as per PA's drawing.

GENERAL FIXTURES G1: DOOR PROTECTOR 200mm wide uPVC Door Protector manufactured in high impact resistant rigid uPVC (Colour Grey) and cut to suit door width from 3m length, installed strictly accordance to manufacturer's specifications. Installation height 900mm above FFL, or as specified. G2: PROJECTOR SCREEN Pull down PVC screen size 2440 x 1850mm (viewing area 2340 x 1750mm) with wall-mounted code SC0400 Keystone Brackets Adjustable Set of 2, size 300mm. be supplied complete with all accessories, and fitted in strict accordance with manufactures instructions. G3: PINBOARD 1500W X 1000H Pinboard size 1000mm H x 1500mm W comprising of laminated soft board core pinning material beaded all round with anodised aluminium channel surrour mitred at the corners. To be fitted complete with fixing brackets, screws and wall plugs at 900mm above floor level. G4: PINBOARD 3000W X 1200H Pinboard size 1200mm H x 3000mm W comprising of laminated soft board core pinning material beaded all round with anodised aluminium channel surrour mitred at the corners. To be fitted complete with fixing brackets, screws and wall plugs at 900mm above floor level G5: WINDOW NORMAL BLINDS(vertical fabric) 27 mm vertical deco blinds with anodised aluminium headrail fitted with colour coordinated insert. All runners o be wheeled and fitted with individual clut mechanism. All runners to be connected by stainless steel links. Tilt mechanism to be operated by a nylon ball chain with a reduction gear inside a fully enclose cap. Blinds to be face fixed (fixed over the window opening) by means of concealed type fixing brackets.

Cast iron flat type full-flow outlets size 110 mm diameter with centre bolt, , including connections to downpipes. G7: SS FLOOR EXPANSION JOINT COVER Co-extruded heavy-duty stainless steel movement joint strip, with polyurethane infill (colour grey). To be installed within the tile surface over the 20mm expansion joints, in accordance to the manufacturer's specifications.

G8: CHALKBOARDS- GREEN SURFACE COLOUR

accordance with the manufacturer's instruction

Vitreous china 90° outlet WC or eaual and approved top inlet closed rim back-to-wall pan. Floor Mounted to comply with SABS 497 & Fitted with "Jo Thermoset Plastic Seat", Fitted with Concealed Flushing Cistern for WC 6-7 litres adjustable with small discharae valve access pneumatic discharae val Installed with dual flush ability & complete with all necessary fittings to manufacturer's specification and applicable SABS standards. Flush valve to be fitted with

itreous china 900 outlet or equal and approved, top inlet closed rim back-to-wall pan to comply with SABS 497. Fitted with Cistern Installed complete with c necessary fittings to manufacturer's specification and applicable SABS standards. Flush valve to be fitted with suitable extension lever.

Vitreous china 900 outlet WC or equal and approved top inlet closed rim back-to-wall pan, Floor Mounted to comply with SABS 497 & Fitted with "Ja; Thermoset Plastic Seat". Fitted with Concealed Flushing Cistern for WC 6-7 litres adjustable with small discharge valve access pneumatic discharge valve Installed with dual flush ability & complete with all necessary fittings to manufacturer's specification and applicable SABS standards. Flush valve to be fitted with

approved heavy duty thermoset lid, seat and complete with all necessary fittings as per manufacturer's specifications and applicable SABS standards.

Ceramic fire clay 560x405mm rectangular heavy duty basin in one taphole configuration to comply with SABS 497 and RHS hole plugged and fitted with;1Nc pillar tap, Chrome Plated anti-theft plug with spindle plug, slotted basin waste, chrome plated Bottle Trap, mounting kit and angle valves with 400mm long flexible inlets supplied with all necessary pipe connections. Fitted to wall using 2No. Semi-concealed cast iron brackets in accordance to the manufacturer'

Stainless steel 1500 x 457mm inset double end bowl with recessed drainage ledge and folded edges. Bowl to be fitted to kitchen cupboard (cupboard elsewhere measured), Grade 304 (18/10) Stainless Steel sink to comply with SABS 906 fitted with: Approved Sink mixer- wall tape, with chrome plated overarm swivel Outlet, adjustable wall flanges and supplied with suitable acesories in accordance to manufacturer's specifications. Sink installation height = 900mm AFFI Ceramic fireclay 435 x 335 x 180 mm rectangular laboratory sink without overflow, with a centre end waste outlet, fitted to the wall on two semi-concealer

x 500mm Inset washtrough, manufactured from grade 18/10 SS, stainless steel with radiused internal corners and provision for a 40mm dia, outlet, Eith with Approved 2No. CP bibtaps - plain extended chrome plated, complete with sliding wall flanges, Un-slotted sink waste with back nut, plug with stirrup, cho and stay. CP, 'P' trap, with deep seal and cleaning eye. Rough brass. Sink installation height = 900mm AFFL. Cut out size 535 x 425mm.

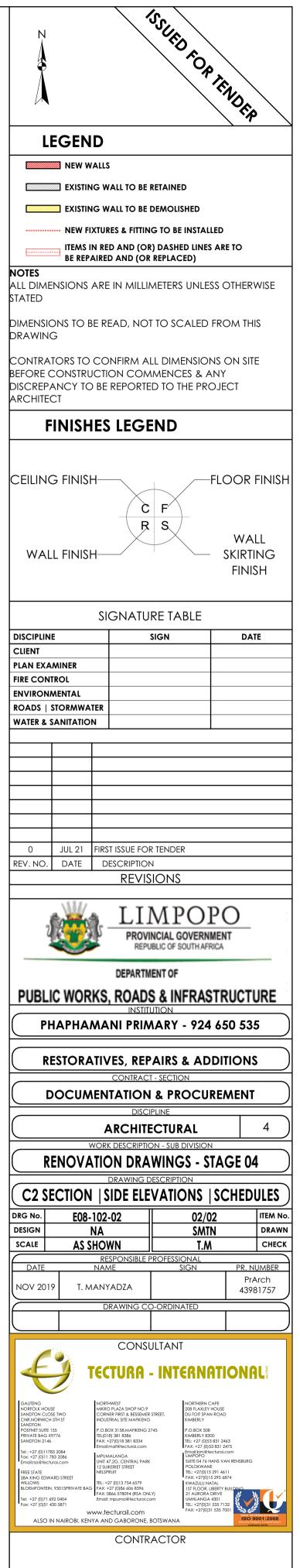
x 553 x 260mm Double bowl wall hung washtub manufactured from grade 304 (18/10) SS, radiused internal corners and provision for a 40mm dia. outlet fitted with: Approved 2no wall type bibtaps, with Swivel Outlet, adjustable wall flanges and exposed adjustable connections. CP. Un-slotted sink waste with bac nut and plug with stirrup. CP, Double drain black rubber deep seal 'P'-Trap. Sink mounted on 2no. 25mm square SS gallow brackets, front leg and adjustable fc

328W x 826H x 203D Waste bin manufactured From 18/10 Stainless steel. Surface Satin Finish, Material Thickness 1.5mm, includina Screws, dowels and all necessa

820mm Wide x 220mm High x 90mm High Aluminium Multi-rack Hat and Coat Hook in multi-track two Hooks Configuration With Anodised Silver Finish Comple

55mm dia. Polished 900mm long towel rail complete with all necessary accessories in accordance to manufacturer's specifications. Installation height as per

n 1000 standard WRITEBOARD or EQUAL & APPROVED vitreous enamelled steel utility school chalkboards wall-mounted size 4800mm x 1140mm higt manufactured in accordance with SABS Standard CKS 36/2004 Edition 4 and suitable for Class 1: Heavy Duty applications, as defined therein. Enamel steel Util chalk board surfaces to be matt and finely structured, olive green in colour (Vitrex Colour Reference - Chalk Board Green LM1797/2), supplied complete with ntegral anodised aluminium chalk rail (ACR), fixing components and secured in position to brickwork. The Chalk boards are to be fixed in position strictly



AUTOCAD PROJECT NUMBER LDPW - PROF/16002/E08

## F1: FULLY FLEXIBLE TILES (Corrosive Resistant & Anti-Slippery)

300 x 300 x 2.0mm thick (colour type to architects approval), OR EQUAL AND APPROVED, quartz reinforced semi-flexible vinyl floor tiles to SABS Specification 581: 1992 (or later revision), and laid to SABS 070 (or later revision) and in accordance to manufacturer's specifications on cement screed subfloor. Fittings to include, ribbed angle tiles where there is change of level & Movement Joints of 6mm Wide With Patent Aluminium Movement Joints Strips Consisting Of Synthetic Fibre Inserts Installed At Intervals As Per Manufacturer's Instruction. Colour and pattern to architects approval F2: PORCELAIN TILES -MATT 600 x 600 x10mm thick matt porcelain tile to comply with SABS 1449 laid on approved pattern by an approved specialist to comply with

SABS 107 and approved adhesives and grout on screeds With Thickness/Specification in strict compliance to manufacturers instructions and SABS specification. Fittings to include, ribbed angle tiles where there is change of level & Movement Joints of 6mm Wide With Patent Aluminium Movement Joints Strips Consisting Of Synthetic Fibre Inserts Installed At Intervals As Per Manufacturer's Instruction. Colour and pattern to architects approval.

#### F3: CARPET TILES

500mm x 500mm , 100% PFX staple fibre carpet tiles To Comply With SABS 1419 (heavy commercial) consisting of fibres set out on waterproof vinyl backing and to comply with EN 1307 Wear Class 4 (heavy duty), laid with approved adhesive on 30mm thick cement screeds in strict compliance with manufacturer's instructions. Carpet tiles to conform to BS 4790 on fire rating, and DIN 54324 on wira test and ISO body test at less than 2Kv at 25% RH on static electricity. Colour and pattern to architects approval.

#### F4: CEMENT SAND SCREED

30mm thick polished cement sand screed with 13mm Stone Nominal aggregate for Topping to comply with SABS 1083 or latest revision for concrete.

#### **F5: EXTERIOR MULTI COLOURED CONCRETE INTERLOCKING PAVERS**

55mm thick multi-coloured concrete pavers laid on sand bedding to civil/structural engineer's specification in approved pattern and compacted to approval and grouted in strict accordance to manufacturer's specifications. All to be manufactured and installed in strict compliance to SABS 1058 or Latest Revision.

#### F6: GRANOLITHIC FINISH

22 mm thick untinted Granolithic finish composed of one part cement, one part fine sand, two parts coarse sand and one part granite that would pass through a 5mm mesh sieve; laid by specialist in panels not exceeding 10m2. divided with approved brass dividing strips. All to be manufactured and installed in strict compliance to the latest SABS approved standards. Colour, pattern and aggregate size to architects approval.

#### F7: INTERLOCKING PAVERS (RIGID PAVING/VEHICULAR WAYS)

220mm x 197mm x 80 mm thick concrete interlocking pavers, 25 mpa, manufactured to SABS spec 1058, laid on sand bedding to civil/structural engineer's specification to a 'herringbone' pattern to the Architect's approval.

#### F8: SEMI FLEXIBLE VINLY SHEETING (CORROSIVE RESISTANT/ANTI-SLIPPERY)

2.5mm Thick Heavy Traffic Use, Corrosive Resistant & Anti-Slippery Vinyl Sheeting Semi-Flexible To Comply With SABS 586, With Static Dissipative Properties Throughout Thickness, Engineered for ESD or SD (anti-static) Protection Vinyl Sheet, Laid on Self -Levelled Smooth Screed alued with conducive adhesive To SARS 070 or Latest Revision In Accordance To Manufacturer's Instructions And Installed By Approved Specialist. Joints Shall be Welded as Per Manufacturer's Specifications With No more than 2mm Gap. Clean & Polish Floor In Compliance With SABS 1042. Colour To Architect Approval On Sample Presentation. Contractor to provide Certificate of Static Current Conductivity. Contractor to provide Certificate of Static Current Conductivity, Corrosive resistant & Anti-Slippery.

#### F9: GRAVEL FINISH ON SAND LAYER

32mm Gravel On Compacted Sand Layer Base as Per PSE Details Installed in All Duct Chambers Accommodating Sanitary Services.

#### SKIRTING:

#### S1: HARDWOOD OR EQUAL AND APPROVED

"Ex 75mm x 20mm Moulded Hardwood Skirting" to comply with SANS 1099, fixed to walls in long lengths with splayed heading joints and mitred coners with screws and plugs at centres not exceeding 600mm, and fixed with a 19mm x 19mm quadrant beading. The skirting to be vanished with 3No. coats of egg shell clear vanish to comply with SABS/SANS 381 type 1.

#### S2: CERAMIC TILE SKIRTING

600mm wide x 100mm high x 7mm thick matt porcelain tile to comply with SABS 1449 laid with approved adhesives and grout on 22mm thick screeds in strict compliance to manufacturers instructions and SABS specification, with cove base and straight tops. Complete with corner and top trims. Fittings to include, ribbed angle tiles where there is change of level. Colour and pattern to architects approval.

#### S3: CEMENT SAND SCREED

5 mm high x 20 mm thick hardened cement sand screed skirting coved at 50 mm dia. to form a continuous joint with the adjoining screed floor finish to PA's approval. All to be manufactured and installed in strict compliance With SABS 1083 or latest revision.

#### WALL FINISHES:

R1: FACE BRICK BX face brick in common running bond to comply with SABS 227 and forming part of the structural work.

#### R2: EMULSION (PVA) PAINT - FULL HEIGHT

no. coats of PVA matt finish emulsion paint to SABS 1586 applied on plastered surface primed and with 1 no. coat undercoat to SABS 68' grade1, in accordance to manufacturer's instructions.

#### R3:ALKYD (ENAMEL) PAINT

no. coats matt (egg shell) finish alkyd (enamel) paint to SABS 630, type 2 applied on plastered surfaces with 1 no coat alkali resistant laster primer to SABS 1416 and 1 no. coat undercoat to SABS 681 grade1, in accordance to manufacturer's instructions.

#### R4: GLAZED CERAMIC WALL TILES / ENAMEL PAINT COMBO

Combination of; 600mm wide x 300mm x 7mm thick high glazed ceramic tiles To Specification "R5", laid on 15 mm thick plaster prepared to receive wall tiles fixed with approved adhesives and grout in compliance to manufacturer's specifications and government standard specifications laid from finish floor level to window level AND ENAMEL paint to specification "R3" To Comply with SABS 630 or latest revision applied from 2100 mm above finished floor level to ceiling height all in strict compliance to manufacturer's instructions. All to be manufactured and installed in strict compliance to the latest SABS Standards.

#### **R5:CERAMIC WALL TILES – FULL HEIGHT**

600mm x 300mm x 7mm thick high glazed ceramic tiles to Comply with \$AB\$ 22 or Latest revision, laid on 15 mm thick plaster prepared to receive wall tiles fixed with approved adhesives and grout in compliance to manufacturer's specifications and government standard specifications. Tiles to be laid to full ceiling height. All to be manufactured and installed in strict compliance SABS 22 Standard. All to be nanufactured and installed in strict compliance SABS 22 Standard.

#### CEILING AND CORNICE:

C1: 9mm GYPSUM BOARDS FLUSH PLASTERED CEILINGS OR EQUAL AND APPROVED SypCeil Classic" gypsum plasterboard ceilingor EQUAL & APPROVED consisting of 1 layer Gyproc RhinoBoard 9mm (locally manufactured,

ISO 9001 & 14001 certification, recycled paper content, Ecospecifier listing) fixed to timber brandering installed at maximum 300mm centers using Gyproc RhinoBoard Sharp Point Grabber Screws 32mm at maximum 150mm centers. Apply . Gyproc RhinoTape to all joints and skim the ceiling using Gyproc RhinoLite.

#### C2: FIBRE CEMENT BOARDS (H-JOINTED)

6.4mm thick GypCeil Prestige S" fibre cement ceiling boards or EQUAL & APPROVED consisting of 1 layer Gyproc RhinoBoard 9 mm (locally manufactured, ISO 9001 & 14001 certification, recycled paper content, Ecospecifier listing, non-combustible to SANS 10177-5) fixed to EX 38mm x 50mm timber brandering installed at maximum 400mm centres using Gyproc RhinoBoard Sharp Point Grabber Screws 32mm at maximum 150mm centres with all necessary accessories, finished with 3 No. coats of super PVA external quality paint colour to PA's approval. Gyproc RhinoTape to all joints and skim the ceiling using Gyproc RhinoLite.

#### C3: PATENT SUSPENDED ACOUSTIC TILES OR EQUAL AND APPROVED

200mm x 600mm X 15mm Gyproc Celotex Pin Perforated or Fine Fissured OR EQUAL & APPROVED laid into Donn ceiling grid and secured into place using Donn Hold Down Clips @ 200mm c/c. Donn Wall Angle M6 fixed to the perimeter wall using fixings at 300mm centres. Donn T38 FR Main Tees (0.4mm thickness, Z150 galv. coating, locally manufactured, recycled content, ISO 9001 & 14001 certification) at 1200 centres & Donn T38V (1200 long) Cross Tees at 600 centres. Suspend main tees @ 1200mm c/c using Donn Hanger Strap 19mm suitably fixed o the building structural members. Donn Galvanized Hanger Strap 19mm at maximum 150mm on both sides of the fire notch. All fire otches to be in line. Suspend all full length 1200 Cross Tees at their mid-point using Donn Hanger Strap 19mm suitably fixed to the building structural members. All to comply with latest SANS 803 including all necessary accessories and installed in strict accordance to manufacturer's specifications.

#### C4 EMULSION (PVA) PAINT OR EQUAL AND APPROVED

mulsion (PVA) Paint on Skimmed Plastered Slab" 3No. coats of PVA emulsion ceiling paint to latest SANS 1586 approved on 6mm thick light weight hemi-hydrate gypsum plaster on concrete slab soffit.

### **ROOF COVERING AND INSULATION:**

#### ER1: EMBOSSED ROOFING SHEET (TWO SIDES)


Roofing Sheets: 0.58mm Thick concealed fixing roofing sheets manufactured from roll-formed from certified steel complying with ISQ 550 (31). The profile shall have three trapezoidal ribs at 203mm centers giving a net cover of 406mm. The rib height shall be 41mm and provide capillary breaks. The male rib shall have spurs at 283mm centers to ensure a positive double interlocking action at side-laps. Each pan shall incorporate two stiffener ribs. Profiled roofsheets to be coated on both sides with "Global Coat" or "Chromadek Colour" and laid on structural timber/steel structure incorporating all necessary accessories such as flashings and eave closers in strict compliance to manufacturer's instruction


Insulation: SHALL EITHER BE: 1: where there are acoustic ceilings susspeded board, a heavy duty "Aluminium sisalation foil" shall be installed AND 2: where the steel work is exposed, a 50mm "FactoryBoard" manufactured from noncombustible glass fibres and thermo-setting resin binder supplied size 2400mm x 1200mm and 80kg/mÑ and finished with white metalized foil.

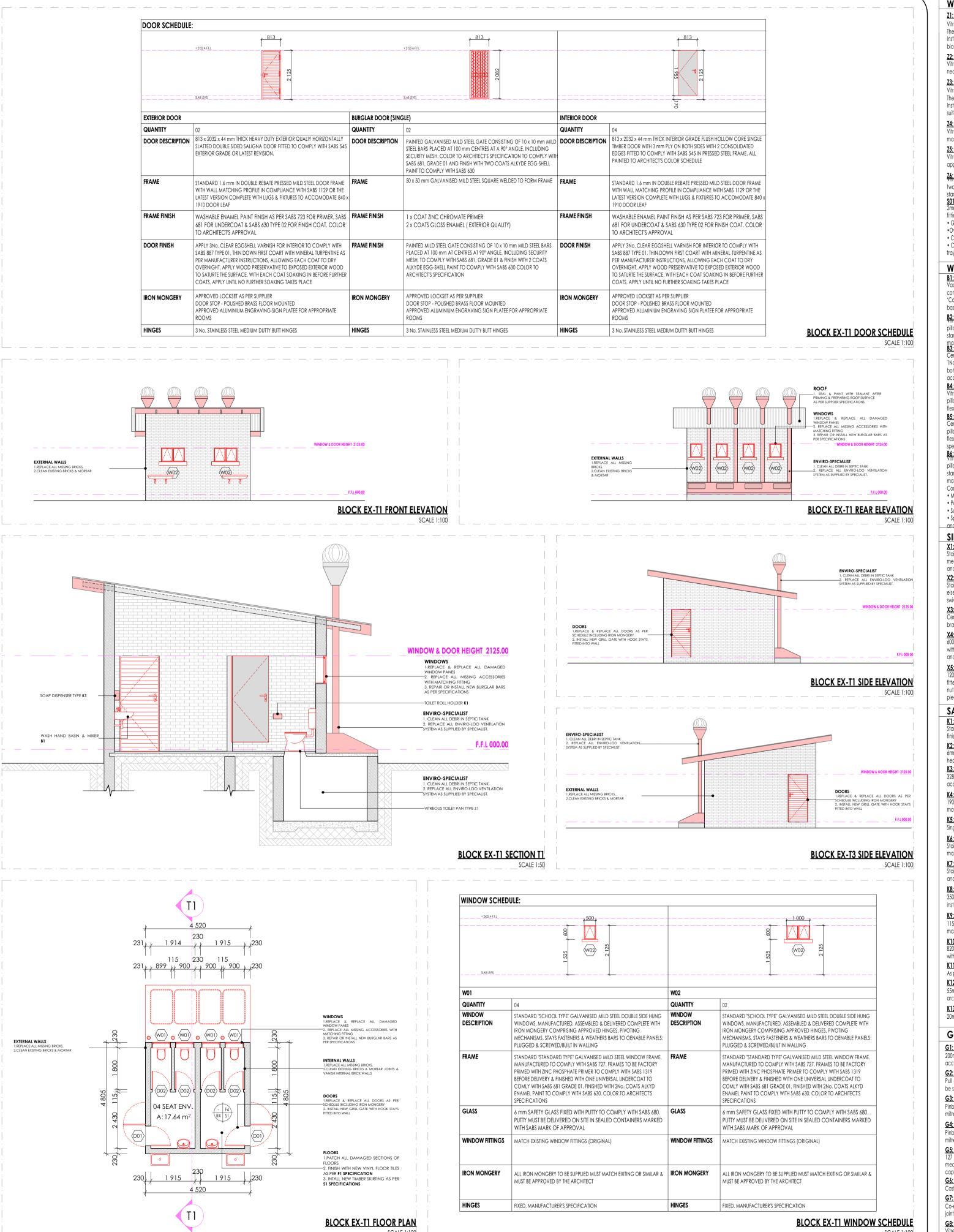
Galvanised Steel (GI) Gutter: 150mm Wide x 100mm Deep x 0.6mm Eaves Gutter of Commercial Grade Steel With Class 2275 Galvanising To Comply With SABS 934 or latest Revision Fixed To Painted Fibre Cement Fascia Board Together with standard accessories discharging into Rainwater Downpipes.


Downpipe: 110 x110 x 0.6mm Thick Commercial Grade Galvanised Steel Sheet With Class Z275 Galvanising To Comply With SABS 934 or Latest Revision to or built into walls or cast in concrete columns fixed to brickwork or steel including brackets and self-taping screws To Manufacturer Installation Instructions.

Fascia board: 250 x 10 mm Fibre- Cement Fascia/Barge Board, Screw Fixed To Truss Ends & Counter Batten With Countersunk Brass Screws. Prepare & Apply One Universal Undercoat & Two Coats Super Acrylic P.V.A.









# blank flush plate **<u>Z2: CERAMIC PARAPLEGIC WC</u> Z3: CERAMIC PARAPLEGIC WC** (CC)- CONCEALED CISTERN suitable extension lever, blank flush plate & offset push button for paraplegic access Z4: CERAMIC STANDARD WC (BACK INLET)

manufacturer's specifications and applicable SABS standards. Flush valve to be fitted with suitable extension lever. **Z5: CERAMIC STANDARD WC (CC)** 

Z4: CERAMIC Wall Hung URINAL wall hang bowl urinal to comply with SABS 497. Supplied with suitable 38mmCP domical grating, CP top inlet spreader an two hanger brackets and fitted with exposed flush-valve, and suitable bottle trap chrome finish as per manufacturer's specifications and applicable SABS

# SO1: SHOWER

fittina in corner position fitted with Shower set and complying with SABS 226 comprising of approved: • Glazed Shower Cubicle with access door as per standard supply from manufacturer and sized to fit space configuration Overhead shower arm with wall flange. Chrome Plated Shower Head with ball jointed connector Chrome Plated Bath/shower diverter mixer-wall type with sliding wall flanges and concealed connections adjustable from 178 mm to 203 mm centres. Shower tray to be recessed 50 mm into a 100mm high concrete plinth with exposed plinth face tiled.

# WASH-HAND BASIN

B1: WHB & MIXER TAP pasin waste, 365/40 CP Bottle Trap, mounting kit and angle valves.

# B3: WHITE GLAZED PORCELAIN WHB (VANITY)

eramic fireclay size 450x350mm oval self-rimming vanity basin to comply with SABS 497 in one tap hole configuration supplied without overflow and fitted with 1No. chrome plated tap with flanged backnut (code KM2.102) metering tap, mounting kit and angle valves 400mm long flexible inlets and chrome plated bottle trap supplied with all necessary pipe connections. Basin mounted on cabinet or vanity slab with silicon sealant between contact areas in stric accordance to manufacture's specifications B4: SMALL BASIN & 2 TAPSTRAY & SHOWER SET (FOR WORKSHOPS) us china size 455x290mm wash basin to comply with SABS 497 in 2-tap hole configuration supplied with integrated overflow and chainstay hole with; 2Nc pillar taps, chrome plated anti-theft plug with spindle plug, slotted basin waste, chrome plated Bottle Trap, mounting kit and angle valves with 400mm long flexible inlets supplied with all necessary pipe connections. All brackets and fixing accessories in strict accordance to the manufacturer's specifications.

# B5: H/DUTY BASIN & 1No. TAP (FOR LABS)

manufacturer's specifications. Combination of sanitaryware, accessories and general fittings comprising of: Mirror type K2. Paper towel dispenser K8 and bin type K3. Soap dispenser type K9

and grout in compliance to manufacturer's specifications and government standard specifications. Installation heights as indicated in the drawings. SINKS: X1: STAINLESS STEEL SINK Stainless steel 1000 x 457mm inset single end bowl with recessed drainage ledge and folded edges. Bowl to be fitted to kitchen cupboard (cupboard elsew measured), Grade 304 (18/10) Stainless Steel sink to comply with SABS 906 fitted with: Approved Sink mixer- wall type, chrome plated swivel Outlet, adjustab and supplied with suitable assessories in accordance to manufacturer's specifications. Sink installation height = 900mm AFFL. X2: STAINLESS STEEL SINK stainless steel 1500 x 457mm inset double end bowl with recessed drainage ledge and folded edges. Bowl to be fitted to kitchen cupboard (cupboard elsewhere measured), Grade 304 (18/10) Stainless Steel sink to comply with SABS 906 fitted with: Approved Sink mixer- wall tape, with chrome plated overarm swivel Outlet, adjustable wall flanges and supplied with suitable acesories in accordance to manufacturer's specifications. Sink installation height = 900mm AFFI

# X3: CERAMIC SINK brackets supplied with all necessary accessories (all to be acid resistant

X4: SINGLE WASH TROUGH (inset) & 2 no. TAPS x 500mm Inset washtrough, manufactured from grade 18/10 SS, stainless steel with radiused internal corners and provision for a 40mm dia, outlet. Fitte with Approved 2No. CP bibtaps - plain extended chrome plated, complete with sliding wall flanges, Un-slotted sink waste with back nut, plug with stirrup, cho and stay. CP, 'P' trap, with deep seal and cleaning eye. Rough brass. Sink installation height = 900mm AFFL. Cut out size 535 x 425mm. X5: DOUBLE WASH TROUGH (inset) & 2 no. TAPS

# piece at height of 915mm AFFL

# SANITARY ACCESSORIES

K1: SS TOILET ROLL HOLDER- 2 ROLL ndard stainless steel toilet roll holder (2 roll) 153mm width x 270mm high 275mm depth Toilet Roll Holder manufactured from 18/10 Stainless Steel, surface Sa finish, including screws and dowels and all other necessary accessories in accordance to manufacturer's specifications. K2: GLASS MIRROR 5mm thick clear float glass silver-backed mirror, size 450x900mm height with polished bevelled edges 4 times holed for and fixed, with chromium plated dom headed mirror screws

# K3: SS WASTE BIN

accessories in accordance to manufacturer's specifications. K4: SANITARY BIN (PLASTIC x 320mm x 600mm Plastic Sanitary Pedal Bin with capacity of 100 Liners per pack Complete with all necessary accessories and installed in accordance to manufacturer's specifications.

# K5: SOAP HOLDER

Single semi-recessed ceramic soap dish Complete with all necessary accessories and installed in accordance to manufacturer's specifications. K6: WALL GRAB RAILS-PARAPLEGIC Stainless steel 914 x 90 x 32mm diameter wall (rear) grab rail, in satin polished finish complete with SS fixing screws and plastic wall plugs. Installed as per manufacturer's instructions.

# K7: GRAB RAILS (RIGHT/LEFT HAND)-PARAPLEGIC and plastic wall plugs. Installed as per manufacturer's instructions

**K8: PAPER TOWEL DISPENSER** 350mmWx365mmHx230mmD tear and dry paper hand towel dispenser in stainless steel. Complete with screws, locking key, and all necessary accessories ar installed in accordance to manufacturer's specifications. K9: SOAP DISPENSER/DISH- WALL MOUNTED 115W x 270H x 110D Stailess steel Hands Free soap dispenser. Complete with screws, locking key, and all necessary accessories and installed in accordance

# manufacturer's specifications. K10: ALUMINIUM COAT HOOKS (Multirack)

820mm Wide x 220mm High x 90mm High Aluminium Multi-rack Hat and Coat Hook in multi-track two Hooks Configuration With Anodised Silver Finish Comple with Screws K11: HAND DRYER (Hands free)

As per Electrical Engineers specification K12: TOWEL RAIL

architect's drawing.

# K13: SHOWER CURTAIN RAIL (straight)

GENERAL	FIXTURES
1: DOOR PRO	TECTOR

G1: DOOR PROTECTOR 200mm wide uPVC Door Protector manufactured in high impact resistant rigid uPVC (Colour Grey) and cut to suit door width from 3m length, installed strictly accordance to manufacturer's specifications. Installation height 900mm above FFL, or as specified. G2: PROJECTOR SCREEN Pull down PVC screen size 2440 x 1850mm (viewing area 2340 x 1750mm) with wall-mounted code SC0400 Keystone Brackets Adjustable Set of 2, size 300mm. To be supplied complete with all accessories, and fitted in strict accordance with manufactures instructions. G3: PINBOARD 1500W X 1000H Vinboard size 1000mm H x 1500mm W comprising of laminated soft board core pinning material beaded all round with anodised aluminium channel surrour mitred at the corners. To be fitted complete with fixing brackets, screws and wall plugs at 900mm above floor level. G4: PINBOARD 3000W X 1200H Pinboard size 1200mm H x 3000mm W comprising of laminated soft board core pinning material beaded all round with anodised aluminium channel surrour mitred at the corners. To be fitted complete with fixing brackets, screws and wall plugs at 900mm above floor level G5: WINDOW NORMAL BLINDS(vertical fabric) 27 mm vertical deco blinds with anodised aluminium headrail fitted with colour coordinated insert. All runners o be wheeled and fitted with individual clut mechanism. All runners to be connected by stainless steel links. Tilt mechanism to be operated by a nylon ball chain with a reduction gear inside a fully enclose

cap. Blinds to be face fixed (fixed over the window opening) by means of concealed type fixing brackets. G6: FLOOR DRAIN Cast iron flat type full-flow outlets size 110 mm diameter with centre bolt, , including connections to downpipes. G7: SS FLOOR EXPANSION JOINT COVER Co-extruded heavy-duty stainless steel movement joint strip, with polyurethane infill (colour grey). To be installed within the tile surface over the 20mm expansion joints, in accordance to the manufacturer's specifications. G8: CHALKBOARDS- GREEN SURFACE COLOUR system 1000 standard WRITEBOARD or EQUAL & APPROVED vitreous enamelled steel utility school chalkboards wall-mounted size 4800mm x 1140mm hig

accordance with the manufacturer's instructions

Vitreous ching 90° outlet WC or equal and approved top inlet closed rim back-to-wall pan, Floor Mounted to comply with SABS 497 & Fitted with "Jo Thermoset Plastic Seat". Fitted with Concealed Flushing Cistern for WC 6-7 litres adjustable with small discharge value access pneumatic discharge val Installed with dual flush ability & complete with all necessary fittings to manufacturer's specification and applicable SABS standards. Flush valve to be fitted with

/itreous china 900 outlet or equal and approved, top inlet closed rim back-to-wall pan to comply with SABS 497. Fitted with Cistern Installed complete with c necessary fittings to manufacturer's specification and applicable SABS standards. Flush valve to be fitted with suitable extension lever.

Vitreous china 900 outlet WC or equal and approved top inlet closed rim back-to-wall pan, Floor Mounted to comply with SABS 497 & Fitted with "Jac Thermoset Plastic Seat". Fitted with Concealed Flushing Cistern for WC 6-7 litres adjustable with small discharge valve access pneumatic discharge valve Installed with dual flush ability & complete with all necessary fittings to manufacturer's specification and applicable SABS standards. Flush valve to be fitted with

Vitreous china 900 outlet, back inlet pan to comply with SABS 497. Fitted complete with Back inlet exposed flush-valve complete with all necessary fittings as per

Vitreous china 900 outlet, back inlet pan to comply with SABS 497. Fitted complete with matching 7 litre pushbutton top dual flush cistern fitted with quality approved heavy duty thermoset lid, seat and complete with all necessary fittings as per manufacturer's specifications and applicable SABS standards.

mm thick Enamelled steel shower tray size 900x900x160 mm manufactured with anti slip pattern, with rounded internal corners, and 38 mm BSP grated waste

eous china size 560 x 415mm rounded 'Tuscany', OR EQUAL AND APPROVE basin to comply with SABS 497 with single tapho configuration supplied with integrated overflow and chainstay hole through the centre semi-punched supplied with a 'Tuscany' pedestal and fitted with 1N 'Cobra Watertech' 15mm chrome pushbutton demand pillar tap with flanged backnut (code KM2.102) metering tap, 309-32 CP anti-theft plug with spindle, 308

B2: DISABLED BASIN 420mm semi rounded lavatory basin to comply with SABS 497, in two tap hole configuration fitted with; 2 No.chrome plated Elbow actic pillar-tap, with 1/4 turn ceramic disc head and blue & Red indicators water applications and flanged backnut, chrome plated waste, chrome plated 32 mm tanding overflow tube, chrome plated Bottle Trap supplied with all necessary pipe connections. Fixed with concealed wall bracket in accordance to th

Ceramic fire clay 560x405mm rectangular heavy duty basin in one taphole configuration to comply with SABS 497 and RHS hole plugged and fitted with;1No. pillar tap, Chrome Plated anti-theft plug with spindle plug, slotted basin waste, chrome plated Bottle Trap, mounting kit and angle valves with 400mm long flexible inlets supplied with all necessary pipe connections. Fitted to wall using 2No. Semi-concealed cast iron brackets in accordance to the manufacturer'

B6: MEDIC BASIN & FIITINGS (SICK BAY) Vireous china S10 x 420mm semi rounded lavatory basin to comply with SABS 497, in two tap hole configuration fitted with; 2 No.chrome plated Elbow action Vireous china S10 x 420mm semi rounded lavatory basin to comply with SABS 497, in two tap hole configuration fitted with; 2 No.chrome plated 2000 pillar-tap, with . turn ceramic disc head and blue & Red indicators water applications and flanged backnut, chrome plated waste, chrome plated 32mm standing overflow tube, chrome plated Bottle Trap supplied with all necessary pipe connections. Fixed with concealed wall bracket in accordance to the

• Splashback comprising 2no. rows of wall tile finish type R5 as per finishes schedule

Ceramic fireclay 435 x 335 x 180 mm rectanaular laboratory sink without overflow, with a centre end waste outlet, fitted to the wall on two semi-concealer

x 553 x 260mm Double bowl wall hung washtub manufactured from grade 304 (18/10) SS, radiused internal corners and provision for a 40mm dia. outle fitted with: Approved 2no wall type bibtaps, with Swivel Outlet, adjustable wall flanges and exposed adjustable connections. CP. Un-slotted sink waste with bac nut and plug with stirrup. CP, Double drain black rubber deep seal 'P'-Trap. Sink mounted on 2no. 25mm square SS gallow brackets, front leg and adjustable fo

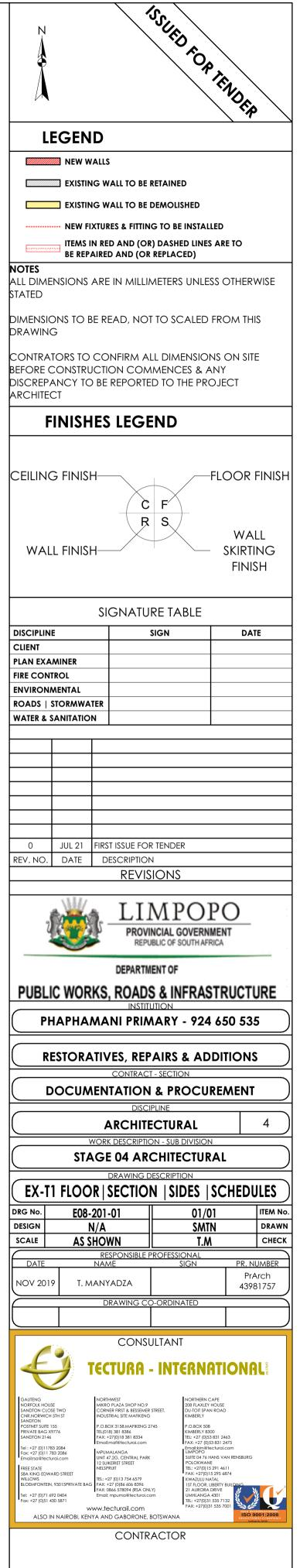
328W x 826H x 203D Waste bin manufactured From 18/10 Stainless steel, Surface Satin Finish, Material Thickness 1.5mm, including Screws, dowels and all necessa

stainless steel 1018 x 90 x 32mm diameter right/left hand side toilet grab rail with 450mm high centre flange, in satin polished finish complete with \$\$ fixing screw

55mm dia. Polished 900mm long towel rail complete with all necessary accessories in accordance to manufacturer's specifications. Installation height as per

20mm dia. standard chromium plated shower curtain rail 1300mm long with flanged ends and screws CP fixing height as per PA's drawing.

manufactured in accordance with SABS Standard CKS 36/2004 Edition 4 and suitable for Class 1: Heavy Duty applications, as defined therein. Enamel steel Util chalk board surfaces to be matt and finely structured, olive green in colour (Vitrex Colour Reference - Chalk Board Green LM1797/2), supplied complete wil ntegral anodised aluminium chalk rail (ACR), fixing components and secured in position to brickwork. The Chalk boards are to be fixed in position strictly



AUTOCAD

PRO JECT NUMBER

## F1: FULLY FLEXIBLE TILES (Corrosive Resistant & Anti-Slippery)

300 x 300 x 2.0mm thick (colour type to architects approval), OR EQUAL AND APPROVED, quartz reinforced semi-flexible vinyl floor tiles to SABS Specification 581: 1992 (or later revision), and laid to SABS 070 (or later revision) and in accordance to manufacturer's specifications on cement screed subfloor. Fittings to include, ribbed angle tiles where there is change of level & Movement Joints of 6mm Wide With Patent Aluminium Movement Joints Strips Consisting Of Synthetic Fibre Inserts Installed At Intervals As Per Manufacturer's Instruction. Colour and pattern to architects approval F2: PORCELAIN TILES -MATT 600 x 600 x10mm thick matt porcelain tile to comply with SABS 1449 laid on approved pattern by an approved specialist to comply with

SABS 107 and approved adhesives and grout on screeds With Thickness/Specification in strict compliance to manufacturers instructions and SABS specification. Fittings to include, ribbed angle tiles where there is change of level & Movement Joints of 6mm Wide With Patent Aluminium Movement Joints Strips Consisting Of Synthetic Fibre Inserts Installed At Intervals As Per Manufacturer's Instruction. Colour and pattern to architects approval.

#### F3: CARPET TILES

500mm x 500mm , 100% PFX staple fibre carpet tiles To Comply With SABS 1419 (heavy commercial) consisting of fibres set out on waterproof vinyl backing and to comply with EN 1307 Wear Class 4 (heavy duty), laid with approved adhesive on 30mm thick cement screeds in strict compliance with manufacturer's instructions. Carpet tiles to conform to BS 4790 on fire rating, and DIN 54324 on wira test and ISO body test at less than 2Kv at 25% RH on static electricity. Colour and pattern to architects approval.

#### F4: CEMENT SAND SCREED

30mm thick polished cement sand screed with 13mm Stone Nominal aggregate for Topping to comply with SABS 1083 or latest revision for concrete.

#### **F5: EXTERIOR MULTI COLOURED CONCRETE INTERLOCKING PAVERS**

55mm thick multi-coloured concrete pavers laid on sand bedding to civil/structural engineer's specification in approved pattern and compacted to approval and grouted in strict accordance to manufacturer's specifications. All to be manufactured and installed in strict compliance to SABS 1058 or Latest Revision.

#### F6: GRANOLITHIC FINISH

22 mm thick untinted Granolithic finish composed of one part cement, one part fine sand, two parts coarse sand and one part granite that would pass through a 5mm mesh sieve; laid by specialist in panels not exceeding 10m2. divided with approved brass dividing strips. All to be manufactured and installed in strict compliance to the latest SABS approved standards. Colour, pattern and aggregate size to architects approval.

#### F7: INTERLOCKING PAVERS (RIGID PAVING/VEHICULAR WAYS)

220mm x 197mm x 80 mm thick concrete interlocking pavers, 25 mpa, manufactured to SABS spec 1058, laid on sand bedding to civil/structural engineer's specification to a 'herringbone' pattern to the Architect's approval.

#### F8: SEMI FLEXIBLE VINLY SHEETING (CORROSIVE RESISTANT/ANTI-SLIPPERY)

2.5mm Thick Heavy Traffic Use, Corrosive Resistant & Anti-Slippery Vinyl Sheeting Semi-Flexible To Comply With SABS 586, With Static Dissipative Properties Throughout Thickness, Engineered for ESD or SD (anti-static) Protection Vinyl Sheet, Laid on Self -Levelled Smooth Screed alued with conducive adhesive To SARS 070 or Latest Revision In Accordance To Manufacturer's Instructions And Installed By Approved Specialist. Joints Shall be Welded as Per Manufacturer's Specifications With No more than 2mm Gap. Clean & Polish Floor In Compliance With SABS 1042. Colour To Architect Approval On Sample Presentation. Contractor to provide Certificate of Static Current Conductivity. Contractor to provide Certificate of Static Current Conductivity, Corrosive resistant & Anti-Slippery.

#### F9: GRAVEL FINISH ON SAND LAYER

32mm Gravel On Compacted Sand Layer Base as Per PSE Details Installed in All Duct Chambers Accommodating Sanitary Services.

#### SKIRTING:

#### S1: HARDWOOD OR EQUAL AND APPROVED

"Ex 75mm x 20mm Moulded Hardwood Skirting" to comply with SANS 1099, fixed to walls in long lengths with splayed heading joints and mitred coners with screws and plugs at centres not exceeding 600mm, and fixed with a 19mm x 19mm quadrant beading. The skirting to be vanished with 3No. coats of egg shell clear vanish to comply with SABS/SANS 381 type 1.

#### S2: CERAMIC TILE SKIRTING

600mm wide x 100mm high x 7mm thick matt porcelain tile to comply with SABS 1449 laid with approved adhesives and grout on 22mm thick screeds in strict compliance to manufacturers instructions and SABS specification, with cove base and straight tops. Complete with corner and top trims. Fittings to include, ribbed angle tiles where there is change of level. Colour and pattern to architects approval.

#### S3: CEMENT SAND SCREED

5 mm high x 20 mm thick hardened cement sand screed skirting coved at 50 mm dia. to form a continuous joint with the adjoining screed floor finish to PA's approval. All to be manufactured and installed in strict compliance With SABS 1083 or latest revision.

#### WALL FINISHES:

R1: FACE BRICK BX face brick in common running bond to comply with SABS 227 and forming part of the structural work.

#### R2: EMULSION (PVA) PAINT - FULL HEIGHT

no. coats of PVA matt finish emulsion paint to SABS 1586 applied on plastered surface primed and with 1 no. coat undercoat to SABS 68' grade1, in accordance to manufacturer's instructions.

#### R3:ALKYD (ENAMEL) PAINT

no. coats matt (egg shell) finish alkyd (enamel) paint to SABS 630, type 2 applied on plastered surfaces with 1 no coat alkali resistant laster primer to SABS 1416 and 1 no. coat undercoat to SABS 681 grade1, in accordance to manufacturer's instructions.

#### R4: GLAZED CERAMIC WALL TILES / ENAMEL PAINT COMBO

Combination of; 600mm wide x 300mm x 7mm thick high glazed ceramic tiles To Specification "R5", laid on 15 mm thick plaster prepared to receive wall tiles fixed with approved adhesives and grout in compliance to manufacturer's specifications and government standard specifications laid from finish floor level to window level AND ENAMEL paint to specification "R3" To Comply with SABS 630 or latest revision applied from 2100 mm above finished floor level to ceiling height all in strict compliance to manufacturer's instructions. All to be manufactured and installed in strict compliance to the latest SABS Standards.

#### **R5:CERAMIC WALL TILES – FULL HEIGHT**

600mm x 300mm x 7mm thick high glazed ceramic tiles to Comply with \$AB\$ 22 or Latest revision, laid on 15 mm thick plaster prepared to receive wall tiles fixed with approved adhesives and grout in compliance to manufacturer's specifications and government standard specifications. Tiles to be laid to full ceiling height. All to be manufactured and installed in strict compliance SABS 22 Standard. All to be nanufactured and installed in strict compliance SABS 22 Standard.

#### CEILING AND CORNICE:

C1: 9mm GYPSUM BOARDS FLUSH PLASTERED CEILINGS OR EQUAL AND APPROVED GypCeil Classic" gypsum plasterboard ceilingor EQUAL & APPROVED consisting of 1 layer Gyproc RhinoBoard 9mm (locally manufactured,

ISO 9001 & 14001 certification, recycled paper content, Ecospecifier listing) fixed to timber brandering installed at maximum 300mm centers using Gyproc RhinoBoard Sharp Point Grabber Screws 32mm at maximum 150mm centers. Apply . Gyproc RhinoTape to all joints and skim the ceiling using Gyproc RhinoLite.

#### C2: FIBRE CEMENT BOARDS (H-JOINTED)

6.4mm thick GypCeil Prestige S" fibre cement ceiling boards or EQUAL & APPROVED consisting of 1 layer Gyproc RhinoBoard 9 mm (locally nanufactured, ISO 9001 & 14001 certification, recycled paper content, Ecospecifier listing, non-combustible to SANS 10177-5) fixed to EX 38mm x 50mm timber brandering installed at maximum 400mm centres using Gyproc RhinoBoard Sharp Point Grabber Screws 32mm at maximum 150mm centres with all necessary accessories, finished with 3 No. coats of super PVA external quality paint colour to PA's approval. Gyproc RhinoTape to all joints and skim the ceiling using Gyproc RhinoLite.

#### C3: PATENT SUSPENDED ACOUSTIC TILES OR EQUAL AND APPROVED

200mm x 600mm X 15mm Gyproc Celotex Pin Perforated or Fine Fissured OR EQUAL & APPROVED laid into Donn ceiling grid and secured into place using Donn Hold Down Clips @ 200mm c/c. Donn Wall Angle M6 fixed to the perimeter wall using fixings at 300mm centres. Donn T38 FR Main Tees (0.4mm thickness, Z150 galv. coating, locally manufactured, recycled content, ISO 9001 & 14001 certification) at 1200 centres & Donn T38V (1200 long) Cross Tees at 600 centres. Suspend main tees @ 1200mm c/c using Donn Hanger Strap 19mm suitably fixed o the building structural members. Donn Galvanized Hanger Strap 19mm at maximum 150mm on both sides of the fire notch. All fire otches to be in line. Suspend all full length 1200 Cross Tees at their mid-point using Donn Hanger Strap 19mm suitably fixed to the building structural members. All to comply with latest SANS 803 including all necessary accessories and installed in strict accordance to manufacturer's specifications.

#### C4 EMULSION (PVA) PAINT OR EQUAL AND APPROVED

mulsion (PVA) Paint on Skimmed Plastered Slab" 3No. coats of PVA emulsion ceiling paint to latest SANS 1586 approved on 6mm thick light weight hemi-hydrate gypsum plaster on concrete slab soffit.

#### **ROOF COVERING AND INSULATION:**

ER1: EMBOSSED ROOFING SHEET (TWO SIDES)


Roofing Sheets: 0.58mm Thick concealed fixing roofing sheets manufactured from roll-formed from certified steel complying with ISQ 550 (31). The profile shall have three trapezoidal ribs at 203mm centers giving a net cover of 406mm. The rib height shall be 41mm and provide capillary breaks. The male rib shall have spurs at 283mm centers to ensure a positive double interlocking action at side-laps. Each pan shall incorporate two stiffener ribs. Profiled roofsheets to be coated on both sides with "Global Coat" or "Chromadek Colour" and laid on structural timber/steel structure incorporating all necessary accessories such as flashings and eave closers in strict compliance to manufacturer's instruction


Insulation: SHALL EITHER BE: 1: where there are acoustic ceilings susspeded board, a heavy duty "Aluminium sisalation foil" shall be installed AND 2: where the steel work is exposed, a 50mm "FactoryBoard" manufactured from noncombustible glass fibres and thermo-setting resin binder supplied size 2400mm x 1200mm and 80ka/mÑ and finished with white metalized foil


Galvanised Steel (GI) Gutter: 150mm Wide x 100mm Deep x 0.6mm Eaves Gutter of Commercial Grade Steel With Class 2275 Galvanising To Comply With SABS 934 or latest Revision Fixed To Painted Fibre Cement Fascia Board Together with standard accessories discharging into Rainwater Downpipes.


Downpipe: 110 x110 x 0.6mm Thick Commercial Grade Galvanised Steel Sheet With Class Z275 Galvanising To Comply With SABS 934 or Latest Revision to or built into walls or cast in concrete columns fixed to brickwork or steel including brackets and self-taping screws To Manufacturer Installation Instructions.

Fascia board: 250 x 10 mm Fibre- Cement Fascia/Barge Board, Screw Fixed To Truss Ends & Counter Batten With Countersunk Brass Screws. Prepare & Apply One Universal Undercoat & Two Coats Super Acrylic P.V.A.









# blank flush plate **<u>Z2: CERAMIC PARAPLEGIC WC</u>**

**Z3: CERAMIC PARAPLEGIC WC** (CC)- CONCEALED CISTERN suitable extension lever, blank flush plate & offset push button for paraplegic access

Z4: CERAMIC STANDARD WC (BACK INLET) Vitreous china 900 outlet, back inlet pan to comply with SABS 497. Fitted complete with Back inlet exposed flush-valve complete with all necessary fittings as per manufacturer's specifications and applicable SABS standards. Flush valve to be fitted with suitable extension lever. **Z5: CERAMIC STANDARD WC (CC)** 

Vitreous china 900 outlet, back inlet pan to comply with SABS 497. Fitted complete with matching 7 litre pushbutton top dual flush cistern fitted with quality approved heavy duty thermoset lid, seat and complete with all necessary fittings as per manufacturer's specifications and applicable SABS standards. Z4: CERAMIC Wall Hung URINAL wall hang bowl urinal to comply with SABS 497. Supplied with suitable 38mmCP domical grating, CP top inlet spreader an two hanger brackets and fitted with exposed flush-valve, and suitable bottle trap chrome finish as per manufacturer's specifications and applicable SABS

SO1: SHOWER mm thick Enamelled steel shower tray size 900x900x160 mm manufactured with anti slip pattern, with rounded internal corners, and 38 mm BSP grated waste fittina in corner position fitted with Shower set and complying with SABS 226 comprising of approved: • Glazed Shower Cubicle with access door as per standard supply from manufacturer and sized to fit space configuration Overhead shower arm with wall flange. Chrome Plated Shower Head with ball jointed connector Chrome Plated Bath/shower diverter mixer-wall type with sliding wall flanges and concealed connections adjustable from 178 mm to 203 mm centres. Shower tray to be recessed 50 mm into a 100mm high concrete plinth with exposed plinth face tiled.

# WASH-HAND BASIN

B1: WHB & MIXER TAP eous china size 560 x 415mm rounded 'Tuscany', OR EQUAL AND APPROVE basin to comply with SABS 497 with single tapho configuration supplied with integrated overflow and chainstay hole through the centre semi-punched supplied with a 'Tuscany' pedestal and fitted with 1N 'Cobra Watertech' 15mm chrome pushbutton demand pillar tap with flanged backnut (code KM2.102) metering tap, 309-32 CP anti-theft plug with spindle, 308 pasin waste, 365/40 CP Bottle Trap, mounting kit and angle valves. B2: DISABLED BASIN 420mm semi rounded lavatory basin to comply with SABS 497, in two tap hole configuration fitted with; 2 No.chrome plated Elbow actic pillar-tap, with 1/4 turn ceramic disc head and blue & Red indicators water applications and flanged backnut, chrome plated waste, chrome plated 32 mm tanding overflow tube, chrome plated Bottle Trap supplied with all necessary pipe connections. Fixed with concealed wall bracket in accordance to th

# B3: WHITE GLAZED PORCELAIN WHB (VANITY)

ramic fireclay size 450x350mm oval self-rimming vanity basin to comply with SABS 497 in one tap hole configuration supplied without overflow and fitted with: 1No. chrome plated tap with flanged backnut (code KM2.102) metering tap, mounting kit and angle valves 400mm long flexible inlets and chrome plated bottle trap supplied with all necessary pipe connections. Basin mounted on cabinet or vanity slab with silicon sealant between contact areas in stric accordance to manufacture's specifications B4: SMALL BASIN & 2 TAPSTRAY & SHOWER SET (FOR WORKSHOPS) us china size 455x290mm wash basin to comply with SABS 497 in 2-tap hole configuration supplied with integrated overflow and chainstay hole with; 2Nc pillar taps, chrome plated anti-theft plug with spindle plug, slotted basin waste, chrome plated Bottle Trap, mounting kit and angle valves with 400mm long flexible inlets supplied with all necessary pipe connections. All brackets and fixing accessories in strict accordance to the manufacturer's specifications.

# B5: H/DUTY BASIN & 1No. TAP (FOR LABS)

Ceramic fire clay 560x405mm rectangular heavy duty basin in one taphole configuration to comply with SABS 497 and RHS hole plugged and fitted with;1No. pillar tap, Chrome Plated anti-theft plug with spindle plug, slotted basin waste, chrome plated Bottle Trap, mounting kit and angle valves with 400mm long flexible inlets supplied with all necessary pipe connections. Fitted to wall using 2No. Semi-concealed cast iron brackets in accordance to the manufacturer'

B6: MEDIC BASIN & FIITINGS (SICK BAY) Vireous china S10 x 420mm semi rounded lavatory basin to comply with SABS 497, in two tap hole configuration fitted with; 2 No.chrome plated Elbow action Vireous china S10 x 420mm semi rounded lavatory basin to comply with SABS 497, in two tap hole configuration fitted with; 2 No.chrome plated 2000 pillar-tap, with . turn ceramic disc head and blue & Red indicators water applications and flanged backnut, chrome plated waste, chrome plated 32mm standing overflow tube, chrome plated Bottle Trap supplied with all necessary pipe connections. Fixed with concealed wall bracket in accordance to the manufacturer's specifications. Combination of sanitaryware, accessories and general fittings comprising of: Mirror type K2. Paper towel dispenser K8 and bin type K3. Soap dispenser type K9

and grout in compliance to manufacturer's specifications and government standard specifications. Installation heights as indicated in the drawings. SINKS: X1: STAINLESS STEEL SINK Stainless steel 1000 x 457mm inset single end bowl with recessed drainage ledge and folded edges. Bowl to be fitted to kitchen cupboard (cupboard elsew measured), Grade 304 (18/10) Stainless Steel sink to comply with SABS 906 fitted with: Approved Sink mixer- wall type, chrome plated swivel Outlet, adjustab and supplied with suitable assessories in accordance to manufacturer's specifications. Sink installation height = 900mm AFFL. X2: STAINLESS STEEL SINK stainless steel 1500 x 457mm inset double end bowl with recessed drainage ledge and folded edges. Bowl to be fitted to kitchen cupboard (cupboard elsewhere measured), Grade 304 (18/10) Stainless Steel sink to comply with SABS 906 fitted with: Approved Sink mixer- wall tape, with chrome plated overarm

# X3: CERAMIC SINK brackets supplied with all necessary accessories (all to be acid resistant

X4: SINGLE WASH TROUGH (inset) & 2 no. TAPS X5: DOUBLE WASH TROUGH (inset) & 2 no. TAPS

# piece at height of 915mm AFFL

SANITARY ACCESSORIES

# K1: SS TOILET ROLL HOLDER- 2 ROLL

finish, including screws and dowels and all other necessary accessories in accordance to manufacturer's specifications. K2: GLASS MIRROR 5mm thick clear float glass silver-backed mirror, size 450x900mm height with polished bevelled edges 4 times holed for and fixed, with chromium plated dom headed mirror screws K3: SS WASTE BIN 328W x 826H x 203D Waste bin manufactured From 18/10 Stainless steel. Surface Satin Finish, Material Thickness 1.5mm, including Screws, dowels and all necessa

## accessories in accordance to manufacturer's specifications. K4: SANITARY BIN (PLASTIC

1 x 320mm x 600mm Plastic Sanitary Pedal Bin with capacity of 100 Liners per pack Complete with all necessary accessories and installed in accordance to manufacturer's specifications. K5: SOAP HOLDER Single semi-recessed ceramic soap dish Complete with all necessary accessories and installed in accordance to manufacturer's specifications.

### K6: WALL GRAB RAILS-PARAPLEGIC Stainless steel 914 x 90 x 32mm diameter wall (rear) grab rail, in satin polished finish complete with SS fixing screws and plastic wall plugs. Installed as per manufacturer's instructions.

K7: GRAB RAILS (RIGHT/LEFT HAND)-PARAPLEGIC stainless steel 1018 x 90 x 32mm diameter right/left hand side toilet grab rail with 450mm high centre flange, in satin polished finish complete with SS fixing screw and plastic wall plugs. Installed as per manufacturer's instructions **K8: PAPER TOWEL DISPENSER** 

350mmWx365mmHx230mmD tear and dry paper hand towel dispenser in stainless steel. Complete with screws, locking key, and all necessary accessories ar installed in accordance to manufacturer's specifications. K9: SOAP DISPENSER/DISH- WALL MOUNTED 115W x 270H x 110D Stailess steel Hands Free soap dispenser. Complete with screws, locking key, and all necessary accessories and installed in accordance manufacturer's specifications.

# K10: ALUMINIUM COAT HOOKS (Multirack) with Screws

K11: HAND DRYER (Hands free) As per Electrical Engineers specification K12: TOWEL RAIL

# architect's drawing.

K13: SHOWER CURTAIN RAIL (straight) 20mm dia. standard chromium plated shower curtain rail 1300mm long with flanged ends and screws CP fixing height as per PA's drawing.

# GENERAL FIXTURES

G1: DOOR PROTECTOR 200mm wide uPVC Door Protector manufactured in high impact resistant rigid uPVC (Colour Grey) and cut to suit door width from 3m length, installed strictly accordance to manufacturer's specifications. Installation height 900mm above FFL, or as specified. G2: PROJECTOR SCREEN Pull down PVC screen size 2440 x 1850mm (viewing area 2340 x 1750mm) with wall-mounted code SC0400 Keystone Brackets Adjustable Set of 2, size 300mm. To be supplied complete with all accessories, and fitted in strict accordance with manufactures instructions. G3: PINBOARD 1500W X 1000H Vinboard size 1000mm H x 1500mm W comprising of laminated soft board core pinning material beaded all round with anodised aluminium channel surrour mitred at the corners. To be fitted complete with fixing brackets, screws and wall plugs at 900mm above floor level. G4: PINBOARD 3000W X 1200H Pinboard size 1200mm H x 3000mm W comprising of laminated soft board core pinning material beaded all round with anodised aluminium channel surrour mitred at the corners. To be fitted complete with fixing brackets, screws and wall plugs at 900mm above floor level G5: WINDOW NORMAL BLINDS(vertical fabric) 27 mm vertical deco blinds with anodised aluminium headrail fitted with colour coordinated insert. All runners o be wheeled and fitted with individual clut mechanism. All runners to be connected by stainless steel links. Tilt mechanism to be operated by a nylon ball chain with a reduction gear inside a fully enclose cap. Blinds to be face fixed (fixed over the window opening) by means of concealed type fixing brackets. G6: FLOOR DRAIN Cast iron flat type full-flow outlets size 110 mm diameter with centre bolt, , including connections to downpipes. Co-extruded heavy-duty stainless steel movement joint strip, with polyurethane infill (colour grey). To be installed within the tile surface over the 20mm expansion

G7: SS FLOOR EXPANSION JOINT COVER joints, in accordance to the manufacturer's specifications. G8: CHALKBOARDS- GREEN SURFACE COLOUR

accordance with the manufacturer's instructions

Vitreous ching 90° outlet WC or equal and approved top inlet closed rim back-to-wall pan, Floor Mounted to comply with SABS 497 & Fitted with "Jo Thermoset Plastic Seat". Fitted with Concealed Flushing Cistern for WC 6-7 litres adjustable with small discharge value access pneumatic discharge val Installed with dual flush ability & complete with all necessary fittings to manufacturer's specification and applicable SABS standards. Flush valve to be fitted with

/itreous china 900 outlet or equal and approved, top inlet closed rim back-to-wall pan to comply with SABS 497. Fitted with Cistern Installed complete with c necessary fittings to manufacturer's specification and applicable SABS standards. Flush valve to be fitted with suitable extension lever.

Vitreous china 900 outlet WC or equal and approved top inlet closed rim back-to-wall pan, Floor Mounted to comply with SABS 497 & Fitted with "Jac Thermoset Plastic Seat". Fitted with Concealed Flushing Cistern for WC 6-7 litres adjustable with small discharge valve access pneumatic discharge valve Installed with dual flush ability & complete with all necessary fittings to manufacturer's specification and applicable SABS standards. Flush valve to be fitted with

• Splashback comprising 2no. rows of wall tile finish type R5 as per finishes schedule

swivel Outlet, adjustable wall flanges and supplied with suitable acesories in accordance to manufacturer's specifications. Sink installation height = 900mm AFFI Ceramic fireclay 435 x 335 x 180 mm rectanaular laboratory sink without overflow, with a centre end waste outlet, fitted to the wall on two semi-concealer

x 500mm Inset washtrough, manufactured from grade 18/10 SS, stainless steel with radiused internal corners and provision for a 40mm dia, outlet. Fitte with Approved 2No. CP bibtaps - plain extended chrome plated, complete with sliding wall flanges, Un-slotted sink waste with back nut, plug with stirrup, cho and stay. CP, 'P' trap, with deep seal and cleaning eye. Rough brass. Sink installation height = 900mm AFFL. Cut out size 535 x 425mm.

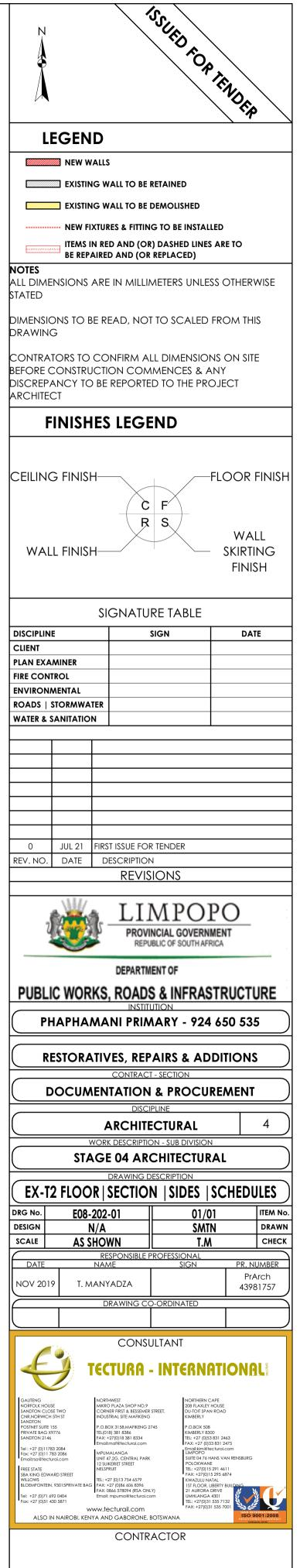
x 553 x 260mm Double bowl wall hung washtub manufactured from grade 304 (18/10) SS, radiused internal corners and provision for a 40mm dia. outle fitted with: Approved 2no wall type bibtaps, with Swivel Outlet, adjustable wall flanges and exposed adjustable connections. CP. Un-slotted sink waste with bac nut and plug with stirrup. CP, Double drain black rubber deep seal 'P'-Trap. Sink mounted on 2no. 25mm square SS gallow brackets, front leg and adjustable fo

ndard stainless steel toilet roll holder (2 roll) 153mm width x 270mm high 275mm depth Toilet Roll Holder manufactured from 18/10 Stainless Steel, surface Sa

820mm Wide x 220mm High x 90mm High Aluminium Multi-rack Hat and Coat Hook in multi-track two Hooks Configuration With Anodised Silver Finish Comple

55mm dia. Polished 900mm long towel rail complete with all necessary accessories in accordance to manufacturer's specifications. Installation height as per

system 1000 standard WRITEBOARD or EQUAL & APPROVED vitreous enamelled steel utility school chalkboards wall-mounted size 4800mm x 1140mm hig manufactured in accordance with SABS Standard CKS 36/2004 Edition 4 and suitable for Class 1: Heavy Duty applications, as defined therein. Enamel steel Util chalk board surfaces to be matt and finely structured, olive green in colour (Vitrex Colour Reference - Chalk Board Green LM1797/2), supplied complete wil ntegral anodised aluminium chalk rail (ACR), fixing components and secured in position to brickwork. The Chalk boards are to be fixed in position strictly



AUTOCAD

PRO JECT NUMBER

## F1: FULLY FLEXIBLE TILES (Corrosive Resistant & Anti-Slippery)

300 x 300 x 2.0mm thick (colour type to architects approval), OR EQUAL AND APPROVED, quartz reinforced semi-flexible vinyl floor tiles to SABS Specification 581: 1992 (or later revision), and laid to SABS 070 (or later revision) and in accordance to manufacturer's specifications on cement screed subfloor. Fittings to include, ribbed angle tiles where there is change of level & Movement Joints of 6mm Wide With Patent Aluminium Movement Joints Strips Consisting Of Synthetic Fibre Inserts Installed At Intervals As Per Manufacturer's Instruction. Colour and pattern to architects approval F2: PORCELAIN TILES -MATT 600 x 600 x10mm thick matt porcelain tile to comply with SABS 1449 laid on approved pattern by an approved specialist to comply with

SABS 107 and approved adhesives and grout on screeds With Thickness/Specification in strict compliance to manufacturers instructions and SABS specification. Fittings to include, ribbed angle tiles where there is change of level & Movement Joints of 6mm Wide With Patent Aluminium Movement Joints Strips Consisting Of Synthetic Fibre Inserts Installed At Intervals As Per Manufacturer's Instruction. Colour and pattern to architects approval.

#### F3: CARPET TILES

500mm x 500mm , 100% PFX staple fibre carpet tiles To Comply With SABS 1419 (heavy commercial) consisting of fibres set out on waterproof vinyl backing and to comply with EN 1307 Wear Class 4 (heavy duty), laid with approved adhesive on 30mm thick cement screeds in strict compliance with manufacturer's instructions. Carpet tiles to conform to BS 4790 on fire rating, and DIN 54324 on wira test and ISO body test at less than 2Kv at 25% RH on static electricity. Colour and pattern to architects approval.

#### F4: CEMENT SAND SCREED

30mm thick polished cement sand screed with 13mm Stone Nominal aggregate for Topping to comply with SABS 1083 or latest revision for concrete.

#### **F5: EXTERIOR MULTI COLOURED CONCRETE INTERLOCKING PAVERS**

55mm thick multi-coloured concrete pavers laid on sand bedding to civil/structural engineer's specification in approved pattern and compacted to approval and grouted in strict accordance to manufacturer's specifications. All to be manufactured and installed in strict compliance to SABS 1058 or Latest Revision.

#### F6: GRANOLITHIC FINISH

22 mm thick untinted Granolithic finish composed of one part cement, one part fine sand, two parts coarse sand and one part granite that would pass through a 5mm mesh sieve; laid by specialist in panels not exceeding 10m2. divided with approved brass dividing strips. All to be manufactured and installed in strict compliance to the latest SABS approved standards. Colour, pattern and aggregate size to architects approval.

#### F7: INTERLOCKING PAVERS (RIGID PAVING/VEHICULAR WAYS)

220mm x 197mm x 80 mm thick concrete interlocking pavers, 25 mpa, manufactured to SABS spec 1058, laid on sand bedding to civil/structural engineer's specification to a 'herringbone' pattern to the Architect's approval.

#### F8: SEMI FLEXIBLE VINLY SHEETING (CORROSIVE RESISTANT/ANTI-SLIPPERY)

2.5mm Thick Heavy Traffic Use, Corrosive Resistant & Anti-Slippery Vinyl Sheeting Semi-Flexible To Comply With SABS 586, With Static Dissipative Properties Throughout Thickness, Engineered for ESD or SD (anti-static) Protection Vinyl Sheet, Laid on Self -Levelled Smooth Screed alued with conducive adhesive To SARS 070 or Latest Revision In Accordance To Manufacturer's Instructions And Installed By Approved Specialist. Joints Shall be Welded as Per Manufacturer's Specifications With No more than 2mm Gap. Clean & Polish Floor In Compliance With SABS 1042. Colour To Architect Approval On Sample Presentation. Contractor to provide Certificate of Static Current Conductivity. Contractor to provide Certificate of Static Current Conductivity, Corrosive resistant & Anti-Slippery.

#### F9: GRAVEL FINISH ON SAND LAYER

32mm Gravel On Compacted Sand Layer Base as Per PSE Details Installed in All Duct Chambers Accommodating Sanitary Services.

#### SKIRTING:

#### S1: HARDWOOD OR EQUAL AND APPROVED

"Ex 75mm x 20mm Moulded Hardwood Skirting" to comply with SANS 1099, fixed to walls in long lengths with splayed heading joints and mitred coners with screws and plugs at centres not exceeding 600mm, and fixed with a 19mm x 19mm quadrant beading. The skirting to be vanished with 3No. coats of egg shell clear vanish to comply with SABS/SANS 381 type 1.

#### S2: CERAMIC TILE SKIRTING

600mm wide x 100mm high x 7mm thick matt porcelain tile to comply with SABS 1449 laid with approved adhesives and grout on 22mm thick screeds in strict compliance to manufacturers instructions and SABS specification, with cove base and straight tops. Complete with corner and top trims. Fittings to include, ribbed angle tiles where there is change of level. Colour and pattern to architects approval.

#### S3: CEMENT SAND SCREED

5 mm high x 20 mm thick hardened cement sand screed skirting coved at 50 mm dia. to form a continuous joint with the adjoining screed floor finish to PA's approval. All to be manufactured and installed in strict compliance With SABS 1083 or latest revision.

#### WALL FINISHES:

R1: FACE BRICK BX face brick in common running bond to comply with SABS 227 and forming part of the structural work.

R2: EMULSION (PVA) PAINT - FULL HEIGHT no. coats of PVA matt finish emulsion paint to SABS 1586 applied on plastered surface primed and with 1 no. coat undercoat to SABS 68'

#### grade1, in accordance to manufacturer's instructions.

R3:ALKYD (ENAMEL) PAINT no. coats matt (egg shell) finish alkyd (enamel) paint to SABS 630, type 2 applied on plastered surfaces with 1 no coat alkali resistant laster primer to SABS 1416 and 1 no. coat undercoat to SABS 681 grade1, in accordance to manufacturer's instructions.

#### R4: GLAZED CERAMIC WALL TILES / ENAMEL PAINT COMBO

Combination of; 600mm wide x 300mm x 7mm thick high glazed ceramic tiles To Specification "R5", laid on 15 mm thick plaster prepared to receive wall tiles fixed with approved adhesives and grout in compliance to manufacturer's specifications and government standard specifications laid from finish floor level to window level AND ENAMEL paint to specification "R3" To Comply with SABS 630 or latest revision applied from 2100 mm above finished floor level to ceiling height all in strict compliance to manufacturer's instructions. All to be manufactured and installed in strict compliance to the latest SABS Standards.

#### **R5:CERAMIC WALL TILES – FULL HEIGHT**

600mm x 300mm x 7mm thick high glazed ceramic tiles to Comply with \$AB\$ 22 or Latest revision, laid on 15 mm thick plaster prepared to receive wall tiles fixed with approved adhesives and grout in compliance to manufacturer's specifications and government standard specifications. Tiles to be laid to full ceiling height. All to be manufactured and installed in strict compliance SABS 22 Standard. All to be nanufactured and installed in strict compliance SABS 22 Standard.

#### CEILING AND CORNICE:

C1: 9mm GYPSUM BOARDS FLUSH PLASTERED CEILINGS OR EQUAL AND APPROVED SypCeil Classic" gypsum plasterboard ceilingor EQUAL & APPROVED consisting of 1 layer Gyproc RhinoBoard 9mm (locally manufactured,

ISO 9001 & 14001 certification, recycled paper content, Ecospecifier listing) fixed to timber brandering installed at maximum 300mm centers using Gyproc RhinoBoard Sharp Point Grabber Screws 32mm at maximum 150mm centers. Apply . Gyproc RhinoTape to all joints and skim the ceiling using Gyproc RhinoLite.

#### C2: FIBRE CEMENT BOARDS (H-JOINTED)

6.4mm thick GypCeil Prestige S" fibre cement ceiling boards or EQUAL & APPROVED consisting of 1 layer Gyproc RhinoBoard 9 mm (locally nanufactured, ISO 9001 & 14001 certification, recycled paper content, Ecospecifier listing, non-combustible to SANS 10177-5) fixed to EX 38mm x 50mm timber brandering installed at maximum 400mm centres using Gyproc RhinoBoard Sharp Point Grabber Screws 32mm at maximum 150mm centres with all necessary accessories, finished with 3 No. coats of super PVA external quality paint colour to PA's approval. Gyproc RhinoTape to all joints and skim the ceiling using Gyproc RhinoLite.

#### C3: PATENT SUSPENDED ACOUSTIC TILES OR EQUAL AND APPROVED

200mm x 600mm X 15mm Gyproc Celotex Pin Perforated or Fine Fissured OR EQUAL & APPROVED laid into Donn ceiling grid and secured into place using Donn Hold Down Clips @ 200mm c/c. Donn Wall Angle M6 fixed to the perimeter wall using fixings at 300mm centres. Donn T38 FR Main Tees (0.4mm thickness, Z150 galv. coating, locally manufactured, recycled content, ISO 9001 & 14001 certification) at 1200 centres & Donn T38V (1200 long) Cross Tees at 600 centres. Suspend main tees @ 1200mm c/c using Donn Hanger Strap 19mm suitably fixed o the building structural members. Donn Galvanized Hanger Strap 19mm at maximum 150mm on both sides of the fire notch. All fire otches to be in line. Suspend all full length 1200 Cross Tees at their mid-point using Donn Hanger Strap 19mm suitably fixed to the building structural members. All to comply with latest SANS 803 including all necessary accessories and installed in strict accordance to manufacturer's specifications.

#### C4 EMULSION (PVA) PAINT OR EQUAL AND APPROVED

mulsion (PVA) Paint on Skimmed Plastered Slab" 3No. coats of PVA emulsion ceiling paint to latest SANS 1586 approved on 6mm thick light weight hemi-hydrate gypsum plaster on concrete slab soffit.

#### **ROOF COVERING AND INSULATION:**

ER1: EMBOSSED ROOFING SHEET (TWO SIDES)


Roofing Sheets: 0.58mm Thick concealed fixing roofing sheets manufactured from roll-formed from certified steel complying with ISQ 550 (31). The profile shall have three trapezoidal ribs at 203mm centers giving a net cover of 406mm. The rib height shall be 41mm and provide capillary breaks. The male rib shall have spurs at 283mm centers to ensure a positive double interlocking action at side-laps. Each pan shall incorporate two stiffener ribs. Profiled roofsheets to be coated on both sides with "Global Coat" or "Chromadek Colour" and laid on structural timber/steel structure incorporating all necessary accessories such as flashings and eave closers in strict compliance to manufacturer's instruction


Insulation: SHALL EITHER BE: 1: where there are acoustic ceilings susspeded board, a heavy duty "Aluminium sisalation foil" shall be installed AND 2: where the steel work is exposed, a 50mm "FactoryBoard" manufactured from noncombustible glass fibres and thermo-setting resin binder supplied size 2400mm x 1200mm and 80ka/mÑ and finished with white metalized foil

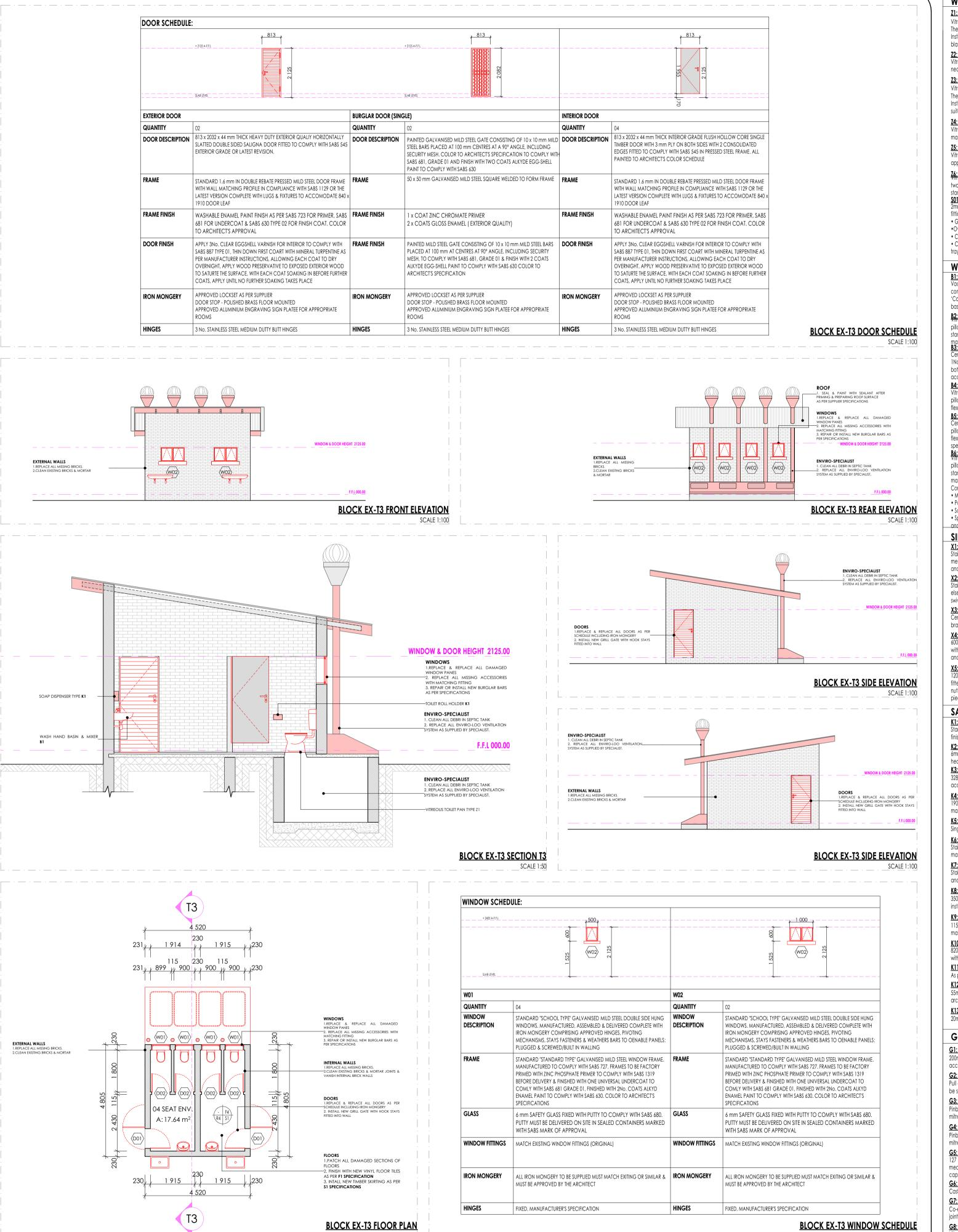
Galvanised Steel (GI) Gutter: 150mm Wide x 100mm Deep x 0.6mm Eaves Gutter of Commercial Grade Steel With Class 2275 Galvanising To Comply With SABS 934 or latest Revision Fixed To Painted Fibre Cement Fascia Board Together with standard accessories discharging into Rainwater Downpipes.


Downpipe: 110 x110 x 0.6mm Thick Commercial Grade Galvanised Steel Sheet With Class Z275 Galvanising To Comply With SABS 934 or Latest Revision to or built into walls or cast in concrete columns fixed to brickwork or steel including brackets and self-taping screws To Manufacturer Installation Instructions.

Fascia board: 250 x 10 mm Fibre- Cement Fascia/Barge Board, Screw Fixed To Truss Ends & Counter Batten With Countersunk Brass Screws. Prepare & Apply One Universal Undercoat & Two Coats Super Acrylic P.V.A.









## suitable extension lever, blank flush plate & offset push button for paraplegic access Z4: CERAMIC STANDARD WC (BACK INLET) manufacturer's specifications and applicable SABS standards. Flush valve to be fitted with suitable extension lever. **Z5: CERAMIC STANDARD WC (CC)** Z4: CERAMIC Wall Hung URINAL wall hang bowl urinal to comply with SABS 497. Supplied with suitable 38mmCP domical grating, CP top inlet spreader an two hanger brackets and fitted with exposed flush-valve, and suitable bottle trap chrome finish as per manufacturer's specifications and applicable SABS SO1: SHOWER fittina in corner position fitted with Shower set and complying with SABS 226 comprising of approved: • Glazed Shower Cubicle with access door as per standard supply from manufacturer and sized to fit space configuration Overhead shower arm with wall flange. Chrome Plated Shower Head with ball jointed connector tray to be recessed 50 mm into a 100mm high concrete plinth with exposed plinth face tiled. WASH-HAND BASIN B1: WHB & MIXER TAP

pasin waste, 365/40 CP Bottle Trap, mounting kit and angle valves.

B3: WHITE GLAZED PORCELAIN WHB (VANITY)

bottle trap supplied with all necessary pipe connections. Basin mounted on cabinet or vanity slab with silicon sealant between contact areas in stric accordance to manufacture's specifications B4: SMALL BASIN & 2 TAPSTRAY & SHOWER SET (FOR WORKSHOPS) us china size 455x290mm wash basin to comply with SABS 497 in 2-tap hole configuration supplied with integrated overflow and chainstay hole with; 2Nc pillar taps, chrome plated anti-theft plug with spindle plug, slotted basin waste, chrome plated Bottle Trap, mounting kit and angle valves with 400mm long flexible inlets supplied with all necessary pipe connections. All brackets and fixing accessories in strict accordance to the manufacturer's specifications.

B5: H/DUTY BASIN & 1No. TAP (FOR LABS) Ceramic fire clay 560x405mm rectangular heavy duty basin in one taphole configuration to comply with SABS 497 and RHS hole plugged and fitted with;1No. pillar tap, Chrome Plated anti-theft plug with spindle plug, slotted basin waste, chrome plated Bottle Trap, mounting kit and angle valves with 400mm long flexible inlets supplied with all necessary pipe connections. Fitted to wall using 2No. Semi-concealed cast iron brackets in accordance to the manufacturer'

B6: MEDIC BASIN & FIITINGS (SICK BAY) Vireous china S10 x 420mm semi rounded lavatory basin to comply with SABS 497, in two tap hole configuration fitted with; 2 No.chrome plated Elbow action Vireous china S10 x 420mm semi rounded lavatory basin to comply with SABS 497, in two tap hole configuration fitted with; 2 No.chrome plated 2000 pillar-tap, with . turn ceramic disc head and blue & Red indicators water applications and flanged backnut, chrome plated waste, chrome plated 32mm standing overflow tube, chrome plated Bottle Trap supplied with all necessary pipe connections. Fixed with concealed wall bracket in accordance to the manufacturer's specifications. Combination of sanitaryware, accessories and general fittings comprising of: Mirror type K2.

 Paper towel dispenser K8 and bin type K3. Soap dispenser type K9 • Splashback comprising 2no. rows of wall tile finish type R5 as per finishes schedule and grout in compliance to manufacturer's specifications and government standard specifications. Installation heights as indicated in the drawings.

# X1: STAINLESS STEEL SINK

and supplied with suitable assessories in accordance to manufacturer's specifications. Sink installation height = 900mm AFFL. X2: STAINLESS STEEL SINK X3: CERAMIC SINK

brackets supplied with all necessary accessories (all to be acid resistant X4: SINGLE WASH TROUGH (inset) & 2 no. TAPS

X5: DOUBLE WASH TROUGH (inset) & 2 no. TAPS

# piece at height of 915mm AFFL

SANITARY ACCESSORIES K1: SS TOILET ROLL HOLDER- 2 ROLL ndard stainless steel toilet roll holder (2 roll) 153mm width x 270mm high 275mm depth Toilet Roll Holder manufactured from 18/10 Stainless Steel, surface Sa finish, including screws and dowels and all other necessary accessories in accordance to manufacturer's specifications. K2: GLASS MIRROR 5mm thick clear float glass silver-backed mirror, size 450x900mm height with polished bevelled edges 4 times holed for and fixed, with chromium plated dom headed mirror screws

K3: SS WASTE BIN 328W x 826H x 203D Waste bin manufactured From 18/10 Stainless steel, Surface Satin Finish, Material Thickness 1.5mm, including Screws, dowels and all necessa accessories in accordance to manufacturer's specifications.

K4: SANITARY BIN (PLASTIC 1 x 320mm x 600mm Plastic Sanitary Pedal Bin with capacity of 100 Liners per pack Complete with all necessary accessories and installed in accordance to manufacturer's specifications.

# K5: SOAP HOLDER

K6: WALL GRAB RAILS-PARAPLEGIC Stainless steel 914 x 90 x 32mm diameter wall (rear) grab rail, in satin polished finish complete with SS fixing screws and plastic wall plugs. Installed as per manufacturer's instructions. K7: GRAB RAILS (RIGHT/LEFT HAND)-PARAPLEGIC

stainless steel 1018 x 90 x 32mm diameter right/left hand side toilet grab rail with 450mm high centre flange, in satin polished finish complete with SS fixing screw and plastic wall plugs. Installed as per manufacturer's instructions **K8: PAPER TOWEL DISPENSER** 

350mmWx365mmHx230mmD tear and dry paper hand towel dispenser in stainless steel. Complete with screws, locking key, and all necessary accessories ar installed in accordance to manufacturer's specifications. K9: SOAP DISPENSER/DISH- WALL MOUNTED 115W x 270H x 110D Stailess steel Hands Free soap dispenser. Complete with screws, locking key, and all necessary accessories and installed in accordance

manufacturer's specifications. K10: ALUMINIUM COAT HOOKS (Multirack) 820mm Wide x 220mm High x 90mm High Aluminium Multi-rack Hat and Coat Hook in multi-track two Hooks Configuration With Anodised Silver Finish Comple with Screws

K11: HAND DRYER (Hands free) As per Electrical Engineers specification K12: TOWEL RAIL

architect's drawing.

K13: SHOWER CURTAIN RAIL (straight)

# GENERAL FIXTURES

G1: DOOR PROTECTOR 200mm wide uPVC Door Protector manufactured in high impact resistant rigid uPVC (Colour Grey) and cut to suit door width from 3m length, installed strictly accordance to manufacturer's specifications. Installation height 900mm above FFL, or as specified. G2: PROJECTOR SCREEN Pull down PVC screen size 2440 x 1850mm (viewing area 2340 x 1750mm) with wall-mounted code SC0400 Keystone Brackets Adjustable Set of 2, size 300mm. To be supplied complete with all accessories, and fitted in strict accordance with manufactures instructions. G3: PINBOARD 1500W X 1000H Vinboard size 1000mm H x 1500mm W comprising of laminated soft board core pinning material beaded all round with anodised aluminium channel surrour mitred at the corners. To be fitted complete with fixing brackets, screws and wall plugs at 900mm above floor level. G4: PINBOARD 3000W X 1200H Pinboard size 1200mm H x 3000mm W comprising of laminated soft board core pinning material beaded all round with anodised aluminium channel surrour mitred at the corners. To be fitted complete with fixing brackets, screws and wall plugs at 900mm above floor level G5: WINDOW NORMAL BLINDS(vertical fabric) 27 mm vertical deco blinds with anodised aluminium headrail fitted with colour coordinated insert. All runners o be wheeled and fitted with individual clut mechanism. All runners to be connected by stainless steel links. Tilt mechanism to be operated by a nylon ball chain with a reduction gear inside a fully enclose cap. Blinds to be face fixed (fixed over the window opening) by means of concealed type fixing brackets. G6: FLOOR DRAIN Cast iron flat type full-flow outlets size 110 mm diameter with centre bolt, , including connections to downpipes. Co-extruded heavy-duty stainless steel movement joint strip, with polyurethane infill (colour grey). To be installed within the tile surface over the 20mm expansion

G7: SS FLOOR EXPANSION JOINT COVER joints, in accordance to the manufacturer's specifications. G8: CHALKBOARDS- GREEN SURFACE COLOUR system 1000 standard WRITEBOARD or EQUAL & APPROVED vitreous enamelled steel utility school chalkboards wall-mounted size 4800mm x 1140mm hig manufactured in accordance with SABS Standard CKS 36/2004 Edition 4 and suitable for Class 1: Heavy Duty applications, as defined therein. Enamel steel Util chalk board surfaces to be matt and finely structured, olive green in colour (Vitrex Colour Reference - Chalk Board Green LM1797/2), supplied complete wil ntegral anodised aluminium chalk rail (ACR), fixing components and secured in position to brickwork. The Chalk boards are to be fixed in position strictly

accordance with the manufacturer's instructions

Vitreous ching 90° outlet WC or equal and approved top inlet closed rim back-to-wall pan, Floor Mounted to comply with SABS 497 & Fitted with "Jo Thermoset Plastic Seat". Fitted with Concealed Flushing Cistern for WC 6-7 litres adjustable with small discharge value access pneumatic discharge val Installed with dual flush ability & complete with all necessary fittings to manufacturer's specification and applicable SABS standards. Flush valve to be fitted with

/itreous china 900 outlet or equal and approved, top inlet closed rim back-to-wall pan to comply with SABS 497. Fitted with Cistern Installed complete with c necessary fittings to manufacturer's specification and applicable SABS standards. Flush valve to be fitted with suitable extension lever.

Vitreous china 900 outlet WC or equal and approved top inlet closed rim back-to-wall pan, Floor Mounted to comply with SABS 497 & Fitted with "Jac Thermoset Plastic Seat". Fitted with Concealed Flushing Cistern for WC 6-7 litres adjustable with small discharge valve access pneumatic discharge valve Installed with dual flush ability & complete with all necessary fittings to manufacturer's specification and applicable SABS standards. Flush valve to be fitted with

Vitreous china 900 outlet, back inlet pan to comply with SABS 497. Fitted complete with Back inlet exposed flush-valve complete with all necessary fittings as per

Vitreous china 900 outlet, back inlet pan to comply with SABS 497. Fitted complete with matching 7 litre pushbutton top dual flush cistern fitted with quality approved heavy duty thermoset lid, seat and complete with all necessary fittings as per manufacturer's specifications and applicable SABS standards.

mm thick Enamelled steel shower tray size 900x900x160 mm manufactured with anti slip pattern, with rounded internal corners, and 38 mm BSP grated waste

Chrome Plated Bath/shower diverter mixer-wall type with sliding wall flanges and concealed connections adjustable from 178 mm to 203 mm centres. Shower

eous china size 560 x 415mm rounded 'Tuscany', OR EQUAL AND APPROVE basin to comply with SABS 497 with single tapho configuration supplied with integrated overflow and chainstay hole through the centre semi-punched supplied with a 'Tuscany' pedestal and fitted with 1N 'Cobra Watertech' 15mm chrome pushbutton demand pillar tap with flanged backnut (code KM2.102) metering tap, 309-32 CP anti-theft plug with spindle, 308

B2: DISABLED BASIN 420mm semi rounded lavatory basin to comply with SABS 497, in two tap hole configuration fitted with; 2 No.chrome plated Elbow actic pillar-tap, with 1/4 turn ceramic disc head and blue & Red indicators water applications and flanged backnut, chrome plated waste, chrome plated 32 mm tanding overflow tube, chrome plated Bottle Trap supplied with all necessary pipe connections. Fixed with concealed wall bracket in accordance to th

ramic fireclay size 450x350mm oval self-rimming vanity basin to comply with SABS 497 in one tap hole configuration supplied without overflow and fitted with: 1No. chrome plated tap with flanged backnut (code KM2.102) metering tap, mounting kit and angle valves 400mm long flexible inlets and chrome plated

Stainless steel 1000 x 457mm inset single end bowl with recessed drainage ledge and folded edges. Bowl to be fitted to kitchen cupboard (cupboard elsew measured), Grade 304 (18/10) Stainless Steel sink to comply with SABS 906 fitted with: Approved Sink mixer- wall type, chrome plated swivel Outlet, adjustab

stainless steel 1500 x 457mm inset double end bowl with recessed drainage ledge and folded edges. Bowl to be fitted to kitchen cupboard (cupboard elsewhere measured), Grade 304 (18/10) Stainless Steel sink to comply with SABS 906 fitted with: Approved Sink mixer- wall tape, with chrome plated overarm swivel Outlet, adjustable wall flanges and supplied with suitable acesories in accordance to manufacturer's specifications. Sink installation height = 900mm AFFI Ceramic fireclay 435 x 335 x 180 mm rectanaular laboratory sink without overflow, with a centre end waste outlet, fitted to the wall on two semi-concealer

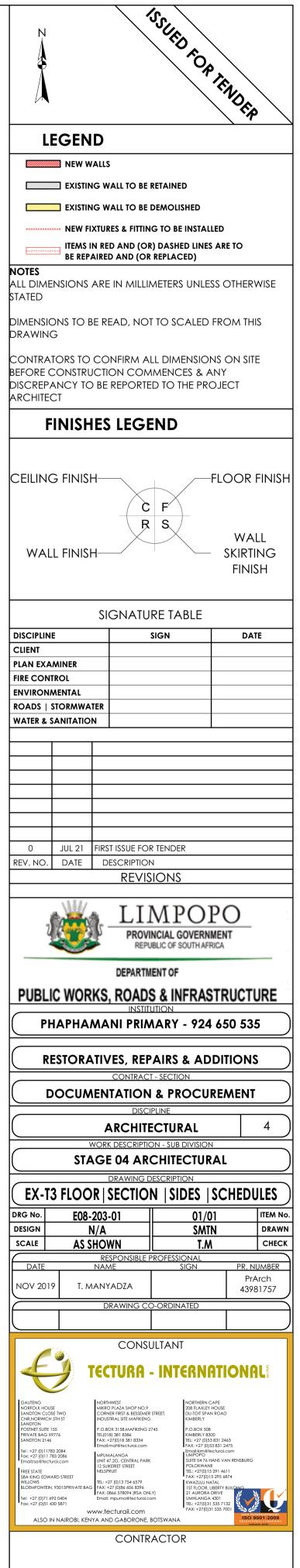
x 500mm Inset washtrough, manufactured from grade 18/10 SS, stainless steel with radiused internal corners and provision for a 40mm dia, outlet. Fitte with Approved 2No. CP bibtaps - plain extended chrome plated, complete with sliding wall flanges, Un-slotted sink waste with back nut, plug with stirrup, cho and stay. CP, 'P' trap, with deep seal and cleaning eye. Rough brass. Sink installation height = 900mm AFFL. Cut out size 535 x 425mm.

x 553 x 260mm Double bowl wall hung washtub manufactured from grade 304 (18/10) SS, radiused internal corners and provision for a 40mm dia. outle fitted with: Approved 2no wall type bibtaps, with Swivel Outlet, adjustable wall flanges and exposed adjustable connections. CP. Un-slotted sink waste with bac nut and plug with stirrup. CP, Double drain black rubber deep seal 'P'-Trap. Sink mounted on 2no. 25mm square SS gallow brackets, front leg and adjustable fo

Single semi-recessed ceramic soap dish Complete with all necessary accessories and installed in accordance to manufacturer's specifications.

55mm dia. Polished 900mm long towel rail complete with all necessary accessories in accordance to manufacturer's specifications. Installation height as pe

20mm dia. standard chromium plated shower curtain rail 1300mm long with flanged ends and screws CP fixing height as per PA's drawing.



AUTOCAD

PRO JECT NUMBER

## F1: FULLY FLEXIBLE TILES (Corrosive Resistant & Anti-Slippery)

300 x 300 x 2.0mm thick (colour type to architects approval), OR EQUAL AND APPROVED, quartz reinforced semi-flexible vinyl floor tiles to SABS Specification 581: 1992 (or later revision), and laid to SABS 070 (or later revision) and in accordance to manufacturer's specifications on cement screed subfloor. Fittings to include, ribbed angle tiles where there is change of level & Movement Joints of 6mm Wide With Patent Aluminium Movement Joints Strips Consisting Of Synthetic Fibre Inserts Installed At Intervals As Per Manufacturer's Instruction. Colour and pattern to architects approval F2: PORCELAIN TILES -MATT 600 x 600 x10mm thick matt porcelain tile to comply with SABS 1449 laid on approved pattern by an approved specialist to comply with

SABS 107 and approved adhesives and grout on screeds With Thickness/Specification in strict compliance to manufacturers instructions and SABS specification. Fittings to include, ribbed angle tiles where there is change of level & Movement Joints of 6mm Wide With Patent Aluminium Movement Joints Strips Consisting Of Synthetic Fibre Inserts Installed At Intervals As Per Manufacturer's Instruction. Colour and pattern to architects approval.

#### F3: CARPET TILES

500mm x 500mm , 100% PFX staple fibre carpet tiles To Comply With SABS 1419 (heavy commercial) consisting of fibres set out on waterproof vinyl backing and to comply with EN 1307 Wear Class 4 (heavy duty), laid with approved adhesive on 30mm thick cement screeds in strict compliance with manufacturer's instructions. Carpet tiles to conform to BS 4790 on fire rating, and DIN 54324 on wira test and ISO body test at less than 2Kv at 25% RH on static electricity. Colour and pattern to architects approval.

#### F4: CEMENT SAND SCREED

30mm thick polished cement sand screed with 13mm Stone Nominal aggregate for Topping to comply with SABS 1083 or latest revision for concrete.

#### **F5: EXTERIOR MULTI COLOURED CONCRETE INTERLOCKING PAVERS**

55mm thick multi-coloured concrete pavers laid on sand bedding to civil/structural engineer's specification in approved pattern and compacted to approval and grouted in strict accordance to manufacturer's specifications. All to be manufactured and installed in strict compliance to SABS 1058 or Latest Revision.

#### F6: GRANOLITHIC FINISH

22 mm thick untinted Granolithic finish composed of one part cement, one part fine sand, two parts coarse sand and one part granite that would pass through a 5mm mesh sieve; laid by specialist in panels not exceeding 10m2. divided with approved brass dividing strips. All to be manufactured and installed in strict compliance to the latest SABS approved standards. Colour, pattern and aggregate size to architects approval.

#### F7: INTERLOCKING PAVERS (RIGID PAVING/VEHICULAR WAYS)

220mm x 197mm x 80 mm thick concrete interlocking pavers, 25 mpa, manufactured to SABS spec 1058, laid on sand bedding to civil/structural engineer's specification to a 'herringbone' pattern to the Architect's approval.

#### F8: SEMI FLEXIBLE VINLY SHEETING (CORROSIVE RESISTANT/ANTI-SLIPPERY)

2.5mm Thick Heavy Traffic Use, Corrosive Resistant & Anti-Slippery Vinyl Sheeting Semi-Flexible To Comply With SABS 586, With Static Dissipative Properties Throughout Thickness, Engineered for ESD or SD (anti-static) Protection Vinyl Sheet, Laid on Self -Levelled Smooth Screed alued with conducive adhesive To SARS 070 or Latest Revision In Accordance To Manufacturer's Instructions And Installed By Approved Specialist. Joints Shall be Welded as Per Manufacturer's Specifications With No more than 2mm Gap. Clean & Polish Floor In Compliance With SABS 1042. Colour To Architect Approval On Sample Presentation. Contractor to provide Certificate of Static Current Conductivity. Contractor to provide Certificate of Static Current Conductivity, Corrosive resistant & Anti-Slippery.

#### F9: GRAVEL FINISH ON SAND LAYER

32mm Gravel On Compacted Sand Layer Base as Per PSE Details Installed in All Duct Chambers Accommodating Sanitary Services.

#### SKIRTING:

#### S1: HARDWOOD OR EQUAL AND APPROVED

"Ex 75mm x 20mm Moulded Hardwood Skirting" to comply with SANS 1099, fixed to walls in long lengths with splayed heading joints and mitred coners with screws and plugs at centres not exceeding 600mm, and fixed with a 19mm x 19mm quadrant beading. The skirting to be vanished with 3No. coats of egg shell clear vanish to comply with SABS/SANS 381 type 1.

#### S2: CERAMIC TILE SKIRTING

600mm wide x 100mm high x 7mm thick matt porcelain tile to comply with SABS 1449 laid with approved adhesives and grout on 22mm thick screeds in strict compliance to manufacturers instructions and SABS specification, with cove base and straight tops. Complete with corner and top trims. Fittings to include, ribbed angle tiles where there is change of level. Colour and pattern to architects approval.

#### S3: CEMENT SAND SCREED

5 mm high x 20 mm thick hardened cement sand screed skirting coved at 50 mm dia. to form a continuous joint with the adjoining screed floor finish to PA's approval. All to be manufactured and installed in strict compliance With SABS 1083 or latest revision.

#### WALL FINISHES:

R1: FACE BRICK BX face brick in common running bond to comply with SABS 227 and forming part of the structural work.

#### R2: EMULSION (PVA) PAINT - FULL HEIGHT

no. coats of PVA matt finish emulsion paint to SABS 1586 applied on plastered surface primed and with 1 no. coat undercoat to SABS 68' grade1, in accordance to manufacturer's instructions.

#### R3:ALKYD (ENAMEL) PAINT

no. coats matt (egg shell) finish alkyd (enamel) paint to SABS 630, type 2 applied on plastered surfaces with 1 no coat alkali resistant laster primer to SABS 1416 and 1 no. coat undercoat to SABS 681 grade1, in accordance to manufacturer's instructions.

#### R4: GLAZED CERAMIC WALL TILES / ENAMEL PAINT COMBO

Combination of; 600mm wide x 300mm x 7mm thick high glazed ceramic tiles To Specification "R5", laid on 15 mm thick plaster prepared to receive wall tiles fixed with approved adhesives and grout in compliance to manufacturer's specifications and government standard specifications laid from finish floor level to window level AND ENAMEL paint to specification "R3" To Comply with SABS 630 or latest revision applied from 2100 mm above finished floor level to ceiling height all in strict compliance to manufacturer's instructions. All to be manufactured and installed in strict compliance to the latest SABS Standards.

#### **R5:CERAMIC WALL TILES – FULL HEIGHT**

600mm x 300mm x 7mm thick high glazed ceramic tiles to Comply with \$AB\$ 22 or Latest revision, laid on 15 mm thick plaster prepared to receive wall tiles fixed with approved adhesives and grout in compliance to manufacturer's specifications and government standard specifications. Tiles to be laid to full ceiling height. All to be manufactured and installed in strict compliance SABS 22 Standard. All to be nanufactured and installed in strict compliance SABS 22 Standard.

#### CEILING AND CORNICE:

C1: 9mm GYPSUM BOARDS FLUSH PLASTERED CEILINGS OR EQUAL AND APPROVED SypCeil Classic" gypsum plasterboard ceilingor EQUAL & APPROVED consisting of 1 layer Gyproc RhinoBoard 9mm (locally manufactured,

ISO 9001 & 14001 certification, recycled paper content, Ecospecifier listing) fixed to timber brandering installed at maximum 300mm centers using Gyproc RhinoBoard Sharp Point Grabber Screws 32mm at maximum 150mm centers. Apply . Gyproc RhinoTape to all joints and skim the ceiling using Gyproc RhinoLite.

#### C2: FIBRE CEMENT BOARDS (H-JOINTED)

6.4mm thick GypCeil Prestige S" fibre cement ceiling boards or EQUAL & APPROVED consisting of 1 layer Gyproc RhinoBoard 9 mm (locally nanufactured, ISO 9001 & 14001 certification, recycled paper content, Ecospecifier listing, non-combustible to SANS 10177-5) fixed to EX 38mm x 50mm timber brandering installed at maximum 400mm centres using Gyproc RhinoBoard Sharp Point Grabber Screws 32mm at maximum 150mm centres with all necessary accessories, finished with 3 No. coats of super PVA external quality paint colour to PA's approval. Gyproc RhinoTape to all joints and skim the ceiling using Gyproc RhinoLite.

#### C3: PATENT SUSPENDED ACOUSTIC TILES OR EQUAL AND APPROVED

200mm x 600mm X 15mm Gyproc Celotex Pin Perforated or Fine Fissured OR EQUAL & APPROVED laid into Donn ceiling grid and secured into place using Donn Hold Down Clips @ 200mm c/c. Donn Wall Angle M6 fixed to the perimeter wall using fixings at 300mm centres. Donn T38 FR Main Tees (0.4mm thickness, Z150 galv. coating, locally manufactured, recycled content, ISO 9001 & 14001 certification) at 1200 centres & Donn T38V (1200 long) Cross Tees at 600 centres. Suspend main tees @ 1200mm c/c using Donn Hanger Strap 19mm suitably fixed o the building structural members. Donn Galvanized Hanger Strap 19mm at maximum 150mm on both sides of the fire notch. All fire otches to be in line. Suspend all full length 1200 Cross Tees at their mid-point using Donn Hanger Strap 19mm suitably fixed to the building structural members. All to comply with latest SANS 803 including all necessary accessories and installed in strict accordance to manufacturer's specifications.

#### C4 EMULSION (PVA) PAINT OR EQUAL AND APPROVED

mulsion (PVA) Paint on Skimmed Plastered Slab" 3No. coats of PVA emulsion ceiling paint to latest SANS 1586 approved on 6mm thick light weight hemi-hydrate gypsum plaster on concrete slab soffit.

### **ROOF COVERING AND INSULATION:**

#### ER1: EMBOSSED ROOFING SHEET (TWO SIDES)


Roofing Sheets: 0.58mm Thick concealed fixing roofing sheets manufactured from roll-formed from certified steel complying with ISQ 550 (31). The profile shall have three trapezoidal ribs at 203mm centers giving a net cover of 406mm. The rib height shall be 41mm and provide capillary breaks. The male rib shall have spurs at 283mm centers to ensure a positive double interlocking action at side-laps. Each pan shall incorporate two stiffener ribs. Profiled roofsheets to be coated on both sides with "Global Coat" or "Chromadek Colour" and laid on structural timber/steel structure incorporating all necessary accessories such as flashings and eave closers in strict compliance to manufacturer's instruction


Insulation: SHALL EITHER BE: 1: where there are acoustic ceilings susspeded board, a heavy duty "Aluminium sisalation foil" shall be installed AND 2: where the steel work is exposed, a 50mm "FactoryBoard" manufactured from noncombustible glass fibres and thermo-setting resin binder supplied size 2400mm x 1200mm and 80kg/mÑ and finished with white metalized foil.

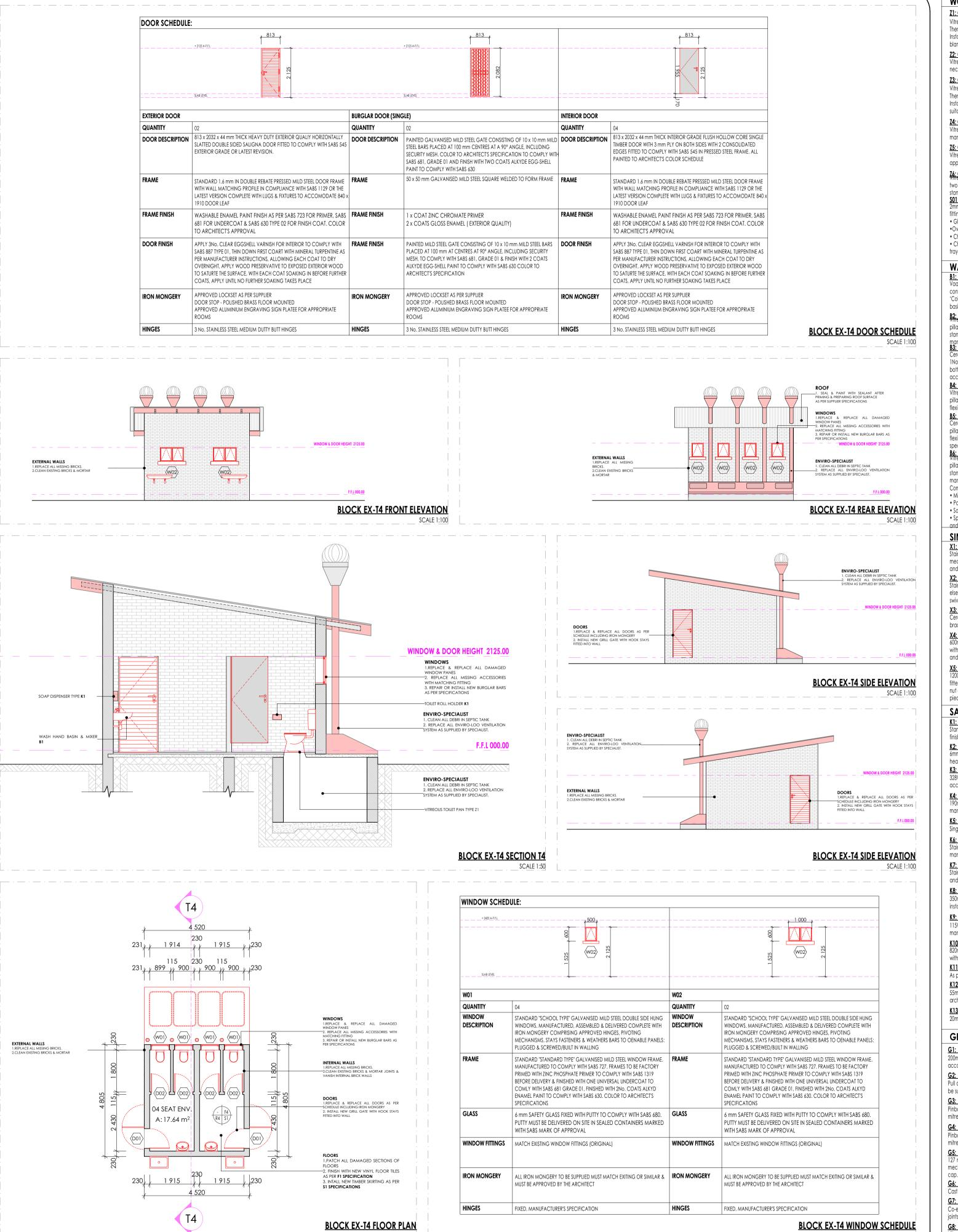
Galvanised Steel (GI) Gutter: 150mm Wide x 100mm Deep x 0.6mm Eaves Gutter of Commercial Grade Steel With Class 2275 Galvanising To Comply With SABS 934 or latest Revision Fixed To Painted Fibre Cement Fascia Board Together with standard accessories discharging into Rainwater Downpipes.

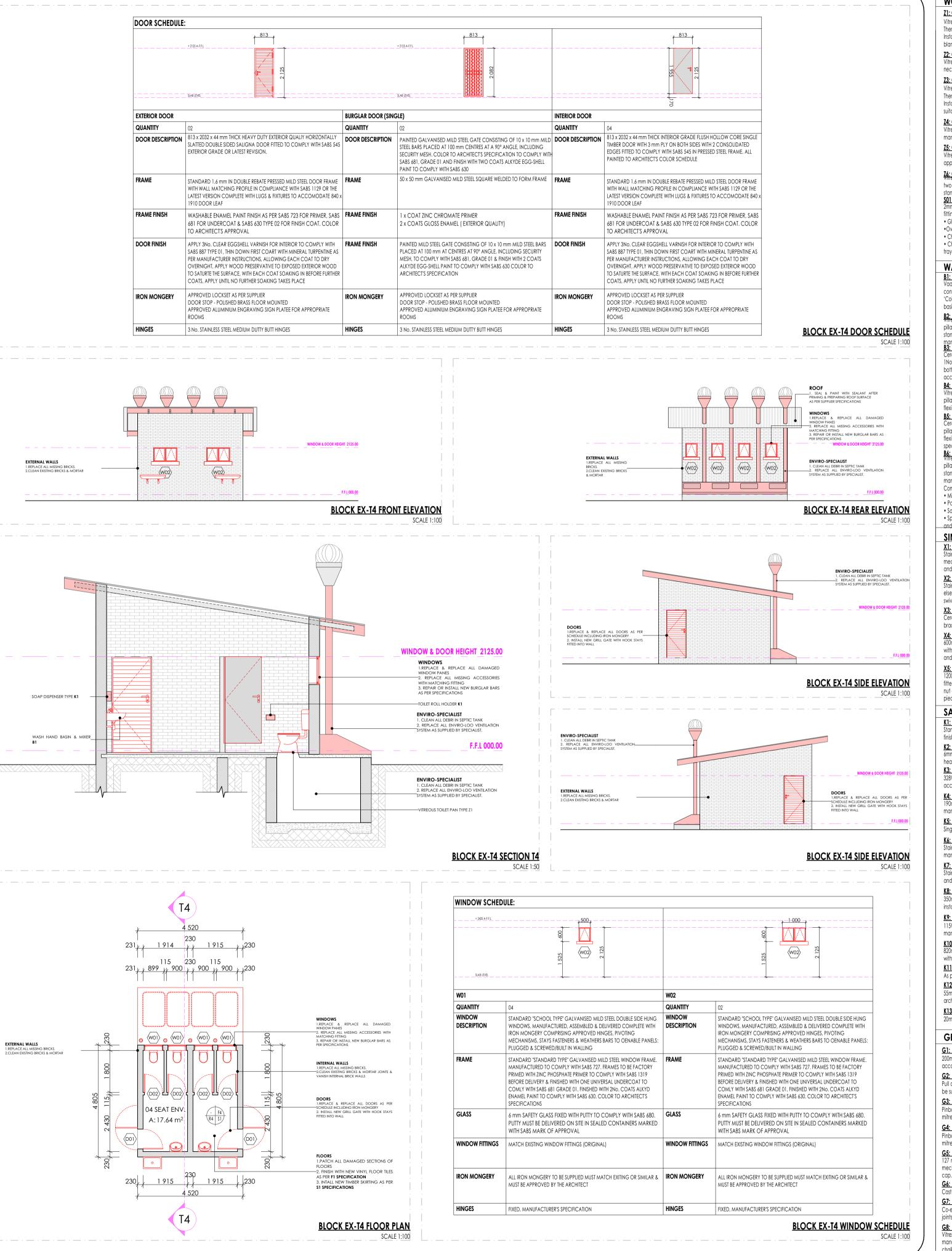
Downpipe: 110 x110 x 0.6mm Thick Commercial Grade Galvanised Steel Sheet With Class Z275 Galvanising To Comply With SABS 934 or Latest Revision to or built into walls or cast in concrete columns fixed to brickwork or steel including brackets and self-taping screws To Manufacturer Installation Instructions.

Fascia board: 250 x 10 mm Fibre- Cement Fascia/Barge Board, Screw Fixed To Truss Ends & Counter Batten With Countersunk Brass Screws. Prepare & Apply One Universal Undercoat & Two Coats Super Acrylic P.V.A.









#### **SANITARY SCHEDULE** WC'S URINALS & SHOWER

Z1: CERAMIC STANDARD WC (CC)- CONCEALED CISTERN blank flush plate

#### **<u>Z2: CERAMIC PARAPLEGIC WC</u>**

**Z3: CERAMIC PARAPLEGIC WC** (CC)- CONCEALED CISTERN

suitable extension lever, blank flush plate & offset push button for paraplegic access Z4: CERAMIC STANDARD WC (BACK INLET)

**Z5: CERAMIC STANDARD WC (CC)** 

Z4: CERAMIC Wall Hung URINAL wall hang bowl urinal to comply with SABS 497. Supplied with suitable 38mmCP domical grating, CP top inlet spreader an two hanger brackets and fitted with exposed flush-valve, and suitable bottle trap chrome finish as per manufacturer's specifications and applicable SABS

SO1: SHOWER fittina in corner position fitted with Shower set and complying with SABS 226 comprising of approved: • Glazed Shower Cubicle with access door as per standard supply from manufacturer and sized to fit space configuration Overhead shower arm with wall flange. Chrome Plated Shower Head with ball jointed connector

#### **WASH-HAND BASIN**

B1: WHB & MIXER TAP eous china size 560 x 415mm rounded 'Tuscany', OR EQUAL AND APPROVE basin to comply with SABS 497 with single tapho configuration supplied with integrated overflow and chainstay hole through the centre semi-punched supplied with a 'Tuscany' pedestal and fitted with 1N 'Cobra Watertech' 15mm chrome pushbutton demand pillar tap with flanged backnut (code KM2.102) metering tap, 309-32 CP anti-theft plug with spindle, 308 pasin waste, 365/40 CP Bottle Trap, mounting kit and angle valves. B2: DISABLED BASIN 420mm semi rounded lavatory basin to comply with SABS 497, in two tap hole configuration fitted with; 2 No.chrome plated Elbow actic

# B3: WHITE GLAZED PORCELAIN WHB (VANITY)

eramic fireclay size 450x350mm oval self-rimming vanity basin to comply with SABS 497 in one tap hole configuration supplied without overflow and fitted with 1No. chrome plated tap with flanged backnut (code KM2.102) metering tap, mounting kit and angle valves 400mm long flexible inlets and chrome plated bottle trap supplied with all necessary pipe connections. Basin mounted on cabinet or vanity slab with silicon sealant between contact areas in stric accordance to manufacture's specifications

B4: SMALL BASIN & 2 TAPSTRAY & SHOWER SET (FOR WORKSHOPS) us china size 455x290mm wash basin to comply with SABS 497 in 2-tap hole configuration supplied with integrated overflow and chainstay hole with; 2Nc pillar taps, chrome plated anti-theft plug with spindle plug, slotted basin waste, chrome plated Bottle Trap, mounting kit and angle valves with 400mm long flexible inlets supplied with all necessary pipe connections. All brackets and fixing accessories in strict accordance to the manufacturer's specifications.

B5: H/DUTY BASIN & 1No. TAP (FOR LABS) Ceramic fire clay 560x405mm rectangular heavy duty basin in one taphole configuration to comply with SABS 497 and RHS hole plugged and fitted with;1No. pillar tap, Chrome Plated anti-theft plug with spindle plug, slotted basin waste, chrome plated Bottle Trap, mounting kit and angle valves with 400mm long flexible inlets supplied with all necessary pipe connections. Fitted to wall using 2No. Semi-concealed cast iron brackets in accordance to the manufacturer'

B6: MEDIC BASIN & FIITINGS (SICK BAY) Vireous china S10 x 420mm semi rounded lavatory basin to comply with SABS 497, in two tap hole configuration fitted with; 2 No.chrome plated Elbow action Vireous china S10 x 420mm semi rounded lavatory basin to comply with SABS 497, in two tap hole configuration fitted with; 2 No.chrome plated 2000 pillar-tap, with . turn ceramic disc head and blue & Red indicators water applications and flanged backnut, chrome plated waste, chrome plated 32mm standing overflow tube, chrome plated Bottle Trap supplied with all necessary pipe connections. Fixed with concealed wall bracket in accordance to the manufacturer's specifications. Combination of sanitaryware, accessories and general fittings comprising of: Mirror type K2.

## Paper towel dispenser K8 and bin type K3.

 Soap dispenser type K9 • Splashback comprising 2no. rows of wall tile finish type R5 as per finishes schedule and grout in compliance to manufacturer's specifications and government standard specifications. Installation heights as indicated in the drawings.

## SINKS:

X1: STAINLESS STEEL SINK Stainless steel 1000 x 457mm inset single end bowl with recessed drainage ledge and folded edges. Bowl to be fitted to kitchen cupboard (cupboard elsew measured), Grade 304 (18/10) Stainless Steel sink to comply with SABS 906 fitted with: Approved Sink mixer- wall type, chrome plated swivel Outlet, adjustab and supplied with suitable assessories in accordance to manufacturer's specifications. Sink installation height = 900mm AFFL. X2: STAINLESS STEEL SINK stainless steel 1500 x 457mm inset double end bowl with recessed drainage ledge and folded edges. Bowl to be fitted to kitchen cupboard (cupboard elsewhere measured), Grade 304 (18/10) Stainless Steel sink to comply with SABS 906 fitted with: Approved Sink mixer- wall tape, with chrome plated overarm

# X3: CERAMIC SINK

brackets supplied with all necessary accessories (all to be acid resistant X4: SINGLE WASH TROUGH (inset) & 2 no. TAPS

# X5: DOUBLE WASH TROUGH (inset) & 2 no. TAPS

piece at height of 915mm AFFL

# SANITARY ACCESSORIES

K1: SS TOILET ROLL HOLDER- 2 ROLL ndard stainless steel toilet roll holder (2 roll) 153mm width x 270mm high 275mm depth Toilet Roll Holder manufactured from 18/10 Stainless Steel, surface Sa finish, including screws and dowels and all other necessary accessories in accordance to manufacturer's specifications. K2: GLASS MIRROR 5mm thick clear float glass silver-backed mirror, size 450x900mm height with polished bevelled edges 4 times holed for and fixed, with chromium plated dom headed mirror screws

# K3: SS WASTE BIN

accessories in accordance to manufacturer's specifications. K4: SANITARY BIN (PLASTIC manufacturer's specifications.

# K5: SOAP HOLDER

Single semi-recessed ceramic soap dish Complete with all necessary accessories and installed in accordance to manufacturer's specifications. K6: WALL GRAB RAILS-PARAPLEGIC Stainless steel 914 x 90 x 32mm diameter wall (rear) grab rail, in satin polished finish complete with SS fixing screws and plastic wall plugs. Installed as per manufacturer's instructions.

# K7: GRAB RAILS (RIGHT/LEFT HAND)-PARAPLEGIC

and plastic wall plugs. Installed as per manufacturer's instructions **K8: PAPER TOWEL DISPENSER** 

installed in accordance to manufacturer's specifications. K9: SOAP DISPENSER/DISH- WALL MOUNTED 115W x 270H x 110D Stailess steel Hands Free soap dispenser. Complete with screws, locking key, and all necessary accessories and installed in accordance

manufacturer's specifications. K10: ALUMINIUM COAT HOOKS (Multirack)

820mm Wide x 220mm High x 90mm High Aluminium Multi-rack Hat and Coat Hook in multi-track two Hooks Configuration With Anodised Silver Finish Comple with Screws

K11: HAND DRYER (Hands free) As per Electrical Engineers specification

K12: TOWEL RAIL architect's drawing.

K13: SHOWER CURTAIN RAIL (straight)

# GENERAL FIXTURES

G1: DOOR PROTECTOR 200mm wide uPVC Door Protector manufactured in high impact resistant rigid uPVC (Colour Grey) and cut to suit door width from 3m length, installed strictly accordance to manufacturer's specifications. Installation height 900mm above FFL, or as specified. G2: PROJECTOR SCREEN Pull down PVC screen size 2440 x 1850mm (viewing area 2340 x 1750mm) with wall-mounted code SC0400 Keystone Brackets Adjustable Set of 2, size 300mm. To be supplied complete with all accessories, and fitted in strict accordance with manufactures instructions. G3: PINBOARD 1500W X 1000H Vinboard size 1000mm H x 1500mm W comprising of laminated soft board core pinning material beaded all round with anodised aluminium channel surrour mitred at the corners. To be fitted complete with fixing brackets, screws and wall plugs at 900mm above floor level. G4: PINBOARD 3000W X 1200H Pinboard size 1200mm H x 3000mm W comprising of laminated soft board core pinning material beaded all round with anodised aluminium channel surrour mitred at the corners. To be fitted complete with fixing brackets, screws and wall plugs at 900mm above floor level G5: WINDOW NORMAL BLINDS(vertical fabric) 27 mm vertical deco blinds with anodised aluminium headrail fitted with colour coordinated insert. All runners o be wheeled and fitted with individual clut mechanism. All runners to be connected by stainless steel links. Tilt mechanism to be operated by a nylon ball chain with a reduction gear inside a fully enclose cap. Blinds to be face fixed (fixed over the window opening) by means of concealed type fixing brackets. G6: FLOOR DRAIN Cast iron flat type full-flow outlets size 110 mm diameter with centre bolt, , including connections to downpipes.

G7: SS FLOOR EXPANSION JOINT COVER joints, in accordance to the manufacturer's specifications. G8: CHALKBOARDS- GREEN SURFACE COLOUR

accordance with the manufacturer's instructions

Vitreous ching 90° outlet WC or equal and approved top inlet closed rim back-to-wall pan, Floor Mounted to comply with SABS 497 & Fitted with "Jo Thermoset Plastic Seat". Fitted with Concealed Flushing Cistern for WC 6-7 litres adjustable with small discharge value access pneumatic discharge val Installed with dual flush ability & complete with all necessary fittings to manufacturer's specification and applicable SABS standards. Flush valve to be fitted with

/itreous china 900 outlet or equal and approved, top inlet closed rim back-to-wall pan to comply with SABS 497. Fitted with Cistern Installed complete with c necessary fittings to manufacturer's specification and applicable SABS standards. Flush valve to be fitted with suitable extension lever.

Vitreous china 900 outlet WC or equal and approved top inlet closed rim back-to-wall pan, Floor Mounted to comply with SABS 497 & Fitted with "Jac Thermoset Plastic Seat". Fitted with Concealed Flushing Cistern for WC 6-7 litres adjustable with small discharge valve access pneumatic discharge valve Installed with dual flush ability & complete with all necessary fittings to manufacturer's specification and applicable SABS standards. Flush valve to be fitted with

Vitreous china 900 outlet, back inlet pan to comply with SABS 497. Fitted complete with Back inlet exposed flush-valve complete with all necessary fittings as per manufacturer's specifications and applicable SABS standards. Flush valve to be fitted with suitable extension lever.

Vitreous china 900 outlet, back inlet pan to comply with SABS 497. Fitted complete with matching 7 litre pushbutton top dual flush cistern fitted with quality approved heavy duty thermoset lid, seat and complete with all necessary fittings as per manufacturer's specifications and applicable SABS standards.

mm thick Enamelled steel shower tray size 900x900x160 mm manufactured with anti slip pattern, with rounded internal corners, and 38 mm BSP grated waste

 Chrome Plated Bath/shower diverter mixer-wall type with sliding wall flanges and concealed connections adjustable from 178 mm to 203 mm centres. Shower tray to be recessed 50 mm into a 100mm high concrete plinth with exposed plinth face tiled.

pillar-tap, with 1/4 turn ceramic disc head and blue & Red indicators water applications and flanged backnut, chrome plated waste, chrome plated 32 mm tanding overflow tube, chrome plated Bottle Trap supplied with all necessary pipe connections. Fixed with concealed wall bracket in accordance to th

swivel Outlet, adjustable wall flanges and supplied with suitable acesories in accordance to manufacturer's specifications. Sink installation height = 900mm AFFI Ceramic fireclay 435 x 335 x 180 mm rectanaular laboratory sink without overflow, with a centre end waste outlet, fitted to the wall on two semi-concealer

x 500mm Inset washtrough, manufactured from grade 18/10 SS, stainless steel with radiused internal corners and provision for a 40mm dia, outlet. Fitte with Approved 2No. CP bibtaps - plain extended chrome plated, complete with sliding wall flanges, Un-slotted sink waste with back nut, plug with stirrup, cho and stay. CP, 'P' trap, with deep seal and cleaning eye. Rough brass. Sink installation height = 900mm AFFL. Cut out size 535 x 425mm.

x 553 x 260mm Double bowl wall hung washtub manufactured from grade 304 (18/10) SS, radiused internal corners and provision for a 40mm dia. outle fitted with: Approved 2no wall type bibtaps, with Swivel Outlet, adjustable wall flanges and exposed adjustable connections. CP. Un-slotted sink waste with bac nut and plug with stirrup. CP, Double drain black rubber deep seal 'P'-Trap. Sink mounted on 2no. 25mm square SS gallow brackets, front leg and adjustable fo

328W x 826H x 203D Waste bin manufactured From 18/10 Stainless steel, Surface Satin Finish, Material Thickness 1.5mm, including Screws, dowels and all necessa

1 x 320mm x 600mm Plastic Sanitary Pedal Bin with capacity of 100 Liners per pack Complete with all necessary accessories and installed in accordance to

stainless steel 1018 x 90 x 32mm diameter right/left hand side toilet grab rail with 450mm high centre flange, in satin polished finish complete with \$\$ fixing screw

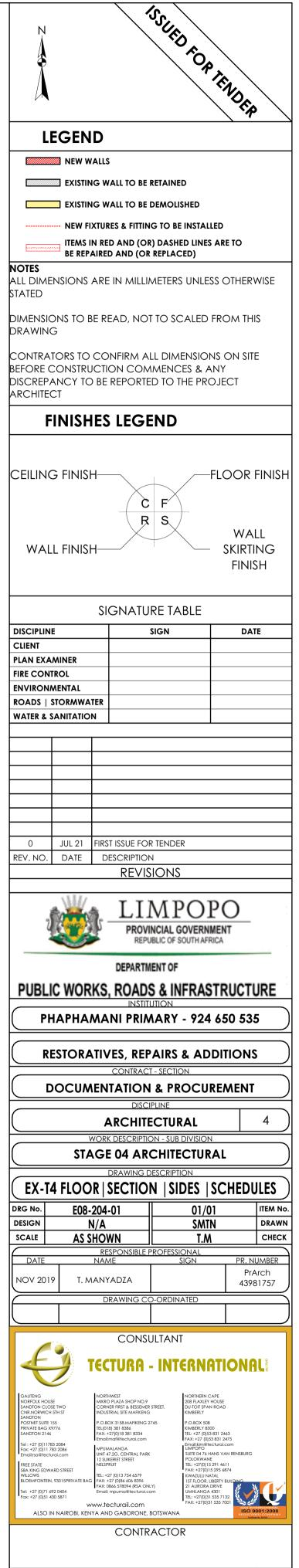
350mmWx365mmHx230mmD tear and dry paper hand towel dispenser in stainless steel. Complete with screws, locking key, and all necessary accessories ar

55mm dia. Polished 900mm long towel rail complete with all necessary accessories in accordance to manufacturer's specifications. Installation height as per

20mm dia. standard chromium plated shower curtain rail 1300mm long with flanged ends and screws CP fixing height as per PA's drawing.

Co-extruded heavy-duty stainless steel movement joint strip, with polyurethane infill (colour grey). To be installed within the tile surface over the 20mm expansion

system 1000 standard WRITEBOARD or EQUAL & APPROVED vitreous enamelled steel utility school chalkboards wall-mounted size 4800mm x 1140mm hig manufactured in accordance with SABS Standard CKS 36/2004 Edition 4 and suitable for Class 1: Heavy Duty applications, as defined therein. Enamel steel Util chalk board surfaces to be matt and finely structured, olive green in colour (Vitrex Colour Reference - Chalk Board Green LM1797/2), supplied complete wil ntegral anodised aluminium chalk rail (ACR), fixing components and secured in position to brickwork. The Chalk boards are to be fixed in position strictly



AUTOCAD

PRO JECT NUMBER

# F1: FULLY FLEXIBLE TILES (Corrosive Resistant & Anti-Slippery)

300 x 300 x 2.0mm thick (colour type to architects approval), OR EQUAL AND APPROVED, quartz reinforced semi-flexible vinyl floor tiles to SABS Specification 581: 1992 (or later revision), and laid to SABS 070 (or later revision) and in accordance to manufacturer's specifications on cement screed subfloor. Fittings to include, ribbed angle tiles where there is change of level & Movement Joints of 6mm Wide With Patent Aluminium Movement Joints Strips Consisting Of Synthetic Fibre Inserts Installed At Intervals As Per Manufacturer's Instruction. Colour and pattern to architects approval F2: PORCELAIN TILES -MATT 600 x 600 x10mm thick matt porcelain tile to comply with SABS 1449 laid on approved pattern by an approved specialist to comply with

SABS 107 and approved adhesives and grout on screeds With Thickness/Specification in strict compliance to manufacturers instructions and SABS specification. Fittings to include, ribbed angle tiles where there is change of level & Movement Joints of 6mm Wide With Patent Aluminium Movement Joints Strips Consisting Of Synthetic Fibre Inserts Installed At Intervals As Per Manufacturer's Instruction. Colour and pattern to architects approval.

#### F3: CARPET TILES

500mm x 500mm , 100% PFX staple fibre carpet tiles To Comply With SABS 1419 (heavy commercial) consisting of fibres set out on waterproof vinyl backing and to comply with EN 1307 Wear Class 4 (heavy duty), laid with approved adhesive on 30mm thick cement screeds in strict compliance with manufacturer's instructions. Carpet tiles to conform to BS 4790 on fire rating, and DIN 54324 on wira test and ISO body test at less than 2Kv at 25% RH on static electricity. Colour and pattern to architects approval.

#### F4: CEMENT SAND SCREED

30mm thick polished cement sand screed with 13mm Stone Nominal aggregate for Topping to comply with SABS 1083 or latest revision for concrete.

#### **F5: EXTERIOR MULTI COLOURED CONCRETE INTERLOCKING PAVERS**

55mm thick multi-coloured concrete pavers laid on sand bedding to civil/structural engineer's specification in approved pattern and compacted to approval and grouted in strict accordance to manufacturer's specifications. All to be manufactured and installed in strict compliance to SABS 1058 or Latest Revision.

#### F6: GRANOLITHIC FINISH

22 mm thick untinted Granolithic finish composed of one part cement, one part fine sand, two parts coarse sand and one part granite that would pass through a 5mm mesh sieve; laid by specialist in panels not exceeding 10m2. divided with approved brass dividing strips. All to be manufactured and installed in strict compliance to the latest SABS approved standards. Colour, pattern and aggregate size to architects approval.

#### F7: INTERLOCKING PAVERS (RIGID PAVING/VEHICULAR WAYS)

220mm x 197mm x 80 mm thick concrete interlocking pavers, 25 mpa, manufactured to SABS spec 1058, laid on sand bedding to civil/structural engineer's specification to a 'herringbone' pattern to the Architect's approval.

#### F8: SEMI FLEXIBLE VINLY SHEETING (CORROSIVE RESISTANT/ANTI-SLIPPERY)

2.5mm Thick Heavy Traffic Use, Corrosive Resistant & Anti-Slippery Vinyl Sheeting Semi-Flexible To Comply With SABS 586, With Static Dissipative Properties Throughout Thickness, Engineered for ESD or SD (anti-static) Protection Vinyl Sheet, Laid on Self -Levelled Smooth Screed alued with conducive adhesive To SABS 070 or Latest Revision In Accordance To Manufacturer's Instructions And Installed By Approved Specialist. Joints Shall be Welded as Per Manufacturer's Specifications With No more than 2mm Gap. Clean & Polish Floor In compliance With SABS 1042. Colour To Architect Approval On Sample Presentation. Contractor to provide Certificate of Static Current Conductivity. Contractor to provide Certificate of Static Current Conductivity, Corrosive resistant & Anti-Slippery.

#### F9: GRAVEL FINISH ON SAND LAYER

32mm Gravel On Compacted Sand Layer Base as Per PSE Details Installed in All Duct Chambers Accommodating Sanitary Services.

#### SKIRTING:

#### S1: HARDWOOD OR EQUAL AND APPROVED

"Ex 75mm x 20mm Moulded Hardwood Skirting" to comply with SANS 1099, fixed to walls in long lengths with splayed heading joints and mitred coners with screws and plugs at centres not exceeding 600mm, and fixed with a 19mm x 19mm quadrant beading. The skirting to be vanished with 3No. coats of egg shell clear vanish to comply with SABS/SANS 381 type 1.

#### S2: CERAMIC TILE SKIRTING

600mm wide x 100mm high x 7mm thick matt porcelain tile to comply with SABS 1449 laid with approved adhesives and grout on 22mm thick screeds in strict compliance to manufacturers instructions and SABS specification, with cove base and straight tops. Complete with corner and top trims. Fittings to include, ribbed angle tiles where there is change of level. Colour and pattern to architects approval.

#### S3: CEMENT SAND SCREED

5 mm high x 20 mm thick hardened cement sand screed skirting coved at 50 mm dia. to form a continuous joint with the adjoining screed floor finish to PA's approval. All to be manufactured and installed in strict compliance With SABS 1083 or latest revision.

#### WALL FINISHES:

R1: FACE BRICK BX face brick in common running bond to comply with SABS 227 and forming part of the structural work.

#### <u>R2: EMULSION (PVA) PAINT – FULL HEIGHT</u>

no. coats of PVA matt finish emulsion paint to SABS 1586 applied on plastered surface primed and with 1 no. coat undercoat to SABS 681 grade1, in accordance to manufacturer's instructions.

#### R3:ALKYD (ENAMEL) PAINT

no. coats matt (egg shell) finish alkyd (enamel) paint to SABS 630, type 2 applied on plastered surfaces with 1 no coat alkali resistant laster primer to SABS 1416 and 1 no. coat undercoat to SABS 681 grade1, in accordance to manufacturer's instructions.

#### R4: GLAZED CERAMIC WALL TILES / ENAMEL PAINT COMBO

Combination of; 600mm wide x 300mm x 7mm thick high glazed ceramic tiles To Specification "R5", laid on 15 mm thick plaster prepared to receive wall tiles fixed with approved adhesives and grout in compliance to manufacturer's specifications and government standard specifications laid from finish floor level to window level AND ENAMEL paint to specification "R3" To Comply with SABS 630 or latest revision applied from 2100 mm above finished floor level to ceiling height all in strict compliance to manufacturer's instructions. All to be manufactured and installed in strict compliance to the latest SABS Standards.

#### R5:CERAMIC WALL TILES - FULL HEIGHT

600mm x 300mm x 7mm thick high glazed ceramic tiles to Comply with SABS 22 or Latest revision, laid on 15 mm thick plaster prepared to receive wall tiles fixed with approved adhesives and grout in compliance to manufacturer's specifications and government standard specifications. Tiles to be laid to full ceiling height. All to be manufactured and installed in strict compliance SABS 22 Standard. All to be nanufactured and installed in strict compliance SABS 22 Standard.

#### **CEILING AND CORNICE:**

C1: 9mm GYPSUM BOARDS FLUSH PLASTERED CEILINGS OR EQUAL AND APPROVED GypCeil Classic" gypsum plasterboard ceilingor EQUAL & APPROVED consisting of 1 layer Gyproc RhinoBoard 9mm (locally manufactured,

ISO 9001 & 14001 certification, recycled paper content, Ecospecifier listing) fixed to timber brandering installed at maximum 300mm centers using Gyproc RhinoBoard Sharp Point Grabber Screws 32mm at maximum 150mm centers. Apply . Gyproc RhinoTape to all joints and skim the ceiling using Gyproc RhinoLite.

#### C2: FIBRE CEMENT BOARDS (H-JOINTED)

6.4mm thick GypCeil Prestige S" fibre cement ceiling boards or EQUAL & APPROVED consisting of 1 layer Gyproc RhinoBoard 9 mm (locally manufactured, ISO 9001 & 14001 certification, recycled paper content, Ecospecifier listing, non-combustible to SANS 10177-5) fixed to EX 38mm x 50mm timber brandering installed at maximum 400mm centres using Gyproc RhinoBoard Sharp Point Grabber Screws 32mm at maximum 150mm centres with all necessary accessories, finished with 3 No. coats of super PVA external quality paint colour to PA's approval. Gyproc RhinoTape to all joints and skim the ceiling using Gyproc RhinoLite.

#### C3: PATENT SUSPENDED ACOUSTIC TILES OR EQUAL AND APPROVED

200mm x 600mm X 15mm Gyproc Celotex Pin Perforated or Fine Fissured OR EQUAL & APPROVED laid into Donn ceiling grid and secured into place using Donn Hold Down Clips @ 200mm c/c. Donn Wall Angle M6 fixed to the perimeter wall using fixings at 300mm centres. Donn T38 FR Main Tees (0.4mm thickness, Z150 galv. coating, locally manufactured, recycled content, ISO 9001 & 14001 certification) at 1200 centres & Donn T38V (1200 long) Cross Tees at 600 centres. Suspend main tees @ 1200mm c/c using Donn Hanger Strap 19mm suitably fixed o the building structural members. Donn Galvanized Hanger Strap 19mm at maximum 150mm on both sides of the fire notch. All fire otches to be in line. Suspend all full length 1200 Cross Tees at their mid-point using Donn Hanger Strap 19mm suitably fixed to the building structural members. All to comply with latest SANS 803 including all necessary accessories and installed in strict accordance to manufacturer's specifications.

#### C4 EMULSION (PVA) PAINT OR EQUAL AND APPROVED

mulsion (PVA) Paint on Skimmed Plastered Slab" 3No. coats of PVA emulsion ceiling paint to latest SANS 1586 approved on 6mm thick light weight hemi-hydrate gypsum plaster on concrete slab soffit.

#### **ROOF COVERING AND INSULATION:**

ER1: EMBOSSED ROOFING SHEET (TWO SIDES)


Roofing Sheets: 0.58mm Thick concealed fixing roofing sheets manufactured from roll-formed from certified steel complying with ISQ 550 (31). The profile shall have three trapezoidal ribs at 203mm centers giving a net cover of 406mm. The rib height shall be 41mm and provide capillary breaks. The male rib shall have spurs at 283mm centers to ensure a positive double interlocking action at side-laps. Each pan shall incorporate two stiffener ribs. Profiled roofsheets to be coated on both sides with "Global Coat" or "Chromadek Colour" and laid on structural timber/steel structure incorporating all necessary accessories such as flashings and eave closers in strict compliance to manufacturer's instruction


Insulation: SHALL EITHER BE: 1: where there are acoustic ceilings susspeded board, a heavy duty "Aluminium sisalation foil" shall be installed AND 2: where the steel work is exposed, a 50mm "FactoryBoard" manufactured from noncombustible glass fibres and thermo-setting resin binder supplied size 2400mm x 1200mm and 80kg/mÑ and finished with white metalized foil.

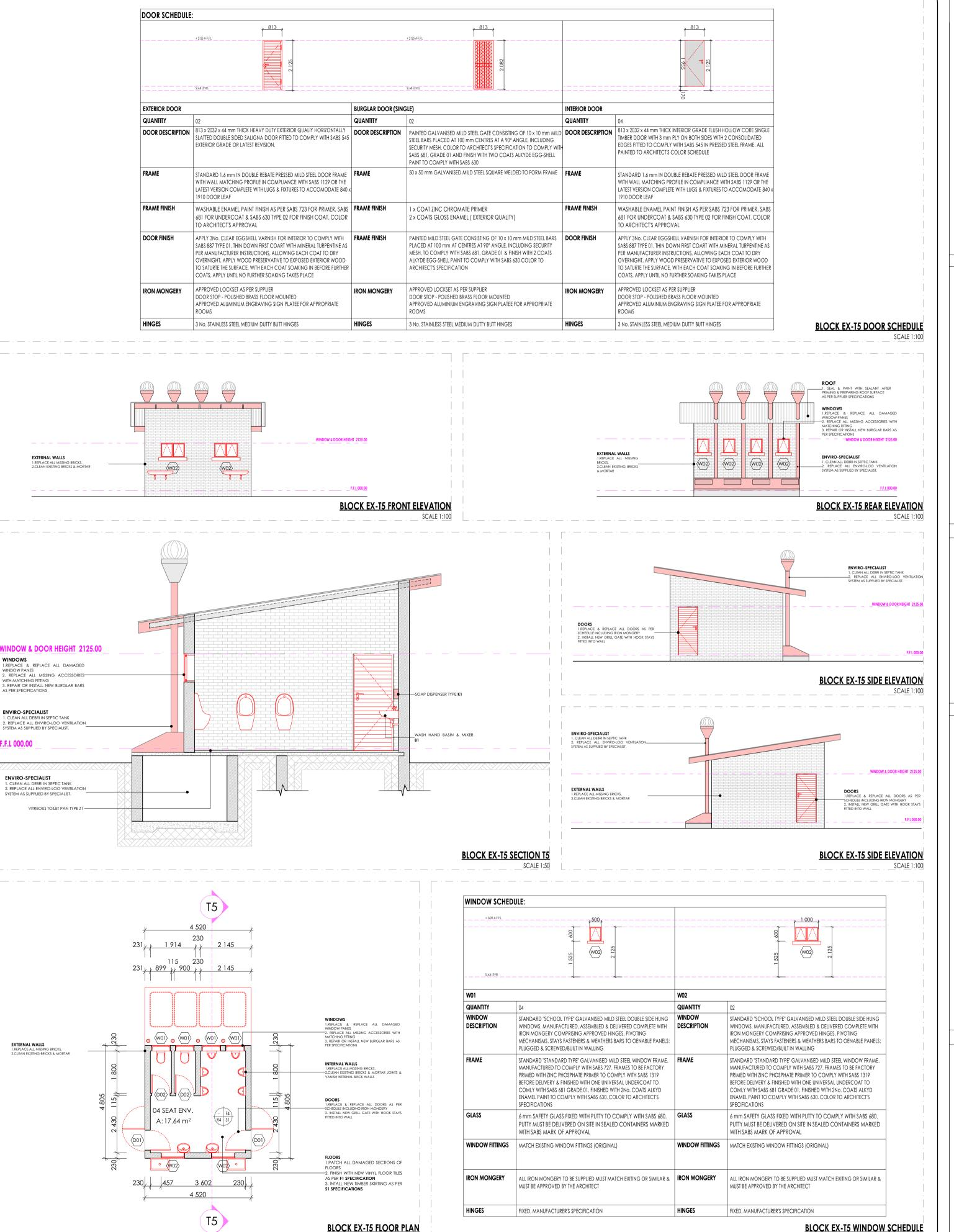
Galvanised Steel (GI) Gutter: 150mm Wide x 100mm Deep x 0.6mm Eaves Gutter of Commercial Grade Steel With Class Z275 Galvanising To Comply With SABS 934 or latest Revision Fixed To Painted Fibre Cement Fascia Board Together with standard accessories discharging into Rainwater Downpipes.

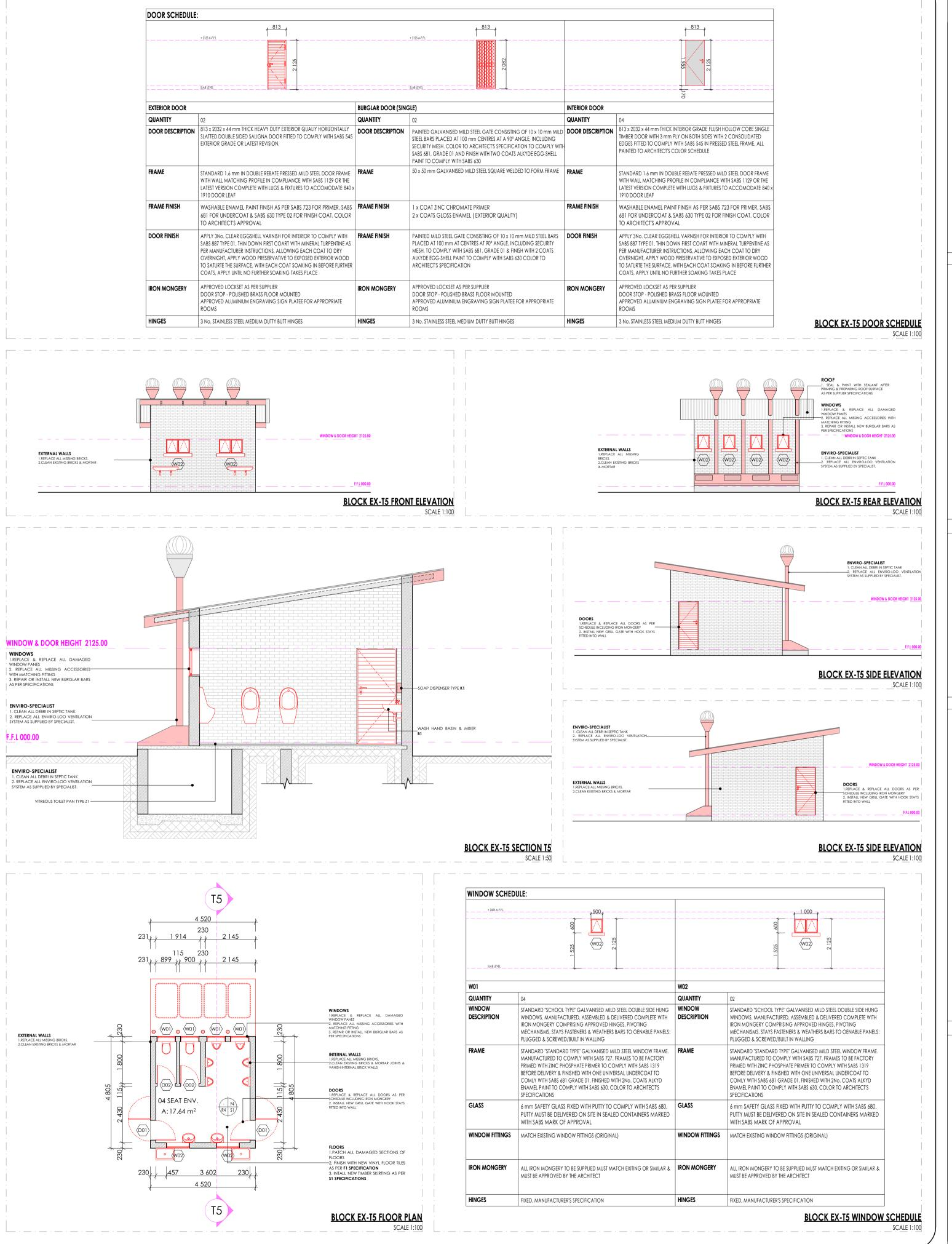
Downpipe: 110 x110 x 0.6mm Thick Commercial Grade Galvanised Steel Sheet With Class Z275 Galvanising To Comply With SABS 934 or Latest Revision to or built into walls or cast in concrete columns fixed to brickwork or steel including brackets and self-taping screws To Manufacturer Installation Instructions.

Fascia board: 250 x 10 mm Fibre- Cement Fascia/Barge Board, Screw Fixed To Truss Ends & Counter Batten With Countersunk Brass Screws. Prepare & Apply One Universal Undercoat & Two Coats Super Acrylic P.V.A.









# manufacturer's specifications and applicable SABS standards. Flush valve to be fitted with suitable extension lever. **Z5: CERAMIC STANDARD WC (CC)** Z4: CERAMIC Wall Hung URINAL wall hang bowl urinal to comply with SABS 497. Supplied with suitable 38mmCP domical grating, CP top inlet spreader an two hanger brackets and fitted with exposed flush-valve, and suitable bottle trap chrome finish as per manufacturer's specifications and applicable SABS SO1: SHOWER fittina in corner position fitted with Shower set and complying with SABS 226 comprising of approved: • Glazed Shower Cubicle with access door as per standard supply from manufacturer and sized to fit space configuration Overhead shower arm with wall flange. Chrome Plated Shower Head with ball jointed connector tray to be recessed 50 mm into a 100mm high concrete plinth with exposed plinth face tiled. **WASH-HAND BASIN** B1: WHB & MIXER TAP pasin waste, 365/40 CP Bottle Trap, mounting kit and angle valves. B3: WHITE GLAZED PORCELAIN WHB (VANITY) accordance to manufacture's specifications B4: SMALL BASIN & 2 TAPSTRAY & SHOWER SET (FOR WORKSHOPS) B5: H/DUTY BASIN & 1No. TAP (FOR LABS) manufacturer's specifications.

WC'S URINALS & SHOWER

Z4: CERAMIC STANDARD WC (BACK INLET)

blank flush plate

Z1: CERAMIC STANDARD WC (CC)- CONCEALED CISTERN

**Z3: CERAMIC PARAPLEGIC WC** (CC)- CONCEALED CISTERN

Combination of sanitaryware, accessories and general fittings comprising of: Mirror type K2. Paper towel dispenser K8 and bin type K3. Soap dispenser type K9 • Splashback comprising 2no. rows of wall tile finish type R5 as per finishes schedule and grout in compliance to manufacturer's specifications and government standard specifications. Installation heights as indicated in the drawings. SINKS:

# X1: STAINLESS STEEL SINK and supplied with suitable assessories in accordance to manufacturer's specifications. Sink installation height = 900mm AFFL. X2: STAINLESS STEEL SINK X3: CERAMIC SINK brackets supplied with all necessary accessories (all to be acid resistant X4: SINGLE WASH TROUGH (inset) & 2 no. TAPS

X5: DOUBLE WASH TROUGH (inset) & 2 no. TAPS piece at height of 915mm AFFL SANITARY ACCESSORIES

### K1: SS TOILET ROLL HOLDER- 2 ROLL finish, including screws and dowels and all other necessary accessories in accordance to manufacturer's specifications. K2: GLASS MIRROR

headed mirror screws K3: SS WASTE BIN accessories in accordance to manufacturer's specifications. K4: SANITARY BIN (PLASTIC

# manufacturer's specifications. K5: SOAP HOLDER

Single semi-recessed ceramic soap dish Complete with all necessary accessories and installed in accordance to manufacturer's specifications. K6: WALL GRAB RAILS-PARAPLEGIC Stainless steel 914 x 90 x 32mm diameter wall (rear) grab rail, in satin polished finish complete with SS fixing screws and plastic wall plugs. Installed as per manufacturer's instructions. K7: GRAB RAILS (RIGHT/LEFT HAND)-PARAPLEGIC

stainless steel 1018 x 90 x 32mm diameter right/left hand side toilet grab rail with 450mm high centre flange, in satin polished finish complete with \$\$ fixing screw and plastic wall plugs. Installed as per manufacturer's instructions **K8: PAPER TOWEL DISPENSER** 

350mmWx365mmHx230mmD tear and dry paper hand towel dispenser in stainless steel. Complete with screws, locking key, and all necessary accessories ar installed in accordance to manufacturer's specifications. K9: SOAP DISPENSER/DISH- WALL MOUNTED 115W x 270H x 110D Stailess steel Hands Free soap dispenser. Complete with screws, locking key, and all necessary accessories and installed in accordance manufacturer's specifications.

K10: ALUMINIUM COAT HOOKS (Multirack 820mm Wide x 220mm High x 90mm High Aluminium Multi-rack Hat and Coat Hook in multi-track two Hooks Configuration With Anodised Silver Finish Comple with Screws

K11: HAND DRYER (Hands free) As per Electrical Engineers specification K12: TOWEL RAIL

architect's drawing.

K13: SHOWER CURTAIN RAIL (straight)

20mm dia. standard chromium plated shower curtain rail 1300mm long with flanged ends and screws CP fixing height as per PA's drawing. CENER

G	EN	ER	AL	FIX	TUI	RES
;1:	DO	OR	PROI	IECTC	R	

G1: DOOR PROTECTOR 200mm wide uPVC Door Protector manufactured in high impact resistant rigid uPVC (Colour Grey) and cut to suit door width from 3m length, installed strictly accordance to manufacturer's specifications. Installation height 900mm above FFL, or as specified. G2: PROJECTOR SCREEN Pull down PVC screen size 2440 x 1850mm (viewing area 2340 x 1750mm) with wall-mounted code SC0400 Keystone Brackets Adjustable Set of 2, size 300mm. To be supplied complete with all accessories, and fitted in strict accordance with manufactures instructions. G3: PINBOARD 1500W X 1000H Pinboard size 1000mm H x 1500mm W comprising of laminated soft board core pinning material beaded all round with anodised aluminium channel surrour mitred at the corners. To be fitted complete with fixing brackets, screws and wall plugs at 900mm above floor level. G4: PINBOARD 3000W X 1200H Pinboard size 1200mm H x 3000mm W comprising of laminated soft board core pinning material beaded all round with anodised aluminium channel surrour mitred at the corners. To be fitted complete with fixing brackets, screws and wall plugs at 900mm above floor level G5: WINDOW NORMAL BLINDS(vertical fabric) 27 mm vertical deco blinds with anodised aluminium headrail fitted with colour coordinated insert. All runners o be wheeled and fitted with individual clut mechanism. All runners to be connected by stainless steel links. Tilt mechanism to be operated by a nylon ball chain with a reduction gear inside a fully enclose cap. Blinds to be face fixed (fixed over the window opening) by means of concealed type fixing brackets. G6: FLOOR DRAIN Cast iron flat type full-flow outlets size 110 mm diameter with centre bolt, , including connections to downpipes. Co-extruded heavy-duty stainless steel movement joint strip, with polyurethane infill (colour grey). To be installed within the tile surface over the 20mm expansion

G7: SS FLOOR EXPANSION JOINT COVER joints, in accordance to the manufacturer's specifications. G8: CHALKBOARDS- GREEN SURFACE COLOUR

accordance with the manufacturer's instructions

Vitreous ching 90° outlet WC or equal and approved top inlet closed rim back-to-wall pan, Floor Mounted to comply with SABS 497 & Fitted with "Jo Thermoset Plastic Seat" Fitted with Concealed Flushing Cistern for WC 6-7 litres adjustable with small discharge value access pneumatic discharge value Installed with dual flush ability & complete with all necessary fittings to manufacturer's specification and applicable SABS standards. Flush valve to be fitted with

/itreous china 900 outlet or equal and approved, top inlet closed rim back-to-wall pan to comply with SABS 497. Fitted with Cistern Installed complete with al necessary fittings to manufacturer's specification and applicable SABS standards. Flush valve to be fitted with suitable extension lever.

Vitreous china 900 outlet WC or equal and approved top inlet closed rim back-to-wall pan, Floor Mounted to comply with SABS 497 & Fitted with "Jac Thermoset Plastic Seat". Fitted with Concealed Flushing Cistern for WC 6-7 litres adjustable with small discharge valve access pneumatic discharge valve Installed with dual flush ability & complete with all necessary fittings to manufacturer's specification and applicable SABS standards. Flush valve to be fitted with suitable extension lever, blank flush plate & offset push button for paraplegic access

Vitreous china 900 outlet, back inlet pan to comply with SABS 497. Fitted complete with Back inlet exposed flush-valve complete with all necessary fittings as per

Vitreous china 900 outlet, back inlet pan to comply with SABS 497. Fitted complete with matching 7 litre pushbutton top dual flush cistern fitted with quality approved heavy duty thermoset lid, seat and complete with all necessary fittings as per manufacturer's specifications and applicable SABS standards.

mm thick Enamelled steel shower tray size 900x900x160 mm manufactured with anti slip pattern, with rounded internal corners, and 38 mm BSP grated waste

Chrome Plated Bath/shower diverter mixer-wall type with sliding wall flanges and concealed connections adjustable from 178 mm to 203 mm centres. Shower

eous china size 560 x 415mm rounded 'Tuscany', OR EQUAL AND APPROVE basin to comply with SABS 497 with single tapho configuration supplied with integrated overflow and chainstay hole through the centre semi-punched supplied with a 'Tuscany' pedestal and fitted with 1N 'Cobra Watertech' 15mm chrome pushbutton demand pillar tap with flanged backnut (code KM2.102) metering tap, 309-32 CP anti-theft plug with spindle, 308

B2: DISABLED BASIN 420mm semi rounded lavatory basin to comply with SABS 497, in two tap hole configuration fitted with; 2 No.chrome plated Elbow actic pillar-tap, with 1/4 turn ceramic disc head and blue & Red indicators water applications and flanged backnut, chrome plated waste, chrome plated 32 mm tanding overflow tube, chrome plated Bottle Trap supplied with all necessary pipe connections. Fixed with concealed wall bracket in accordance to th

ramic fireclay size 450x350mm oval self-rimming vanity basin to comply with SABS 497 in one tap hole configuration supplied without overflow and fitted with: 1No. chrome plated tap with flanged backnut (code KM2.102) metering tap, mounting kit and angle valves 400mm long flexible inlets and chrome plated bottle trap supplied with all necessary pipe connections. Basin mounted on cabinet or vanity slab with silicon sealant between contact areas in stric

us china size 455x290mm wash basin to comply with SABS 497 in 2-tap hole configuration supplied with integrated overflow and chainstay hole with; 2Nc pillar taps, chrome plated anti-theft plug with spindle plug, slotted basin waste, chrome plated Bottle Trap, mounting kit and angle valves with 400mm long flexible inlets supplied with all necessary pipe connections. All brackets and fixing accessories in strict accordance to the manufacturer's specifications.

Ceramic fire clay 560x405mm rectangular heavy duty basin in one taphole configuration to comply with SABS 497 and RHS hole pluaaed and fitted with INc pillar tap, Chrome Plated anti-theft plug with spindle plug, slotted basin waste, chrome plated Bottle Trap, mounting kit and angle valves with 400mm long flexible inlets supplied with all necessary pipe connections. Fitted to wall using 2No. Semi-concealed cast iron brackets in accordance to the manufacturer'

B6: MEDIC BASIN & FIITINGS (SICK BAY) Vireous china S10 x 420mm semi rounded lavatory basin to comply with SABS 497, in two tap hole configuration fitted with; 2 No.chrome plated Elbow action Vireous china S10 x 420mm semi rounded lavatory basin to comply with SABS 497, in two tap hole configuration fitted with; 2 No.chrome plated 2000 pillar-tap, with . turn ceramic disc head and blue & Red indicators water applications and flanged backnut, chrome plated waste, chrome plated 32mm standing overflow tube, chrome plated Bottle Trap supplied with all necessary pipe connections. Fixed with concealed wall bracket in accordance to the

Stainless steel 1000 x 457mm inset single end bowl with recessed drainage ledge and folded edges. Bowl to be fitted to kitchen cupboard (cupboard elsew measured), Grade 304 (18/10) Stainless Steel sink to comply with SABS 906 fitted with: Approved Sink mixer- wall type, chrome plated swivel Outlet, adjustab

Stainless steel 1500 x 457mm inset double end bowl with recessed drainage ledge and folded edges. Bowl to be fitted to kitchen cupboard (cupboard elsewhere measured), Grade 304 (18/10) Stainless Steel sink to comply with SABS 906 fitted with: Approved Sink mixer- wall tape, with chrome plated overarm swivel Outlet, adjustable wall flanges and supplied with suitable acesories in accordance to manufacturer's specifications. Sink installation height = 900mm AFFI Ceramic fireclay 435 x 335 x 180 mm rectangular laboratory sink without overflow, with a centre end waste outlet, fitted to the wall on two semi-concealer

x 500mm Inset washtrough, manufactured from grade 18/10 SS, stainless steel with radiused internal corners and provision for a 40mm dia, outlet. Fitte with Approved 2No. CP bibtaps - plain extended chrome plated, complete with sliding wall flanges, Un-slotted sink waste with back nut, plug with stirrup, cho and stay. CP, 'P' trap, with deep seal and cleaning eye. Rough brass. Sink installation height = 900mm AFFL. Cut out size 535 x 425mm.

x 553 x 260mm Double bowl wall hung washtub manufactured from grade 304 (18/10) SS, radiused internal corners and provision for a 40mm dia. outle fitted with: Approved 2no wall type bibtaps, with Swivel Outlet, adjustable wall flanges and exposed adjustable connections. CP. Un-slotted sink waste with bac nut and plug with stirrup. CP, Double drain black rubber deep seal 'P'-Trap. Sink mounted on 2no. 25mm square SS gallow brackets, front leg and adjustable fo

ndard stainless steel toilet roll holder (2 roll) 153mm width x 270mm high 275mm depth Toilet Roll Holder manufactured from 18/10 Stainless Steel, surface Sa

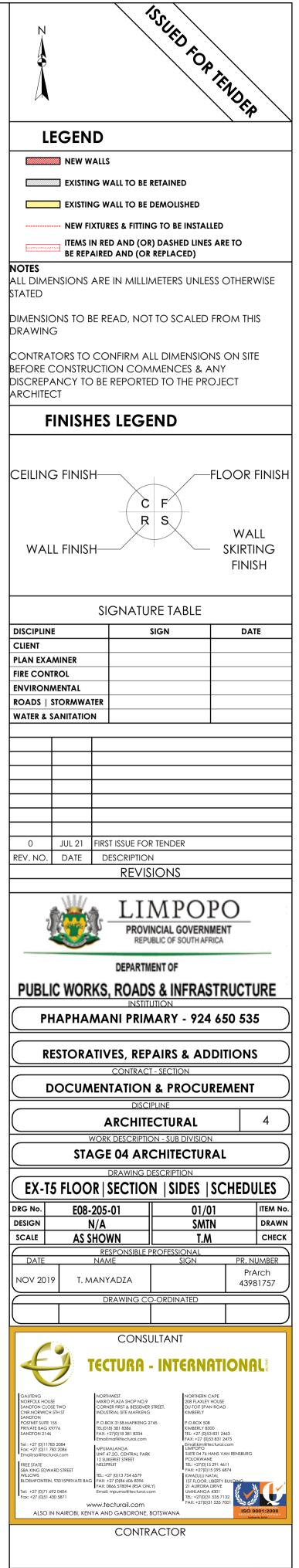
5mm thick clear float glass silver-backed mirror, size 450x900mm height with polished bevelled edges 4 times holed for and fixed, with chromium plated dom

328W x 826H x 203D Waste bin manufactured From 18/10 Stainless steel. Surface Satin Finish, Material Thickness 1.5mm, including Screws, dowels and all necessa

x 320mm x 600mm Plastic Sanitary Pedal Bin with capacity of 100 Liners per pack Complete with all necessary accessories and installed in accordance to

55mm dia. Polished 900mm long towel rail complete with all necessary accessories in accordance to manufacturer's specifications. Installation height as per

system 1000 standard WRITEBOARD or EQUAL & APPROVED vitreous enamelled steel utility school chalkboards wall-mounted size 4800mm x 1140mm hig manufactured in accordance with SABS Standard CKS 36/2004 Edition 4 and suitable for Class 1: Heavy Duty applications, as defined therein. Enamel steel Utili chalk board surfaces to be matt and finely structured, olive green in colour (Vitrex Colour Reference - Chalk Board Green LM1797/2), supplied complete with ntegral anodised aluminium chalk rail (ACR), fixing components and secured in position to brickwork. The Chalk boards are to be fixed in position strictly ir



AUTOCAD

PRO JECT NUMBER

## FLOORS:

F1: PORCELAIN TILES - MATT (Corrosive Resistant & Anti-Slippery)

420 x420 11.5mm kilimanjaro floor tiles or similar approved by architects, fixed with adhesive, painted with tinted waterproof jointing compound. Grouting to be grey, tiles should have expansion joint and aluminium edging strip.

#### F2: PORCELAIN TILES -MATT

600 x 600 x10mm thick matt porcelain tile to comply with SABS 1449 laid on approved pattern by an approved specialist to comply with SABS 107 and approved adhesives and grout on screeds With Thickness/Specification in strict compliance to manufacturers instructions and SABS specification. Fittings to include, ribbed angle tiles where there is change of level & Movement Joints of 6mm Wide With Patent Aluminium Movement Joints Strips Consisting Of Synthetic Fibre Inserts Installed At Intervals As Per Manufacturer's Instruction. Colour and pattern to architects approval.

#### F3: CARPET TILES

500mm x 500mm , 100% PFX staple fibre carpet tiles To Comply With SABS 1419 (heavy commercial) consisting of fibres set out on waterproof vinyl backing and to comply with EN 1307 Wear Class 4 (heavy duty), laid with approved adhesive on 30mm thick cement screeds in strict compliance with manufacturer's instructions. Carpet tiles to conform to BS 4790 on fire rating, and DIN 54324 on wira test and ISO body test at less than 2Kv at 25% RH on static electricity. Colour and pattern to architects approval.

F4: CEMENT SAND SCREED 30mm thick polished cement sand screed with 13mm Stone Nominal aggregate for Topping to comply with SABS 1083 or latest revision for concrete.

#### F5: EXTERIOR MULTI COLOURED CONCRETE INTERLOCKING PAVERS

65mm thick multi-coloured concrete pavers laid on sand bedding to civil/structural engineer's specification in approved pattern and compacted to approval and grouted in strict accordance to manufacturer's specifications. All to be manufactured and installed in strict compliance to SABS 1058 or Latest Revision.

### F6: GRANOLITHIC FINISH

22 mm thick untinted Granolithic finish composed of one part cement, one part fine sand, two parts coarse sand and one part granite that would pass through a 5mm mesh sieve; laid by specialist in panels not exceeding 10m2, divided with approved brass dividing strips. All to be manufactured and installed in strict compliance to the latest SABS approved standards. Colour, pattern and aggregate size to architects approval.

#### F7: INTERLOCKING PAVERS (RIGID PAVING/VEHICULAR WAYS)

220mm x 197mm x 80 mm thick concrete interlocking pavers, 25 mpa, manufactured to SABS spec 1058, laid on sand bedding to civil/structural engineer's specification to a 'herringbone' pattern to the Architect's approval.

#### F8: SEMI FLEXIBLE VINLY SHEETING (CORROSIVE RESISTANT/ANTI-SLIPPERY)

2.5mm Thick Heavy Traffic Use, Corrosive Resistant & Anti-Slippery Vinyl Sheeting Semi-Flexible To Comply With SABS 586, With Static Dissipative Properties Throughout Thickness, Engineered for ESD or SD (anti-static) Protection Vinyl Sheet, Laid on Self -Levelled Smooth Screed glued with conducive adhesive To SABS 070 or Latest Revision In Accordance To Manufacturer's Instructions And Installed By Approved Specialist. Joints Shall be Welded as Per Manufacturer's Specifications With No more than 2mm Gap. Clean & Polish Floor In Compliance With SABS 1042. Colour To Architect Approval On Sample Presentation. Contractor to provide Certificate of Static Current Conductivity. Contractor to provide Certificate of Static Current Conductivity, Corrosive resistant & Anti-Slippery.

#### F9: GRAVEL FINISH ON SAND LAYER

32mm Gravel On Compacted Sand Layer Base as Per PSE Details Installed in All Duct Chambers Accommodating Sanitary Services.

#### SKIRTING:

S1: HARDWOOD OR EQUAL AND APPROVED

"Ex 75mm x 20mm Moulded Hardwood Skirting" to comply with SANS 1099, fixed to walls in long lengths with splayed heading joints and mitred coners with screws and plugs at centres not exceeding 600mm, and fixed with a 19mm x 19mm quadrant beading. The skirting to be vanished with 3No. coats of egg shell clear vanish to comply with SABS/SANS 381 type 1.

#### S2: CERAMIC TILE SKIRTING

600mm wide x 100mm high x 7mm thick matt porcelain tile to comply with SABS 1449 laid with approved adhesives and grout on 22mm thick screeds in strict compliance to manufacturers instructions and SABS specification, with cove base and straight tops. Complete with corner and top trims. Fittings to include, ribbed angle tiles where there is change of level. Colour and pattern to architects approval.

#### S3: CEMENT SAND SCREED

75 mm high x 20 mm thick hardened cement sand screed skirting coved at 50 mm dia. to form a continuous joint with the adjoining screed floor finish to PA's approval. All to be manufactured and installed in strict compliance With SABS 1083 or latest revision.

### WALL FINISHES:

R1: FACE BRICK FBX face brick in common running bond to comply with SABS 227 and forming part of the structural work.

#### R2: EMULSION (PVA) PAINT - FULL HEIGHT

2 no. coats of PVA matt finish emulsion paint to SABS 1586 applied on plastered surface primed and with 1 no. coat undercoat to SABS 681 grade 1, in accordance to manufacturer's instructions.

#### R3:ALKYD (ENAMEL) PAINT

2 no. coats matt (egg shell) finish alkyd (enamel) paint to SABS 630, type 2 applied on plastered surfaces with 1 no coat alkali resistant plaster primer to SABS 1416 and 1 no. coat undercoat to SABS 681 grade1, in accordance to manufacturer's instructions.

#### R4: GLAZED CERAMIC WALL TILES / ENAMEL PAINT COMBO

Combination of; 600mm wide x 300mm x 7mm thick high glazed ceramic tiles To Specification "R5", laid on 15 mm thick plaster prepared to receive wall tiles fixed with approved adhesives and grout in compliance to manufacturer's specifications and government standard specifications laid from finish floor level to window level AND ENAMEL paint to specification "R3" To Comply with SABS 630 or latest revision applied from 2100 mm above finished floor level to ceiling height all in strict compliance to manufacturer's instructions. All to be manufactured and installed in strict compliance to the latest SABS Standards.

#### R5:CERAMIC WALL TILES - FULL HEIGHT

600mm x 300mm x 7mm thick high glazed ceramic tiles to Comply with SABS 22 or Latest revision, laid on 15 mm thick plaster prepared to receive wall tiles fixed with approved adhesives and grout in compliance to manufacturer's specifications and government standard specifications. Tiles to be laid to full ceiling height. All to be manufactured and installed in strict compliance SABS 22 Standard. All to be manufactured and installed in strict compliance SABS 22 Standard.

#### **CEILING AND CORNICE:**

C1: 9mm GYPSUM BOARDS FLUSH PLASTERED CEILINGS OR EQUAL AND APPROVED

"GypCeil Classic" gypsum plasterboard ceilingor EQUAL & APPROVED consisting of 1 layer Gyproc RhinoBoard 9mm (locally manufactured, ISO 9001 & 14001 certification, recycled paper content, Ecospecifier listing) fixed to timber brandering installed at maximum 300mm centers using Gyproc RhinoBoard Sharp Point Grabber Screws 32mm at maximum 150mm centers. Apply . Gyproc RhinoTape to all joints and skim the ceiling using Gyproc RhinoLite.

#### C2: FIBRE CEMENT BOARDS (H-JOINTED)

6.4mm thick GypCeil Prestige S" fibre cement ceiling boards or **EQUAL & APPROVED** consisting of 1 layer Gyproc RhinoBoard 9 mm (locally manufactured, ISO 9001 & 14001 certification, recycled paper content, Ecospecifier listing, non-combustible to SANS 10177-5) fixed to EX 38mm x 50mm timber brandering installed at maximum 400mm centres using Gyproc RhinoBoard Sharp Point Grabber Screws 32mm at maximum 150mm centres with all necessary accessories, finished with 3 No. coats of super PVA external quality paint colour to PA's approval. Gyproc RhinoTape to all joints and skim the ceiling using Gyproc RhinoLite.

#### C3: PATENT SUSPENDED ACOUSTIC TILES OR EQUAL AND APPROVED

1200mm x 600mm X 15mm Gyproc Celotex Pin Perforated or Fine Fissured OR EQUAL & APPROVED laid into Donn ceiling grid and secured into place using Donn Hold Down Clips @ 200mm c/c. Donn Wall Angle M6 fixed to the perimeter wall using fixings at 300mm centres. Donn T38 FR Main Tees (0.4mm thickness, Z150 galv. coating, locally manufactured, recycled content, ISO 9001 & 14001 certification) at 1200 centres & Donn T38V (1200 long) Cross Tees at 600 centres. Suspend main tees @ 1200mm c/c using Donn Hanger Strap 19mm suitably fixed to the building structural members. Donn Galvanized Hanger Strap 19mm at maximum 150mm on both sides of the fire notch. All fire notches to be in line. Suspend all full length 1200 Cross Tees at their mid-point using Donn Hanger Strap 19mm suitably fixed to the building structural members. All to comply with latest SANS 803 including all necessary accessories and installed in strict accordance to manufacturer's specifications.

#### C4 EMULSION (PVA) PAINT OR EQUAL AND APPROVED

"Emulsion (PVA) Paint on Skimmed Plastered Slab" 3No. coats of PVA emulsion ceiling paint to latest SANS 1586 approved on 6mm thick light weight hemi-hydrate gypsum plaster on concrete slab soffit.

#### **ROOF COVERING AND INSULATION:**

ER1: EMBOSSED ROOFING SHEET (TWO SIDES)

<u>Roofing Sheets:</u> 0.58mm Thick concealed fixing roofing sheets manufactured from roll-formed from certified steel complying with ISQ 550 (3T). The profile shall have three trapezoidal ribs at 203mm centers giving a net cover of 406mm. The rib height shall

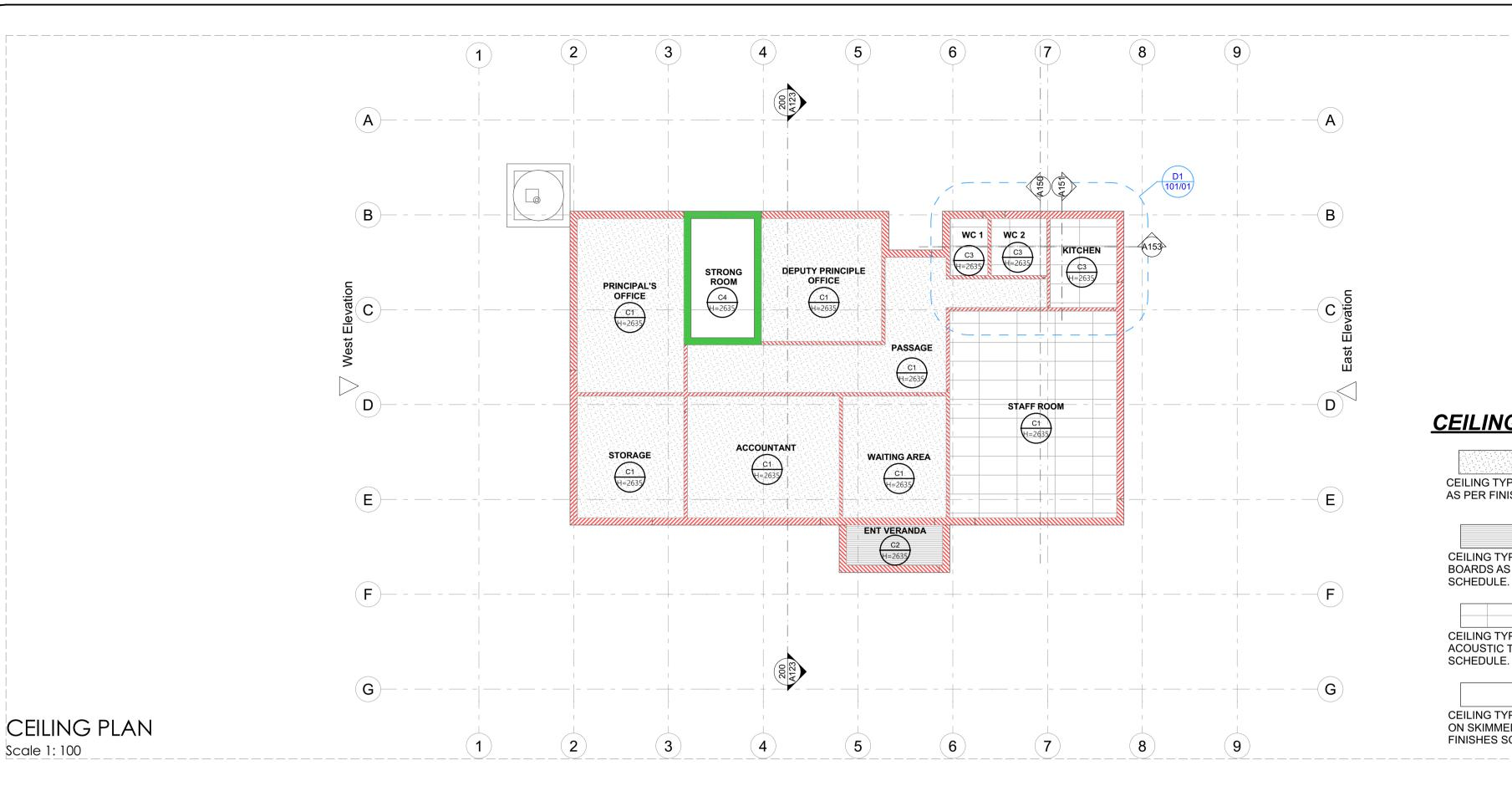
be 41mm and provide capillary breaks. The male rib shall have spurs at 283mm centers to ensure a positive double interlocking action at side-laps. Each pan shall incorporate two stiffener ribs. Profiled roofsheets to be coated on both sides with "Global Coat" or "Chromadek Colour" and laid on structural timber/steel structure incorporating all necessary accessories such as flashings and eave closers in strict compliance to manufacturer's instructions.

Insulation: SHALL EITHER BE: 1: where there are acoustic ceilings susspeded board, a heavy duty "Aluminium sisalation foil" shall be installed AND 2: where the steel work is exposed, a 50mm "FactoryBoard" manufactured from noncombustible glass fibres and thermo-setting resin binder supplied size 2400mm x 1200mm and 80kg/mÑ and finished with white metalized foil.

Galvanised Steel (GI) Gutter: 150mm Wide x 100mm Deep x 0.6mm Eaves Gutter of Commercial Grade Steel With Class Z275 Galvanising To Comply With SABS 934 or latest Revision Fixed To Painted Fibre Cement Fascia Board Together with standard accessories discharging into Rainwater Downpipes.

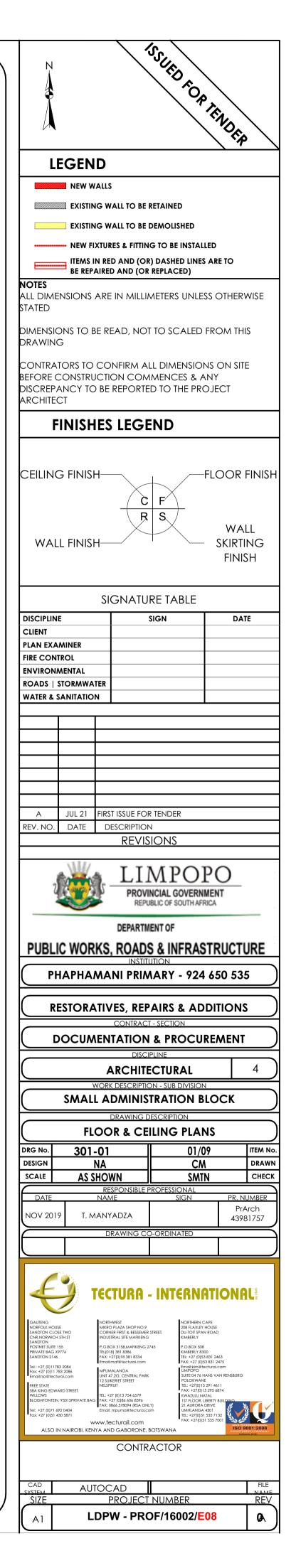
**Downpipe:** 110 x110 x 0.6mm Thick Commercial Grade Galvanised Steel Sheet With Class Z275 Galvanising To Comply With SABS 934 or Latest Revision to or built into walls or cast in concrete columns fixed to brickwork or steel including brackets and self-taping screws To Manufacturer Installation Instructions.

<u>Fascia board:</u> 250 x 10 mm Fibre- Cement Fascia/Barge Board, Screw Fixed To Truss Ends & Counter Batten With Countersunk Brass Screws. Prepare & Apply One Universal Undercoat & Two Coats Super Acrylic P.V.A.









#### FLOORS:

F1: PORCELAIN TILES - MATT (Corrosive Resistant & Anti-Slippery)

420 x420 11.5mm kilimanjaro floor tiles or similar approved by architects, fixed with adhesive, painted with tinted waterproof jointing compound. Grouting to be grey, tiles should have expansion joint and aluminium edging strip.

#### F2: PORCELAIN TILES -MATT

600 x 600 x10mm thick matt porcelain tile to comply with SABS 1449 laid on approved pattern by an approved specialist to comply with SABS 107 and approved adhesives and grout on screeds With Thickness/Specification in strict compliance to manufacturers instructions and SABS specification. Fittings to include, ribbed angle tiles where there is change of level & Movement Joints of 6mm Wide With Patent Aluminium Movement Joints Strips Consisting Of Synthetic Fibre Inserts Installed At Intervals As Per Manufacturer's Instruction. Colour and pattern to architects approval.

#### F3: CARPET TILES

500mm x 500mm , 100% PFX staple fibre carpet tiles To Comply With SABS 1419 (heavy commercial) consisting of fibres set out on waterproof vinyl backing and to comply with EN 1307 Wear Class 4 (heavy duty), laid with approved adhesive on 30mm thick cement creeds in strict compliance with manufacturer's instructions. Carpet tiles to conform to BS 4790 on fire rating, and DIN 54324 on wira test and ISO body test at less than 2Kv at 25% RH on static electricity. Colour and pattern to architects approval.

F4: CEMENT SAND SCREED 30mm thick polished cement sand screed with 13mm Stone Nominal aggregate for Topping to comply with SABS 1083 or latest revision for concrete.

#### **F5: EXTERIOR MULTI COLOURED CONCRETE INTERLOCKING PAVERS**

65mm thick multi-coloured concrete pavers laid on sand bedding to civil/structural engineer's specification in approved pattern and compacted to approval and grouted in strict accordance to manufacturer's specifications. All to be manufactured and installed in strict compliance to SABS 1058 or Latest Revision.

### F6: GRANOLITHIC FINISH

22 mm thick untinted Granolithic finish composed of one part cement, one part fine sand, two parts coarse sand and one part granite that would pass through a 5mm mesh sieve; laid by specialist in panels not exceeding 10m2. divided with approved brass dividing strips. All to be manufactured and installed in strict compliance to the latest SABS approved standards. Colour, pattern and aggregate size to architects approval.

#### F7: INTERLOCKING PAVERS (RIGID PAVING/VEHICULAR WAYS)

220mm x 197mm x 80 mm thick concrete interlocking pavers, 25 mpa, manufactured to SABS spec 1058, laid on sand bedding to civil/structural engineer's specification to a 'herringbone' pattern to the Architect's approval.

#### F8: SEMI FLEXIBLE VINLY SHEETING (CORROSIVE RESISTANT/ANTI-SLIPPERY)

2.5mm Thick Heavy Traffic Use, Corrosive Resistant & Anti-Slippery Vinyl Sheeting Semi-Flexible To Comply With SABS 586, With Static Dissipative Properties Throughout Thickness, Engineered for ESD or SD (anti-static) Protection Vinyl Sheet, Laid on Self -Levelled Smooth Screed glued with conducive adhesive To SABS 070 or Latest Revision In Accordance To Manufacturer's Instructions And Installed By Approved Specialist. Joints Shall be Welded as Per Manufacturer's Specifications With No more than 2mm Gap. Clean & Polish Floor In Compliance With SABS 1042. Colour To Architect Approval On Sample Presentation. Contractor to provide Certificate of Static Current Conductivity. Contractor to provide Certificate of Static Current Conductivity, Corrosive resistant & Anti-Slippery.

#### F9: GRAVEL FINISH ON SAND LAYER

32mm Gravel On Compacted Sand Layer Base as Per PSE Details Installed in All Duct Chambers Accommodating Sanitary Services.

#### SKIRTING:

S1: HARDWOOD OR EQUAL AND APPROVED

"Ex 75mm x 20mm Moulded Hardwood Skirting" to comply with SANS 1099, fixed to walls in long lengths with splayed heading joints and mitred coners with screws and plugs at centres not exceeding 600mm , and fixed with a 19mm x 19mm quadrant beading. The skirting to be vanished with 3No. coats of egg shell clear vanish to comply with SABS/SANS 381 type 1.

#### S2: CERAMIC TILE SKIRTING

600mm wide x 100mm high x 7mm thick matt porcelain tile to comply with SABS 1449 laid with approved adhesives and grout on 22mm thick screeds in strict compliance to manufacturers instructions and SABS specification, with cove base and straight tops. Complete with corner and top trims. Fittings to include, ribbed angle tiles where there is change of level. Colour and pattern to architects approval.

#### S3: CEMENT SAND SCREED

75 mm high x 20 mm thick hardened cement sand screed skirting coved at 50 mm dia. to form a continuous joint with the adjoining screed floor finish to PA's approval. All to be manufactured and installed in strict compliance With SABS 1083 or latest revision.

## WALL FINISHES:

R1: FACE BRICK FBX face brick in common running bond to comply with SABS 227 and forming part of the structural work.

R2: EMULSION (PVA) PAINT - FULL HEIGHT no. coats of PVA matt finish emulsion paint to SABS 1586 applied on plastered surface primed and with 1 no. coat undercoat to SABS 681

#### grade1, in accordance to manufacturer's instructions.

R3:ALKYD (ENAMEL) PAINT no. coats matt (egg shell) finish alkyd (enamel) paint to SABS 630, type 2 applied on plastered surfaces with 1 no coat alkali resistant plaster primer to SABS 1416 and 1 no. coat undercoat to SABS 681 grade1, in accordance to manufacturer's instructions.

#### R4: GLAZED CERAMIC WALL TILES / ENAMEL PAINT COMBO

ombination of; 600mm wide x 300mm x 7mm thick high glazed ceramic tiles To Specification "R5", laid on 15 mm thick plaster prepared receive wall tiles fixed with approved adhesives and grout in compliance to manufacturer's specifications and government standard specifications laid from finish floor level to window level AND ENAMEL paint to specification "R3" To Comply with SABS 630 or latest revision applied from 2100 mm above finished floor level to ceiling height all in strict compliance to manufacturer's instructions. All to be manufactured and installed in strict compliance to the latest SABS Standards.

#### **R5:CERAMIC WALL TILES – FULL HEIGHT**

600mm x 300mm x 7mm thick high glazed ceramic tiles to Comply with SABS 22 or Latest revision, laid on 15 mm thick plaster prepared to receive wall tiles fixed with approved adhesives and grout in compliance to manufacturer's specifications and government standard specifications. Tiles to be laid to full ceiling height. All to be manufactured and installed in strict compliance SABS 22 Standard. All to be manufactured and installed in strict compliance SABS 22 Standard.

#### CEILING AND CORNICE:

C1: 9mm GYPSUM BOARDS FLUSH PLASTERED CEILINGS OR EQUAL AND APPROVED

"GypCeil Classic" gypsum plasterboard ceilingor EQUAL & APPROVED consisting of 1 layer Gyproc RhinoBoard 9mm (locally manufactured, ISO 9001 & 14001 certification, recycled paper content, Ecospecifier listing) fixed to timber brandering installed at maximum 300mm centers using Gyproc RhinoBoard Sharp Point Grabber Screws 32mm at maximum 150mm centers. Apply . Gyproc RhinoTape to all joints and skim the ceiling using Gyproc RhinoLite.

#### C2: FIBRE CEMENT BOARDS (H-JOINTED)

6.4mm thick GypCeil Prestige S" fibre cement ceiling boards or EQUAL & APPROVED consisting of 1 layer Gyproc RhinoBoard 9 mm (locally manufactured, ISO 9001 & 14001 certification, recycled paper content, Ecospecifier listing, non-combustible to SANS 10177-5) fixed to EX 38mm x 50mm timber brandering installed at maximum 400mm centres using Gyproc RhinoBoard Sharp Point Grabber Screws 32mm at maximum 150mm centres with all necessary accessories, finished with 3 No. coats of super PVA external quality paint colour to PA's approval. Gyproc RhinoTape to all joints and skim the ceiling using Gyproc RhinoLite.

#### C3: PATENT SUSPENDED ACOUSTIC TILES OR EQUAL AND APPROVED

200mm x 600mm X 15mm Gyproc Celotex Pin Perforated or Fine Fissured OR EQUAL & APPROVED laid into Donn ceiling grid and secured to place using Donn Hold Down Clips @ 200mm c/c. Donn Wall Angle M6 fixed to the perimeter wall using fixings at 300mm centres. Donn T38 FR Main Tees (0.4mm thickness, Z150 galv. coating, locally manufactured, recycled content, ISO 9001 & 14001 certification) at 1200 centres & Donn T38V (1200 long) Cross Tees at 600 centres. Suspend main tees @ 1200mm c/c using Donn Hanger Strap 19mm suitably fixed to the building structural members. Donn Galvanized Hanger Strap 19mm at maximum 150mm on both sides of the fire notch. All fire notches to be in line. Suspend all full length 1200 Cross Tees at their mid-point using Donn Hanger Strap 19mm suitably fixed to the building structural members. All to comply with latest SANS 803 including all necessary accessories and installed in strict accordance to manufacturer's specifications.

#### C4 EMULSION (PVA) PAINT OR EQUAL AND APPROVED

Emulsion (PVA) Paint on Skimmed Plastered Slab" 3No. coats of PVA emulsion ceiling paint to latest SANS 1586 approved on 6mm thick light weight hemi-hydrate gypsum plaster on concrete slab soffit.

#### **ROOF COVERING AND INSULATION:**

ER1: EMBOSSED ROOFING SHEET (TWO SIDES)

Roofing Sheets: 0.58mm Thick concealed fixing roofing sheets manufactured from roll-formed from certified steel

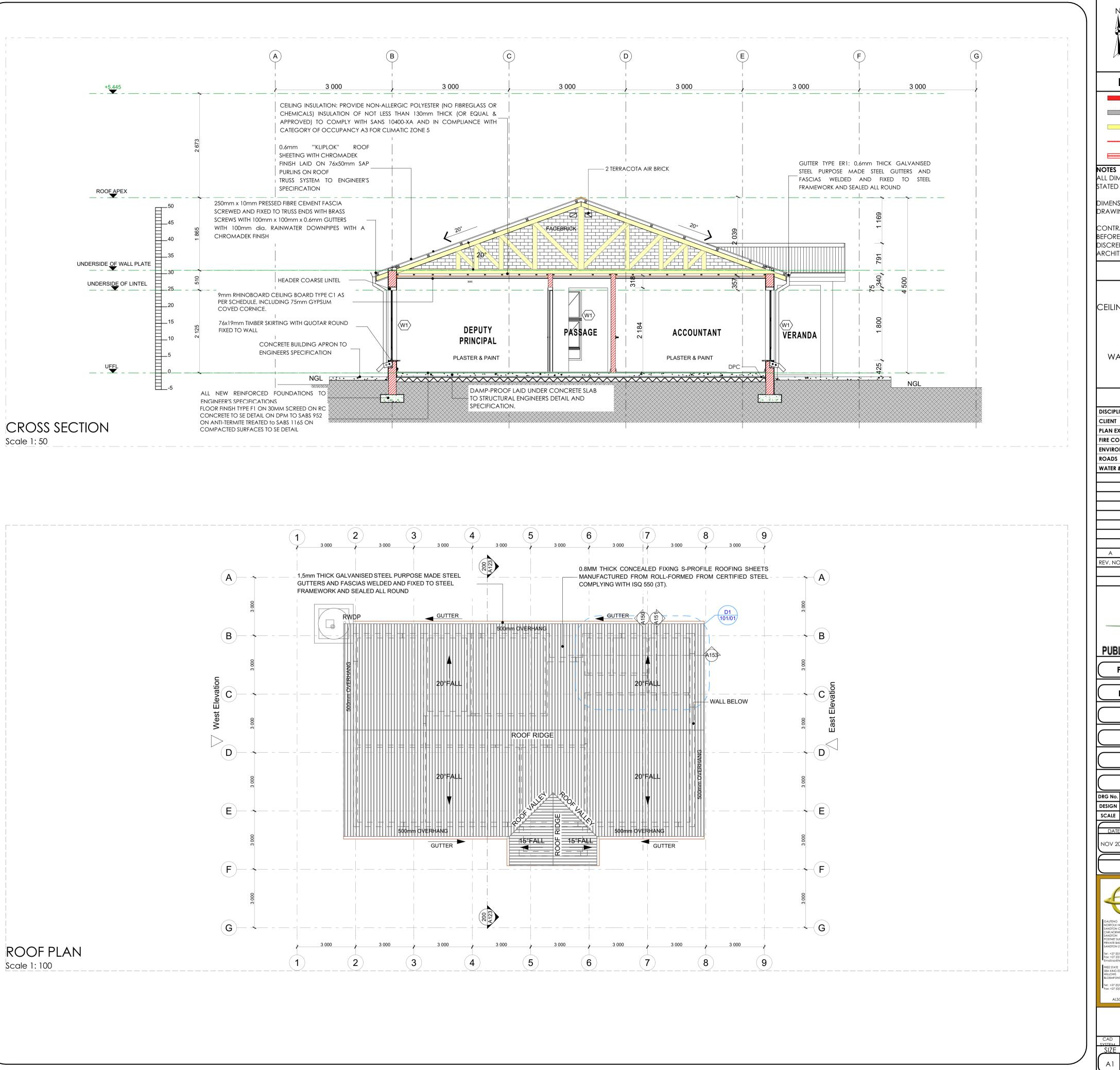
omplying with ISQ 550 (31). The profile shall have three trapezoidal ribs at 203mm centers giving a net cover of 406mm. The rib height shall be 41mm and provide capillary breaks. The male rib shall have spurs at 283mm centers to ensure a positive double interlocking action at side-laps. Each pan shall incorporate two stiffener ribs. Profiled roofsheets to be coated on both sides with "Global Coat" or "Chromadek Colour" and laid on structural timber/steel structure incorporating all necessary accessories such as flashings and eave closers in strict compliance to manufacturer's instructions.

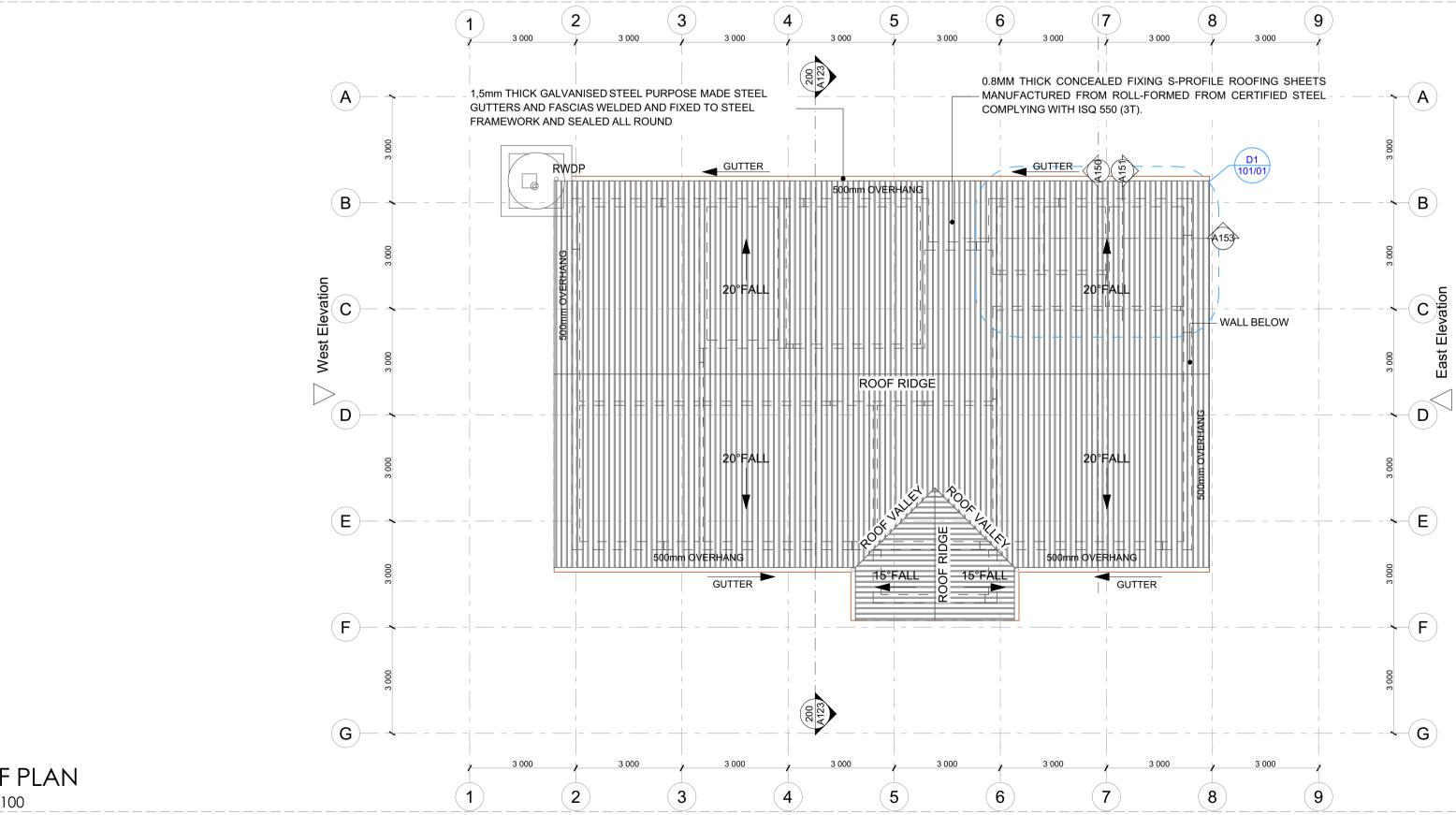
Insulation: SHALL EITHER BE: 1: where there are acoustic ceilings susspeded board, a heavy duty "Aluminium sisalation foil" shall be installed AND 2: where the steel work is exposed, a 50mm "FactoryBoard" manufactured from noncombustible glass fibres and thermo-setting resin binder supplied size 2400mm x 1200mm and 80kg/mÑ and finished with white metalized foil.

Galvanised Steel (GL) Gutter: 150mm Wide x 100mm Deep x 0.6mm Eaves Gutter of Commercial Grade Steel With Class Z275 Galvanising To Comply With SABS 934 or latest Revision Fixed To Painted Fibre Cement Fascia Board Together with standard accessories discharging into Rainwater Downpipes.

Downpipe: 110 x110 x 0.6mm Thick Commercial Grade Galvanised Steel Sheet With Class Z275 Galvanising To Comply With SABS 934 or Latest Revision to or built into walls or cast in concrete columns fixed to brickwork or steel including brackets and self-taping screws To Manufacturer Installation Instructions.

Fascia board: 250 x 10 mm Fibre- Cement Fascia/Barge Board, Screw Fixed To Truss Ends & Counter Batten With Countersunk Brass Screws. Prepare & Apply One Universal Undercoat & Two Coats Super Acrylic P.V.A.





Ň	1			$\mathbf{\mathbf{n}}$	S.	$\overline{\ }$			
	1				<b>N</b>	P.C.A.			
Ĩ	\$					<sup>O</sup> p	~		
L.							(NO		
								Ŷ	
I	LE	GEN	D						
		NEW W	ALLS	5					
				ALL TO BE					
				ALL TO BE			ED		
			N RE	D AND (OF	R) DASHE	D LINES			
NOTES				D AND (OR		-			
all Di <i>n</i> Stated	1EN	sions ,	ARE	in Milli	METERS	S UNLES	s oth	ERW	ISE
		NS TO B	ER	EAD, NO	t to sc	CALED I	ROM	THIS	
DRAWI									
BEFORE	C	ONSTRU	CTI	ONFIRM A	IMENC	ES & A	NY	SILE	
discrei Archit			BE	REPORTE	d to t	HE PRC	JECT		
	FI	NISH	ES	LEGE	IND				
CEILIN	IG	FINIS	-I			F		RF	INISH
			•	$\searrow$					
					F´ S	)			
\\/ \		FINISH	- <b> </b>		$\downarrow$			/ALI RTIN	
VV A	ιLL	тияз	1					NISI	
	_		SI	GNATU	RE TA	BLE			
DISCIPLI CLIENT	NE				SIGN			DATE	
PLAN EX									
FIRE CO ENVIRO		-							
	1								
	+								
	-								
A		JUL 21	EIDS	T ISSUE FOI		D			
REV. NO	).	DATE		escriptioi	N				
				REVIS	sions				
	ê	¥,	5	LU	MP	OI	20		
	ų		Į,	PROV	NCIAL G	OVERNM OUTH AFR	IENT	_	
	-	0		DEPARTN	ENT OF				
PUBI	LIC	WOR	KS	, ROAD		FRAS	TRUC	TU	RE
					UTION				
			•\/-			- 724	050 3		
	RES	STORA	TIV	ES, REP			DITIO	NS	
$\square$	DC	CUM	EN				REME	NT	
	_	•		DISC	PLINE				
		V							4
(			. A	DMINIS	TRATI	ON BI	.OCK		
		R		DRAWING D					$\overline{}$
DRG No.		301-	02			02/0		l	TEM No.
DESIGN SCALE		l AS S	NA HO\	WN		CM SMTN	1		DRAWN CHECK
				SPONSIBLE F		-		r. nu <i>i</i>	
NOV 20	)19	T. M	ANY	(ADZA			2	PrAr 13981	
$\square$			D	RAWING CO	D-ORDIN	ATED			
F			' <b>F</b> (	TURA	. INT	ERNA		NUI	(pty)
		2							<b>5</b>
GAUTENG NORFOLK HI SANDTON C CNR.NORWI	LOSE T	WO ST	CORN	HWEST D PLAZA SHOP NO.9 NER FIRST & BESSEMER ITRIAL SITE MAFIKENG		NORTHERN CA 208 FLAXLEY H DU-TOIT SPAN KIMBERLY	OUSE		
SANDTON POSTNET SUI PRIVATE BAG SANDTON 2	ITE 155 G X9776		P.O.B TEL(01 FAX: 4	OX 3158,MAFIKENG 2 8) 381 8386 +27(0)18 381 8334 :maf@tecturai.com		P.O.BOX 508 KIMBERLY 8300 TEL: +27 (0)53 FAX: +27 (0)53	831 2463 831 2475		
Tel : +27 (0)1 Fax: +27 (0)1 Email:rsa@te	11 783 2	086	MPUN UNIT 4 12 SUI	MALANGA 17.2G, CENTRAL PARK KERIET STREET		Email:kim@tec LIMPOPO SUITE 04 76 HA POLOKWANE	turai.com	BURG	
	TEIN, 93	015PRIVATE BAG	FAX: + FAX: 0	27 (0)13 754 6579 +27 (0)86 606 8396 )866 578094 (RSA ON		21 AURORA D	295 6874 AL BERTY BUILDING RIVE	; 	
Tel: +27 (0)7 Fax: +27 (0)5	51 430 5	i871 W	Email: ww.te	ecturail.com	om	UMHLANGA 4 TEL: +27(0)31 FAX: +27(0)31	301 535 71 32 535 7001	ISO 900	VATIONAL 1:2008
ALSC	J IN N	ijan Ubi, KEN'	. ~ AN	CONTR		R	R	Certificate No.	
CAD SYSTEM		AUT							FILE NAME
A1		L		<u>PROJECT</u> W - PRO			)8		0 REV

### FLOORS:

F1: PORCELAIN TILES - MATT (Corrosive Resistant & Anti-Slippery)

420 x420 11.5mm kilimanjaro floor tiles or similar approved by architects, fixed with adhesive, painted with tinted waterproof jointing compound. Grouting to be grey, tiles should have expansion joint and aluminium edging strip.

#### F2: PORCELAIN TILES -MATT

600 x 600 x10mm thick matt porcelain tile to comply with SABS 1449 laid on approved pattern by an approved specialist to comply with SABS 107 and approved adhesives and grout on screeds With Thickness/Specification in strict compliance to manufacturers instructions and SABS specification. Fittings to include, ribbed angle tiles where there is change of level & Movement Joints of 6mm Wide With Patent Aluminium Movement Joints Strips Consisting Of Synthetic Fibre Inserts Installed At Intervals As Per Manufacturer's Instruction. Colour and pattern to architects approval.

#### F3: CARPET TILES

500mm x 500mm , 100% PFX staple fibre carpet files To Comply With SABS 1419 (heavy commercial) consisting of fibres set out on vaterproof vinyl backing and to comply with EN 1307 Wear Class 4 (heavy duty), laid with approved adhesive on 30mm thick cement creeds in strict compliance with manufacturer's instructions. Carpet tiles to conform to BS 4790 on fire rating, and DIN 54324 on wira test and ISO body test at less than 2Kv at 25% RH on static electricity. Colour and pattern to architects approval.

F4: CEMENT SAND SCREED 30mm thick polished cement sand screed with 13mm Stone Nominal aggregate for Topping to comply with SABS 1083 or latest revision for concrete.

#### F5: EXTERIOR MULTI COLOURED CONCRETE INTERLOCKING PAVERS

65mm thick multi-coloured concrete pavers laid on sand bedding to civil/structural engineer's specification in approved pattern and compacted to approval and grouted in strict accordance to manufacturer's specifications. All to be manufactured and installed in strict compliance to SABS 1058 or Latest Revision.

#### F6: GRANOLITHIC FINISH

22 mm thick untinted Granolithic finish composed of one part cement, one part fine sand, two parts coarse sand and one part granite that would pass through a 5mm mesh sieve; laid by specialist in panels not exceeding 10m2. divided with approved brass dividing strips. All to be manufactured and installed in strict compliance to the latest SABS approved standards. Colour, pattern and aggregate size to architects approval.

#### F7: INTERLOCKING PAVERS (RIGID PAVING/VEHICULAR WAYS)

220mm x 197mm x 80 mm thick concrete interlocking pavers, 25 mpa, manufactured to SABS spec 1058, laid on sand bedding to civil/structural engineer's specification to a 'herringbone' pattern to the Architect's approval.

#### F8: SEMI FLEXIBLE VINLY SHEETING (CORROSIVE RESISTANT/ANTI-SLIPPERY)

2.5mm Thick Heavy Traffic Use, Corrosive Resistant & Anti-Slippery Vinyl Sheeting Semi-Flexible To Comply With SABS 586, With Static Dissipative Properties Throughout Thickness, Engineered for ESD or SD (anti-static) Protection Vinyl Sheet, Laid on Self -Levelled Smooth Screed glued with conducive adhesive To SABS 070 or Latest Revision In Accordance To Manufacturer's Instructions And Installed By Approved Specialist. Joints Shall be Welded as Per Manufacturer's Specifications With No more than 2mm Gap. Clean & Polish Floor In Compliance With SABS 1042. Colour To Architect Approval On Sample Presentation. Contractor to provide Certificate of Static Current Conductivity. Contractor to provide Certificate of Static Current Conductivity, Corrosive resistant & Anti-Slippery.

#### F9: GRAVEL FINISH ON SAND LAYER

32mm Gravel On Compacted Sand Layer Base as Per PSE Details Installed in All Duct Chambers Accommodating Sanitary Services.

#### SKIRTING:

S1: HARDWOOD OR EQUAL AND APPROVED

"Ex 75mm x 20mm Moulded Hardwood Skirting" to comply with SANS 1099, fixed to walls in long lengths with splayed heading joints and nitred coners with screws and plugs at centres not exceeding 600mm , and fixed with a 19mm x 19mm quadrant beading. The skirting to be anished with 3No. coats of egg shell clear vanish to comply with SABS/SANS 381 type 1.

#### S2: CERAMIC TILE SKIRTING

600mm wide x 100mm high x 7mm thick matt porcelain tile to comply with SAB\$ 1449 laid with approved adhesives and grout on 22mm thick screeds in strict compliance to manufacturers instructions and SABS specification, with cove base and straight tops. Complete with corner and top trims. Fittings to include, ribbed angle tiles where there is change of level. Colour and pattern to architects approval.

#### S3: CEMENT SAND SCREED

5 mm high x 20 mm thick hardened cement sand screed skirting coved at 50 mm dia. to form a continuous joint with the adjoining screed floor finish to PA's approval. All to be manufactured and installed in strict compliance With SABS 1083 or latest revision.

## WALL FINISHES:

R1: FACE BRICK FBX face brick in common running bond to comply with SABS 227 and forming part of the structural work.

R2: EMULSION (PVA) PAINT - FULL HEIGHT no, coats of PVA matt finish emulsion paint to SABS 1586 applied on plastered surface primed and with 1 no, coat undercoat to SABS 681

#### grade1, in accordance to manufacturer's instructions.

R3:ALKYD (ENAMEL) PAINT no. coats matt (egg shell) finish alkyd (enamel) paint to SABS 630, type 2 applied on plastered surfaces with 1 no coat alkali resistant laster primer to SABS 1416 and 1 no. coat undercoat to SABS 681 grade1, in accordance to manufacturer's instructions.

#### R4: GLAZED CERAMIC WALL TILES / ENAMEL PAINT COMBO

ombination of; 600mm wide x 300mm x 7mm thick high glazed ceramic tiles To Specification "R5", laid on 15 mm thick plaster prepared receive wall tiles fixed with approved adhesives and grout in compliance to manufacturer's specifications and government standard specifications laid from finish floor level to window level AND ENAMEL paint to specification "R3" To Comply with SABS 630 or latest revision applied from 2100 mm above finished floor level to ceiling height all in strict compliance to manufacturer's instructions. All to be manufactured and installed in strict compliance to the latest SABS Standards.

#### **R5:CERAMIC WALL TILES – FULL HEIGHT**

600mm x 300mm x 7mm thick high glazed ceramic tiles to Comply with SABS 22 or Latest revision, laid on 15 mm thick plaster prepared to receive wall tiles fixed with approved adhesives and grout in compliance to manufacturer's specifications and government standard specifications. Tiles to be laid to full ceiling height. All to be manufactured and installed in strict compliance SABS 22 Standard. All to be manufactured and installed in strict compliance SABS 22 Standard.

#### CEILING AND CORNICE:

C1: 9mm GYPSUM BOARDS FLUSH PLASTERED CEILINGS OR EQUAL AND APPROVED

GypCeil Classic" gypsum plasterboard ceilingor EQUAL & APPROVED consisting of 1 layer Gyproc RhinoBoard 9mm (locally manufactured, ISO 9001 & 14001 certification, recycled paper content, Ecospecifier listing) fixed to timber brandering installed at maximum 300mm centers sing Gyproc RhinoBoard Sharp Point Grabber Screws 32mm at maximum 150mm centers. Apply . Gyproc RhinoTape to all joints and skim he ceiling using Gyproc RhinoLite.

#### C2: FIBRE CEMENT BOARDS (H-JOINTED)

6.4mm thick GypCeil Prestige S" fibre cement ceiling boards or EQUAL & APPROVED consisting of 1 layer Gyproc RhinoBoard 9 mm (locally nanufactured, ISO 9001 & 14001 certification, recycled paper content, Ecospecifier listing, non-combustible to SANS 10177-5) fixed to EX 38mm x 50mm timber brandering installed at maximum 400mm centres using Gyproc RhinoBoard Sharp Point Grabber Screws 32mm at naximum 150mm centres with all necessary accessories, finished with 3 No. coats of super PVA external quality paint colour to PA's approval. Gyproc RhinoTape to all joints and skim the ceiling using Gyproc RhinoLite.

#### C3: PATENT SUSPENDED ACOUSTIC TILES OR EQUAL AND APPROVED

200mm x 600mm X 15mm Gyproc Celotex Pin Perforated or Fine Fissured OR EQUAL & APPROVED laid into Donn ceiling grid and secured to place using Donn Hold Down Clips @ 200mm c/c. Donn Wall Angle M6 fixed to the perimeter wall using fixings at 300mm centres. Donn 138 FR Main Tees (0.4mm thickness, Z150 galv. coating, locally manufactured, recycled content, ISO 9001 & 14001 certification) at 1200 entres & Donn T38V (1200 long) Cross Tees at 600 centres. Suspend main tees @ 1200mm c/c using Donn Hanger Strap 19mm suitably fixed o the building structural members. Donn Galvanized Hanger Strap 19mm at maximum 150mm on both sides of the fire notch. All fire notches to be in line. Suspend all full length 1200 Cross Tees at their mid-point using Donn Hanger Strap 19mm suitably fixed to the building structural members. All to comply with latest SANS 803 including all necessary accessories and installed in strict accordance to manufacturer's specifications.

#### C4 EMULSION (PVA) PAINT OR EQUAL AND APPROVED

Emulsion (PVA) Paint on Skimmed Plastered Slab" 3No. coats of PVA emulsion ceiling paint to latest SANS 1586 approved on 6mm thick light veight hemi-hydrate gypsum plaster on concrete slab soffit.

#### **ROOF COVERING AND INSULATION:**

ER1: EMBOSSED ROOFING SHEET (TWO SIDES)

Roofing Sheets: 0.58mm Thick concealed fixing roofing sheets manufactured from roll-formed from certified steel

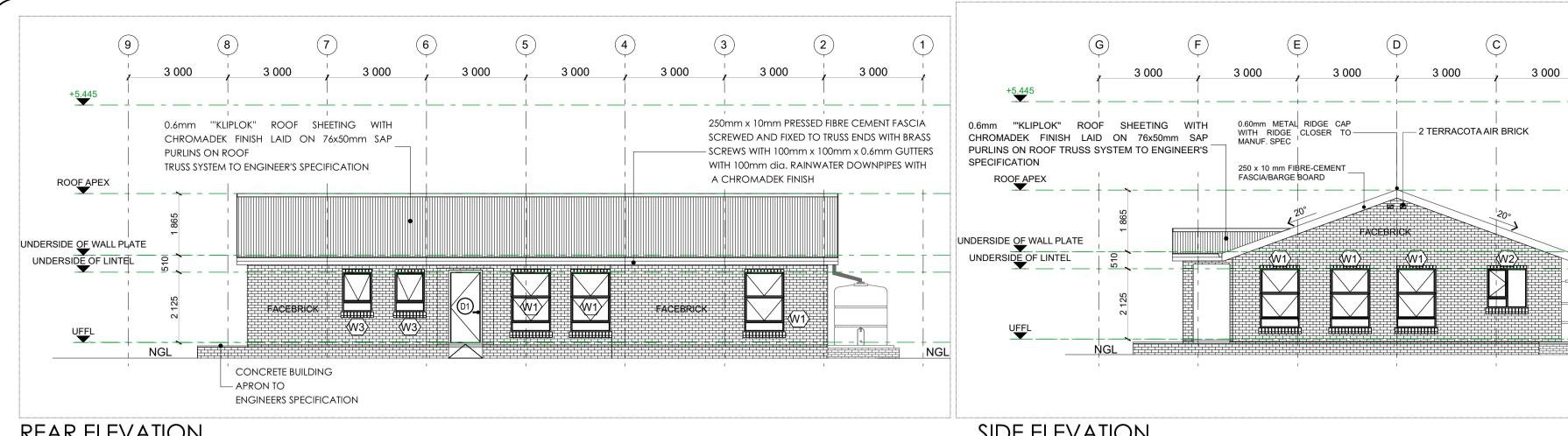
complying with ISQ 550 (3T). The profile shall have three trapezoidal ribs at 203mm centers giving a net cover of 406mm. The rib height shall be 41mm and provide capillary breaks. The male rib shall have spurs at 283mm centers to ensure a positive double interlocking action at side-laps. Each pan shall incorporate two stiffener ribs. Profiled roofsheets to be coated on both sides with "Global Coat" or "Chromadek Colour" and laid on structural timber/steel structure incorporating all necessary accessories such as flashings and eave closers in strict compliance to manufacturer's instructions.

Insulation: SHALL EITHER BE: 1: where there are acoustic ceilings susspeded board, a heavy duty "Aluminium sisalation foil" shall be installed AND 2: where the steel work is exposed, a 50mm "FactoryBoard" manufactured from noncombustible glass fibres and thermo-setting resin binder supplied size 2400mm x 1200mm and 80kg/mÑ and finished with white metalized foil.

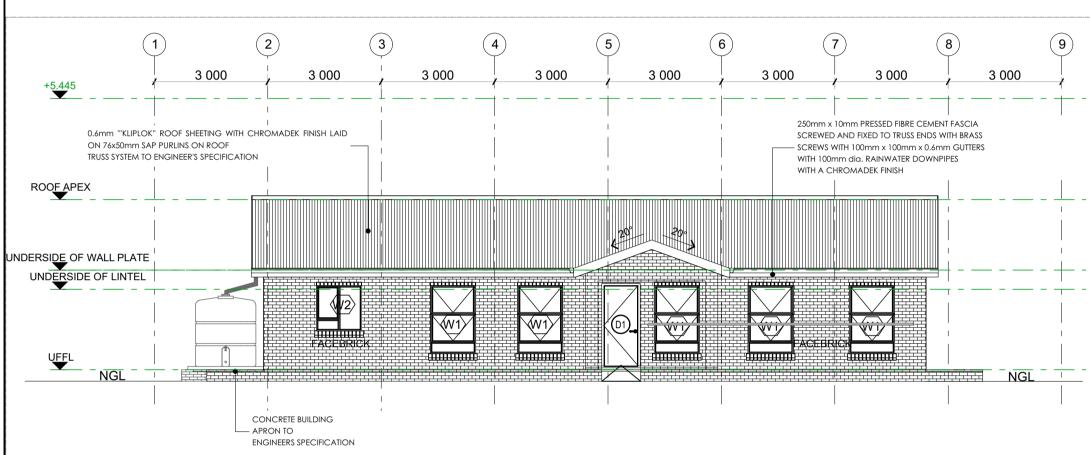
Galvanised Steel (GI) Gutter: 150mm Wide x 100mm Deep x 0.6mm Eaves Gutter of Commercial Grade Steel With Class Z275 Galvanising To Comply With SABS 934 or latest Revision Fixed To Painted Fibre Cement Fascia Board Together with standard accessories discharging into Rainwater Downpipes.

Downpipe: 110 x110 x 0.6mm Thick Commercial Grade Galvanised Steel Sheet With Class Z275 Galvanising To Comply With SABS 934 or Latest Revision to or built into walls or cast in concrete columns fixed to brickwork or steel including brackets and self-taping screws To Nanufacturer Installation Instructions.

Fascia board: 250 x 10 mm Fibre- Cement Fascia/Barge Board, Screw Fixed To Truss Ends & Counter Batten With Countersunk Brass Screws. Prepare & Apply One Universal Undercoat & Two Coats Super Acrylic P.V.A.



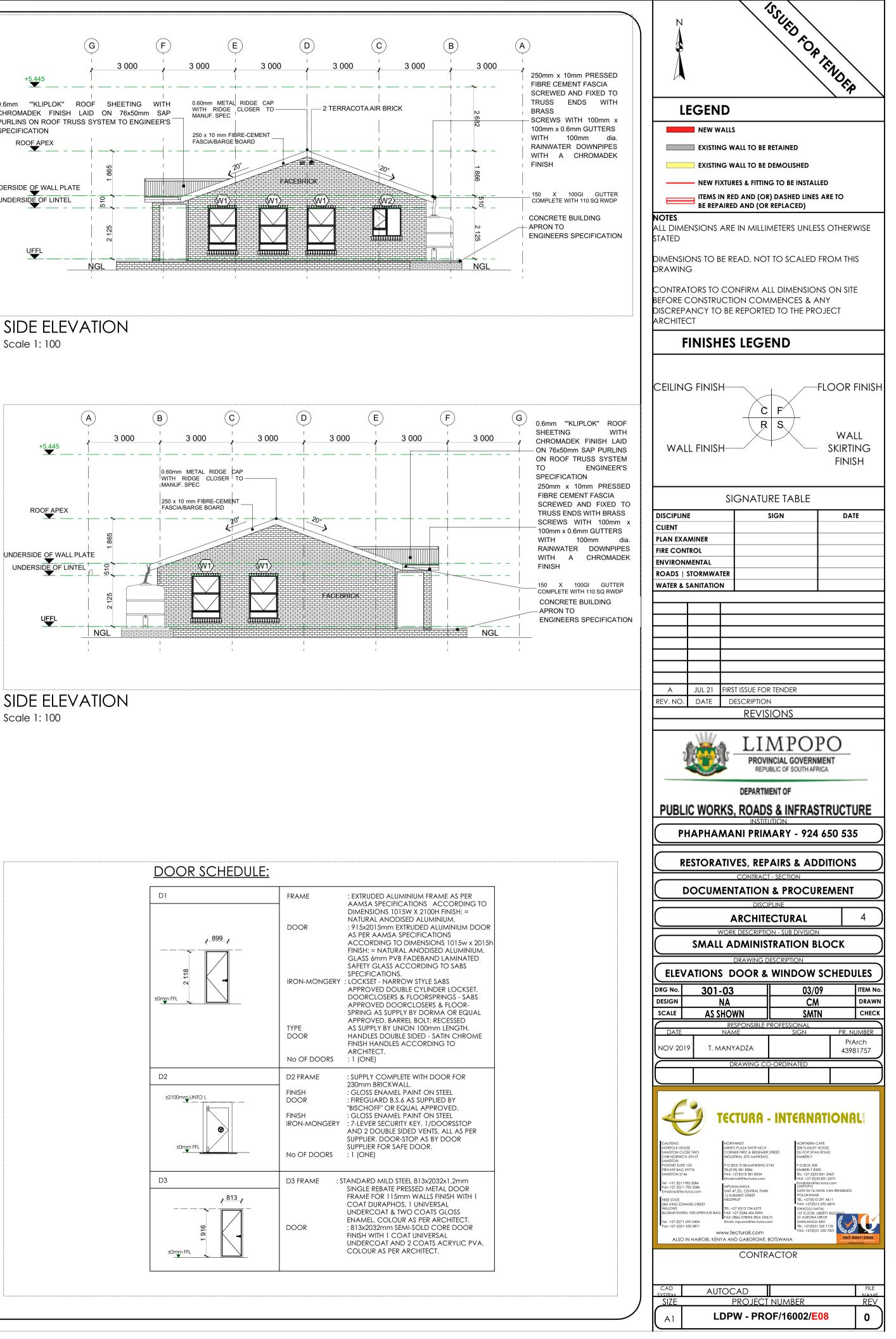
# **REAR ELEVATION** Scale 1: 100




FRONT ELEVATION Scale 1: 100

<u>VINDOW SCHEDULE:</u>	
W1 No OF V CAT. NO	(INDOWS : 13 . :STA HUN SWE
GLAZING GLAZING GLAZING FINISH COAT	PRC BAR S : 5m GLA FINIS : CL DUR TWC PAIN
W2 No OF V W2 - CA	INDOWS : 2 (T
GLAZING FINISH COAT	HUN SWE PRC BAR
₩3 - CA	HUN SWE PRC
	BAF : 5n GL/ FINI
FINISH COAT	: CI DUI TWO CC









## FLOORS:

F1: PORCELAIN TILES - MATT (Corrosive Resistant & Anti-Slippery) 420 x420 11.5mm kilimanjaro floor tiles or similar approved by architects, fixed with adhesive, painted with tinted waterproof jointing

compound. Grouting to be grey, tiles should have expansion joint and aluminium edging strip.

#### F2: PORCELAIN TILES -MATT

600 x 600 x10mm thick matt porcelain tile to comply with SABS 1449 laid on approved pattern by an approved specialist to comply with SABS 107 and approved adhesives and grout on screeds With Thickness/Specification in strict compliance to manufacturers instructions and SABS specification. Fittings to include, ribbed angle tiles where there is change of level & Movement Joints of 6mm Wide With Patent Aluminium Movement Joints Strips Consisting Of Synthetic Fibre Inserts Installed At Intervals As Per Manufacturer's Instruction. Colour and pattern to architects approval.

#### F3: CARPET TILES

500mm x 500mm , 100% PFX staple fibre carpet tiles To Comply With SABS 1419 (heavy commercial) consisting of fibres set out on vaterproof vinyl backing and to comply with EN 1307 Wear Class 4 (heavy duty), laid with approved adhesive on 30mm thick cement creeds in strict compliance with manufacturer's instructions. Carpet tiles to conform to BS 4790 on fire rating, and DIN 54324 on wira test and ISO body test at less than 2Kv at 25% RH on static electricity. Colour and pattern to architects approval.

#### 4: CEMENT SAND SCREED

30mm thick polished cement sand screed with 13mm Stone Nominal aggregate for Topping to comply with SABS 1083 or latest revision for concrete.

#### **F5: EXTERIOR MULTI COLOURED CONCRETE INTERLOCKING PAVERS**

65mm thick multi-coloured concrete pavers laid on sand bedding to civil/structural engineer's specification in approved pattern and compacted to approval and grouted in strict accordance to manufacturer's specifications. All to be manufactured and installed in strict compliance to SABS 1058 or Latest Revision.

### F6: GRANOLITHIC FINISH

22 mm thick untinted Granolithic finish composed of one part cement, one part fine sand, two parts coarse sand and one part granite that would pass through a 5mm mesh sieve; laid by specialist in panels not exceeding 10m2. divided with approved brass dividing strips. All to be manufactured and installed in strict compliance to the latest SABS approved standards. Colour, pattern and aggregate size to architects approval.

#### 7: INTERLOCKING PAVERS (RIGID PAVING/VEHICULAR WAYS)

220mm x 197mm x 80 mm thick concrete interlocking pavers, 25 mpa, manufactured to SABS spec 1058, laid on sand bedding to civil/structural engineer's specification to a 'herringbone' pattern to the Architect's approval.

#### F8: SEMI FLEXIBLE VINLY SHEETING (CORROSIVE RESISTANT/ANTI-SLIPPERY)

2.5mm Thick Heavy Traffic Use, Corrosive Resistant & Anti-Slippery Vinyl Sheeting Semi-Flexible To Comply With SABS 586, With Static Dissipative Properties Throughout Thickness, Engineered for ESD or SD (anti-static) Protection Vinyl Sheet, Laid on Self -Levelled Smooth Screed glued with conducive adhesive To SABS 070 or Latest Revision In Accordance To Manufacturer's Instructions And Installed By Approved Specialist. Joints Shall be Welded as Per Manufacturer's Specifications With No more than 2mm Gap. Clean & Polish Floor In Compliance With SABS 1042. Colour To Architect Approval On Sample Presentation. Contractor to provide Certificate of Static Current Conductivity. Contractor to provide Certificate of Static Current Conductivity, Corrosive resistant & Anti-Slippery.

#### F9: GRAVEL FINISH ON SAND LAYER

32mm Gravel On Compacted Sand Layer Base as Per PSE Details Installed in All Duct Chambers Accommodating Sanitary Services.

#### SKIRTING:

S1: HARDWOOD OR EQUAL AND APPROVED

"Ex 75mm x 20mm Moulded Hardwood Skirting" to comply with SANS 1099, fixed to walls in long lengths with splayed heading joints and nitred coners with screws and plugs at centres not exceeding 600mm , and fixed with a 19mm x 19mm quadrant beading. The skirting to be anished with 3No. coats of egg shell clear vanish to comply with SABS/SANS 381 type 1.

#### S2: CERAMIC TILE SKIRTING

600mm wide x 100mm high x 7mm thick matt porcelain tile to comply with SABS 1449 laid with approved adhesives and grout on 22mm nick screeds in strict compliance to manufacturers instructions and SABS specification, with cove base and straight tops. Complete with corner and top trims. Fittings to include, ribbed angle tiles where there is change of level. Colour and pattern to architects approval.

#### S3: CEMENT SAND SCREED

5 mm high x 20 mm thick hardened cement sand screed skirting coved at 50 mm dia. to form a continuous joint with the adjoining screed floor finish to PA's approval. All to be manufactured and installed in strict compliance With SABS 1083 or latest revision.

### WALL FINISHES:

R1: FACE BRICK FBX face brick in common running bond to comply with SABS 227 and forming part of the structural work.

R2: EMULSION (PVA) PAINT - FULL HEIGHT no, coats of PVA matt finish emulsion paint to SABS 1586 applied on plastered surface primed and with 1 no, coat undercoat to SABS 68

#### grade1, in accordance to manufacturer's instructions.

R3:ALKYD (ENAMEL) PAINT no. coats matt (egg shell) finish alkyd (enamel) paint to SABS 630, type 2 applied on plastered surfaces with 1 no coat alkali resistant laster primer to SABS 1416 and 1 no. coat undercoat to SABS 681 grade1, in accordance to manufacturer's instructions.

#### R4: GLAZED CERAMIC WALL TILES / ENAMEL PAINT COMBO

ombination of; 600mm wide x 300mm x 7mm thick high glazed ceramic tiles To Specification "R5", laid on 15 mm thick plaster prepared receive wall tiles fixed with approved adhesives and grout in compliance to manufacturer's specifications and government standard pecifications laid from finish floor level to window level AND ENAMEL paint to specification "R3" To Comply with SABS 630 or latest revision applied from 2100 mm above finished floor level to ceiling height all in strict compliance to manufacturer's instructions. All to be nanufactured and installed in strict compliance to the latest SABS Standards.

#### **R5:CERAMIC WALL TILES – FULL HEIGHT**

600mm x 300mm x 7mm thick high glazed ceramic tiles to Comply with SABS 22 or Latest revision, laid on 15 mm thick plaster prepared to receive wall tiles fixed with approved adhesives and grout in compliance to manufacturer's specifications and government standard specifications. Tiles to be laid to full ceiling height. All to be manufactured and installed in strict compliance SABS 22 Standard. All to be manufactured and installed in strict compliance SABS 22 Standard.

#### CEILING AND CORNICE:

C1: 9mm GYPSUM BOARDS FLUSH PLASTERED CEILINGS OR EQUAL AND APPROVED

GypCeil Classic" gypsum plasterboard ceilingor EQUAL & APPROVED consisting of 1 layer Gyproc RhinoBoard 9mm (locally manufactured, 50 9001 & 14001 certification, recycled paper content, Ecospecifier listing) fixed to timber brandering installed at maximum 300mm centers sing Gyproc RhinoBoard Sharp Point Grabber Screws 32mm at maximum 150mm centers. Apply . Gyproc RhinoTape to all joints and skim he ceiling using Gyproc RhinoLite.

#### C2: FIBRE CEMENT BOARDS (H-JOINTED)

6.4mm thick GypCeil Prestige S" fibre cement ceiling boards or EQUAL & APPROVED consisting of 1 layer Gyproc RhinoBoard 9 mm (locally nanufactured, ISO 9001 & 14001 certification, recycled paper content, Ecospecifier listing, non-combustible to SANS 10177-5) fixed to EX 38mm x 50mm timber brandering installed at maximum 400mm centres using Gyproc RhinoBoard Sharp Point Grabber Screws 32mm at naximum 150mm centres with all necessary accessories, finished with 3 No. coats of super PVA external quality paint colour to PA's approval. Gyproc RhinoTape to all joints and skim the ceiling using Gyproc RhinoLite.

#### C3: PATENT SUSPENDED ACOUSTIC TILES OR EQUAL AND APPROVED

200mm x 600mm X 15mm Gyproc Celotex Pin Perforated or Fine Fissured OR EQUAL & APPROVED laid into Donn ceiling grid and secured nto place using Donn Hold Down Clips @ 200mm c/c. Donn Wall Angle M6 fixed to the perimeter wall using fixings at 300mm centres. Donn T38 FR Main Tees (0.4mm thickness, Z150 galv. coating, locally manufactured, recycled content, ISO 9001 & 14001 certification) at 1200 entres & Donn T38V (1200 long) Cross Tees at 600 centres. Suspend main tees @ 1200mm c/c using Donn Hanger Strap 19mm suitably fixed o the building structural members. Donn Galvanized Hanger Strap 19mm at maximum 150mm on both sides of the fire notch. All fire otches to be in line. Suspend all full length 1200 Cross Tees at their mid-point using Donn Hanger Strap 19mm suitably fixed to the building structural members. All to comply with latest SANS 803 including all necessary accessories and installed in strict accordance to nanufacturer's specifications.

#### C4 EMULSION (PVA) PAINT OR EQUAL AND APPROVED

Emulsion (PVA) Paint on Skimmed Plastered Slab" 3No. coats of PVA emulsion ceiling paint to latest SANS 1586 approved on 6mm thick light veight hemi-hydrate gypsum plaster on concrete slab soffit.

#### **ROOF COVERING AND INSULATION:**

R1: EMBOSSED ROOFING SHEET (TWO SIDES)

Roofing Sheets: 0.58mm Thick concealed fixing roofing sheets manufactured from roll-formed from certified steel

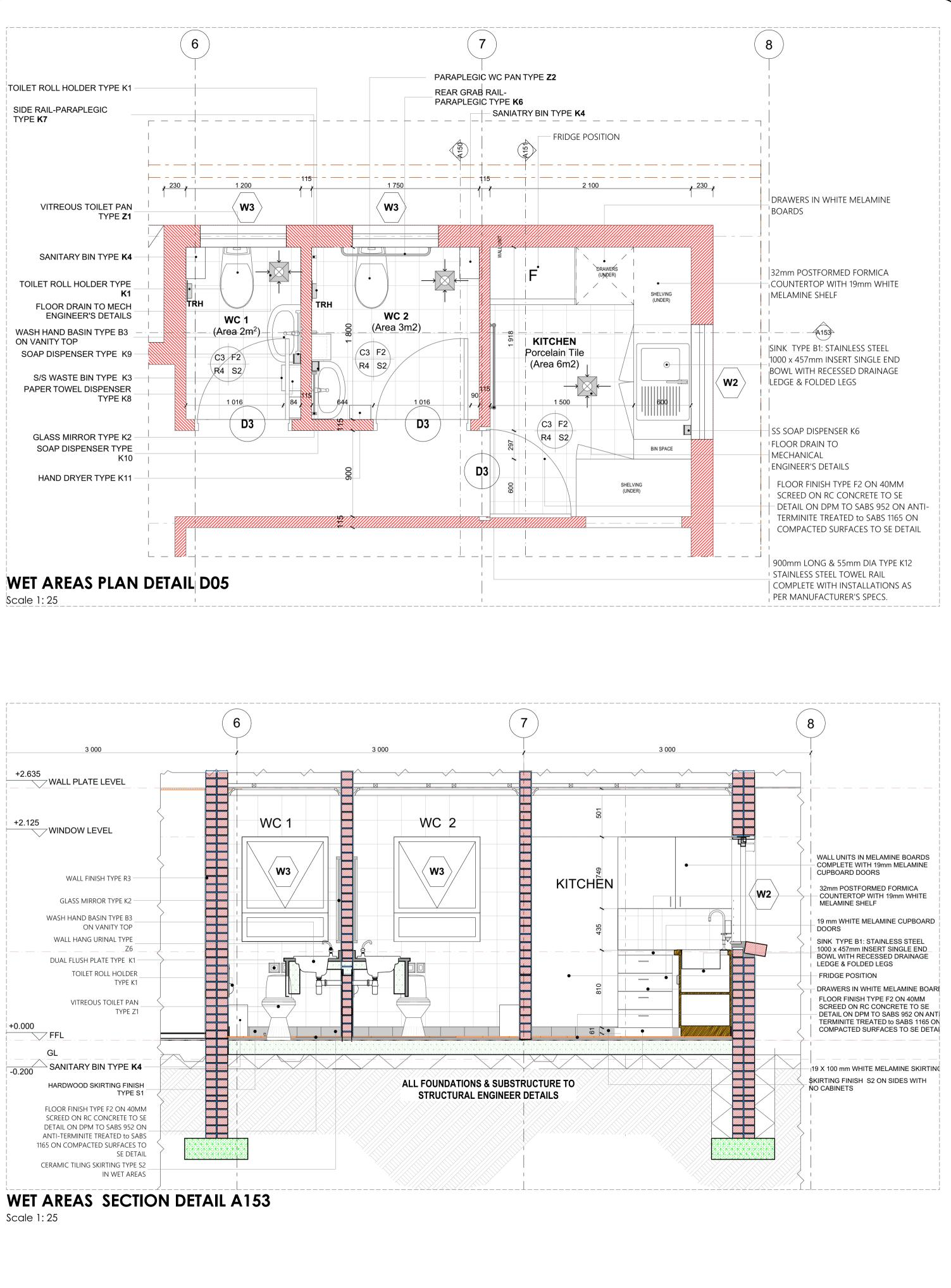
complying with ISQ 550 (3T). The profile shall have three trapezoidal ribs at 203mm centers giving a net cover of 406mm. The rib height shall be 41mm and provide capillary breaks. The male rib shall have spurs at 283mm centers to ensure a positive double interlocking action a side-laps. Each pan shall incorporate two stiffener ribs. Profiled roofsheets to be coated on both sides with "Global Coat" or "Chromadek Colour" and laid on structural timber/steel structure incorporating all necessary accessories such as flashings and eave closers in strict compliance to manufacturer's instructions.


Insulation: SHALL EITHER BE: 1: where there are acoustic ceilings susspeded board, a heavy duty "Aluminium sisalation foil" shall be installed AND 2: where the steel work is exposed, a 50mm "FactoryBoard" manufactured from noncombustible glass fibres and thermo-setting resin binder supplied size 2400mm x 1200mm and 80kg/mÑ and finished with white metalized foil.

Galvanised Steel (GI) Gutter: 150mm Wide x 100mm Deep x 0.6mm Eaves Gutter of Commercial Grade Steel With Class Z275 Galvanising To Comply With SABS 934 or latest Revision Fixed To Painted Fibre Cement Fascia Board Together with standard accessories discharging into Rainwater Downpipes.

Downpipe: 110 x110 x 0.6mm Thick Commercial Grade Galvanised Steel Sheet With Class Z275 Galvanising To Comply With SABS 934 or atest Revision to or built into walls or cast in concrete columns fixed to brickwork or steel including brackets and self-taping screws To Manufacturer Installation Instructions

Fascia board: 250 x 10 mm Fibre- Cement Fascia/Barge Board, Screw Fixed To Truss Ends & Counter Batten With Countersunk Brass Screws. Prepare & Apply One Universal Undercoat & Two Coats Super Acrylic P.V.A.





# blank flush plate **Z2: CERAMIC PARAPLEGIC WC Z3: CERAMIC PARAPLEGIC WC** (CC)- CONCEALED CISTERN suitable extension lever, blank flush plate & offset push button for paraplegic access Z4: CERAMIC STANDARD WC (BACK INLET) manufacturer's specifications and applicable SABS standards. Flush valve to be fitted with suitable extension lever. Z5: CERAMIC STANDARD WC (CC) pus china 900 outlet, back inlet pan to comply with SABS 497. Fitted complete with matching 7 litre pushbutton top dual flush cistern fitted with quality Z6: CERAMIC WALL HUNG URINAL Vitreous china size 415x315x275 mm wall hang bowl urinal to comply with \$AB\$ 497. Supplied with suitable 38mmCP domical grating, CP top inlet spreader and <u>SO1: SHOWER</u> fitting in corner position fitted with Shower set and complying with SABS 226 comprising of approved: · Glazed Shower Cubicle with access door as per standard supply from manufacturer and sized to fit space configuration ·Overhead shower arm with wall flange. Chrome Plated Shower Head with ball jointed connector tray to be recessed 50 mm into a 100mm high concrete plinth with exposed plinth face tiled. WASH-HAND BASIN B1: WHB & MIXER TAP basin waste, 365/40 CP Bottle Trap, mounting kit and angle valves. **B2: DISABLED BASIN** manufacturer's specifications. **B3: WHITE GLAZED PORCELAIN WHB (VANITY)** accordance to manufacture's specifications B4: SMALL BASIN & 2 TAPSTRAY & SHOWER SET (FOR WORKSHOPS) B5: H/DUTY BASIN & 1No. TAP (FOR LABS)

**SANITARY SCHEDULE** 

WC'S URINALS & SHOWER

Z1: CERAMIC STANDARD WC (CC)- CONCEALED CISTERN

Ceramic fire clay 560x405mm rectangular heavy duty basin in one taphole configuration to comply with SABS 497 and RHS hole plugged and fitted with;1No. pillar tap, Chrome Plated anti-theft plug with spindle plug, slotted basin waste, chrome plated Bottle Trap, mounting kit and angle valves with 400mm long flexible inlets supplied with all necessary pipe connections. Fitted to wall using 2No. Semi-concealed cast iron brackets in accordance to the manufacturer's **B6: MEDIC BASIN & FITTINGS (SICK BAY)** 

Vitreous china 510 x 420mm semi rounded lavatory basin to comply with SABS 497, in two tap hole configuration fitted with; 2 No. chrome plated Elbow action pillar-tap, with . turn ceramic disc head and blue & Red indicators water applications and flanged backnut, chrome plated waste, chrome plated 32mm standing overflow tube, chrome plated Bottle Trap supplied with all necessary pipe connections. Fixed with concealed wall bracket in accordance to the manufacturer's specifications. Combination of sanitaryware, accessories and general fittings comprising of: Mirror type K2.

 Paper towel dispenser K8 and bin type K3. Soap dispenser type K9. • Splashback comprising 2no. rows of wall tile finish type R5 as per finishes schedule

SINKS:

X1: STAINLESS STEEL SINK Stainless steel 1000 x 457mm inset single end bowl with recessed drainage ledge and folded edges. Bowl to be fitted to kitchen cupboard (cupboard elsewhere measured), Grade 304 (18/10) Stainless Steel sink to comply with SABS 906 fitted with: Approved Sink mixer- wall type, chrome plated swivel Outlet, adjustable and supplied with suitable assesories in accordance to manufacturer's specifications. Sink installation height = 900mm AFFL. X2: STAINLESS STEEL SINK Stainless steel 1500 x 457mm inset double end bowl with recessed drainage ledge and folded edges. Bowl to be fitted to kitchen cupboard (cupboard elsewhere measured), Grade 304 (18/10) Stainless Steel sink to comply with SABS 906 fitted with: Approved Sink mixer- wall tape, with chrome plated overarm

X3: CERAMIC SINK Ceramic firectay 435 x 335 x 180 mm rectangular laboratory sink without overflow, with a centre end waste outlet, fitted to the wall on two semi-concealed brackets supplied with all necessary accessories (all to be acid resistant)

X4: SINGLE WASH TROUGH (inset) & 2 no. TAPS 500mm x 500mm Inset washtrough, manufactured from grade 18/10 SS, stainless steel with radiused internal corners and provision for a 40mm dia. outlet. Fitted with Approved 2No. CP bibtaps - plain extended chrome plated, complete with sliding wall flanges, Un-slotted sink waste with back nut, plug with stirrup, chain tay CP 'P' trap with deep seal and cleaning eve. Rough brass Sink installation height = 900mm AFEL Cut out size 535 x 425mr X5: DOUBLE WASH TROUGH (inset) & 2 no. TAPS

00 x 553 x 260mm Double bowl wall hung washtub manufactured from grade 304 (18/10) SS, radiused internal corners and provision for a 40mm dia. outlet fitted with: Approved 2no wall type bibtaps, with Swivel Outlet, adjustable wall flanges and exposed adjustable connections. CP. Un-slotted sink waste with back nut and plug with stirrup. CP, Double drain black rubber deep seal 'P'-Trap. Sink mounted on 2no. 25mm square SS gallow brackets, front leg and adjustable foot piece at height of 915mm AFFL. SANITARY ACCESSORIES

K1: SS TOILET ROLL HOLDER- 2 ROLL finish, including screws and dowels and all other necessary accessories in accordance to manufacturer's specifications. K2: GLASS MIRROR headed mirror screws

<u>K3: SS WASTE BIN</u> 328W x 826H x 203D Waste bin manufactured From 18/10 Stainless steel, Surface Satin Finish, Material Thickness 1.5mm, including Screws, dowels and all necessary accessories in accordance to manufacturer's specifications K4: SANITARY BIN (PLASTIC) anitary Pedal Bin with capacity of 100 Liners per pack Complete with all necessary accessories and installed in accordance to

manufacturer's specifications. K5: SOAP HOLDER Single semi-recessed ceramic soap dish Complete with all necessary accessories and installed in accordance to manufacturer's specifications.

K6: WALL GRAB RAILS-PARAPLEGIC Stainless steel 914 x 90 x 32mm diameter wall (rear) grab rail, in satin polished finish complete with SS fixing screws and plastic wall plugs. Installed as per manufacturer's instructions. K7: GRAB RAILS (RIGHT/LEFT HAND)-PARAPLEGIC

Stainless steel 1016 x 90 x 32mm diameter right/left hand side toilet grab rail with 450mm high centre flange, in satin polished finish complete with SS fixing screws and plastic wall plugs. Installed as per manufacturer's instructions. K8: PAPER TOWEL DISPENSER 350mmWx365mmHx230mmD tear and dry paper hand towel dispenser in stainless steel. Complete with screws, locking key, and all necessary accessories and nstalled in accordance to manufacturer's specification

K9: SOAP DISPENSER/DISH- WALL MOUNTED 115W x 270H x 110D Stailess steel Hands Free soap dispenser. Complete with screws, locking key, and all necessary accessories and installed in accordance to manufacturer's specifications.

K10: ALUMINIUM COAT HOOKS (Multirack)

with Screws K11: HAND DRYER (Hands free) As per Electrical Engineers specification K12: TOWEL RAIL

architect's drawing

K13: SHOWER CURTAIN RAIL (straight) 20mm dia. standard chromium plated shower curtain rail 1300mm long with flanged ends and screws CP fixing height as per PA's drawing.

# GENERAL FIXTURES

G1: DOOR PROTECTOR 200mm wide uPVC Door Protector manufactured in high impact resistant rigid uPVC (Colour Grey) and cut to suit door width from 3m length, installed strictly in accordance to manufacturer's specifications. Installation height 900mm above FFL, or as specified. G2: PROJECTOR SCREEN Pull down PVC screen size 2440 x 1850mm (viewing area 2340 x 1750mm) with wall-mounted code SC0400 Keystone Brackets Adjustable Set of 2, size 300mm. To be supplied complete with all accessories, and fitted in strict accordance with manufactures instructions. G3: PINBOARD 1500W X 1000H Pinboard size 1000mm H x 1500mm W comprising of laminated soft board core pinning material beaded all round with anodised aluminium channel surround mitred at the corners. To be fitted complete with fixing brackets, screws and wall plugs at 900mm above floor level.

G4: PINBOARD 3000W X 1200H Pinboard size 1200mm H x 3000mm W comprising of laminated soft board core pinning material beaded all round with anodised aluminium channel surround mitred at the corners. To be fitted complete with fixing brackets, screws and wall plugs at 900mm above floor level G5: WINDOW NORMAL BLINDS(vertical fabric) 27 mm vertical deco blinds with anodised aluminium headrail fitted with colour coordinated insert. All runners o be wheeled and fitted with individual clutch mechanism. All runners to be connected by stainless steel links. Tilt mechanism to be operated by a nylon ball chain with a reduction gear inside a fully enclosed

cap. Blinds to be face fixed (fixed over the window opening) by means of concealed type fixing brackets. G6: FLOOR DRAIN Cast iron flat type full-flow outlets size 110 mm diameter with centre bolt, , including connections to downpipes. Co-extruded heavy-duty stainless steel movement joint strip, with polyurethane infill (colour grey). To be installed within the tile surface over the 20mm expansion joints, in accordance to the manufacturer's specifications.

G7: SS FLOOR EXPANSION JOINT COVER **G8: CHALKBOARDS- GREEN SURFACE COLOUR** 

ccordance with the manufacturer's instruction

Vitreous ching 90° outlet WC or equal and approved top inlet closed rim back-to-wall pan. Floor Mounted to comply with SABS 497 & Fitted with "Jazz Thermoset Plastic Seat". Fitted with Concealed Flushina Cistern for WC 6-7 litres adjustable with small discharae valve access pneumatic discharae valve Installed with dual flush ability & complete with all necessary fittings to manufacturer's specification and applicable SABS standards. Flush valve to be fitted with

/itreous china 900 outlet or equal and approved, top inlet closed rim back-to-wall pan to comply with SABS 497. Fitted with Cistern Installed complete with all necessary fittings to manufacturer's specification and applicable SABS standards. Flush valve to be fitted with suitable extension lever.

Vitreous china 900 outlet WC or equal and approved top inlet closed rim back-to-wall pan, Floor Mounted to comply with SABS 497 & Fitted with "Jazz Thermoset Plastic Seat". Fitted with Concealed Flushing Cistern for WC 6-7 litres adjustable with small discharge valve access pneumatic discharge valve Installed with dual flush ability & complete with all necessary fittings to manufacturer's specification and applicable SABS standards. Flush valve to be fitted with

Vitreous china 900 outlet, back inlet pan to comply with SABS 497. Fitted complete with Back inlet exposed flush-valve complete with all necessary fittings as per

approved heavy duty thermoset lid, seat and complete with all necessary fittings as per manufacturer's specifications and applicable SABS standards.

two hanger brackets and fitted with exposed flush-valve, and suitable bottle trap chrome finish as per manufacturer's specifications and applicable SABS

n thick Enamelled steel shower tray size 900x900x160 mm manufactured with anti slip pattern, with rounded internal corners, and 38 mm BSP grated waste

Chrome Plated Bath/shower diverter mixer-wall type with sliding wall flanges and concealed connections adjustable from 178 mm to 203 mm centres. Shower

al Sanitaryware' vitreous china size 560 x 415mm rounded 'Tuscany', OR EQUAL AND APPROVE basin to comply with SABS 497 with single taphole configuration supplied with integrated overflow and chainstay hole through the centre semi-punched supplied with a 'Tuscany' pedestal and fitted with 1No 'Cobra Watertech' 15mm chrome pushbutton demand pillar tap with flanged backnut (code KM2.102) metering tap, 309-32 CP anti-theft plug with spindle, 308

Vitreous china 510 x 420mm semi rounded lavatory basin to comply with SABS 497, in two tap hole configuration fitted with; 2 No. chrome plated Elbow action pillar-tap, with 1/4 turn ceramic disc head and blue & Red indicators water applications and flanaed backnut, chrome plated waste, chrome plated 32 mm standing overflow tube, chrome plated Bottle Trap supplied with all necessary pipe connections. Fixed with concealed wall bracket in accordance to the

ha vanity basin to comply with SABS 497 in one tap hole configuration supplied without overflow and fitted with: 1No, chrome plated tap with flanaed backnut (code KM2.102) metering tap, mounting kit and angle valves 400mm long flexible inlets and chrome plated bottle trap supplied with all necessary pipe connections. Basin mounted on cabinet or vanity slab with silicon sealant between contact areas in strict

us china size 455x290mm wash basin to comply with SABS 497 in 2-tap hole configuration supplied with integrated overflow and chainstay hole with; 2No. pillar taps, chrome plated anti-theft plug with spindle plug, slotted basin waste, chrome plated Bottle Trap, mounting kit and angle valves with 400mm long flexible inlets supplied with all necessary pipe connections. All brackets and fixing accessories in strict accordance to the manufacturer's specifications.

and grout in compliance to manufacturer's specifications and government standard specifications. Installation heights as indicated in the drawings.

swivel Outlet, adjustable wall flanges and supplied with suitable acesories in accordance to manufacturer's specifications. Sink installation height = 900mm AFFL.

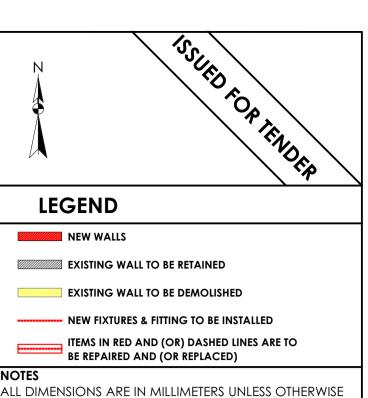
Standard stainless steel toilet roll holder (2 roll) 153mm width x 270mm high 275mm depth Toilet Roll Holder manufactured from 18/10 Stainless Steel, surface Satin

6mm thick clear float glass silver-backed mirror, size 450x900mm height with polished bevelled edges 4 times holed for and fixed, with chromium plated dome-

High Aluminium Multi-rack Hat and Coat Hook in multi-track two Hooks Configuration With Anodised Silver Finish Complete

55mm dia. Polished 900mm long towel rail complete with all necessary accessories in accordance to manufacturer's specifications. Installation height as per

1 1000 standard WRITEBOARD or EQUAL & APPROVED vitreous enamelled steel utility school chalkboards wall-mounted size 4800mm x 1140mm high manufactured in accordance with SABS Standard CKS 36/2004 Edition 4 and suitable for Class 1: Heavy Duty applications, as defined therein. Enamel steel Utility chalk board surfaces to be matt and finely structured, olive green in colour (Vitrex Colour Reference - Chalk Board Green LM1797/2), supplied complete with ntegral anodised aluminium chalk rail (ACR), fixing components and secured in position to brickwork. The Chalk boards are to be fixed in position strictly in

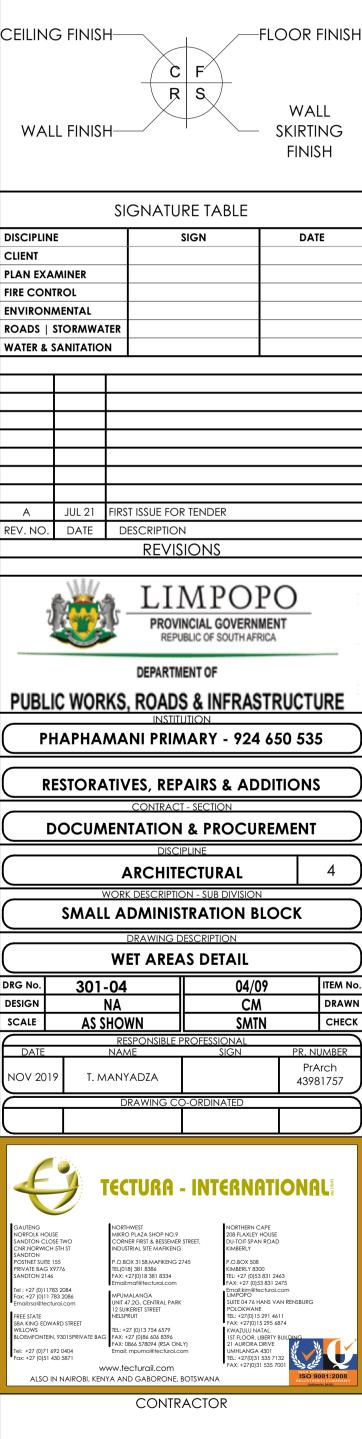


TATED DIMENSIONS TO BE READ, NOT TO SCALED FROM THIS

CONTRATORS TO CONFIRM ALL DIMENSIONS ON SITE BEFORE CONSTRUCTION COMMENCES & ANY DISCREPANCY TO BE REPORTED TO THE PROJECT ARCHITECT

FINISHES LEGEND

DRAWING



AUTOCAD PRO JECT NILIMBER LDPW - PROF/16002/E08

## FLOORS:

F1: PORCELAIN TILES - MATT (Corrosive Resistant & Anti-Slippery)

420 x420 11.5mm kilimanjaro floor tiles or similar approved by architects, fixed with adhesive, painted with tinted waterproof jointing compound. Grouting to be grey, tiles should have expansion joint and aluminium edging strip.

#### F2: PORCELAIN TILES -MATT

600 x 600 x10mm thick matt porcelain tile to comply with SABS 1449 laid on approved pattern by an approved specialist to comply with SABS 107 and approved adhesives and grout on screeds With Thickness/Specification in strict compliance to manufacturers instructions and SABS specification. Fittings to include, ribbed angle tiles where there is change of level & Movement Joints of 6mm Wide With Patent Aluminium Movement Joints Strips Consisting Of Synthetic Fibre Inserts Installed At Intervals As Per Manufacturer's Instruction. Colour and pattern to architects approval.

#### F3: CARPET TILES

500mm x 500mm , 100% PFX staple fibre carpet tiles To Comply With SABS 1419 (heavy commercial) consisting of fibres set out on waterproof vinyl backing and to comply with EN 1307 Wear Class 4 (heavy duty), laid with approved adhesive on 30mm thick cement screeds in strict compliance with manufacturer's instructions. Carpet tiles to conform to BS 4790 on fire rating, and DIN 54324 on wira test and ISO body test at less than 2Kv at 25% RH on static electricity. Colour and pattern to architects approval.

### 4: CEMENT SAND SCREED

30mm thick polished cement sand screed with 13mm Stone Nominal aggregate for Topping to comply with SABS 1083 or latest revision for concrete.

#### F5: EXTERIOR MULTI COLOURED CONCRETE INTERLOCKING PAVERS

65mm thick multi-coloured concrete pavers laid on sand bedding to civil/structural engineer's specification in approved pattern and compacted to approval and grouted in strict accordance to manufacturer's specifications. All to be manufactured and installed in strict compliance to SABS 1058 or Latest Revision.

### F6: GRANOLITHIC FINISH

22 mm thick untinted Granolithic finish composed of one part cement, one part fine sand, two parts coarse sand and one part granite tha would pass through a 5mm mesh sieve; laid by specialist in panels not exceeding 10m2. divided with approved brass dividing strips. All to be manufactured and installed in strict compliance to the latest SABS approved standards. Colour, pattern and aggregate size to architects approval.

#### 7: INTERLOCKING PAVERS (RIGID PAVING/VEHICULAR WAYS)

220mm x 197mm x 80 mm thick concrete interlocking pavers, 25 mpa, manufactured to SABS spec 1058, laid on sand bedding to civil/structural engineer's specification to a 'herringbone' pattern to the Architect's approval.

#### F8: SEMI FLEXIBLE VINLY SHEETING (CORROSIVE RESISTANT/ANTI-SLIPPERY)

2.5mm Thick Heavy Traffic Use, Corrosive Resistant & Anti-Slippery Vinyl Sheeting Semi-Flexible To Comply With SABS 586, With Static Dissipative Properties Throughout Thickness, Engineered for ESD or SD (anti-static) Protection Vinyl Sheet, Laid on Self -Levelled Smooth Screed glued with conducive adhesive To SABS 070 or Latest Revision In Accordance To Manufacturer's Instructions And Installed By Approved Specialist. Joints Shall be Welded as Per Manufacturer's Specifications With No more than 2mm Gap. Clean & Polish Floor In Compliance With SABS 1042. Colour To Architect Approval On Sample Presentation. Contractor to provide Certificate of Static Current Conductivity. Contractor to provide Certificate of Static Current Conductivity, Corrosive resistant & Anti-Slippery.

#### F9: GRAVEL FINISH ON SAND LAYER

32mm Gravel On Compacted Sand Layer Base as Per PSE Details Installed in All Duct Chambers Accommodating Sanitary Services.

#### SKIRTING:

1: HARDWOOD OR EQUAL AND APPROVED

"Ex 75mm x 20mm Moulded Hardwood Skirting" to comply with SANS 1099, fixed to walls in long lengths with splayed heading joints and nitred coners with screws and plugs at centres not exceeding 600mm, and fixed with a 19mm x 19mm quadrant beading. The skirting to be anished with 3No. coats of egg shell clear vanish to comply with SABS/SANS 381 type 1.

#### S2: CERAMIC TILE SKIRTING

S3: CEMENT SAND SCREED

600mm wide x 100mm high x 7mm thick matt porcelain tile to comply with SABS 1449 laid with approved adhesives and grout on 22mm nick screeds in strict compliance to manufacturers instructions and SABS specification, with cove base and straight tops. Complete with

corner and top trims. Fittings to include, ribbed angle tiles where there is change of level. Colour and pattern to architects approval.

'5 mm high x 20 mm thick hardened cement sand screed skirting coved at 50 mm dia. to form a continuous joint with the adjoining screec floor finish to PA's approval. All to be manufactured and installed in strict compliance With SABS 1083 or latest revision.

## WALL FINISHES:

R1: FACE BRICK FBX face brick in common running bond to comply with SABS 227 and forming part of the structural work.

R2: EMULSION (PVA) PAINT - FULL HEIGHT no. coats of PVA matt finish emulsion paint to SABS 1586 applied on plastered surface primed and with 1 no. coat undercoat to SABS 6

#### arade1, in accordance to manufacturer's instructions.

R3:ALKYD (ENAMEL) PAINT no. coats matt (egg shell) finish alkyd (enamel) paint to SABS 630, type 2 applied on plastered surfaces with 1 no coat alkali resistant laster primer to SABS 1416 and 1 no. coat undercoat to SABS 681 grade1, in accordance to manufacturer's instructions.

#### R4: GLAZED CERAMIC WALL TILES / ENAMEL PAINT COMBO

ombination of: 600mm wide x 300mm x 7mm thick high glazed ceramic tiles To Specification "R5", laid on 15 mm thick plaster prepared receive wall tiles fixed with approved adhesives and grout in compliance to manufacturer's specifications and government standard pecifications laid from finish floor level to window level AND ENAMEL paint to specification "R3" To Comply with SABS 630 or latest revision upplied from 2100 mm above finished floor level to ceiling height all in strict compliance to manufacturer's instructions. All to be nanufactured and installed in strict compliance to the latest SABS Standards.

#### **R5:CERAMIC WALL TILES – FULL HEIGHT**

600mm x 300mm x 7mm thick high glazed ceramic tiles to Comply with \$AB\$ 22 or Latest revision, laid on 15 mm thick plaster prepared to receive wall tiles fixed with approved adhesives and grout in compliance to manufacturer's specifications and government standard specifications. Tiles to be laid to full ceiling height. All to be manufactured and installed in strict compliance SABS 22 Standard. All to be manufactured and installed in strict compliance SABS 22 Standard.

#### CEILING AND CORNICE:

C1: 9mm GYPSUM BOARDS FLUSH PLASTERED CEILINGS OR EQUAL AND APPROVED

GypCeil Classic" gypsum plasterboard ceilingor EQUAL & APPROVED consisting of 1 layer Gyproc RhinoBoard 9mm (locally manufactured, 30 9001 & 14001 certification, recycled paper content, Ecospecifier listing) fixed to timber brandering installed at maximum 300mm centers sing Gyproc RhinoBoard Sharp Point Grabber Screws 32mm at maximum 150mm centers. Apply . Gyproc RhinoTape to all joints and skim he ceiling using Gyproc RhinoLite.

#### C2: FIBRE CEMENT BOARDS (H-JOINTED)

6.4mm thick GypCeil Prestige S" fibre cement ceiling boards or EQUAL & APPROVED consisting of 1 layer Gyproc RhinoBoard 9 mm (locally nanufactured, ISO 9001 & 14001 certification, recycled paper content, Ecospecifier listing, non-combustible to SANS 10177-5) fixed to EX 38mm x 50mm timber brandering installed at maximum 400mm centres using Gyproc RhinoBoard Sharp Point Grabber Screws 32mm at naximum 150mm centres with all necessary accessories, finished with 3 No. coats of super PVA external quality paint colour to PA's approval. Gyproc RhinoTape to all joints and skim the ceiling using Gyproc RhinoLite.

#### C3: PATENT SUSPENDED ACOUSTIC TILES OR EQUAL AND APPROVED

200mm x 600mm X 15mm Gyproc Celotex Pin Perforated or Fine Fissured OR EQUAL & APPROVED laid into Donn ceiling grid and secured nto place using Donn Hold Down Clips @ 200mm c/c. Donn Wall Angle M6 fixed to the perimeter wall using fixings at 300mm centres. Donn T38 FR Main Tees (0.4mm thickness, Z150 galv. coating, locally manufactured, recycled content, ISO 9001 & 14001 certification) at 1200 entres & Donn T38V (1200 long) Cross Tees at 600 centres. Suspend main tees @ 1200mm c/c using Donn Hanger Strap 19mm suitably fixed o the building structural members. Donn Galvanized Hanger Strap 19mm at maximum 150mm on both sides of the fire notch. All fire otches to be in line. Suspend all full length 1200 Cross Tees at their mid-point using Donn Hanger Strap 19mm suitably fixed to the building structural members. All to comply with latest SANS 803 including all necessary accessories and installed in strict accordance to manufacturer's specifications.

#### C4 EMULSION (PVA) PAINT OR EQUAL AND APPROVED

Emulsion (PVA) Paint on Skimmed Plastered Slab" 3No. coats of PVA emulsion ceiling paint to latest SANS 1586 approved on 6mm thick light veight hemi-hydrate gypsum plaster on concrete slab soffit.

#### **ROOF COVERING AND INSULATION:**

R1: EMBOSSED ROOFING SHEET (TWO SIDES)

Roofing Sheets: 0.58mm Thick concealed fixing roofing sheets manufactured from roll-formed from certified steel

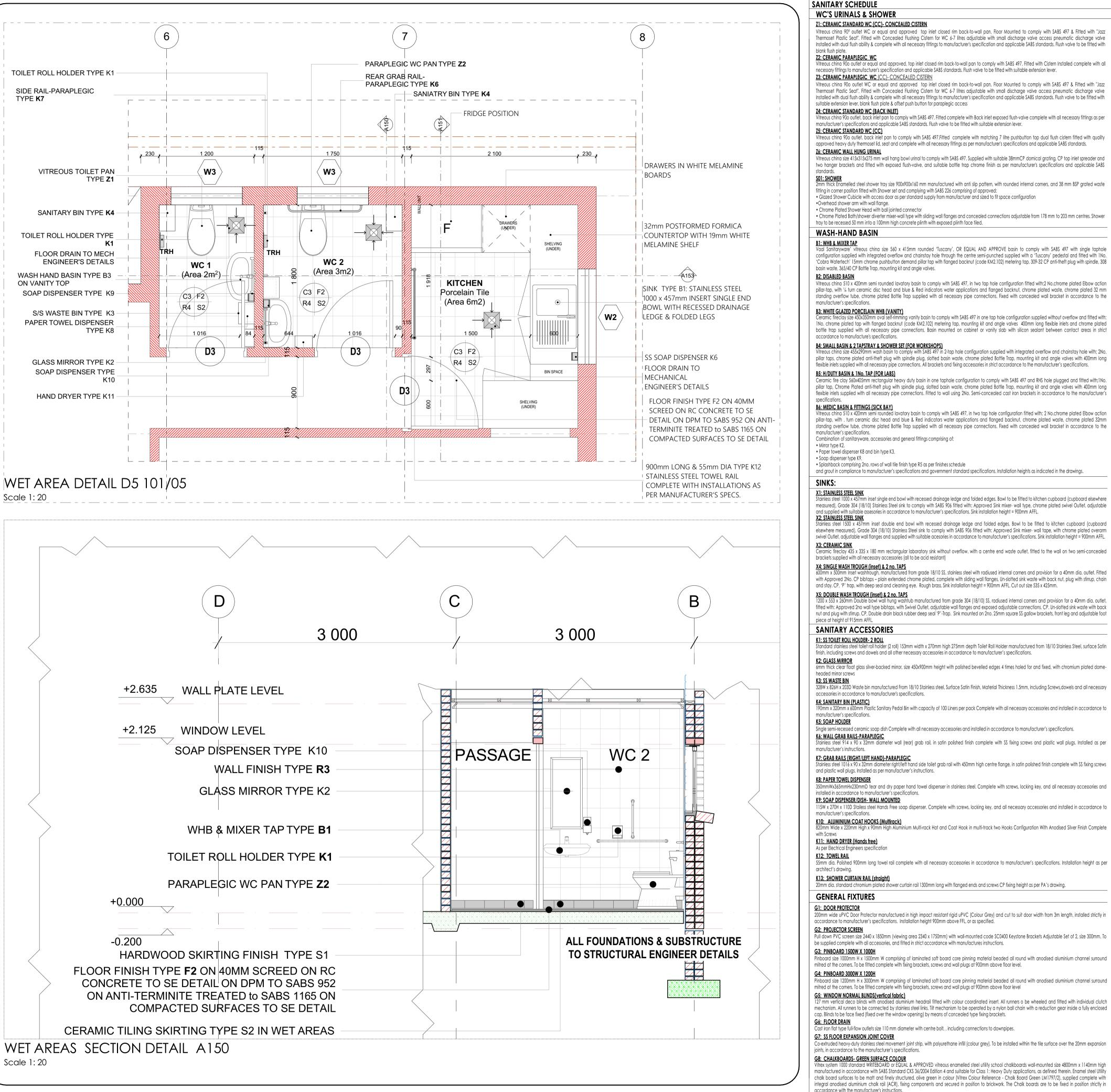
complying with ISQ 550 (3T). The profile shall have three trapezoidal ribs at 203mm centers giving a net cover of 406mm. The rib height shall be 41mm and provide capillary breaks. The male rib shall have spurs at 283mm centers to ensure a positive double interlocking action at side-laps. Each pan shall incorporate two stiffener ribs. Profiled roofsheets to be coated on both sides with "Global Coat" or "Chromadek Colour" and laid on structural timber/steel structure incorporating all necessary accessories such as flashings and eave closers in strict compliance to manufacturer's instructions.

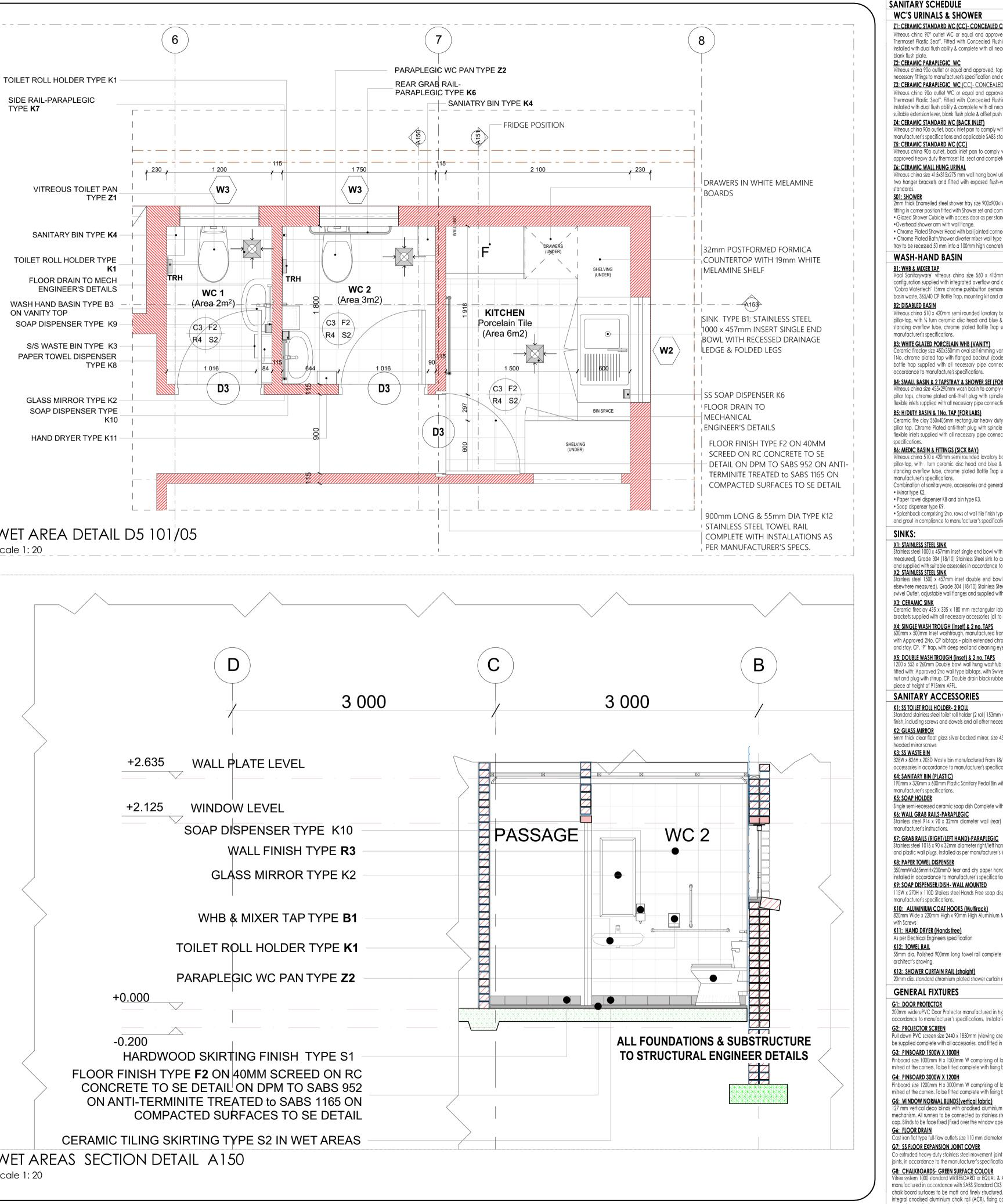
Insulation: SHALL EITHER BE: 1: where there are acoustic ceilings susspeded board, a heavy duty "Aluminium sisalation foil" shall be installed AND 2: where the steel work is exposed, a 50mm "FactoryBoard" manufactured from noncombustible glass fibres and thermo-setting resin binder supplied size 2400mm x 1200mm and 80kg/mÑ and finished with white metalized foil.

Galvanised Steel (GI) Gutter: 150mm Wide x 100mm Deep x 0.6mm Eaves Gutter of Commercial Grade Steel With Class Z275 Galvanising To Comply With SABS 934 or latest Revision Fixed To Painted Fibre Cement Fascia Board Together with standard accessories discharging into Rainwater Downpipes.

Downpipe: 110 x110 x 0.6mm Thick Commercial Grade Galvanised Steel Sheet With Class Z275 Galvanising To Comply With SABS 934 or atest Revision to or built into walls or cast in concrete columns fixed to brickwork or steel including brackets and self-taping screws To Manufacturer Installation Instructions

Fascia board: 250 x 10 mm Fibre- Cement Fascia/Barge Board, Screw Fixed To Truss Ends & Counter Batten With Countersunk Brass Screws. Prepare & Apply One Universal Undercoat & Two Coats Super Acrylic P.V.A.





Vitreous ching 90° outlet WC or equal and approved top inlet closed rim back-to-wall pan. Floor Mounted to comply with SABS 497 & Fitted with "Jazz Thermoset Plastic Seat". Fitted with Concealed Flushina Cistern for WC 6-7 litres adjustable with small discharae valve access pneumatic discharae valve Installed with dual flush ability & complete with all necessary fittings to manufacturer's specification and applicable SABS standards. Flush valve to be fitted with

reous china 900 outlet or equal and approved, top inlet closed rim back-to-wall pan to comply with SABS 497. Fitted with Cistern Installed complete with all necessary fittings to manufacturer's specification and applicable SABS standards. Flush valve to be fitted with suitable extension lever.

Vitreous china 90o outlet WC or equal and approved top inlet closed rim back-to-wall pan, Floor Mounted to comply with SABS 497 & Fitted with "Jazz Thermoset Plastic Seat". Fitted with Concealed Flushing Cistern for WC 6-7 litres adjustable with small discharge valve access pneumatic discharge valve Installed with dual flush ability & complete with all necessary fittings to manufacturer's specification and applicable SABS standards. Flush valve to be fitted with

Vitreous china 900 outlet, back inlet pan to comply with SABS 497. Fitted complete with Back inlet exposed flush-valve complete with all necessary fittings as per

approved heavy duty thermoset lid, seat and complete with all necessary fittings as per manufacturer's specifications and applicable SABS standards.

two hanger brackets and fitted with exposed flush-valve, and suitable bottle trap chrome finish as per manufacturer's specifications and applicable SABS

• Chrome Plated Bath/shower diverter mixer-wall type with sliding wall flanges and concealed connections adjustable from 178 mm to 203 mm centres. Shower

al Sanitaryware' vitreous china size 560 x 415mm rounded 'Tuscany', OR EQUAL AND APPROVE basin to comply with SABS 497 with single taphole configuration supplied with integrated overflow and chainstay hole through the centre semi-punched supplied with a 'Tuscany' pedestal and fitted with 1No 'Cobra Watertech' 15mm chrome pushbutton demand pillar tap with flanged backnut (code KM2.102) metering tap, 309-32 CP anti-theft plug with spindle, 308

Vitreous china 510 x 420mm semi rounded lavatory basin to comply with SABS 497, in two tap hole configuration fitted with; 2 No. chrome plated Elbow action pillar-tap, with 1/4 turn ceramic disc head and blue & Red indicators water applications and flanaed backnut, chrome plated waste, chrome plated 32 mm standing overflow tube, chrome plated Bottle Trap supplied with all necessary pipe connections. Fixed with concealed wall bracket in accordance to the

ing vanity basin to comply with SABS 497 in one tap hole configuration supplied without overflow and fitted with: 1No. chrome plated tap with flanged backnut (code KM2.102) metering tap, mounting kit and angle valves 400mm long flexible inlets and chrome plated bottle trap supplied with all necessary pipe connections. Basin mounted on cabinet or vanity slab with silicon sealant between contact areas in strict

is china size 455x290mm wash basin to comply with SABS 497 in 2-tap hole configuration supplied with integrated overflow and chainstay hole with; 2No pillar taps, chrome plated anti-theft plug with spindle plug, slotted basin waste, chrome plated Bottle Trap, mounting kit and angle valves with 400mm long flexible inlets supplied with all necessary pipe connections. All brackets and fixing accessories in strict accordance to the manufacturer's specifications.

Ceramic fire clay 560x405mm rectangular heavy duty basin in one taphole configuration to comply with SABS 497 and RHS hole plugged and fitted with; 1No. pillar tap, Chrome Plated anti-theft plug with spindle plug, slotted basin waste, chrome plated Bottle Trap, mounting kit and angle valves with 400mm long flexible inlets supplied with all necessary pipe connections. Fitted to wall using 2No. Semi-concealed cast iron brackets in accordance to the manufacturer's

Vitreous china 510 x 420mm semi rounded lavatory basin to comply with \$AB\$ 497, in two tap hole configuration fitted with; 2 No. chrome plated Elbow action pillar-tap, with . turn ceramic disc head and blue & Red indicators water applications and flanged backnut, chrome plated waste, chrome plated 32mm standing overflow tube, chrome plated Bottle Trap supplied with all necessary pipe connections. Fixed with concealed wall bracket in accordance to the

and grout in compliance to manufacturer's specifications and government standard specifications. Installation heights as indicated in the drawings.

Stainless steel 1000 x 457mm inset single end bowl with recessed drainage ledge and folded edges. Bowl to be fitted to kitchen cupboard (cupboard elsewhere measured), Grade 304 (18/10) Stainless Steel sink to comply with SABS 906 fitted with: Approved Sink mixer- wall type, chrome plated swivel Outlet, adjustable and supplied with suitable assessories in accordance to manufacturer's specifications. Sink installation height = 900mm AFFL.

Stainless steel 1500 x 457mm inset double end bowl with recessed drainage ledge and folded edges. Bowl to be fitted to kitchen cupboard (cupboard elsewhere measured), Grade 304 (18/10) Stainless Steel sink to comply with SABS 906 fitted with: Approved Sink mixer- wall tape, with chrome plated overarm swivel Outlet, adjustable wall flanges and supplied with suitable acesories in accordance to manufacturer's specifications. Sink installation height = 900mm AFFL.

Ceramic fireclay 435 x 335 x 180 mm rectangular laboratory sink without overflow. with a centre end waste outlet, fitted to the wall on two semi-concealed

500mm x 500mm Inset washtrough, manufactured from grade 18/10 SS, stainless steel with radiused internal corners and provision for a 40mm dia. outlet. Fitted with Approved 2No. CP bibtaps – plain extended chrome plated, complete with sliding wall flanges, Un-slotted sink waste with back nut, plug with stirrup, chain I stay, CP, 'P' frap, with deep seal and cleaning eye. Rough brass. Sink installation height = 900mm AFFL. Cut out size 535 x 425mr

3 x 260mm Double bowl wall hung washtub manufactured from grade 304 (18/10) SS, radiused internal corners and provision for a 40mm dia. outlet fitted with: Approved 2no wall type bibtaps, with Swivel Outlet, adjustable wall flanges and exposed adjustable connections. CP. Un-slotted sink waste with back nut and plug with stirrup. CP, Double drain black rubber deep seal 'P'-Trap. Sink mounted on 2no. 25mm square SS gallow brackets, front leg and adjustable foot

Standard stainless steel toilet roll holder (2 roll) 153mm width x 270mm high 275mm depth Toilet Roll Holder manufactured from 18/10 Stainless Steel, surface Satin

amm thick clear float glass silver-backed mirror, size 450x900mm height with polished bevelled edges 4 times holed for and fixed, with chromium plated dome-

328W x 826H x 203D Waste bin manufactured From 18/10 Stainless steel, Surface Satin Finish, Material Thickness 1.5mm, including Screws, dowels and all necessary

nitary Pedal Bin with capacity of 100 Liners per pack Complete with all necessary accessories and installed in accordance to

Single semi-recessed ceramic soap dish Complete with all necessary accessories and installed in accordance to manufacturer's specifications.

350mmWx365mmHx230mmD tear and dry paper hand towel dispenser in stainless steel. Complete with screws, locking key, and all necessary accessories and

High Aluminium Multi-rack Hat and Coat Hook in multi-track two Hooks Configuration With Anodised Silver Finish Complete

55mm dia. Polished 900mm long towel rail complete with all necessary accessories in accordance to manufacturer's specifications. Installation height as per

200mm wide uPVC Door Protector manufactured in high impact resistant rigid uPVC (Colour Grey) and cut to suit door width from 3m length, installed strictly in

Pull down PVC screen size 2440 x 1850mm (viewing area 2340 x 1750mm) with wall-mounted code SC0400 Keystone Brackets Adjustable Set of 2, size 300mm. To

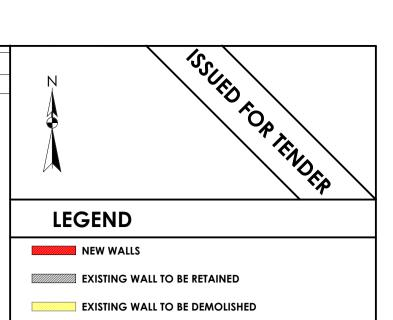
Pinboard size 1000mm H x 1500mm W comprising of laminated soft board core pinning material beaded all round with anodised aluminium channel surround

Pinboard size 1200mm H x 3000mm W comprising of laminated soft board core pinning material beaded all round with anodised aluminium channel surround

27 mm vertical deco blinds with anodised aluminium headrail fitted with colour coordinated insert. All runners o be wheeled and fitted with individual clutch mechanism. All runners to be connected by stainless steel links. Tilt mechanism to be operated by a nylon ball chain with a reduction gear inside a fully enclosed

Co-extruded heavy-duty stainless steel movement joint strip, with polyurethane infill (colour grey). To be installed within the tile surface over the 20mm expansion

1 1000 standard WRITEBOARD or EQUAL & APPROVED vitreous enamelled steel utility school chalkboards wall-mounted size 4800mm x 1140mm high manufactured in accordance with SABS Standard CKS 36/2004 Edition 4 and suitable for Class 1: Heavy Duty applications, as defined therein. Enamel steel Utility chalk board surfaces to be matt and finely structured, olive green in colour (Vitrex Colour Reference - Chalk Board Green LM1797/2), supplied complete with ntegral anodised aluminium chalk rail (ACR), fixing components and secured in position to brickwork. The Chalk boards are to be fixed in position strictly in



NEW FIXTURES & FITTING TO BE INSTALLED ITEMS IN RED AND (OR) DASHED LINES ARE TO BE REPAIRED AND (OR REPLACED)

ALL DIMENSIONS ARE IN MILLIMETERS UNLESS OTHERWISE TATED

DIMENSIONS TO BE READ, NOT TO SCALED FROM THIS DRAWING

CONTRATORS TO CONFIRM ALL DIMENSIONS ON SITE BEFORE CONSTRUCTION COMMENCES & ANY DISCREPANCY TO BE REPORTED TO THE PROJECT ARCHITECT

FINISHES LEGEND



	AUTOCAD	FILE
SIZE	PROJECT NUMBER	REV
Al	LDPW - PROF/16002/ <mark>E08</mark>	0

#### FLOORS:

F1: PORCELAIN TILES - MATT (Corrosive Resistant & Anti-Slippery)

420 x420 11.5mm kilimanjaro floor tiles or similar approved by architects, fixed with adhesive, painted with tinted waterproof jointing compound. Grouting to be grey, tiles should have expansion joint and aluminium edging strip.

#### F2: PORCELAIN TILES -MATT

600 x 600 x10mm thick matt porcelain tile to comply with SABS 1449 laid on approved pattern by an approved specialist to comply with SABS 107 and approved adhesives and grout on screeds With Thickness/Specification in strict compliance to manufacturers instructions and SABS specification. Fittings to include, ribbed angle tiles where there is change of level & Movement Joints of 6mm Wide With Patent Aluminium Movement Joints Strips Consisting Of Synthetic Fibre Inserts Installed At Intervals As Per Manufacturer's Instruction. Colour and pattern to architects approval.

#### F3: CARPET TILES

500mm x 500mm , 100% PFX staple fibre carpet files To Comply With SABS 1419 (heavy commercial) consisting of fibres set out on vaterproof vinyl backing and to comply with EN 1307 Wear Class 4 (heavy duty), laid with approved adhesive on 30mm thick cement creeds in strict compliance with manufacturer's instructions. Carpet tiles to conform to BS 4790 on fire rating, and DIN 54324 on wira test and ISO body test at less than 2Kv at 25% RH on static electricity. Colour and pattern to architects approval.

#### 4: CEMENT SAND SCREED

30mm thick polished cement sand screed with 13mm Stone Nominal aggregate for Topping to comply with SABS 1083 or latest revision for concrete.

#### **F5: EXTERIOR MULTI COLOURED CONCRETE INTERLOCKING PAVERS**

65mm thick multi-coloured concrete pavers laid on sand bedding to civil/structural engineer's specification in approved pattern and compacted to approval and grouted in strict accordance to manufacturer's specifications. All to be manufactured and installed in strict compliance to SABS 1058 or Latest Revision.

### F6: GRANOLITHIC FINISH

22 mm thick untinted Granolithic finish composed of one part cement, one part fine sand, two parts coarse sand and one part granite that would pass through a 5mm mesh sieve; laid by specialist in panels not exceeding 10m2. divided with approved brass dividing strips. All to be manufactured and installed in strict compliance to the latest SABS approved standards. Colour, pattern and aggregate size to architects approval.

#### 7: INTERLOCKING PAVERS (RIGID PAVING/VEHICULAR WAYS)

220mm x 197mm x 80 mm thick concrete interlocking pavers, 25 mpa, manufactured to SABS spec 1058, laid on sand bedding to civil/structural engineer's specification to a 'herringbone' pattern to the Architect's approval.

#### F8: SEMI FLEXIBLE VINLY SHEETING (CORROSIVE RESISTANT/ANTI-SLIPPERY)

2.5mm Thick Heavy Traffic Use, Corrosive Resistant & Anti-Slippery Vinyl Sheeting Semi-Flexible To Comply With SABS 586, With Static Dissipative Properties Throughout Thickness, Engineered for ESD or SD (anti-static) Protection Vinyl Sheet, Laid on Self -Levelled Smooth Screed glued with conducive adhesive To SABS 070 or Latest Revision In Accordance To Manufacturer's Instructions And Installed By Approved Specialist. Joints Shall be Welded as Per Manufacturer's Specifications With No more than 2mm Gap. Clean & Polish Floor In Compliance With SABS 1042. Colour To Architect Approval On Sample Presentation. Contractor to provide Certificate of Static Current Conductivity. Contractor to provide Certificate of Static Current Conductivity, Corrosive resistant & Anti-Slippery.

#### F9: GRAVEL FINISH ON SAND LAYER

32mm Gravel On Compacted Sand Layer Base as Per PSE Details Installed in All Duct Chambers Accommodating Sanitary Services.

#### SKIRTING:

S1: HARDWOOD OR EQUAL AND APPROVED

"Ex 75mm x 20mm Moulded Hardwood Skirting" to comply with SANS 1099, fixed to walls in long lengths with splayed heading joints and nitred coners with screws and plugs at centres not exceeding 600mm , and fixed with a 19mm x 19mm quadrant beading. The skirting to be anished with 3No. coats of egg shell clear vanish to comply with SABS/SANS 381 type 1.

#### S2: CERAMIC TILE SKIRTING

600mm wide x 100mm high x 7mm thick matt porcelain tile to comply with SABS 1449 laid with approved adhesives and grout on 22mm nick screeds in strict compliance to manufacturers instructions and SABS specification, with cove base and straight tops. Complete with corner and top trims. Fittings to include, ribbed angle tiles where there is change of level. Colour and pattern to architects approval.

#### S3: CEMENT SAND SCREED

5 mm high x 20 mm thick hardened cement sand screed skirting coved at 50 mm dia. to form a continuous joint with the adjoining screed floor finish to PA's approval. All to be manufactured and installed in strict compliance With SABS 1083 or latest revision.

### WALL FINISHES:

R1: FACE BRICK FBX face brick in common running bond to comply with SABS 227 and forming part of the structural work.

R2: EMULSION (PVA) PAINT - FULL HEIGHT no. coats of PVA matt finish emulsion paint to SABS 1586 applied on plastered surface primed and with 1 no. coat undercoat to SABS 68

#### grade1, in accordance to manufacturer's instructions.

R3:ALKYD (ENAMEL) PAINT no. coats matt (egg shell) finish alkyd (enamel) paint to SABS 630, type 2 applied on plastered surfaces with 1 no coat alkali resistant laster primer to SABS 1416 and 1 no. coat undercoat to SABS 681 grade1, in accordance to manufacturer's instructions.

#### R4: GLAZED CERAMIC WALL TILES / ENAMEL PAINT COMBO

ombination of; 600mm wide x 300mm x 7mm thick high glazed ceramic tiles To Specification "R5", laid on 15 mm thick plaster prepared receive wall tiles fixed with approved adhesives and grout in compliance to manufacturer's specifications and government standard pecifications laid from finish floor level to window level AND ENAMEL paint to specification "R3" To Comply with SABS 630 or latest revision upplied from 2100 mm above finished floor level to ceiling height all in strict compliance to manufacturer's instructions. All to be nanufactured and installed in strict compliance to the latest SABS Standards.

#### **R5:CERAMIC WALL TILES – FULL HEIGHT**

600mm x 300mm x 7mm thick high glazed ceramic tiles to Comply with SABS 22 or Latest revision, laid on 15 mm thick plaster prepared to receive wall tiles fixed with approved adhesives and grout in compliance to manufacturer's specifications and government standard specifications. Tiles to be laid to full ceiling height. All to be manufactured and installed in strict compliance SABS 22 Standard. All to be nanufactured and installed in strict compliance SABS 22 Standard.

#### **CEILING AND CORNICE:**

C1: 9mm GYPSUM BOARDS FLUSH PLASTERED CEILINGS OR EQUAL AND APPROVED

GypCeil Classic" gypsum plasterboard ceilingor EQUAL & APPROVED consisting of 1 layer Gyproc RhinoBoard 9mm (locally manufactured, 30 9001 & 14001 certification, recycled paper content, Ecospecifier listing) fixed to timber brandering installed at maximum 300mm centers sing Gyproc RhinoBoard Sharp Point Grabber Screws 32mm at maximum 150mm centers. Apply . Gyproc RhinoTape to all joints and skim he ceiling using Gyproc RhinoLite.

#### C2: FIBRE CEMENT BOARDS (H-JOINTED)

6.4mm thick GypCeil Prestige S" fibre cement ceiling boards or EQUAL & APPROVED consisting of 1 layer Gyproc RhinoBoard 9 mm (locally nanufactured, ISO 9001 & 14001 certification, recycled paper content, Ecospecifier listing, non-combustible to SANS 10177-5) fixed to EX 38mm x 50mm timber brandering installed at maximum 400mm centres using Gyproc RhinoBoard Sharp Point Grabber Screws 32mm at naximum 150mm centres with all necessary accessories, finished with 3 No. coats of super PVA external quality paint colour to PA's approval. Gyproc RhinoTape to all joints and skim the ceiling using Gyproc RhinoLite.

#### C3: PATENT SUSPENDED ACOUSTIC TILES OR EQUAL AND APPROVED

200mm x 600mm X 15mm Gyproc Celotex Pin Perforated or Fine Fissured OR EQUAL & APPROVED laid into Donn ceiling grid and secured nto place using Donn Hold Down Clips @ 200mm c/c. Donn Wall Angle M6 fixed to the perimeter wall using fixings at 300mm centres. Donn T38 FR Main Tees (0.4mm thickness, Z150 galv. coating, locally manufactured, recycled content, ISO 9001 & 14001 certification) at 1200 entres & Donn T38V (1200 long) Cross Tees at 600 centres. Suspend main tees @ 1200mm c/c using Donn Hanger Strap 19mm suitably fixed o the building structural members. Donn Galvanized Hanger Strap 19mm at maximum 150mm on both sides of the fire notch. All fire otches to be in line. Suspend all full length 1200 Cross Tees at their mid-point using Donn Hanger Strap 19mm suitably fixed to the building structural members. All to comply with latest SANS 803 including all necessary accessories and installed in strict accordance to nanufacturer's specifications.

#### C4 EMULSION (PVA) PAINT OR EQUAL AND APPROVED

Emulsion (PVA) Paint on Skimmed Plastered Slab" 3No. coats of PVA emulsion ceiling paint to latest SANS 1586 approved on 6mm thick light veight hemi-hydrate gypsum plaster on concrete slab soffit.

#### **ROOF COVERING AND INSULATION:**

R1: EMBOSSED ROOFING SHEET (TWO SIDES)

Roofing Sheets: 0.58mm Thick concealed fixing roofing sheets manufactured from roll-formed from certified steel complying with ISQ 550 (31). The profile shall have three trapezoidal ribs at 203mm centers giving a net cover of 406mm. The rib height shall

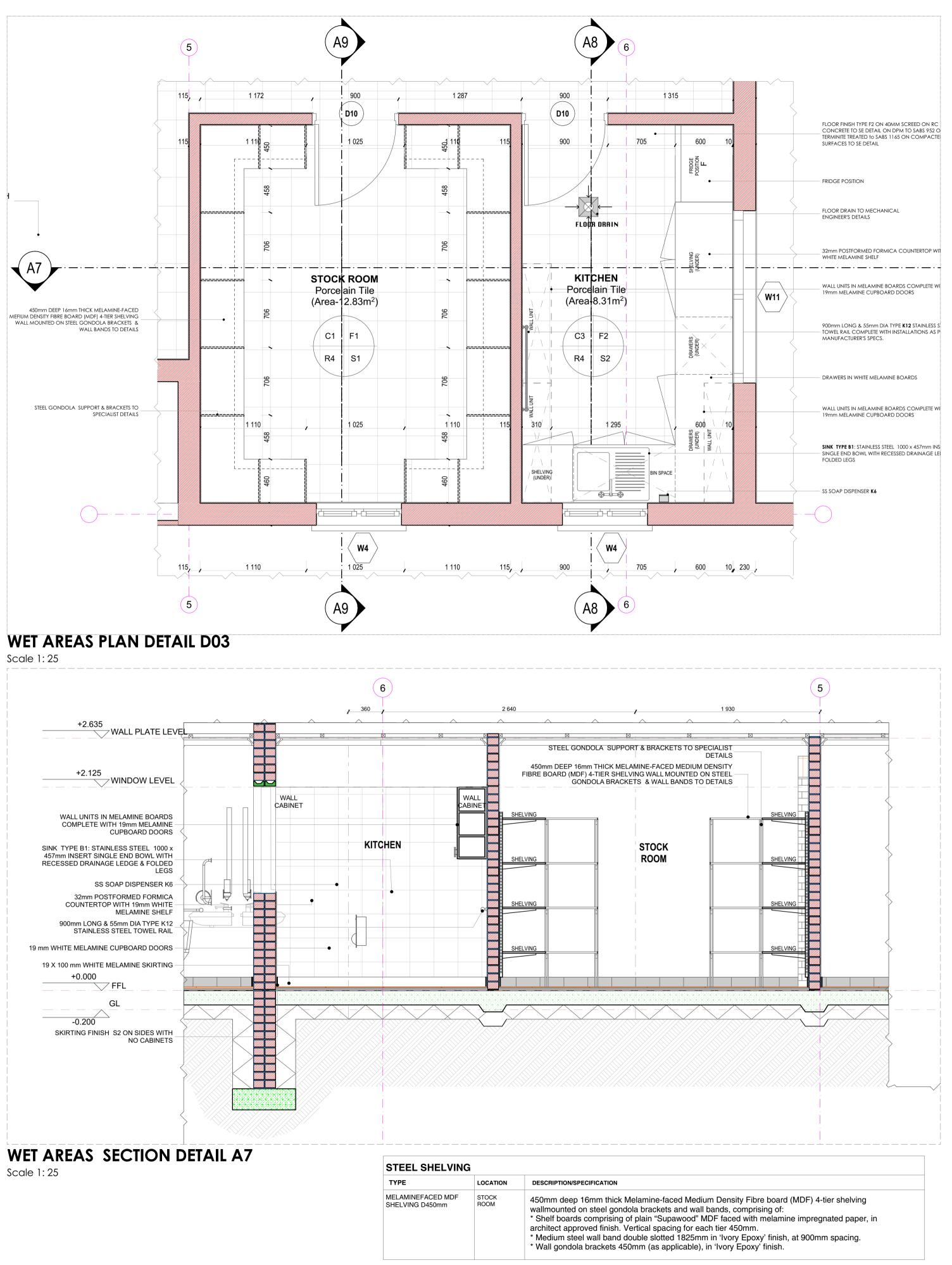
be 41mm and provide capillary breaks. The male rib shall have spurs at 283mm centers to ensure a positive double interlocking action at side-laps. Each pan shall incorporate two stiffener ribs. Profiled roofsheets to be coated on both sides with "Global Coat" or "Chromadek Colour" and laid on structural timber/steel structure incorporating all necessary accessories such as flashings and eave closers in strict compliance to manufacturer's instructions.

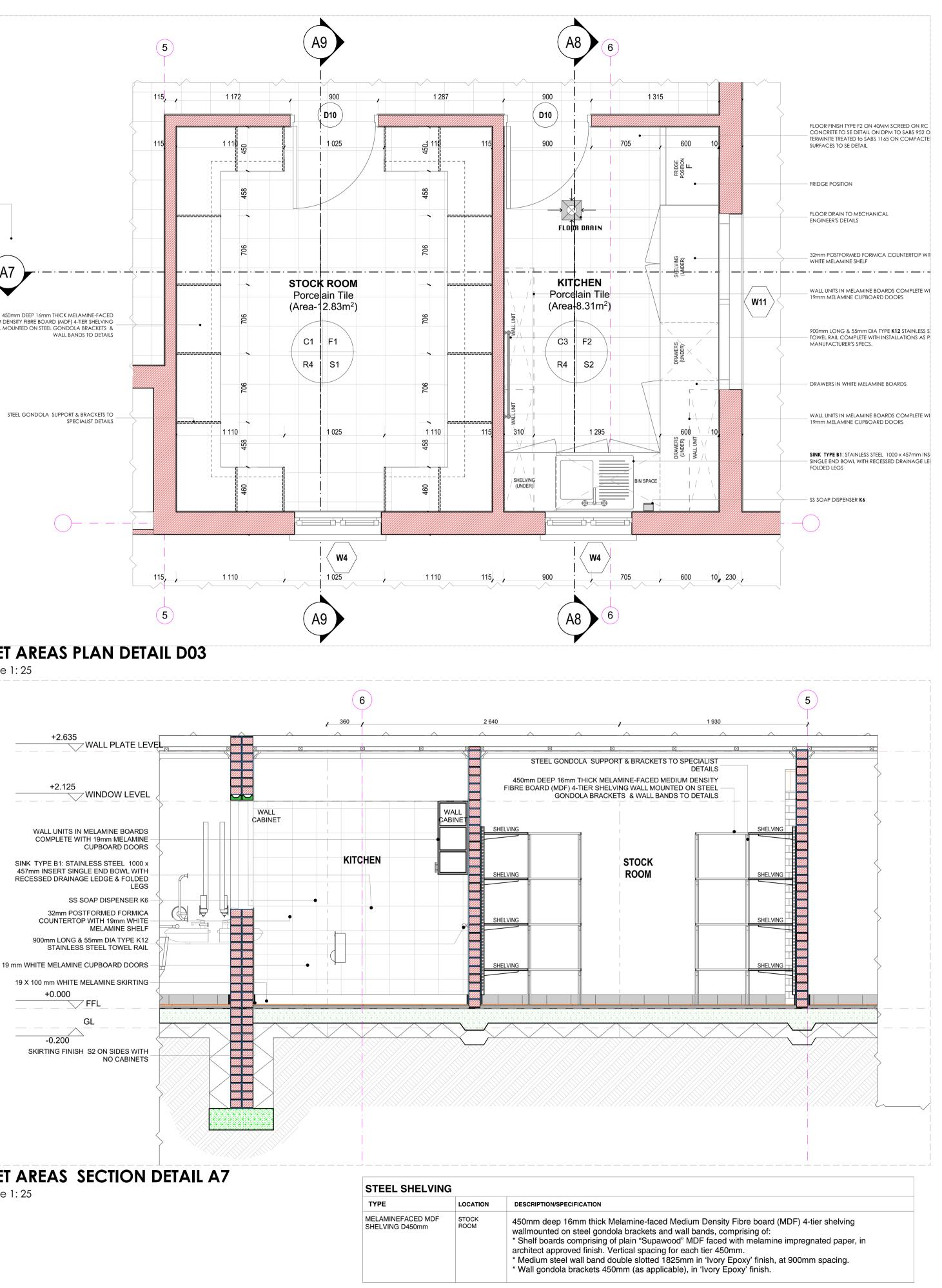
Insulation: SHALL EITHER BE: 1: where there are acoustic ceilings susspeded board, a heavy duty "Aluminium sisalation foil" shall be installed AND 2: where the steel work is exposed, a 50mm "FactoryBoard" manufactured from noncombustible glass fibres and thermo-setting resin binder supplied size 2400mm x 1200mm and 80kg/mÑ and finished with white metalized foil.

Galvanised Steel (GI) Gutter: 150mm Wide x 100mm Deep x 0.6mm Eaves Gutter of Commercial Grade Steel With Class Z275 Galvanising To Comply With SABS 934 or latest Revision Fixed To Painted Fibre Cement Fascia Board Together with standard accessories discharging into ainwater Downpipes.

Downpipe: 110 x110 x 0.6mm Thick Commercial Grade Galvanised Steel Sheet With Class Z275 Galvanising To Comply With SABS 934 or atest Revision to or built into walls or cast in concrete columns fixed to brickwork or steel including brackets and self-taping screws To Manufacturer Installation Instructions.

Fascia board: 250 x 10 mm Fibre- Cement Fascia/Barge Board, Screw Fixed To Truss Ends & Counter Batten With Countersunk Brass Screws. Prepare & Apply One Universal Undercoat & Two Coats Super Acrylic P.V.A.





# **SANITARY SCHEDULE** WC'S URINALS & SHOWER Z1: CERAMIC STANDARD WC (CC)- CONCEALED CISTERN blank flush plate Z2: CERAMIC PARAPLEGIC WC **Z3: CERAMIC PARAPLEGIC WC (**CC)- CONCEALED CISTERN suitable extension lever, blank flush plate & offset push button for paraplegic access Z4: CERAMIC STANDARD WC (BACK INLET) manufacturer's specifications and applicable SABS standards. Flush valve to be fitted with suitable extension lever. **Z5: CERAMIC STANDARD WC (CC)** ous china 900 outlet, back inlet pan to comply with SABS 497. Fitted complete with matching 7 litre pushbutton top dual flush cistern fitted with quality Z6: CERAMIC WALL HUNG URINAL Vitreous china size 415x315x275 mm wall hang bowl urinal to comply with \$AB\$ 497. Supplied with suitable 38mmCP domical grating, CP top inlet spreader and Sol: SHOWER 2mm thick Enamelled steel shower tray size 900x900x160 mm manufactured with anti slip pattern, with rounded internal corners, and 38 mm BSP grated waste fitting in corner position fitted with Shower set and complying with SABS 226 comprising of approved: · Glazed Shower Cubicle with access door as per standard supply from manufacturer and sized to fit space configuration Overhead shower arm with wall flange Chrome Plated Shower Head with ball jointed connector tray to be recessed 50 mm into a 100mm high concrete plinth with exposed plinth face tiled. WASH-HAND BASIN B1: WHB & MIXER TAP basin waste, 365/40 CP Bottle Trap, mounting kit and angle valves. **B2: DISABLED BASIN** manufacturer's specifications. **B3: WHITE GLAZED PORCELAIN WHB (VANITY)** accordance to manufacture's specifications B4: SMALL BASIN & 2 TAPSTRAY & SHOWER SET (FOR WORKSHOPS)

<u>B5: H/DUTY BASIN & 1No. TAP (FOR LABS)</u> Ceramic fire clay 560x405mm rectangular heavy duty basin in one taphole configuration to comply with SABS 497 and RHS hole plugged and fitted with;1No. pillar tap, Chrome Plated anti-theft plug with spindle plug, slotted basin waste, chrome plated Bottle Trap, mounting kit and angle valves with 400mm long flexible inlets supplied with all necessary pipe connections. Fitted to wall using 2No. Semi-concealed cast iron brackets in accordance to the manufacturer's **B6: MEDIC BASIN & FITTINGS (SICK BAY)** Vitreous china 510 x 420mm semi rounded lavatory basin to comply with SABS 497, in two tap hole configuration fitted with; 2 No. chrome plated Elbow action pillar-tap, with . turn ceramic disc head and blue & Red indicators water applications and flanged backnut, chrome plated waste, chrome plated 32mm standing overflow tube, chrome plated Bottle Trap supplied with all necessary pipe connections. Fixed with concealed wall bracket in accordance to the manufacturer's specifications. Combination of sanitaryware, accessories and general fittings comprising of: Mirror type K2. Paper towel dispenser K8 and bin type K3. Soap dispenser type K9. • Splashback comprising 2no. rows of wall tile finish type R5 as per finishes schedule and grout in compliance to manufacturer's specifications and government standard specifications. Installation heights as indicated in the drawings. SINKS: X1: STAINLESS STEEL SINK

and supplied with suitable assessories in accordance to manufacturer's specifications. Sink installation height = 900mm AFFL. X2: STAINLESS STEEL SINK X3: CERAMIC SINK prackets supplied with all necessary accessories (all to be acid resistant) X4: SINGLE WASH TROUGH (inset) & 2 no. TAPS

with Approved 2No. CP bibtaps - plain extended chrome plated, complete with sliding wall flanges, Un-slotted sink waste with back nut, plug with stirrup, chain l stav. CP. 'P' trap, with deep seal and cleaning eve. Rough brass. Sink installation height = 900mm AEEL. Cut out size 535 x 425m. X5: DOUBLE WASH TROUGH (inset) & 2 no. TAPS 200 x 553 x 260mm Double bowl wall hung washtub manufactured from grade 304 (18/10) SS, radiused internal corners and provision for a 40mm dia. outlet, fitted with: Approved 2no wall type bibtaps, with Swivel Outlet, adjustable wall flanges and exposed adjustable connections. CP. Un-slotted sink waste with back nut and plug with stirrup. CP, Double drain black rubber deep seal 'P'-Trap. Sink mounted on 2no. 25mm square SS gallow brackets, front leg and adjustable foot piece at height of 915mm AFFL. SANITARY ACCESSORIES

K1: SS TOILET ROLL HOLDER- 2 ROLL finish, including screws and dowels and all other necessary accessories in accordance to manufacturer's specifications. K2: GLASS MIRROR headed mirror screws K3: SS WASTE BIN

328W x 826H x 203D Waste bin manufactured From 18/10 Stainless steel, Surface Satin Finish, Material Thickness 1.5mm, including Screws, dowels and all necessary accessories in accordance to manufacturer's specifications K4: SANITARY BIN (PLASTIC) nitary Pedal Bin with capacity of 100 Liners per pack Complete with all necessary accessories and installed in accordance to manufacturer's specifications. K5: SOAP HOLDER

Single semi-recessed ceramic soap dish Complete with all necessary accessories and installed in accordance to manufacturer's specifications. K6: WALL GRAB RAILS-PARAPLEGIC Stainless steel 914 x 90 x 32mm diameter wall (rear) grab rail, in satin polished finish complete with SS fixing screws and plastic wall plugs. Installed as per manufacturer's instructions. K7: GRAB RAILS (RIGHT/LEFT HAND)-PARAPLEGIC Stainless steel 1016 x 90 x 32mm diameter right/left hand side toilet grab rail with 450mm high centre flange, in satin polished finish complete with SS fixing screws and plastic wall plugs. Installed as per manufacturer's instructions.

K8: PAPER TOWEL DISPENSER installed in accordance to manufacturer's specification

K9: SOAP DISPENSER/DISH- WALL MOUNTED 115W x 270H x 110D Stailess steel Hands Free soap dispenser. Complete with screws, locking key, and all necessary accessories and installed in accordance to manufacturer's specifications.

K10: ALUMINIUM COAT HOOKS (Multirack) with Screws

K11: HAND DRYER (Hands free) As per Electrical Engineers specification K12: TOWEL RAIL

architect's drawing

K13: SHOWER CURTAIN RAIL (straight) 20mm dia. standard chromium plated shower curtain rail 1300mm long with flanged ends and screws CP fixing height as per PA's drawing.

# GENERAL FIXTURES

G1: DOOR PROTECTOR 200mm wide uPVC Door Protector manufactured in high impact resistant rigid uPVC (Colour Grey) and cut to suit door width from 3m length, installed strictly in accordance to manufacturer's specifications. Installation height 900mm above FFL, or as specified. G2: PROJECTOR SCREEN Pull down PVC screen size 2440 x 1850mm (viewing area 2340 x 1750mm) with wall-mounted code SC0400 Keystone Brackets Adjustable Set of 2, size 300mm. To be supplied complete with all accessories, and fitted in strict accordance with manufactures instructions. G3: PINBOARD 1500W X 1000H Pinboard size 1000mm H x 1500mm W comprising of laminated soft board core pinning material beaded all round with anodised aluminium channel surround mitred at the corners. To be fitted complete with fixing brackets, screws and wall plugs at 900mm above floor level.

G4: PINBOARD 3000W X 1200H Vinboard size 1200mm H x 3000mm W comprising of laminated soft board core pinning material beaded all round with anodised aluminium channel surround mitred at the corners. To be fitted complete with fixing brackets, screws and wall plugs at 900mm above floor level G5: WINDOW NORMAL BLINDS(vertical fabric) 27 mm vertical deco blinds with anodised aluminium headrail fitted with colour coordinated insert. All runners o be wheeled and fitted with individual clutch mechanism. All runners to be connected by stainless steel links. Tilt mechanism to be operated by a nylon ball chain with a reduction gear inside a fully enclosed

cap. Blinds to be face fixed (fixed over the window opening) by means of concealed type fixing brackets. G6: FLOOR DRAIN Cast iron flat type full-flow outlets size 110 mm diameter with centre bolt, , including connections to downpipes. G7: SS FLOOR EXPANSION JOINT COVER Co-extruded heavy-duty stainless steel movement joint strip, with polyurethane infill (colour grey). To be installed within the tile surface over the 20mm expansion joints, in accordance to the manufacturer's specifications.

G8: CHALKBOARDS- GREEN SURFACE COLOUR

ccordance with the manufacturer's instruction

Vitreous china 90° outlet WC or eaual and approved top inlet closed rim back-to-wall pan, Floor Mounted to comply with SABS 497 & Fitted with "Jazz Thermoset Plastic Seat". Fitted with Concealed Flushina Cistern for WC 6-7 litres adjustable with small discharae valve access pneumatic discharae valve Installed with dual flush ability & complete with all necessary fittings to manufacturer's specification and applicable SABS standards. Flush valve to be fitted with

/itreous china 900 outlet or equal and approved, top inlet closed rim back-to-wall pan to comply with SABS 497. Fitted with Cistern Installed complete with all necessary fittings to manufacturer's specification and applicable SABS standards. Flush valve to be fitted with suitable extension lever.

Vitreous china 900 outlet WC or equal and approved top inlet closed rim back-to-wall pan, Floor Mounted to comply with SABS 497 & Fitted with "Jazz Thermoset Plastic Seat". Fitted with Concealed Flushing Cistern for WC 6-7 litres adjustable with small discharge valve access pneumatic discharge valve Installed with dual flush ability & complete with all necessary fittings to manufacturer's specification and applicable SABS standards. Flush valve to be fitted with

Vitreous china 900 outlet, back inlet pan to comply with SABS 497. Fitted complete with Back inlet exposed flush-valve complete with all necessary fittings as per

approved heavy duty thermoset lid, seat and complete with all necessary fittings as per manufacturer's specifications and applicable SABS standards.

two hanger brackets and fitted with exposed flush-valve, and suitable bottle trap chrome finish as per manufacturer's specifications and applicable SABS

Chrome Plated Bath/shower diverter mixer-wall type with sliding wall flanges and concealed connections adjustable from 178 mm to 203 mm centres. Shower

al Sanitaryware' vitreous china size 560 x 415mm rounded 'Tuscany', OR EQUAL AND APPROVE basin to comply with SABS 497 with single taphole configuration supplied with integrated overflow and chainstay hole through the centre semi-punched supplied with a 'Tuscany' pedestal and fitted with 1No 'Cobra Watertech' 15mm chrome pushbutton demand pillar tap with flanged backnut (code KM2.102) metering tap, 309-32 CP anti-theft plug with spindle, 308

Vitreous china 510 x 420mm semi rounded lavatory basin to comply with SABS 497, in two tap hole configuration fitted with; 2 No.chrome plated Elbow action pillar-tap, with ¼ turn ceramic disc head and blue & Red indicators water applications and flanged backnut, chrome plated waste, chrome plated 32 mm standing overflow tube, chrome plated Bottle Trap supplied with all necessary pipe connections. Fixed with concealed wall bracket in accordance to the

ning vanity basin to comply with SABS 497 in one tap hole configuration supplied without overflow and fitted with: 1No. chrome plated tap with flanged backnut (code KM2.102) metering tap, mounting kit and angle valves 400mm long flexible inlets and chrome plated bottle trap supplied with all necessary pipe connections. Basin mounted on cabinet or vanity slab with silicon sealant between contact greas in strict

ous china size 455x290mm wash basin to comply with SABS 497 in 2-tap hole configuration supplied with integrated overflow and chainstay hole with; 2No. pillar taps, chrome plated anti-theft plug with spindle plug, slotted basin waste, chrome plated Bottle Trap, mounting kit and angle valves with 400mm long flexible inlets supplied with all necessary pipe connections. All brackets and fixing accessories in strict accordance to the manufacturer's specifications.

Stainless steel 1000 x 457mm inset single end bowl with recessed drainage ledge and folded edges. Bowl to be fitted to kitchen cupboard (cupboard elsewhere measured), Grade 304 (18/10) Stainless Steel sink to comply with SABS 906 fitted with: Approved Sink mixer- wall type, chrome plated swivel Outlet, adjustable

Stainless steel 1500 x 457mm inset double end bowl with recessed drainage ledge and folded edges. Bowl to be fitted to kitchen cupboard (cupboard elsewhere measured), Grade 304 (18/10) Stainless Steel sink to comply with SABS 906 fitted with: Approved Sink mixer- wall tape, with chrome plated overarm swivel Outlet, adjustable wall flanges and supplied with suitable acesories in accordance to manufacturer's specifications. Sink installation height = 900mm AFFL.

Ceramic fireclay 435 x 335 x 180 mm rectangular laboratory sink without overflow, with a centre end waste outlet, fitted to the wall on two semi-concealed

500mm x 500mm Inset washtrough, manufactured from grade 18/10 SS, stainless steel with radiused internal corners and provision for a 40mm dia. outlet. Fitted

Standard stainless steel toilet roll holder (2 roll) 153mm width x 270mm hiah 275mm depth Toilet Roll Holder manufactured from 18/10 Stainless Steel, surface Satin

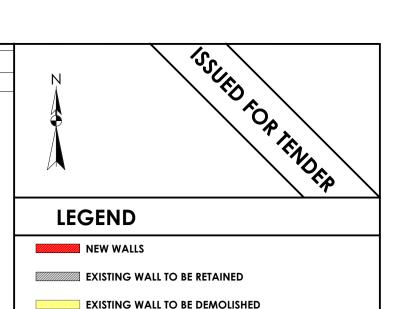
6mm thick clear float glass silver-backed mirror, size 450x900mm height with polished bevelled edges 4 times holed for and fixed, with chromium plated dome

350mmWx365mmHx230mmD tear and dry paper hand towel dispenser in stainless steel. Complete with screws, locking key, and all necessary accessories and

High Aluminium Multi-rack Hat and Coat Hook in multi-track two Hooks Configuration With Anodised Silver Finish Complete

55mm dia. Polished 900mm long towel rail complete with all necessary accessories in accordance to manufacturer's specifications. Installation height as per

1 1000 standard WRITEBOARD or EQUAL & APPROVED vitreous enamelled steel utility school chalkboards wall-mounted size 4800mm x 1140mm high manufactured in accordance with SABS Standard CKS 36/2004 Edition 4 and suitable for Class 1: Heavy Duty applications, as defined therein. Enamel steel Utility chalk board surfaces to be matt and finely structured, olive green in colour (Vitrex Colour Reference - Chalk Board Green LM1797/2), supplied complete with ntegral anodised aluminium chalk rail (ACR), fixing components and secured in position to brickwork. The Chalk boards are to be fixed in position strictly in



NEW FIXTURES & FITTING TO BE INSTALLED

ALL DIMENSIONS ARE IN MILLIMETERS UNLESS OTHERWISE

DIMENSIONS TO BE READ, NOT TO SCALED FROM THIS

CONTRATORS TO CONFIRM ALL DIMENSIONS ON SITE

SIGNATURE TABLE

JUL 21 FIRST ISSUE FOR TENDER

DESCRIPTION

LIMPOPC

PROVINCIAL GOVERNMENT

REPUBLIC OF SOUTH AFRICA

DEPARTMENT OF

PUBLIC WORKS, ROADS & INFRASTRUCTURE

**PHAPHAMANI PRIMARY - 924 650 535** 

**RESTORATIVES, REPAIRS & ADDITIONS** 

**DOCUMENTATION & PROCUREMENT** 

ARCHITECTURAL

SMALL ADMINISTRATION BLOCK

WET AREAS & JOINERY DETAIL D03-01

06/09

СМ

SMTN

ITEM No

DRAWN

CHECK

PrArch

43981757

WORK DESCRIPTION - SUB DIVI

SIGN

-FLOOR FINISH

WALL

SKIRTING

FINISH

DATE

BEFORE CONSTRUCTION COMMENCES & ANY

FINISHES LEGEND

DISCREPANCY TO BE REPORTED TO THE PROJECT

BE REPAIRED AND (OR REPLACED)

STATED

DRAWING

ARCHITECT

Ceiling finish-

WALL FINISH

DISCIPLINE

PLAN EXAMINER

ENVIRONMENTAL

ROADS | STORMWATER

WATER & SANITATION

FIRE CONTROL

CLIENT

REV. NO.

DATE

ITEMS IN RED AND (OR) DASHED LINES ARE TO

'ECTURA - INTERNATIONAI

381 8386 7(0)18 381 8334 7 (0) 13 754 6579 7 (0)86 606 8396 66 578094 (RSA C

www.tecturail.com

301-06

SCALE

NOV 20

N۵

AS SHOWN

T. MANYADZA

ALSO IN NAIROBI, KENYA AND GABORONE, BOTSWANA

CONTRACTOR

CAD SYSTEM SIZE	AUTOCAD PROJECT NUMBER	FILE NAME REV
Al	LDPW - PROF/16002/ <mark>E08</mark>	0

#### FLOORS:

F1: PORCELAIN TILES - MATT (Corrosive Resistant & Anti-Slippery)

420 x420 11.5mm kilimanjaro floor tiles or similar approved by architects, fixed with adhesive, painted with tinted waterproof jointing compound. Grouting to be grey, tiles should have expansion joint and aluminium edging strip.

#### F2: PORCELAIN TILES -MATT

600 x 600 x10mm thick matt porcelain tile to comply with SABS 1449 laid on approved pattern by an approved specialist to comply with SABS 107 and approved adhesives and grout on screeds With Thickness/Specification in strict compliance to manufacturers instructions and SABS specification. Fittings to include, ribbed angle tiles where there is change of level & Movement Joints of 6mm Wide With Patent Aluminium Movement Joints Strips Consisting Of Synthetic Fibre Inserts Installed At Intervals As Per Manufacturer's Instruction. Colour and pattern to architects approval.

#### F3: CARPET TILES

500mm x 500mm , 100% PFX staple fibre carpet tiles To Comply With SABS 1419 (heavy commercial) consisting of fibres set out on waterproof vinyl backing and to comply with EN 1307 Wear Class 4 (heavy duty), laid with approved adhesive on 30mm thick cement screeds in strict compliance with manufacturer's instructions. Carpet tiles to conform to BS 4790 on fire rating, and DIN 54324 on wira test and ISO body test at less than 2Kv at 25% RH on static electricity. Colour and pattern to architects approval.

4: CEMENT SAND SCREED

30mm thick polished cement sand screed with 13mm Stone Nominal aggregate for Topping to comply with SABS 1083 or latest revision for concrete.

#### F5: EXTERIOR MULTI COLOURED CONCRETE INTERLOCKING PAVERS

65mm thick multi-coloured concrete pavers laid on sand bedding to civil/structural engineer's specification in approved pattern and compacted to approval and grouted in strict accordance to manufacturer's specifications. All to be manufactured and installed in strict compliance to SABS 1058 or Latest Revision.

#### F6: GRANOLITHIC FINISH

22 mm thick untinted Granolithic finish composed of one part cement, one part fine sand, two parts coarse sand and one part granite that would pass through a 5mm mesh sieve; laid by specialist in panels not exceeding 10m2. divided with approved brass dividing strips. All to be manufactured and installed in strict compliance to the latest SABS approved standards. Colour, pattern and aggregate size to architects approval.

#### F7: INTERLOCKING PAVERS (RIGID PAVING/VEHICULAR WAYS)

220mm x 197mm x 80 mm thick concrete interlocking pavers, 25 mpa, manufactured to SABS spec 1058, laid on sand bedding to civil/structural engineer's specification to a 'herringbone' pattern to the Architect's approval.

#### F8: SEMI FLEXIBLE VINLY SHEETING (CORROSIVE RESISTANT/ANTI-SLIPPERY)

2.5mm Thick Heavy Traffic Use, Corrosive Resistant & Anti-Slippery Vinyl Sheeting Semi-Flexible To Comply With SABS 586, With Static Dissipative Properties Throughout Thickness, Engineered for ESD or SD (anti-static) Protection Vinyl Sheet, Laid on Self -Levelled Smooth Screed glued with conducive adhesive To SABS 070 or Latest Revision In Accordance To Manufacturer's Instructions And Installed By Approved Specialist. Joints Shall be Welded as Per Manufacturer's Specifications With No more than 2mm Gap. Clean & Polish Floor In Compliance With SABS 1042. Colour To Architect Approval On Sample Presentation. Contractor to provide Certificate of Static Current Conductivity. Contractor to provide Certificate of Static Current Conductivity, Corrosive resistant & Anti-Slippery.

#### F9: GRAVEL FINISH ON SAND LAYER

32mm Gravel On Compacted Sand Layer Base as Per PSE Details Installed in All Duct Chambers Accommodating Sanitary Services.

#### SKIRTING:

S1: HARDWOOD OR EQUAL AND APPROVED

"Ex 75mm x 20mm Moulded Hardwood Skirting" to comply with SANS 1099, fixed to walls in long lengths with splayed heading joints and nitred coners with screws and plugs at centres not exceeding 600mm, and fixed with a 19mm x 19mm quadrant beading. The skirting to be anished with 3No. coats of egg shell clear vanish to comply with SABS/SANS 381 type 1.

#### S2: CERAMIC TILE SKIRTING

600mm wide x 100mm high x 7mm thick matt porcelain tile to comply with SABS 1449 laid with approved adhesives and grout on 22mm nick screeds in strict compliance to manufacturers instructions and SABS specification, with cove base and straight tops. Complete with corner and top trims. Fittings to include, ribbed angle tiles where there is change of level. Colour and pattern to architects approval.

#### S3: CEMENT SAND SCREED

5 mm high x 20 mm thick hardened cement sand screed skirting coved at 50 mm dia. to form a continuous joint with the adjoining screed floor finish to PA's approval. All to be manufactured and installed in strict compliance With SABS 1083 or latest revision.

#### WALL FINISHES:

R1: FACE BRICK FBX face brick in common running bond to comply with SABS 227 and forming part of the structural work.

R2: EMULSION (PVA) PAINT - FULL HEIGHT no. coats of PVA matt finish emulsion paint to SABS 1586 applied on plastered surface primed and with 1 no. coat undercoat to SABS 681

#### grade1, in accordance to manufacturer's instructions.

R3:ALKYD (ENAMEL) PAINT no. coats matt (egg shell) finish alkyd (enamel) paint to SABS 630, type 2 applied on plastered surfaces with 1 no coat alkali resistant laster primer to SABS 1416 and 1 no. coat undercoat to SABS 681 grade1, in accordance to manufacturer's instructions.

#### R4: GLAZED CERAMIC WALL TILES / ENAMEL PAINT COMBO

ombination of; 600mm wide x 300mm x 7mm thick high glazed ceramic tiles To Specification "R5", laid on 15 mm thick plaster prepared receive wall tiles fixed with approved adhesives and grout in compliance to manufacturer's specifications and government standard pecifications laid from finish floor level to window level AND ENAMEL paint to specification "R3" To Comply with SABS 630 or latest revision upplied from 2100 mm above finished floor level to ceiling height all in strict compliance to manufacturer's instructions. All to be nanufactured and installed in strict compliance to the latest SABS Standards.

#### **R5:CERAMIC WALL TILES – FULL HEIGHT**

600mm x 300mm x 7mm thick high glazed ceramic tiles to Comply with SABS 22 or Latest revision, laid on 15 mm thick plaster prepared to receive wall tiles fixed with approved adhesives and grout in compliance to manufacturer's specifications and government standard specifications. Tiles to be laid to full ceiling height. All to be manufactured and installed in strict compliance SABS 22 Standard. All to be manufactured and installed in strict compliance SABS 22 Standard.

#### CEILING AND CORNICE:

C1: 9mm GYPSUM BOARDS FLUSH PLASTERED CEILINGS OR EQUAL AND APPROVED

GypCeil Classic" gypsum plasterboard ceilingor EQUAL & APPROVED consisting of 1 layer Gyproc RhinoBoard 9mm (locally manufactured, 30 9001 & 14001 certification, recycled paper content, Ecospecifier listing) fixed to timber brandering installed at maximum 300mm centers sing Gyproc RhinoBoard Sharp Point Grabber Screws 32mm at maximum 150mm centers. Apply . Gyproc RhinoTape to all joints and skim he ceiling using Gyproc RhinoLite.

#### C2: FIBRE CEMENT BOARDS (H-JOINTED)

6.4mm thick GypCeil Prestige S" fibre cement ceiling boards or EQUAL & APPROVED consisting of 1 layer Gyproc RhinoBoard 9 mm (locally nanufactured, ISO 9001 & 14001 certification, recycled paper content, Ecospecifier listing, non-combustible to SANS 10177-5) fixed to EX 38mm x 50mm timber brandering installed at maximum 400mm centres using Gyproc RhinoBoard Sharp Point Grabber Screws 32mm at naximum 150mm centres with all necessary accessories, finished with 3 No. coats of super PVA external quality paint colour to PA's approval. Gyproc RhinoTape to all joints and skim the ceiling using Gyproc RhinoLite.

#### C3: PATENT SUSPENDED ACOUSTIC TILES OR EQUAL AND APPROVED

200mm x 600mm X 15mm Gyproc Celotex Pin Perforated or Fine Fissured OR EQUAL & APPROVED laid into Donn ceiling grid and secured to place using Donn Hold Down Clips @ 200mm c/c. Donn Wall Angle M6 fixed to the perimeter wall using fixings at 300mm centres. Donn T38 FR Main Tees (0.4mm thickness, Z150 galv. coating, locally manufactured, recycled content, ISO 9001 & 14001 certification) at 1200 entres & Donn T38V (1200 long) Cross Tees at 600 centres. Suspend main tees @ 1200mm c/c using Donn Hanger Strap 19mm suitably fixed o the building structural members. Donn Galvanized Hanger Strap 19mm at maximum 150mm on both sides of the fire notch. All fire otches to be in line. Suspend all full length 1200 Cross Tees at their mid-point using Donn Hanger Strap 19mm suitably fixed to the building structural members. All to comply with latest SANS 803 including all necessary accessories and installed in strict accordance to manufacturer's specifications.

#### C4 EMULSION (PVA) PAINT OR EQUAL AND APPROVED

Emulsion (PVA) Paint on Skimmed Plastered Slab" 3No. coats of PVA emulsion ceiling paint to latest SANS 1586 approved on 6mm thick light veight hemi-hydrate gypsum plaster on concrete slab soffit.

#### **ROOF COVERING AND INSULATION:**

ER1: EMBOSSED ROOFING SHEET (TWO SIDES)

Roofing Sheets: 0.58mm Thick concealed fixing roofing sheets manufactured from roll-formed from certified steel

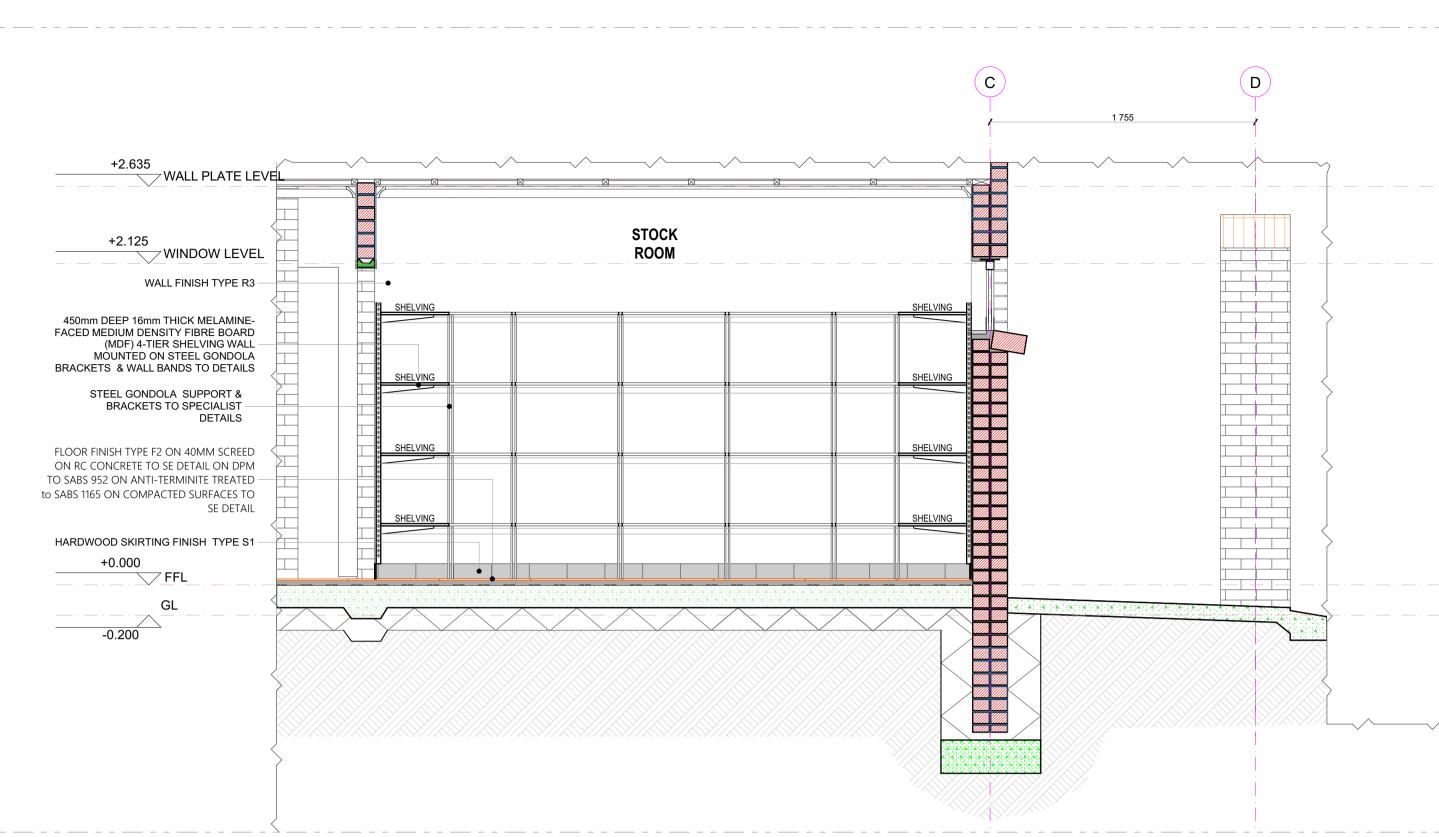
complying with ISQ 550 (3T). The profile shall have three trapezoidal ribs at 203mm centers giving a net cover of 406mm. The rib height shall be 41mm and provide capillary breaks. The male rib shall have spurs at 283mm centers to ensure a positive double interlocking action at side-laps. Each pan shall incorporate two stiffener ribs. Profiled roofsheets to be coated on both sides with "Global Coat" or "Chromadek Colour" and laid on structural timber/steel structure incorporating all necessary accessories such as flashings and eave closers in strict compliance to manufacturer's instructions.

Insulation: SHALL EITHER BE: 1: where there are acoustic ceilings susspeded board, a heavy duty "Aluminium sisalation foil" shall be installed AND 2: where the steel work is exposed, a 50mm "FactoryBoard" manufactured from noncombustible glass fibres and thermo-setting resin binder supplied size 2400mm x 1200mm and 80kg/mÑ and finished with white metalized foil.

Galvanised Steel (GI) Gutter: 150mm Wide x 100mm Deep x 0.6mm Eaves Gutter of Commercial Grade Steel With Class Z275 Galvanising To Comply With SABS 934 or latest Revision Fixed To Painted Fibre Cement Fascia Board Together with standard accessories discharging into Rainwater Downpipes.

Downpipe: 110 x110 x 0.6mm Thick Commercial Grade Galvanised Steel Sheet With Class Z275 Galvanising To Comply With SABS 934 or Latest Revision to or built into walls or cast in concrete columns fixed to brickwork or steel including brackets and self-taping screws To Nanufacturer Installation Instructions.

Fascia board: 250 x 10 mm Fibre- Cement Fascia/Barge Board, Screw Fixed To Truss Ends & Counter Batten With Countersunk Brass Screws. Prepare & Apply One Universal Undercoat & Two Coats Super Acrylic P.V.A.



# JOINERY SECTION DETAIL A9 Scale 1:25

STEEL SHELVING							
ТҮРЕ	LOCATION	DESCRIPTION/SPECIFICATION					
MELAMINEFACED MDF SHELVING D450mm	STOCK ROOM	<ul> <li>450mm deep 16mm thick Melamine-faced Medium Density Fibre board (MDF) 4-tier shelving wallmounted on steel gondola brackets and wall bands, comprising of:</li> <li>* Shelf boards comprising of plain "Supawood" MDF faced with melamine impregnated paper, in architect approved finish. Vertical spacing for each tier 450mm.</li> <li>* Medium steel wall band double slotted 1825mm in 'Ivory Epoxy' finish, at 900mm spacing.</li> <li>* Wall gondola brackets 450mm (as applicable), in 'Ivory Epoxy' finish.</li> </ul>					

# **SANITARY SCHEDULE**

WC'S URINALS & SHOWER Z1: CERAMIC STANDARD WC (CC)- CONCEALED CISTERN blank flush plate

#### **Z2: CERAMIC PARAPLEGIC WC**

**Z3: CERAMIC PARAPLEGIC WC (**CC)- CONCEALED CISTERN suitable extension lever, blank flush plate & offset push button for paraplegic access Z4: CERAMIC STANDARD WC (BACK INLET)

Vitreous china 900 outlet, back inlet pan to comply with SABS 497. Fitted complete with Back inlet exposed flush-valve complete with all necessary fittings as per manufacturer's specifications and applicable SABS standards. Flush valve to be fitted with suitable extension lever. **Z5: CERAMIC STANDARD WC (CC)** ous china 900 outlet, back inlet pan to comply with SABS 497. Fitted complete with matching 7 litre pushbutton top dual flush cistern fitted with quality

Z6: CERAMIC WALL HUNG URINAL Vitreous china size 415x315x275 mm wall hang bowl urinal to comply with SABS 497. Supplied with suitable 38mmCP domical grating, CP top inlet spreader and

fitting in corner position fitted with Shower set and complying with SABS 226 comprising of approved: · Glazed Shower Cubicle with access door as per standard supply from manufacturer and sized to fit space configuration •Overhead shower arm with wall flange. Chrome Plated Shower Head with ball jointed connector

tray to be recessed 50 mm into a 100mm high concrete plinth with exposed plinth face tiled. WASH-HAND BASIN

basin waste, 365/40 CP Bottle Trap, mounting kit and angle valves.

#### **<u>B2: DISABLED BASIN</u>**

manufacturer's specifications.

### **B3: WHITE GLAZED PORCELAIN WHB (VANITY)**

ing vanity basin to comply with SABS 497 in one tap hole configuration supplied without overflow and fitted with: 1No. chrome plated tap with flanged backnut (code KM2.102) metering tap, mounting kit and angle valves 400mm long flexible inlets and chrome plated bottle trap supplied with all necessary pipe connections. Basin mounted on cabinet or vanity slab with silicon sealant between contact areas in strict accordance to manufacture's specifications.

B4: SMALL BASIN & 2 TAPSTRAY & SHOWER SET (FOR WORKSHOPS) us china size 455x290mm wash basin to comply with SABS 497 in 2-tap hole configuration supplied with integrated overflow and chainstay hole with; 2No pillar taps, chrome plated anti-theft plug with spindle plug, slotted basin waste, chrome plated Bottle Trap, mounting kit and angle valves with 400mm long flexible inlets supplied with all necessary pipe connections. All brackets and fixing accessories in strict accordance to the manufacturer's specifications. B5: H/DUTY BASIN & 1No. TAP (FOR LABS)

Ceramic fire clay 560x405mm rectangular heavy duty basin in one taphole configuration to comply with SABS 497 and RHS hole plugged and fitted with; 1No. pillar tap, Chrome Plated anti-theft plug with spindle plug, slotted basin waste, chrome plated Bottle Trap, mounting kit and angle valves with 400mm long flexible inlets supplied with all necessary pipe connections. Fitted to wall using 2No. Semi-concealed cast iron brackets in accordance to the manufacturer's

### B6: MEDIC BASIN & FITTINGS (SICK BAY)

Vitreous china 510 x 420mm semi rounded lavatory basin to comply with SABS 497, in two tap hole configuration fitted with; 2 No. chrome plated Elbow action pillar-tap, with . turn ceramic disc head and blue & Red indicators water applications and flanged backnut, chrome plated waste, chrome plated 32mm standing overflow tube, chrome plated Bottle Trap supplied with all necessary pipe connections. Fixed with concealed wall bracket in accordance to the manufacturer's specifications. Combination of sanitaryware, accessories and general fittings comprising of: Mirror type K2.

#### Paper towel dispenser K8 and bin type K3. Soap dispenser type K9.

• Splashback comprising 2no. rows of wall tile finish type R5 as per finishes schedule

#### SINKS: X1: STAINLESS STEEL SINK

Stainless steel 1000 x 457mm inset single end bowl with recessed drainage ledge and folded edges. Bowl to be fitted to kitchen cupboard (cupboard elsewhere measured), Grade 304 (18/10) Stainless Steel sink to comply with SABS 906 fitted with: Approved Sink mixer- wall type, chrome plated swivel Outlet, adjustable and supplied with suitable assesories in accordance to manufacturer's specifications. Sink installation height = 900mm AFFL. X2: STAINLESS STEEL SINK

# X3: CERAMIC SINK

brackets supplied with all necessary accessories (all to be acid resistant) X4: SINGLE WASH TROUGH (inset) & 2 no. TAPS 500mm x 500mm Inset washtrough, manufactured from grade 18/10 SS, stainless steel with radiused internal corners and provision for a 40mm dia. outlet. Fitted with Approved 2No. CP bibtaps - plain extended chrome plated, complete with sliding wall flanges, Un-slotted sink waste with back nut, plug with stirrup, chain d stay. CP, 'P' trap, with deep seal and cleaning eye. Rough brass. Sink installation height = 900mm AFFL. Cut out size 535 x 425mm

X5: DOUBLE WASH TROUGH (inset) & 2 no. TAPS 200 x 553 x 260mm Double bowl wall hung washtub manufactured from grade 304 (18/10) SS, radiused internal corners and provision for a 40mm dia. outlet, fitted with: Approved 2no wall type bibtaps, with Swivel Outlet, adjustable wall flanges and exposed adjustable connections. CP. Un-slotted sink waste with back nut and plug with stirrup. CP, Double drain black rubber deep seal 'P'-Trap. Sink mounted on 2no. 25mm square SS gallow brackets, front leg and adjustable foot piece at height of 915mm AFFL.

## SANITARY ACCESSORIES

K1: SS TOILET ROLL HOLDER- 2 ROLL Standard stainless steel toilet roll holder (2 roll) 153mm width x 270mm high 275mm depth Toilet Roll Holder manufactured from 18/10 Stainless Steel, surface Satin finish, including screws and dowels and all other necessary accessories in accordance to manufacturer's specifications. K2: GLASS MIRROR

#### headed mirror screws <u>K3: SS WASTE BIN</u>

accessories in accordance to manufacturer's specifications K4: SANITARY BIN (PLASTIC) manufacturer's specifications.

#### K5: SOAP HOLDER Single semi-recessed ceramic soap dish Complete with all necessary accessories and installed in accordance to manufacturer's specifications.

K6: WALL GRAB RAILS-PARAPLEGIC manufacturer's instructions. K7: GRAB RAILS (RIGHT/LEFT HAND)-PARAPLEGIC

# K8: PAPER TOWEL DISPENSER

installed in accordance to manufacturer's specification K9: SOAP DISPENSER/DISH- WALL MOUNTED manufacturer's specifications.

# K10: ALUMINIUM COAT HOOKS (Multirack)

with Screws K11: HAND DRYER (Hands free) As per Electrical Engineers specification

#### K12: TOWEL RAIL architect's drawina.

K13: SHOWER CURTAIN RAIL (straight) 20mm dia. standard chromium plated shower curtain rail 1300mm long with flanged ends and screws CP fixing height as per PA's drawing.

## GENERAL FIXTURES

G1: DOOR PROTECTOR 200mm wide uPVC Door Protector manufactured in high impact resistant rigid uPVC (Colour Grey) and cut to suit door width from 3m length, installed strictly in accordance to manufacturer's specifications. Installation height 900mm above FFL, or as specified. G2: PROJECTOR SCREEN Pull down PVC screen size 2440 x 1850mm (viewing area 2340 x 1750mm) with wall-mounted code SC0400 Keystone Brackets Adjustable Set of 2, size 300mm. To be supplied complete with all accessories, and fitted in strict accordance with manufactures instructions. G3: PINBOARD 1500W X 1000H Pinboard size 1000mm H x 1500mm W comprising of laminated soft board core pinning material beaded all round with anodised aluminium channel surround mitred at the corners. To be fitted complete with fixing brackets, screws and wall plugs at 900mm above floor level.

#### G4: PINBOARD 3000W X 1200H mitred at the corners. To be fitted complete with fixing brackets, screws and wall plugs at 900mm above floor level <u>G5: WINDOW NORMAL BLINDS(vertical fabric)</u>

cap. Blinds to be face fixed (fixed over the window opening) by means of concealed type fixing brackets. G6: FLOOR DRAIN Cast iron flat type full-flow outlets size 110 mm diameter with centre bolt, , including connections to downpipes.

G7: SS FLOOR EXPANSION JOINT COVER joints, in accordance to the manufacturer's specifications.

G8: CHALKBOARDS- GREEN SURFACE COLOUR

ccordance with the manufacturer's instruction

Vitreous ching 90° outlet WC or equal and approved top inlet closed rim back-to-wall pap. Floor Mounted to comply with SABS 497 & Fitted with "lazz Thermoset Plastic Seat". Fitted with Concealed Flushing Cistern for WC 6-7 litres adjustable with small discharge valve access pneumatic discharge valve Installed with dual flush ability & complete with all necessary fittings to manufacturer's specification and applicable SABS standards. Flush valve to be fitted with

itreous china 900 outlet or equal and approved, top inlet closed rim back-to-wall pan to comply with SABS 497. Fitted with Cistern Installed complete with all necessary fittings to manufacturer's specification and applicable SABS standards. Flush valve to be fitted with suitable extension lever.

Vitreous china 900 outlet WC or equal and approved top inlet closed rim back-to-wall pan, Floor Mounted to comply with SABS 497 & Fitted with "Jazz Thermoset Plastic Seat". Fitted with Concealed Flushing Cistern for WC 6-7 litres adjustable with small discharge valve access pneumatic discharge valve Installed with dual flush ability & complete with all necessary fittings to manufacturer's specification and applicable SABS standards. Flush valve to be fitted with

approved heavy duty thermoset lid, seat and complete with all necessary fittings as per manufacturer's specifications and applicable SABS standards.

two hanger brackets and fitted with exposed flush-valve, and suitable bottle trap chrome finish as per manufacturer's specifications and applicable SABS

Sol: SHOWER 2mm thick Enamelled steel shower tray size 900x900x160 mm manufactured with anti slip pattern, with rounded internal corners, and 38 mm BSP grated waste

Chrome Plated Bath/shower diverter mixer-wall type with sliding wall flanges and concealed connections adjustable from 178 mm to 203 mm centres. Shower

B1: WHB & MIXER TAP Vaal Sanitaryware' vitreous china size 560 x 415mm rounded 'Tuscany', OR EQUAL AND APPROVE basin to comply with SABS 497 with single taphole configuration supplied with integrated overflow and chainstay hole through the centre semi-punched supplied with a 'Tuscany' pedestal and fitted with 1No 'Cobra Watertech' 15mm chrome pushbutton demand pillar tap with flanged backnut (code KM2.102) metering tap, 309-32 CP anti-theft plug with spindle, 308

Vitreous china 510 x 420mm semi rounded lavatory basin to comply with SABS 497, in two tap hole configuration fitted with; 2 No.chrome plated Elbow action pillar-tap, with 1/4 turn ceramic disc head and blue & Red indicators water applications and flanaed backnut, chrome plated waste, chrome plated 32 mm standing overflow tube, chrome plated Bottle Trap supplied with all necessary pipe connections. Fixed with concealed wall bracket in accordance to the

and grout in compliance to manufacturer's specifications and government standard specifications. Installation heights as indicated in the drawings.

Stainless steel 1500 x 457mm inset double end bowl with recessed drainage ledge and folded edges. Bowl to be fitted to kitchen cupboard (cupboard elsewhere measured), Grade 304 (18/10) Stainless Steel sink to comply with SABS 906 fitted with: Approved Sink mixer- wall tape, with chrome plated overarm swivel Outlet, adjustable wall flanges and supplied with suitable acesories in accordance to manufacturer's specifications. Sink installation height = 900mm AFFL.

Ceramic fireclay 435 x 335 x 180 mm rectangular laboratory sink without overflow, with a centre end waste outlet, fitted to the wall on two semi-concealed

6mm thick clear float glass silver-backed mirror, size 450x900mm height with polished bevelled edges 4 times holed for and fixed, with chromium plated dome-

328W x 826H x 203D Waste bin manufactured From 18/10 Stainless steel, Surface Satin Finish, Material Thickness 1.5mm, including Screws, dowels and all necessary

anitary Pedal Bin with capacity of 100 Liners per pack Complete with all necessary accessories and installed in accordance to

Stainless steel 914 x 90 x 32mm diameter wall (rear) grab rail, in satin polished finish complete with SS fixing screws and plastic wall plugs. Installed as per

Stainless steel 1016 x 90 x 32mm diameter right/left hand side toilet grab rail with 450mm high centre flange, in satin polished finish complete with SS fixing screws and plastic wall plugs. Installed as per manufacturer's instructions.

350mmWx365mmHx230mmD tear and dry paper hand towel dispenser in stainless steel. Complete with screws, locking key, and all necessary accessories and

115W x 270H x 110D Stailess steel Hands Free soap dispenser. Complete with screws, locking key, and all necessary accessories and installed in accordance to

n High Aluminium Multi-rack Hat and Coat Hook in multi-track two Hooks Configuration With Anodised Silver Finish Complete

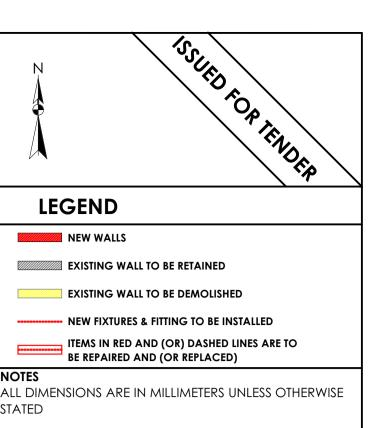
55mm dia. Polished 900mm long towel rail complete with all necessary accessories in accordance to manufacturer's specifications. Installation height as per

Pinboard size 1200mm H x 3000mm W comprising of laminated soft board core pinning material beaded all round with anodised aluminium channel surround

27 mm vertical deco blinds with anodised aluminium headrail fitted with colour coordinated insert. All runners o be wheeled and fitted with individual clutch mechanism. All runners to be connected by stainless steel links. Tilt mechanism to be operated by a nylon ball chain with a reduction gear inside a fully enclosed

Co-extruded heavy-duty stainless steel movement joint strip, with polyurethane infill (colour grey). To be installed within the tile surface over the 20mm expansion

m 1000 standard WRITEBOARD or EQUAL & APPROVED vitreous enamelled steel utility school chalkboards wall-mounted size 4800mm x 1140mm high manufactured in accordance with SABS Standard CKS 36/2004 Edition 4 and suitable for Class 1: Heavy Duty applications, as defined therein. Enamel steel Utility chalk board surfaces to be matt and finely structured, olive green in colour (Vitrex Colour Reference - Chalk Board Green LM1797/2), supplied complete with ntegral anodised aluminium chalk rail (ACR), fixing components and secured in position to brickwork. The Chalk boards are to be fixed in position strictly in



DIMENSIONS TO BE READ, NOT TO SCALED FROM THIS DRAWING

CONTRATORS TO CONFIRM ALL DIMENSIONS ON SITE BEFORE CONSTRUCTION COMMENCES & ANY DISCREPANCY TO BE REPORTED TO THE PROJECT ARCHITECT

FINISHES LEGEND



A1	LDPW - PROI		0
SIZE	PROJECT N	JUMBER	REV
CAD SYSTEM	AUTOCAD		FILE

### FLOORS:

F1: PORCELAIN TILES - MATT (Corrosive Resistant & Anti-Slippery)

420 x420 11.5mm kilimanjaro floor tiles or similar approved by architects, fixed with adhesive, painted with tinted waterproof jointing compound. Grouting to be grey, tiles should have expansion joint and aluminium edging strip.

#### F2: PORCELAIN TILES -MATT

600 x 600 x 10mm thick matt porcelain tile to comply with SABS 1449 laid on approved pattern by an approved specialist to comply with SABS 107 and approved adhesives and grout on screeds With Thickness/Specification in strict compliance to manufacturers instructions and SABS specification. Fittings to include, ribbed angle tiles where there is change of level & Movement Joints of 6mm Wide With Patent Aluminium Movement Joints Strips Consisting Of Synthetic Fibre Inserts Installed At Intervals As Per Manufacturer's Instruction. Colour and pattern to architects approval.

#### F3: CARPET TILES

500mm x 500mm , 100% PFX staple fibre carpet tiles To Comply With SABS 1419 (heavy commercial) consisting of fibres set out on waterproof vinyl backing and to comply with EN 1307 Wear Class 4 (heavy duty), laid with approved adhesive on 30mm thick cement screeds in strict compliance with manufacturer's instructions. Carpet tiles to conform to BS 4790 on fire rating, and DIN 54324 on wira test and ISO body test at less than 2Kv at 25% RH on static electricity. Colour and pattern to architects approval.

F4: CEMENT SAND SCREED 30mm thick polished cement sand screed with 13mm Stone Nominal aggregate for Topping to comply with SABS 1083 or latest revision for concrete.

#### F5: EXTERIOR MULTI COLOURED CONCRETE INTERLOCKING PAVERS

65mm thick multi-coloured concrete pavers laid on sand bedding to civil/structural engineer's specification in approved pattern and compacted to approval and grouted in strict accordance to manufacturer's specifications. All to be manufactured and installed in strict compliance to SABS 1058 or Latest Revision.

## F6: GRANOLITHIC FINISH

22 mm thick untinted Granolithic finish composed of one part cement, one part fine sand, two parts coarse sand and one part granite that would pass through a 5mm mesh sieve; laid by specialist in panels not exceeding 10m2. divided with approved brass dividing strips. All to be manufactured and installed in strict compliance to the latest SABS approved standards. Colour, pattern and aggregate size to architects approval.

#### F7: INTERLOCKING PAVERS (RIGID PAVING/VEHICULAR WAYS)

220mm x 197mm x 80 mm thick concrete interlocking pavers, 25 mpa, manufactured to SABS spec 1058, laid on sand bedding to civil/structural engineer's specification to a 'herringbone' pattern to the Architect's approval.

#### F8: SEMI FLEXIBLE VINLY SHEETING (CORROSIVE RESISTANT/ANTI-SLIPPERY)

2.5mm Thick Heavy Traffic Use, Corrosive Resistant & Anti-Slippery Vinyl Sheeting Semi-Flexible To Comply With SABS 586, With Static Dissipative Properties Throughout Thickness, Engineered for ESD or SD (anti-static) Protection Vinyl Sheet, Laid on Self -Levelled Smooth Screed glued with conducive adhesive To SABS 070 or Latest Revision In Accordance To Manufacturer's Instructions And Installed By Approved Specialist. Joints Shall be Welded as Per Manufacturer's Specifications With No more than 2mm Gap. Clean & Polish Floor In Compliance With SABS 1042. Colour To Architect Approval On Sample Presentation. Contractor to provide Certificate of Static Current Conductivity. Contractor to provide Certificate of Static Current Conductivity, Corrosive resistant & Anti-Slippery.

#### F9: GRAVEL FINISH ON SAND LAYER

32mm Gravel On Compacted Sand Layer Base as Per PSE Details Installed in All Duct Chambers Accommodating Sanitary Services.

#### SKIRTING:

S1: HARDWOOD OR EQUAL AND APPROVED

"Ex 75mm x 20mm Moulded Hardwood Skirting" to comply with SANS 1099, fixed to walls in long lengths with splayed heading joints and mitred coners with screws and plugs at centres not exceeding 600mm, and fixed with a 19mm x 19mm quadrant beading. The skirting to be vanished with 3No. coats of egg shell clear vanish to comply with SABS/SANS 381 type 1.

#### S2: CERAMIC TILE SKIRTING

600mm wide x 100mm high x 7mm thick matt porcelain tile to comply with SABS 1449 laid with approved adhesives and grout on 22mm thick screeds in strict compliance to manufacturers instructions and SABS specification, with cove base and straight tops. Complete with corner and top trims. Fittings to include, ribbed angle tiles where there is change of level. Colour and pattern to architects approval.

#### S3: CEMENT SAND SCREED

75 mm high x 20 mm thick hardened cement sand screed skirting coved at 50 mm dia. to form a continuous joint with the adjoining screed floor finish to PA's approval. All to be manufactured and installed in strict compliance With SABS 1083 or latest revision.

#### WALL FINISHES: <u>R1: FACE BRICK</u>

FBX face brick in common running bond to comply with SABS 227 and forming part of the structural work.

R2: EMULSION (PVA) PAINT – FULL HEIGHT 2 no. coats of PVA matt finish emulsion paint to SABS 1586 applied on plastered surface primed and with 1 no. coat undercoat to SABS 68

#### grade1, in accordance to manufacturer's instructions.

R3:ALKYD (ENAMEL) PAINT 2 no. coats matt (egg shell) finish alkyd (enamel) paint to SABS 630, type 2 applied on plastered surfaces with 1 no coat alkali resistant plaster primer to SABS 1416 and 1 no. coat undercoat to SABS 681 grade1, in accordance to manufacturer's instructions.

### R4: GLAZED CERAMIC WALL TILES / ENAMEL PAINT COMBO

Combination of; 600mm wide x 300mm x 7mm thick high glazed ceramic tiles To Specification "R5", laid on 15 mm thick plaster prepared to receive wall tiles fixed with approved adhesives and grout in compliance to manufacturer's specifications and government standard specifications laid from finish floor level to window level AND ENAMEL paint to specification "R3" To Comply with SABS 630 or latest revision applied from 2100 mm above finished floor level to ceiling height all in strict compliance to manufacturer's instructions. All to be manufactured and installed in strict compliance to the latest SABS Standards.

#### R5:CERAMIC WALL TILES - FULL HEIGHT

600mm x 300mm x 7mm thick high glazed ceramic tiles to Comply with SABS 22 or Latest revision, laid on 15 mm thick plaster prepared to receive wall tiles fixed with approved adhesives and grout in compliance to manufacturer's specifications and government standard specifications. Tiles to be laid to full ceiling height. All to be manufactured and installed in strict compliance SABS 22 Standard. All to be manufactured and installed in strict compliance SABS 22 Standard.

#### **CEILING AND CORNICE:**

C1: 9mm GYPSUM BOARDS FLUSH PLASTERED CEILINGS OR EQUAL AND APPROVED

"GypCeil Classic" gypsum plasterboard ceilingor EQUAL & APPROVED consisting of 1 layer Gyproc RhinoBoard 9mm (locally manufactured, ISO 9001 & 14001 certification, recycled paper content, Ecospecifier listing) fixed to timber brandering installed at maximum 300mm centers using Gyproc RhinoBoard Sharp Point Grabber Screws 32mm at maximum 150mm centers. Apply . Gyproc RhinoTape to all joints and skim the ceiling using Gyproc RhinoLite.

#### C2: FIBRE CEMENT BOARDS (H-JOINTED)

6.4mm thick GypCeil Prestige S" fibre cement ceiling boards or **EQUAL & APPROVED** consisting of 1 layer Gyproc RhinoBoard 9 mm (locally manufactured, ISO 9001 & 14001 certification, recycled paper content, Ecospecifier listing, non-combustible to SANS 10177-5) fixed to EX 38mm x 50mm timber brandering installed at maximum 400mm centres using Gyproc RhinoBoard Sharp Point Grabber Screws 32mm at maximum 150mm centres with all necessary accessories, finished with 3 No. coats of super PVA external quality paint colour to PA's approval. Gyproc RhinoTape to all joints and skim the ceiling using Gyproc RhinoLite.

#### C3: PATENT SUSPENDED ACOUSTIC TILES OR EQUAL AND APPROVED

1200mm x 600mm X 15mm Gyproc Celotex Pin Perforated or Fine Fissured OR EQUAL & APPROVED laid into Donn ceiling grid and secured into place using Donn Hold Down Clips @ 200mm c/c. Donn Wall Angle M6 fixed to the perimeter wall using fixings at 300mm centres. Donn T38 FR Main Tees (0.4mm thickness, Z150 galv. coating, locally manufactured, recycled content, ISO 9001 & 14001 certification) at 1200 centres & Donn T38V (1200 long) Cross Tees at 600 centres. Suspend main tees @ 1200mm c/c using Donn Hanger Strap 19mm suitably fixed to the building structural members. Donn Galvanized Hanger Strap 19mm at maximum 150mm on both sides of the fire notch. All fire notches to be in line. Suspend all full length 1200 Cross Tees at their mid-point using Donn Hanger Strap 19mm suitably fixed to the building structural members. All to comply with latest SANS 803 including all necessary accessories and installed in strict accordance to manufacturer's specifications.

#### C4 EMULSION (PVA) PAINT OR EQUAL AND APPROVED

"Emulsion (PVA) Paint on Skimmed Plastered Slab" 3No. coats of PVA emulsion ceiling paint to latest SANS 1586 approved on 6mm thick light weight hemi-hydrate gypsum plaster on concrete slab soffit.

#### **ROOF COVERING AND INSULATION:**

ER1: EMBOSSED ROOFING SHEET (TWO SIDES)

Roofing Sheets: 0.58mm Thick concealed fixing roofing sheets manufactured from roll-formed from certified steel

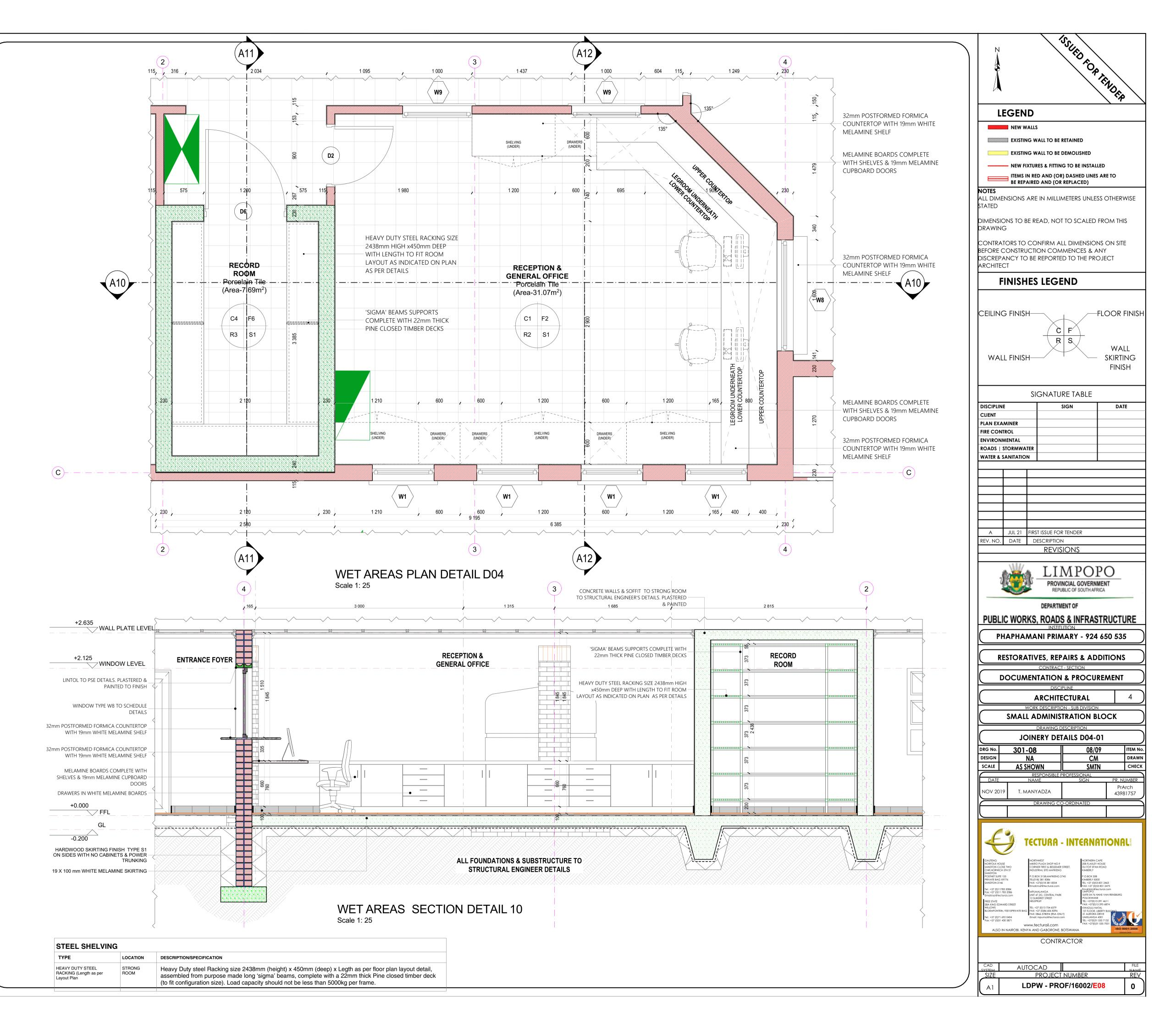
complying with ISQ 550 (3T). The profile shall have three trapezoidal ribs at 203mm centers giving a net cover of 406mm. The rib height shall be 41mm and provide capillary breaks. The male rib shall have spurs at 283mm centers to ensure a positive double interlocking action at side-laps. Each pan shall incorporate two stiffener ribs. Profiled roofsheets to be coated on both sides with "Global Coat" or "Chromadek Colour" and laid on structural timber/steel structure incorporating all necessary accessories such as flashings and eave closers in strict compliance to manufacturer's instructions.

Insulation: SHALL EITHER BE: 1: where there are acoustic ceilings susspeded board, a heavy duty "Aluminium sisalation foil" shall be installed AND 2: where the steel work is exposed, a 50mm "FactoryBoard" manufactured from noncombustible glass fibres and thermo-setting resin binder supplied size 2400mm x 1200mm and 80kg/mÑ and finished with white metalized foil.

Galvanised Steel (GI) Gutter: 150mm Wide x 100mm Deep x 0.6mm Eaves Gutter of Commercial Grade Steel With Class Z275 Galvanising To Comply With SABS 934 or latest Revision Fixed To Painted Fibre Cement Fascia Board Together with standard accessories discharging into Rainwater Downpipes.

**Downpipe:** 110 x110 x 0.6mm Thick Commercial Grade Galvanised Steel Sheet With Class Z275 Galvanising To Comply With SABS 934 or Latest Revision to or built into walls or cast in concrete columns fixed to brickwork or steel including brackets and self-taping screws To Manufacturer Installation Instructions.

Fascia board: 250 x 10 mm Fibre- Cement Fascia/Barge Board, Screw Fixed To Truss Ends & Counter Batten With Countersunk Brass Screws. Prepare & Apply One Universal Undercoat & Two Coats Super Acrylic P.V.A.



#### FLOORS:

F1: PORCELAIN TILES - MATT (Corrosive Resistant & Anti-Slippery)

420 x420 11.5mm kilimanjaro floor tiles or similar approved by architects, fixed with adhesive, painted with tinted waterproof jointing compound. Grouting to be grey, tiles should have expansion joint and aluminium edging strip.

#### F2: PORCELAIN TILES -MATT

600 x 600 x10mm thick matt porcelain tile to comply with SABS 1449 laid on approved pattern by an approved specialist to comply with SABS 107 and approved adhesives and grout on screeds With Thickness/Specification in strict compliance to manufacturers instructions and SABS specification. Fittings to include, ribbed angle tiles where there is change of level & Movement Joints of 6mm Wide With Patent Aluminium Movement Joints Strips Consisting Of Synthetic Fibre Inserts Installed At Intervals As Per Manufacturer's Instruction. Colour and pattern to architects approval.

#### F3: CARPET TILES

500mm x 500mm , 100% PFX staple fibre carpet tiles To Comply With SABS 1419 (heavy commercial) consisting of fibres set out on waterproof vinyl backing and to comply with EN 1307 Wear Class 4 (heavy duty), laid with approved adhesive on 30mm thick cement creeds in strict compliance with manufacturer's instructions. Carpet tiles to conform to BS 4790 on fire rating, and DIN 54324 on wira test and ISO body test at less than 2Kv at 25% RH on static electricity. Colour and pattern to architects approval.

### 4: CEMENT SAND SCREED

30mm thick polished cement sand screed with 13mm Stone Nominal aggregate for Topping to comply with SABS 1083 or latest revision fo concrete.

#### F5: EXTERIOR MULTI COLOURED CONCRETE INTERLOCKING PAVERS

65mm thick multi-coloured concrete pavers laid on sand bedding to civil/structural engineer's specification in approved pattern and compacted to approval and grouted in strict accordance to manufacturer's specifications. All to be manufactured and installed in strict compliance to SABS 1058 or Latest Revision.

#### F6: GRANOLITHIC FINISH

22 mm thick untinted Granolithic finish composed of one part cement, one part fine sand, two parts coarse sand and one part granite that would pass through a 5mm mesh sieve; laid by specialist in panels not exceeding 10m2. divided with approved brass dividing strips. All to be manufactured and installed in strict compliance to the latest SABS approved standards. Colour, pattern and aggregate size to architects approval.

#### F7: INTERLOCKING PAVERS (RIGID PAVING/VEHICULAR WAYS)

220mm x 197mm x 80 mm thick concrete interlocking pavers, 25 mpa, manufactured to SABS spec 1058, laid on sand bedding to civil/structural engineer's specification to a 'herringbone' pattern to the Architect's approval.

#### F8: SEMI FLEXIBLE VINLY SHEETING (CORROSIVE RESISTANT/ANTI-SLIPPERY)

2.5mm Thick Heavy Traffic Use, Corrosive Resistant & Anti-Slippery Vinyl Sheeting Semi-Flexible To Comply With SABS 586, With Static Dissipative Properties Throughout Thickness, Engineered for ESD or SD (anti-static) Protection Vinyl Sheet, Laid on Self -Levelled Smooth Screed glued with conducive adhesive To SABS 070 or Latest Revision In Accordance To Manufacturer's Instructions And Installed By Approved Specialist. Joints Shall be Welded as Per Manufacturer's Specifications With No more than 2mm Gap. Clean & Polish Floor In Compliance With SABS 1042. Colour To Architect Approval On Sample Presentation. Contractor to provide Certificate of Static Current Conductivity. Contractor to provide Certificate of Static Current Conductivity, Corrosive resistant & Anti-Slippery.

#### F9: GRAVEL FINISH ON SAND LAYER

32mm Gravel On Compacted Sand Layer Base as Per PSE Details Installed in All Duct Chambers Accommodating Sanitary Services.

#### SKIRTING:

S1: HARDWOOD OR EQUAL AND APPROVED

"Ex 75mm x 20mm Moulded Hardwood Skirting" to comply with SANS 1099, fixed to walls in long lengths with splayed heading joints and nitred coners with screws and plugs at centres not exceeding 600mm, and fixed with a 19mm x 19mm quadrant beading. The skirting to be anished with 3No. coats of egg shell clear vanish to comply with SABS/SANS 381 type 1.

#### S2: CERAMIC TILE SKIRTING

600mm wide x 100mm high x 7mm thick matt porcelain tile to comply with SABS 1449 laid with approved adhesives and grout on 22mm nick screeds in strict compliance to manufacturers instructions and SABS specification, with cove base and straight tops. Complete with corner and top trims. Fittings to include, ribbed angle tiles where there is change of level. Colour and pattern to architects approval.

#### S3: CEMENT SAND SCREED

5 mm high x 20 mm thick hardened cement sand screed skirting coved at 50 mm dia. to form a continuous joint with the adjoining screed floor finish to PA's approval. All to be manufactured and installed in strict compliance With SABS 1083 or latest revision.

## WALL FINISHES:

R1: FACE BRICK FBX face brick in common running bond to comply with SABS 227 and forming part of the structural work.

#### R2: EMULSION (PVA) PAINT - FULL HEIGHT

no. coats of PVA matt finish emulsion paint to SABS 1586 applied on plastered surface primed and with 1 no. coat undercoat to SABS 681 arade1, in accordance to manufacturer's instructions.

#### R3:ALKYD (ENAMEL) PAINT

no. coats matt (egg shell) finish alkyd (enamel) paint to SABS 630, type 2 applied on plastered surfaces with 1 no coat alkali resistan laster primer to SABS 1416 and 1 no. coat undercoat to SABS 681 grade1, in accordance to manufacturer's instructions.

#### R4: GLAZED CERAMIC WALL TILES / ENAMEL PAINT COMBO

ombination of; 600mm wide x 300mm x 7mm thick high glazed ceramic tiles To Specification "R5", laid on 15 mm thick plaster prepared receive wall tiles fixed with approved adhesives and grout in compliance to manufacturer's specifications and government standard pecifications laid from finish floor level to window level AND ENAMEL paint to specification "R3" To Comply with SABS 630 or latest revision upplied from 2100 mm above finished floor level to ceiling height all in strict compliance to manufacturer's instructions. All to be nanufactured and installed in strict compliance to the latest SABS Standards.

#### **R5:CERAMIC WALL TILES – FULL HEIGHT**

600mm x 300mm x 7mm thick high glazed ceramic tiles to Comply with \$AB\$ 22 or Latest revision, laid on 15 mm thick plaster prepared to receive wall tiles fixed with approved adhesives and grout in compliance to manufacturer's specifications and government standard specifications. Tiles to be laid to full ceiling height. All to be manufactured and installed in strict compliance SABS 22 Standard. All to be nanufactured and installed in strict compliance SABS 22 Standard.

#### **CEILING AND CORNICE:**

C1: 9mm GYPSUM BOARDS FLUSH PLASTERED CEILINGS OR EQUAL AND APPROVED

GypCeil Classic" gypsum plasterboard ceilingor EQUAL & APPROVED consisting of 1 layer Gyproc RhinoBoard 9mm (locally manufactured, 30 9001 & 14001 certification, recycled paper content, Ecospecifier listing) fixed to timber brandering installed at maximum 300mm centers sing Gyproc RhinoBoard Sharp Point Grabber Screws 32mm at maximum 150mm centers. Apply . Gyproc RhinoTape to all joints and skim he ceiling using Gyproc RhinoLite.

#### C2: FIBRE CEMENT BOARDS (H-JOINTED)

6.4mm thick GypCeil Prestige S" fibre cement ceiling boards or EQUAL & APPROVED consisting of 1 layer Gyproc RhinoBoard 9 mm (locally nanufactured, ISO 9001 & 14001 certification, recycled paper content, Ecospecifier listing, non-combustible to SANS 10177-5) fixed to EX 38mm x 50mm timber brandering installed at maximum 400mm centres using Gyproc RhinoBoard Sharp Point Grabber Screws 32mm at naximum 150mm centres with all necessary accessories, finished with 3 No. coats of super PVA external quality paint colour to PA's approval. Gyproc RhinoTape to all joints and skim the ceiling using Gyproc RhinoLite.

#### C3: PATENT SUSPENDED ACOUSTIC TILES OR EQUAL AND APPROVED

200mm x 600mm X 15mm Gyproc Celotex Pin Perforated or Fine Fissured OR EQUAL & APPROVED laid into Donn ceiling grid and secured to place using Donn Hold Down Clips @ 200mm c/c. Donn Wall Angle M6 fixed to the perimeter wall using fixings at 300mm centres. Donn T38 FR Main Tees (0.4mm thickness, Z150 galv. coating, locally manufactured, recycled content, ISO 9001 & 14001 certification) at 1200 entres & Donn T38V (1200 long) Cross Tees at 600 centres. Suspend main tees @ 1200mm c/c using Donn Hanger Strap 19mm suitably fixed o the building structural members. Donn Galvanized Hanger Strap 19mm at maximum 150mm on both sides of the fire notch. All fire otches to be in line. Suspend all full length 1200 Cross Tees at their mid-point using Donn Hanger Strap 19mm suitably fixed to the building structural members. All to comply with latest SANS 803 including all necessary accessories and installed in strict accordance to nanufacturer's specifications.

#### C4 EMULSION (PVA) PAINT OR EQUAL AND APPROVED

Emulsion (PVA) Paint on Skimmed Plastered Slab" 3No. coats of PVA emulsion ceiling paint to latest SANS 1586 approved on 6mm thick light veight hemi-hydrate gypsum plaster on concrete slab soffit.

#### **ROOF COVERING AND INSULATION:**

R1: EMBOSSED ROOFING SHEET (TWO SIDES)

Roofing Sheets: 0.58mm Thick concealed fixing roofing sheets manufactured from roll-formed from certified steel complying with ISQ 550 (3T). The profile shall have three trapezoidal ribs at 203mm centers giving a net cover of 406mm. The rib height shall

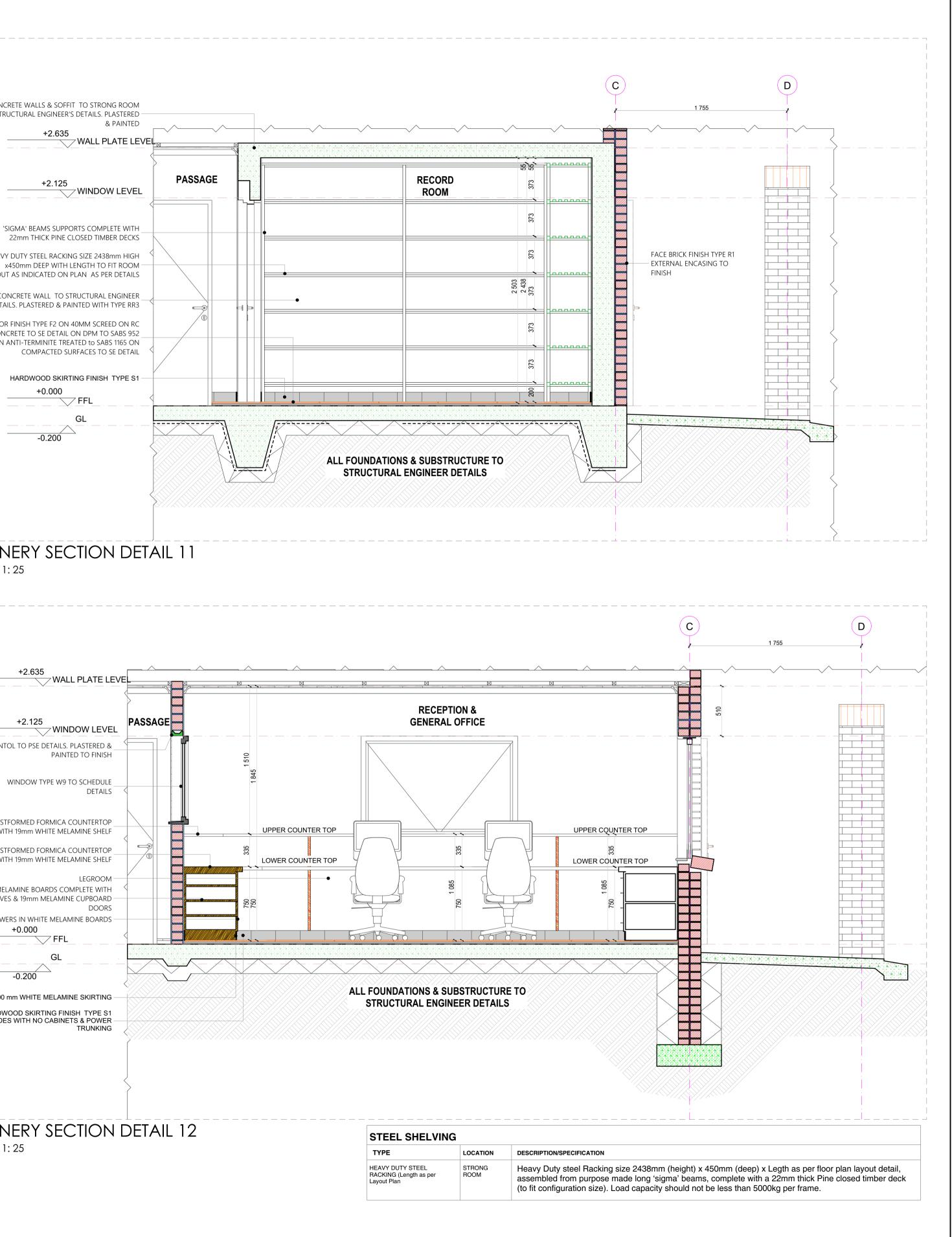
be 41mm and provide capillary breaks. The male rib shall have spurs at 283mm centers to ensure a positive double interlocking action at side-laps. Each pan shall incorporate two stiffener ribs. Profiled roofsheets to be coated on both sides with "Global Coat" or "Chromadek Colour" and laid on structural timber/steel structure incorporating all necessary accessories such as flashings and eave closers in strict compliance to manufacturer's instructions.

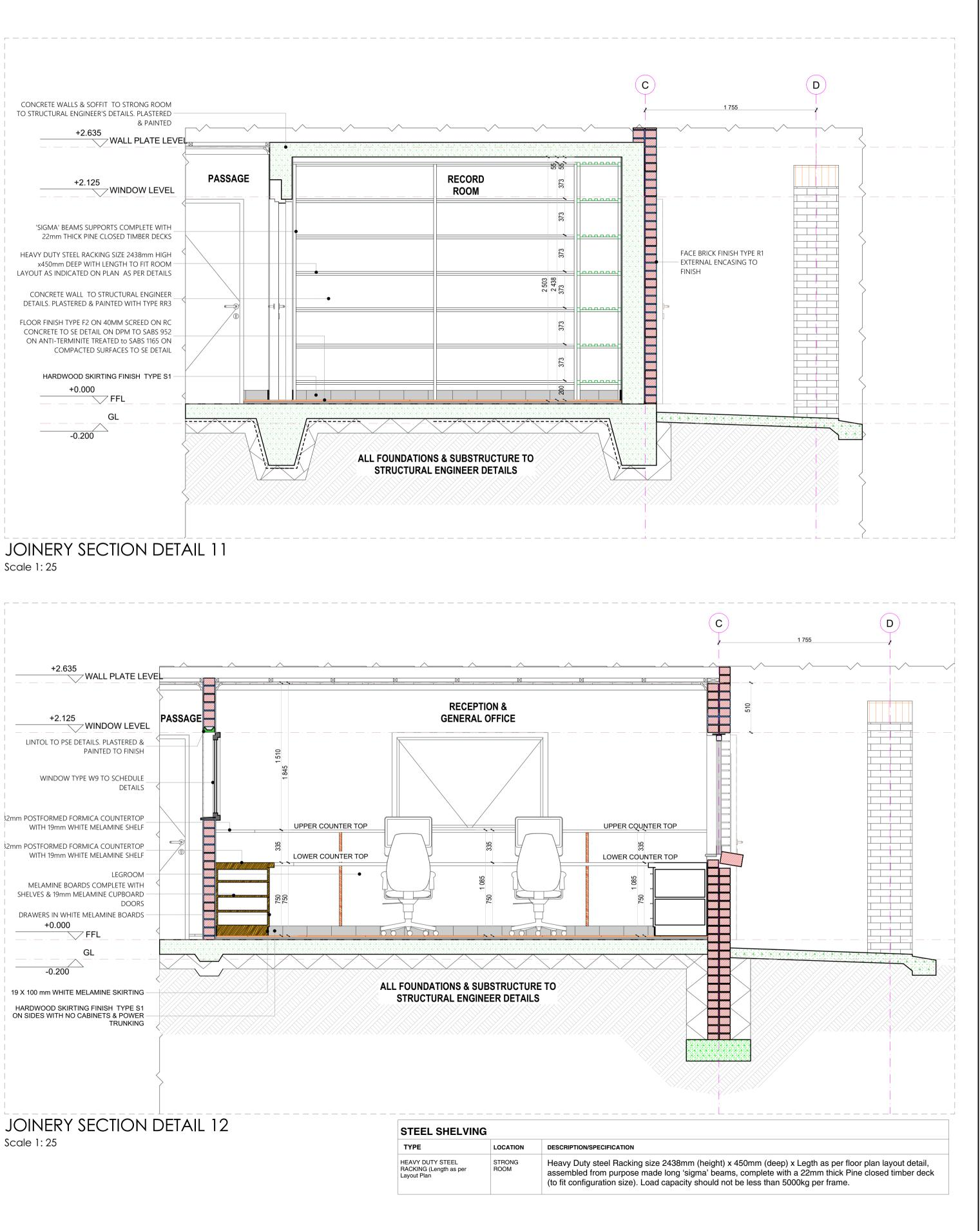
Insulation: SHALL EITHER BE: 1: where there are acoustic ceilings susspeded board, a heavy duty "Aluminium sisalation foil" shall be installed AND 2: where the steel work is exposed, a 50mm "FactoryBoard" manufactured from noncombustible glass fibres and thermo-setting resin binder supplied size 2400mm x 1200mm and 80kg/mÑ and finished with white metalized foil.

Galvanised Steel (GL) Gutter: 150mm Wide x 100mm Deep x 0.6mm Eaves Gutter of Commercial Grade Steel With Class 2275 Galvanising To Comply With SABS 934 or latest Revision Fixed To Painted Fibre Cement Fascia Board Together with standard accessories discharging into ainwater Downpipes.

Downpipe: 110 x110 x 0.6mm Thick Commercial Grade Galvanised Steel Sheet With Class Z275 Galvanising To Comply With SABS 934 or atest Revision to or built into walls or cast in concrete columns fixed to brickwork or steel including brackets and self-taping screws To Manufacturer Installation Instructions

Fascia board: 250 x 10 mm Fibre- Cement Fascia/Barge Board, Screw Fixed To Truss Ends & Counter Batten With Countersunk Brass Screws. Prepare & Apply One Universal Undercoat & Two Coats Super Acrylic P.V.A.







## **SANITARY SCHEDULE** WC'S URINALS & SHOWER Z1: CERAMIC STANDARD WC (CC)- CONCEALED CISTERN blank flush plate **Z2: CERAMIC PARAPLEGIC WC** necessary fittings to manufacturer's specification and applicable SABS standards. Flush valve to be fitted with suitable extension lever. **Z3: CERAMIC PARAPLEGIC WC** (CC)- CONCEALED CISTERN suitable extension lever, blank flush plate & offset push button for paraplegic access Z4: CERAMIC STANDARD WC (BACK INLET) manufacturer's specifications and applicable SABS standards. Flush valve to be fitted with suitable extension lever. **Z5: CERAMIC STANDARD WC (CC)** s china 90o outlet, back inlet pan to comply with SABS 497. Fitted complete with matching 7 litre pushbutton top dual flush cistern fitted with quality Z6: CERAMIC WALL HUNG URINAL Vitreous china size 415x315x275 mm wall hang bowl urinal to comply with SABS 497. Supplied with suitable 38mmCP domical grating, CP top inlet spreader and Sol: SHOWER 2mm thick Enamelled steel shower tray size 900x900x160 mm manufactured with anti slip pattern, with rounded internal corners, and 38 mm BSP grated waste fitting in corner position fitted with Shower set and complying with SABS 226 comprising of approved: · Glazed Shower Cubicle with access door as per standard supply from manufacturer and sized to fit space configuration ·Overhead shower arm with wall flange. Chrome Plated Shower Head with ball jointed connector tray to be recessed 50 mm into a 100mm high concrete plinth with exposed plinth face tiled. WASH-HAND BASIN B1: WHB & MIXER TAP Vaal Sanitaryware' vitreous china size 560 x 415mm rounded 'Tuscany', OR EQUAL AND APPROVE basin to comply with SABS 497 with single taphole basin waste, 365/40 CP Bottle Trap, mounting kit and angle valves. **<u>B2: DISABLED BASIN</u>** manufacturer's specifications. **B3: WHITE GLAZED PORCELAIN WHB (VANITY)** accordance to manufacture's specifications. B4: SMALL BASIN & 2 TAPSTRAY & SHOWER SET (FOR WORKSHOPS) <u>B5: H/DUTY BASIN & 1No. TAP (FOR LABS)</u> B6: MEDIC BASIN & FITTINGS (SICK BAY) manufacturer's specifications. Combination of sanitaryware, accessories and general fittings comprising of: Mirror type K2. Paper towel dispenser K8 and bin type K3. Soap dispenser type K9. Splashback comprising 2no. rows of wall tile finish type R5 as per finishes schedule SINKS: X1: STAINLESS STEEL SINK and supplied with suitable assessories in accordance to manufacturer's specifications. Sink installation height = 900mm AFFL. X2: STAINLESS STEEL SINK X3: CERAMIC SINK prackets supplied with all necessary accessories (all to be acid resistant X4: SINGLE WASH TROUGH (inset) & 2 no. TAPS 500mm x 500mm Inset washtrough, manufactured from grade 18/10 SS, stainless steel with radiused internal corners and provision for a 40mm dia. outlet. Fitted X5: DOUBLE WASH TROUGH (inset) & 2 no. TAPS piece at height of 915mm AFFL. SANITARY ACCESSORIES K1: SS TOILET ROLL HOLDER- 2 ROLL finish, including screws and dowels and all other necessary accessories in accordance to manufacturer's specifications. K2: GLASS MIRROR headed mirror screws <u>K3: SS WASTE BIN</u> 328W x 826H x 203D Waste bin manufactured From 18/10 Stainless steel, Surface Satin Finish, Material Thickness 1.5mm, including Screws, dowels and all necessary accessories in accordance to manufacturer's specifications K4: SANITARY BIN (PLASTIC) manufacturer's specifications. K5: SOAP HOLDER Single semi-recessed ceramic soap dish Complete with all necessary accessories and installed in accordance to manufacturer's specifications. K6: WALL GRAB RAILS-PARAPLEGIC manufacturer's instructions. K7: GRAB RAILS (RIGHT/LEFT HAND)-PARAPLEGIC K8: PAPER TOWEL DISPENSER installed in accordance to manufacturer's specification K9: SOAP DISPENSER/DISH- WALL MOUNTED manufacturer's specifications. K10: ALUMINIUM COAT HOOKS (Multirack) with Screws K11: HAND DRYER (Hands free) As per Electrical Engineers specification K12: TOWEL RAIL architect's drawing K13: SHOWER CURTAIN RAIL (straight) 20mm dia. standard chromium plated shower curtain rail 1300mm long with flanged ends and screws CP fixing height as per PA's drawing. GENERAL FIXTURES G1: DOOR PROTECTOR accordance to manufacturer's specifications. Installation height 900mm above FFL, or as specified. G2: PROJECTOR SCREEN be supplied complete with all accessories, and fitted in strict accordance with manufactures instructions. G3: PINBOARD 1500W X 1000H mitred at the corners. To be fitted complete with fixing brackets, screws and wall plugs at 900mm above floor level. G4: PINBOARD 3000W X 1200H mitred at the corners. To be fitted complete with fixing brackets, screws and wall plugs at 900mm above floor level G5: WINDOW NORMAL BLINDS(vertical fabric) cap. Blinds to be face fixed (fixed over the window opening) by means of concealed type fixing brackets. G6: FLOOR DRAIN Cast iron flat type full-flow outlets size 110 mm diameter with centre bolt, , including connections to downpipes. G7: SS FLOOR EXPANSION JOINT COVER joints, in accordance to the manufacturer's specifications. G8: CHALKBOARDS- GREEN SURFACE COLOUR

ccordance with the manufacturer's instruction

Vitreous ching 90° outlet WC or equal and approved top inlet closed rim back-to-wall pan. Floor Mounted to comply with SABS 497 & Fitted with "Jazz Thermoset Plastic Seat". Fitted with Concealed Flushina Cistern for WC 6-7 litres adjustable with small discharae valve access pneumatic discharae valve Installed with dual flush ability & complete with all necessary fittings to manufacturer's specification and applicable SABS standards. Flush valve to be fitted with

vitreous china 900 outlet or equal and approved, top inlet closed rim back-to-wall pan to comply with SABS 497. Fitted with Cistern Installed complete with all

Vitreous china 90o outlet WC or equal and approved top inlet closed rim back-to-wall pan, Floor Mounted to comply with SABS 497 & Fitted with "Jazz Thermoset Plastic Seat". Fitted with Concealed Flushing Cistern for WC 6-7 litres adjustable with small discharge valve access pneumatic discharge valve Installed with dual flush ability & complete with all necessary fittings to manufacturer's specification and applicable SABS standards. Flush valve to be fitted with

Vitreous china 900 outlet, back inlet pan to comply with SABS 497. Fitted complete with Back inlet exposed flush-valve complete with all necessary fittings as per

approved heavy duty thermoset lid, seat and complete with all necessary fittings as per manufacturer's specifications and applicable SABS standards.

two hanger brackets and fitted with exposed flush-valve, and suitable bottle trap chrome finish as per manufacturer's specifications and applicable SABS

Chrome Plated Bath/shower diverter mixer-wall type with sliding wall flanges and concealed connections adjustable from 178 mm to 203 mm centres. Shower

configuration supplied with integrated overflow and chainstay hole through the centre semi-punched supplied with a 'Tuscany' pedestal and fitted with 1No 'Cobra Watertech' 15mm chrome pushbutton demand pillar tap with flanged backnut (code KM2.102) metering tap, 309-32 CP anti-theft plug with spindle, 308

Vitreous china 510 x 420mm semi rounded lavatory basin to comply with SABS 497, in two tap hole configuration fitted with; 2 No.chrome plated Elbow action pillar-tap, with 1/4 turn ceramic disc head and blue & Red indicators water applications and flanaed backnut, chrome plated waste, chrome plated 32 mm standing overflow tube, chrome plated Bottle Trap supplied with all necessary pipe connections. Fixed with concealed wall bracket in accordance to the

ing vanity basin to comply with SABS 497 in one tap hole configuration supplied without overflow and fitted with: 1No. chrome plated tap with flanged backnut (code KM2.102) metering tap, mounting kit and angle valves 400mm long flexible inlets and chrome plated bottle trap supplied with all necessary pipe connections. Basin mounted on cabinet or vanity slab with silicon sealant between contact areas in strict

pus china size 455x290mm wash basin to comply with SABS 497 in 2-tap hole configuration supplied with integrated overflow and chainstay hole with; 2No pillar taps, chrome plated anti-theft plug with spindle plug, slotted basin waste, chrome plated Bottle Trap, mounting kit and angle valves with 400mm long flexible inlets supplied with all necessary pipe connections. All brackets and fixing accessories in strict accordance to the manufacturer's specifications.

Ceramic fire clay 560x405mm rectangular heavy duty basin in one taphole configuration to comply with SABS 497 and RHS hole plugged and fitted with;1No. pillar tap, Chrome Plated anti-theft plug with spindle plug, slotted basin waste, chrome plated Bottle Trap, mounting kit and angle valves with 400mm long flexible inlets supplied with all necessary pipe connections. Fitted to wall using 2No. Semi-concealed cast iron brackets in accordance to the manufacturer's

Vitreous china 510 x 420mm semi rounded lavatory basin to comply with SABS 497, in two tap hole configuration fitted with; 2 No. chrome plated Elbow action pillar-tap, with . turn ceramic disc head and blue & Red indicators water applications and flanged backnut, chrome plated waste, chrome plated 32mm standing overflow tube, chrome plated Bottle Trap supplied with all necessary pipe connections. Fixed with concealed wall bracket in accordance to the

and grout in compliance to manufacturer's specifications and government standard specifications. Installation heights as indicated in the drawings.

Stainless steel 1000 x 457mm inset single end bowl with recessed drainage ledge and folded edges. Bowl to be fitted to kitchen cupboard (cupboard elsewhere measured), Grade 304 (18/10) Stainless Steel sink to comply with SABS 906 fitted with: Approved Sink mixer- wall type, chrome plated swivel Outlet, adjustable

Stainless steel 1500 x 457mm inset double end bowl with recessed drainage ledge and folded edges. Bowl to be fitted to kitchen cupboard (cupboard elsewhere measured), Grade 304 (18/10) Stainless Steel sink to comply with SABS 906 fitted with: Approved Sink mixer- wall tape, with chrome plated overarm swivel Outlet, adjustable wall flanges and supplied with suitable acesories in accordance to manufacturer's specifications. Sink installation height = 900mm AFFL.

Ceramic fireclay 435 x 335 x 180 mm rectangular laboratory sink without overflow, with a centre end waste outlet, fitted to the wall on two semi-concealed

with Approved 2No. CP bibtaps – plain extended chrome plated, complete with sliding wall flanges, Un-slotted sink waste with back nut, plug with stirrup, chain d stay. CP, 'P' trap, with deep seal and cleaning eve. Rough brass. Sink installation height = 900mm AFFL. Cut out size 535 x 425mr

00 x 553 x 260mm Double bowl wall hung washtub manufactured from grade 304 (18/10) SS, radiused internal corners and provision for a 40mm dia. outlet, fitted with: Approved 2no wall type bibtaps, with Swivel Outlet, adjustable wall flanges and exposed adjustable connections. CP. Un-slotted sink waste with back nut and plug with stirrup. CP, Double drain black rubber deep seal 'P'-Trap. Sink mounted on 2no. 25mm square SS gallow brackets, front leg and adjustable foot

Standard stainless steel toilet roll holder (2 roll) 153mm width x 270mm high 275mm depth Toilet Roll Holder manufactured from 18/10 Stainless Steel, surface Satin

Amm thick clear float alass silver-backed mirror, size 450x900mm height with polished bevelled edges 4 times holed for and fixed, with chromium plated dome

nitary Pedal Bin with capacity of 100 Liners per pack Complete with all necessary accessories and installed in accordance to

Stainless steel 914 x 90 x 32mm diameter wall (rear) grab rail, in satin polished finish complete with SS fixing screws and plastic wall plugs. Installed as per

Stainless steel 1016 x 90 x 32mm diameter right/left hand side toilet grab rail with 450mm high centre flange, in satin polished finish complete with SS fixing screws and plastic wall plugs. Installed as per manufacturer's instructions.

350mmWx365mmHx230mmD tear and dry paper hand towel dispenser in stainless steel. Complete with screws, locking key, and all necessary accessories and

115W x 270H x 110D Stailess steel Hands Free soap dispenser. Complete with screws, locking key, and all necessary accessories and installed in accordance to

High Aluminium Multi-rack Hat and Coat Hook in multi-track two Hooks Configuration With Anodised Silver Finish Complete

55mm dia. Polished 900mm long towel rail complete with all necessary accessories in accordance to manufacturer's specifications. Installation height as per

200mm wide uPVC Door Protector manufactured in high impact resistant rigid uPVC (Colour Grey) and cut to suit door width from 3m length, installed strictly in

Pull down PVC screen size 2440 x 1850mm (viewing area 2340 x 1750mm) with wall-mounted code SC0400 Keystone Brackets Adjustable Set of 2, size 300mm. To

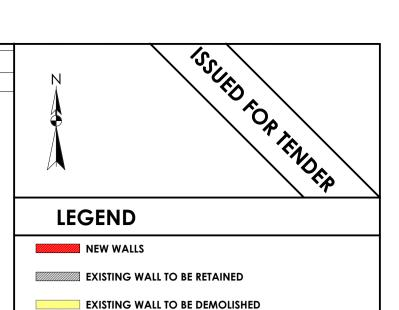
Pinboard size 1000mm H x 1500mm W comprising of laminated soft board core pinning material beaded all round with anodised aluminium channel surround

Pinboard size 1200mm H x 3000mm W comprising of laminated soft board core pinning material beaded all round with anodised aluminium channel surround

27 mm vertical deco blinds with anodised aluminium headrail fitted with colour coordinated insert. All runners o be wheeled and fitted with individual clutch mechanism. All runners to be connected by stainless steel links. Tilt mechanism to be operated by a nylon ball chain with a reduction gear inside a fully enclosed

Co-extruded heavy-duty stainless steel movement joint strip, with polyurethane infill (colour grey). To be installed within the tile surface over the 20mm expansion

1 1000 standard WRITEBOARD or EQUAL & APPROVED vitreous enamelled steel utility school chalkboards wall-mounted size 4800mm x 1140mm high manufactured in accordance with SABS Standard CKS 36/2004 Edition 4 and suitable for Class 1: Heavy Duty applications, as defined therein. Enamel steel Utility chalk board surfaces to be matt and finely structured, olive green in colour (Vitrex Colour Reference - Chalk Board Green LM1797/2), supplied complete with ntegral anodised aluminium chalk rail (ACR), fixing components and secured in position to brickwork. The Chalk boards are to be fixed in position strictly in



**NEW FIXTURES & FITTING TO BE INSTALLED** 

ALL DIMENSIONS ARE IN MILLIMETERS UNLESS OTHERWISE

DIMENSIONS TO BE READ, NOT TO SCALED FROM THIS

CONTRATORS TO CONFIRM ALL DIMENSIONS ON SITE

SIGNATURE TABLE

JUL 21 FIRST ISSUE FOR TENDER

DESCRIPTION

LIMPOPC

PROVINCIAL GOVERNMENT

REPUBLIC OF SOUTH AFRICA

DEPARTMENT OF

PUBLIC WORKS, ROADS & INFRASTRUCTURE

PHAPHAMANI PRIMARY - 924 650 535

**RESTORATIVES, REPAIRS & ADDITIONS** 

**DOCUMENTATION & PROCUREMENT** 

ARCHITECTURAL

SMALL ADMINISTRATION BLOCK

**JOINERY DETAILS D04-02** 

09/09

СМ

SMTN

ITEM No

DRAWN

CHECK

PrArch

43981757

SIGN

-FLOOR FINISH

WALL

SKIRTING

FINISH

DATE

BEFORE CONSTRUCTION COMMENCES & ANY

FINISHES LEGEND

DISCREPANCY TO BE REPORTED TO THE PROJECT

BE REPAIRED AND (OR REPLACED)

STATED

DRAWING

ARCHITECT

Ceiling finish-

WALL FINISH

DISCIPLINE

PLAN EXAMINER

ENVIRONMENTAL

ROADS | STORMWATER

WATER & SANITATION

FIRE CONTROL

CLIENT

REV. NO.

DRG No.

SCALE

NOV 20

301-09

N۵

AS SHOWN

T. MANYADZA

DATE

ITEMS IN RED AND (OR) DASHED LINES ARE TO

Fectura - International

381 8386 7(0)18 381 8334 7 (0) 13 754 6579 7 (0)86 606 8396 66 578094 (RSA C

www.tecturail.com

ALSO IN NAIROBI, KENYA AND GABORONE, BOTSWANA

CONTRACTOR

	LDPW - PROF/16002/E08	
\$I7F	PROJECT NUMBER	REV
CAD SYSTEM	AUTOCAD	FILE
CAD		EILE

## FLOORS:

F1: PORCELAIN TILES - MATT (Corrosive Resistant & Anti-Slippery)

420 x420 11.5mm kilimanjaro floor tiles or similar approved by architects, fixed with adhesive, painted with tinted waterproof jointing compound. Grouting to be grey, tiles should have expansion joint and aluminium edging strip.

#### F2: PORCELAIN TILES -MATT

600 x 600 x10mm thick matt porcelain tile to comply with SABS 1449 laid on approved pattern by an approved specialist to comply with SABS 107 and approved adhesives and grout on screeds With Thickness/Specification in strict compliance to manufacturers instructions and SABS specification. Fittings to include, ribbed angle tiles where there is change of level & Movement Joints of 6mm Wide With Patent Aluminium Movement Joints Strips Consisting Of Synthetic Fibre Inserts Installed At Intervals As Per Manufacturer's Instruction. Colour and pattern to architects approval.

#### F3: CARPET TILES

500mm x 500mm , 100% PFX staple fibre carpet tiles To Comply With SABS 1419 (heavy commercial) consisting of fibres set out on waterproof vinyl backing and to comply with EN 1307 Wear Class 4 (heavy duty), laid with approved adhesive on 30mm thick cement screeds in strict compliance with manufacturer's instructions. Carpet tiles to conform to BS 4790 on fire rating, and DIN 54324 on wira test and ISO body test at less than 2Kv at 25% RH on static electricity. Colour and pattern to architects approval.

F4: CEMENT SAND SCREED 30mm thick polished cement sand screed with 13mm Stone Nominal aggregate for Topping to comply with SABS 1083 or latest revision for concrete.

#### F5: EXTERIOR MULTI COLOURED CONCRETE INTERLOCKING PAVERS

65mm thick multi-coloured concrete pavers laid on sand bedding to civil/structural engineer's specification in approved pattern and compacted to approval and grouted in strict accordance to manufacturer's specifications. All to be manufactured and installed in strict compliance to SABS 1058 or Latest Revision.

### F6: GRANOLITHIC FINISH

22 mm thick untinted Granolithic finish composed of one part cement, one part fine sand, two parts coarse sand and one part granite that would pass through a 5mm mesh sieve; laid by specialist in panels not exceeding 10m2, divided with approved brass dividing strips. All to be manufactured and installed in strict compliance to the latest SABS approved standards. Colour, pattern and aggregate size to architects approval.

#### F7: INTERLOCKING PAVERS (RIGID PAVING/VEHICULAR WAYS)

220mm x 197mm x 80 mm thick concrete interlocking pavers, 25 mpa, manufactured to SABS spec 1058, laid on sand bedding to civil/structural engineer's specification to a 'herringbone' pattern to the Architect's approval.

#### F8: SEMI FLEXIBLE VINLY SHEETING (CORROSIVE RESISTANT/ANTI-SLIPPERY)

2.5mm Thick Heavy Traffic Use, Corrosive Resistant & Anti-Slippery Vinyl Sheeting Semi-Flexible To Comply With SABS 586, With Static Dissipative Properties Throughout Thickness, Engineered for ESD or SD (anti-static) Protection Vinyl Sheet, Laid on Self -Levelled Smooth Screed glued with conducive adhesive To SABS 070 or Latest Revision In Accordance To Manufacturer's Instructions And Installed By Approved Specialist. Joints Shall be Welded as Per Manufacturer's Specifications With No more than 2mm Gap. Clean & Polish Floor In Compliance With SABS 1042. Colour To Architect Approval On Sample Presentation. Contractor to provide Certificate of Static Current Conductivity. Contractor to provide Certificate of Static Current Conductivity, Corrosive resistant & Anti-Slippery.

#### F9: GRAVEL FINISH ON SAND LAYER

32mm Gravel On Compacted Sand Layer Base as Per PSE Details Installed in All Duct Chambers Accommodating Sanitary Services.

#### SKIRTING:

S1: HARDWOOD OR EQUAL AND APPROVED

"Ex 75mm x 20mm Moulded Hardwood Skirting" to comply with SANS 1099, fixed to walls in long lengths with splayed heading joints and mitred coners with screws and plugs at centres not exceeding 600mm, and fixed with a 19mm x 19mm quadrant beading. The skirting to be vanished with 3No. coats of egg shell clear vanish to comply with SABS/SANS 381 type 1.

#### S2: CERAMIC TILE SKIRTING

600mm wide x 100mm high x 7mm thick matt porcelain tile to comply with SABS 1449 laid with approved adhesives and grout on 22mm thick screeds in strict compliance to manufacturers instructions and SABS specification, with cove base and straight tops. Complete with corner and top trims. Fittings to include, ribbed angle tiles where there is change of level. Colour and pattern to architects approval.

#### S3: CEMENT SAND SCREED

75 mm high x 20 mm thick hardened cement sand screed skirting coved at 50 mm dia. to form a continuous joint with the adjoining screed floor finish to PA's approval. All to be manufactured and installed in strict compliance With SABS 1083 or latest revision.

### WALL FINISHES:

R1: FACE BRICK FBX face brick in common running bond to comply with SABS 227 and forming part of the structural work.

#### R2: EMULSION (PVA) PAINT - FULL HEIGHT

2 no. coats of PVA matt finish emulsion paint to SABS 1586 applied on plastered surface primed and with 1 no. coat undercoat to SABS 681 grade 1, in accordance to manufacturer's instructions.

#### R3:ALKYD (ENAMEL) PAINT

2 no. coats matt (egg shell) finish alkyd (enamel) paint to SABS 630, type 2 applied on plastered surfaces with 1 no coat alkali resistant plaster primer to SABS 1416 and 1 no. coat undercoat to SABS 681 grade1, in accordance to manufacturer's instructions.

#### R4: GLAZED CERAMIC WALL TILES / ENAMEL PAINT COMBO

Combination of; 600mm wide x 300mm x 7mm thick high glazed ceramic tiles To Specification "R5", laid on 15 mm thick plaster prepared to receive wall tiles fixed with approved adhesives and grout in compliance to manufacturer's specifications and government standard specifications laid from finish floor level to window level AND ENAMEL paint to specification "R3" To Comply with SABS 630 or latest revision applied from 2100 mm above finished floor level to ceiling height all in strict compliance to manufacturer's instructions. All to be manufactured and installed in strict compliance to the latest SABS Standards.

#### R5:CERAMIC WALL TILES - FULL HEIGHT

600mm x 300mm x 7mm thick high glazed ceramic tiles to Comply with SABS 22 or Latest revision, laid on 15 mm thick plaster prepared to receive wall tiles fixed with approved adhesives and grout in compliance to manufacturer's specifications and government standard specifications. Tiles to be laid to full ceiling height. All to be manufactured and installed in strict compliance SABS 22 Standard. All to be manufactured and installed in strict compliance SABS 22 Standard.

#### **CEILING AND CORNICE:**

C1: 9mm GYPSUM BOARDS FLUSH PLASTERED CEILINGS OR EQUAL AND APPROVED

"GypCeil Classic" gypsum plasterboard ceilingor EQUAL & APPROVED consisting of 1 layer Gyproc RhinoBoard 9mm (locally manufactured, ISO 9001 & 14001 certification, recycled paper content, Ecospecifier listing) fixed to timber brandering installed at maximum 300mm centers using Gyproc RhinoBoard Sharp Point Grabber Screws 32mm at maximum 150mm centers. Apply . Gyproc RhinoTape to all joints and skim the ceiling using Gyproc RhinoLite.

#### C2: FIBRE CEMENT BOARDS (H-JOINTED)

6.4mm thick GypCeil Prestige S" fibre cement ceiling boards or **EQUAL & APPROVED** consisting of 1 layer Gyproc RhinoBoard 9 mm (locally manufactured, ISO 9001 & 14001 certification, recycled paper content, Ecospecifier listing, non-combustible to SANS 10177-5) fixed to EX 38mm x 50mm timber brandering installed at maximum 400mm centres using Gyproc RhinoBoard Sharp Point Grabber Screws 32mm at maximum 150mm centres with all necessary accessories, finished with 3 No. coats of super PVA external quality paint colour to PA's approval. Gyproc RhinoTape to all joints and skim the ceiling using Gyproc RhinoLite.

#### C3: PATENT SUSPENDED ACOUSTIC TILES OR EQUAL AND APPROVED

1200mm x 600mm X 15mm Gyproc Celotex Pin Perforated or Fine Fissured OR EQUAL & APPROVED laid into Donn ceiling grid and secured into place using Donn Hold Down Clips @ 200mm c/c. Donn Wall Angle M6 fixed to the perimeter wall using fixings at 300mm centres. Donn T38 FR Main Tees (0.4mm thickness, Z150 galv. coating, locally manufactured, recycled content, ISO 9001 & 14001 certification) at 1200 centres & Donn T38V (1200 long) Cross Tees at 600 centres. Suspend main tees @ 1200mm c/c using Donn Hanger Strap 19mm suitably fixed to the building structural members. Donn Galvanized Hanger Strap 19mm at maximum 150mm on both sides of the fire notch. All fire notches to be in line. Suspend all full length 1200 Cross Tees at their mid-point using Donn Hanger Strap 19mm suitably fixed to the building structural members. All to comply with latest SANS 803 including all necessary accessories and installed in strict accordance to manufacturer's specifications.

#### C4 EMULSION (PVA) PAINT OR EQUAL AND APPROVED

"Emulsion (PVA) Paint on Skimmed Plastered Slab" 3No. coats of PVA emulsion ceiling paint to latest SANS 1586 approved on 6mm thick light weight hemi-hydrate gypsum plaster on concrete slab soffit.

#### **ROOF COVERING AND INSULATION:**

ER1: EMBOSSED ROOFING SHEET (TWO SIDES)

<u>Roofing Sheets:</u> 0.58mm Thick concealed fixing roofing sheets manufactured from roll-formed from certified steel complying with ISQ 550 (3T). The profile shall have three trapezoidal ribs at 203mm centers giving a net cover of 406mm. The rib height shall


be 41mm and provide capillary breaks. The male rib shall have spurs at 283mm centers to ensure a positive double interlocking action at side-laps. Each pan shall incorporate two stiffener ribs. Profiled roofsheets to be coated on both sides with "Global Coat" or "Chromadek Colour" and laid on structural timber/steel structure incorporating all necessary accessories such as flashings and eave closers in strict compliance to manufacturer's instructions.

Insulation: SHALL EITHER BE: 1: where there are acoustic ceilings susspeded board, a heavy duty "Aluminium sisalation foil" shall be installed AND 2: where the steel work is exposed, a 50mm "FactoryBoard" manufactured from noncombustible glass fibres and thermo-setting resin binder supplied size 2400mm x 1200mm and 80kg/mÑ and finished with white metalized foil.

Galvanised Steel (GI) Gutter: 150mm Wide x 100mm Deep x 0.6mm Eaves Gutter of Commercial Grade Steel With Class Z275 Galvanising To Comply With SABS 934 or latest Revision Fixed To Painted Fibre Cement Fascia Board Together with standard accessories discharging into Rainwater Downpipes.


**Downpipe:** 110 x110 x 0.6mm Thick Commercial Grade Galvanised Steel Sheet With Class Z275 Galvanising To Comply With SABS 934 or Latest Revision to or built into walls or cast in concrete columns fixed to brickwork or steel including brackets and self-taping screws To Manufacturer Installation Instructions.

<u>Fascia board:</u> 250 x 10 mm Fibre- Cement Fascia/Barge Board, Screw Fixed To Truss Ends & Counter Batten With Countersunk Brass Screws. Prepare & Apply One Universal Undercoat & Two Coats Super Acrylic P.V.A.









#### FLOORS:

F1: PORCELAIN TILES - MATT (Corrosive Resistant & Anti-Slippery)

420 x420 11.5mm kilimanjaro floor tiles or similar approved by architects, fixed with adhesive, painted with tinted waterproof jointing compound. Grouting to be grey, tiles should have expansion joint and aluminium edging strip.

#### F2: PORCELAIN TILES -MATT

600 x 600 x10mm thick matt porcelain tile to comply with SABS 1449 laid on approved pattern by an approved specialist to comply with SABS 107 and approved adhesives and grout on screeds With Thickness/Specification in strict compliance to manufacturers instructions and SABS specification. Fittings to include, ribbed angle tiles where there is change of level & Movement Joints of 6mm Wide With Patent Aluminium Movement Joints Strips Consisting Of Synthetic Fibre Inserts Installed At Intervals As Per Manufacturer's Instruction. Colour and pattern to architects approval.

#### F3: CARPET TILES

500mm x 500mm , 100% PFX staple fibre carpet tiles To Comply With SABS 1419 (heavy commercial) consisting of fibres set out on waterproof vinyl backing and to comply with EN 1307 Wear Class 4 (heavy duty), laid with approved adhesive on 30mm thick cement creeds in strict compliance with manufacturer's instructions. Carpet tiles to conform to BS 4790 on fire rating, and DIN 54324 on wira test and ISO body test at less than 2Kv at 25% RH on static electricity. Colour and pattern to architects approval.

F4: CEMENT SAND SCREED 30mm thick polished cement sand screed with 13mm Stone Nominal aggregate for Topping to comply with SABS 1083 or latest revision for concrete.

#### **F5: EXTERIOR MULTI COLOURED CONCRETE INTERLOCKING PAVERS**

65mm thick multi-coloured concrete pavers laid on sand bedding to civil/structural engineer's specification in approved pattern and compacted to approval and grouted in strict accordance to manufacturer's specifications. All to be manufactured and installed in strict compliance to SABS 1058 or Latest Revision.

### F6: GRANOLITHIC FINISH

22 mm thick untinted Granolithic finish composed of one part cement, one part fine sand, two parts coarse sand and one part granite that would pass through a 5mm mesh sieve; laid by specialist in panels not exceeding 10m2. divided with approved brass dividing strips. All to be manufactured and installed in strict compliance to the latest SABS approved standards. Colour, pattern and aggregate size to architects approval.

#### F7: INTERLOCKING PAVERS (RIGID PAVING/VEHICULAR WAYS)

220mm x 197mm x 80 mm thick concrete interlocking pavers, 25 mpa, manufactured to SABS spec 1058, laid on sand bedding to civil/structural engineer's specification to a 'herringbone' pattern to the Architect's approval.

#### F8: SEMI FLEXIBLE VINLY SHEETING (CORROSIVE RESISTANT/ANTI-SLIPPERY)

2.5mm Thick Heavy Traffic Use, Corrosive Resistant & Anti-Slippery Vinyl Sheeting Semi-Flexible To Comply With SABS 586, With Static Dissipative Properties Throughout Thickness, Engineered for ESD or SD (anti-static) Protection Vinyl Sheet, Laid on Self -Levelled Smooth Screed glued with conducive adhesive To SABS 070 or Latest Revision In Accordance To Manufacturer's Instructions And Installed By Approved Specialist. Joints Shall be Welded as Per Manufacturer's Specifications With No more than 2mm Gap. Clean & Polish Floor In Compliance With SABS 1042. Colour To Architect Approval On Sample Presentation. Contractor to provide Certificate of Static Current Conductivity. Contractor to provide Certificate of Static Current Conductivity, Corrosive resistant & Anti-Slippery.

#### F9: GRAVEL FINISH ON SAND LAYER

32mm Gravel On Compacted Sand Layer Base as Per PSE Details Installed in All Duct Chambers Accommodating Sanitary Services.

#### SKIRTING:

S1: HARDWOOD OR EQUAL AND APPROVED

"Ex 75mm x 20mm Moulded Hardwood Skirting" to comply with SANS 1099, fixed to walls in long lengths with splayed heading joints and mitred coners with screws and plugs at centres not exceeding 600mm , and fixed with a 19mm x 19mm quadrant beading. The skirting to be vanished with 3No. coats of egg shell clear vanish to comply with SABS/SANS 381 type 1.

#### S2: CERAMIC TILE SKIRTING

600mm wide x 100mm high x 7mm thick matt porcelain tile to comply with \$AB\$ 1449 laid with approved adhesives and grout on 22mm thick screeds in strict compliance to manufacturers instructions and SABS specification, with cove base and straight tops. Complete with corner and top trims. Fittings to include, ribbed angle tiles where there is change of level. Colour and pattern to architects approval.

#### S3: CEMENT SAND SCREED

75 mm high x 20 mm thick hardened cement sand screed skirting coved at 50 mm dia. to form a continuous joint with the adjoining screed floor finish to PA's approval. All to be manufactured and installed in strict compliance With SABS 1083 or latest revision.

## WALL FINISHES:

R1: FACE BRICK FBX face brick in common running bond to comply with SABS 227 and forming part of the structural work.

R2: EMULSION (PVA) PAINT - FULL HEIGHT no. coats of PVA matt finish emulsion paint to SABS 1586 applied on plastered surface primed and with 1 no. coat undercoat to SABS 681

#### grade1, in accordance to manufacturer's instructions.

R3:ALKYD (ENAMEL) PAINT no. coats matt (egg shell) finish alkyd (enamel) paint to SABS 630, type 2 applied on plastered surfaces with 1 no coat alkali resistant plaster primer to SABS 1416 and 1 no. coat undercoat to SABS 681 grade1, in accordance to manufacturer's instructions.

#### R4: GLAZED CERAMIC WALL TILES / ENAMEL PAINT COMBO

ombination of; 600mm wide x 300mm x 7mm thick high glazed ceramic tiles To Specification "R5", laid on 15 mm thick plaster prepared receive wall tiles fixed with approved adhesives and grout in compliance to manufacturer's specifications and government standard specifications laid from finish floor level to window level AND ENAMEL paint to specification "R3" To Comply with SABS 630 or latest revision applied from 2100 mm above finished floor level to ceiling height all in strict compliance to manufacturer's instructions. All to be manufactured and installed in strict compliance to the latest SABS Standards.

#### **R5:CERAMIC WALL TILES – FULL HEIGHT**

600mm x 300mm x 7mm thick high glazed ceramic tiles to Comply with SABS 22 or Latest revision, laid on 15 mm thick plaster prepared to receive wall tiles fixed with approved adhesives and grout in compliance to manufacturer's specifications and government standard specifications. Tiles to be laid to full ceiling height. All to be manufactured and installed in strict compliance SABS 22 Standard. All to be manufactured and installed in strict compliance SABS 22 Standard.

#### CEILING AND CORNICE:

C1: 9mm GYPSUM BOARDS FLUSH PLASTERED CEILINGS OR EQUAL AND APPROVED

"GypCeil Classic" gypsum plasterboard ceilingor EQUAL & APPROVED consisting of 1 layer Gyproc RhinoBoard 9mm (locally manufactured, ISO 9001 & 14001 certification, recycled paper content, Ecospecifier listing) fixed to timber brandering installed at maximum 300mm centers using Gyproc RhinoBoard Sharp Point Grabber Screws 32mm at maximum 150mm centers. Apply . Gyproc RhinoTape to all joints and skim the ceiling using Gyproc RhinoLite.

#### C2: FIBRE CEMENT BOARDS (H-JOINTED)

6.4mm thick GypCeil Prestige S" fibre cement ceiling boards or EQUAL & APPROVED consisting of 1 layer Gyproc RhinoBoard 9 mm (locally manufactured, ISO 9001 & 14001 certification, recycled paper content, Ecospecifier listing, non-combustible to SANS 10177-5) fixed to EX 38mm x 50mm timber brandering installed at maximum 400mm centres using Gyproc RhinoBoard Sharp Point Grabber Screws 32mm at maximum 150mm centres with all necessary accessories, finished with 3 No. coats of super PVA external quality paint colour to PA's approval. Gyproc RhinoTape to all joints and skim the ceiling using Gyproc RhinoLite.

#### C3: PATENT SUSPENDED ACOUSTIC TILES OR EQUAL AND APPROVED

200mm x 600mm X 15mm Gyproc Celotex Pin Perforated or Fine Fissured OR EQUAL & APPROVED laid into Donn ceiling grid and secured to place using Donn Hold Down Clips @ 200mm c/c. Donn Wall Angle M6 fixed to the perimeter wall using fixings at 300mm centres. Donn T38 FR Main Tees (0.4mm thickness, Z150 galv. coating, locally manufactured, recycled content, ISO 9001 & 14001 certification) at 1200 centres & Donn T38V (1200 long) Cross Tees at 600 centres. Suspend main tees @ 1200mm c/c using Donn Hanger Strap 19mm suitably fixed to the building structural members. Donn Galvanized Hanger Strap 19mm at maximum 150mm on both sides of the fire notch. All fire notches to be in line. Suspend all full length 1200 Cross Tees at their mid-point using Donn Hanger Strap 19mm suitably fixed to the building structural members. All to comply with latest SANS 803 including all necessary accessories and installed in strict accordance to manufacturer's specifications.

#### C4 EMULSION (PVA) PAINT OR EQUAL AND APPROVED

Emulsion (PVA) Paint on Skimmed Plastered Slab" 3No. coats of PVA emulsion ceiling paint to latest SANS 1586 approved on 6mm thick light weight hemi-hydrate gypsum plaster on concrete slab soffit.

#### **ROOF COVERING AND INSULATION:**

ER1: EMBOSSED ROOFING SHEET (TWO SIDES)

Roofing Sheets: 0.58mm Thick concealed fixing roofing sheets manufactured from roll-formed from certified steel


omplying with ISQ 550 (31). The profile shall have three trapezoidal ribs at 203mm centers giving a net cover of 406mm. The rib height shall be 41mm and provide capillary breaks. The male rib shall have spurs at 283mm centers to ensure a positive double interlocking action at side-laps. Each pan shall incorporate two stiffener ribs. Profiled roofsheets to be coated on both sides with "Global Coat" or "Chromadek Colour" and laid on structural timber/steel structure incorporating all necessary accessories such as flashings and eave closers in strict compliance to manufacturer's instructions.


Insulation: SHALL EITHER BE: 1: where there are acoustic ceilings susspeded board, a heavy duty "Aluminium sisalation foil" shall be installed AND 2: where the steel work is exposed, a 50mm "FactoryBoard" manufactured from noncombustible glass fibres and thermo-setting resin binder supplied size 2400mm x 1200mm and 80kg/mÑ and finished with white metalized foil.

Galvanised Steel (GL) Gutter: 150mm Wide x 100mm Deep x 0.6mm Eaves Gutter of Commercial Grade Steel With Class Z275 Galvanising To Comply With SABS 934 or latest Revision Fixed To Painted Fibre Cement Fascia Board Together with standard accessories discharging into Rainwater Downpipes.

Downpipe: 110 x110 x 0.6mm Thick Commercial Grade Galvanised Steel Sheet With Class Z275 Galvanising To Comply With SABS 934 or Latest Revision to or built into walls or cast in concrete columns fixed to brickwork or steel including brackets and self-taping screws To Manufacturer Installation Instructions.

Fascia board: 250 x 10 mm Fibre- Cement Fascia/Barge Board, Screw Fixed To Truss Ends & Counter Batten With Countersunk Brass Screws. Prepare & Apply One Universal Undercoat & Two Coats Super Acrylic P.V.A.





Ň	1			$\mathbf{\mathbf{n}}$	S.	$\overline{\ }$			
	1				<b>N</b>	P.C.A.			
Ĩ	\$					<sup>O</sup> p	~		
L.							(NO		
								Ŷ	
I	LE	GEN	D						
		NEW W	ALLS	5					
				ALL TO BE					
				ALL TO BE			ED		
			N RE	D AND (OF	R) DASHE	D LINES			
NOTES				D AND (OR		-			
all Di <i>n</i> Stated	1EN	sions ,	ARE	in Milli	METERS	S UNLES	s oth	ERW	ISE
		ns to b	ER	EAD, NO	t to sc	CALED I	ROM	THIS	
DRAWI									
BEFORE	C	ONSTRU	CTI	ONFIRM A	IMENC	ES & A	NY	SILE	
discrei Archit			BE	REPORTE	d to t	HE PRC	JECT		
	FI	NISH	ES	LEGE	IND				
CEILIN	IG	FINIS	-I			F		RF	INISH
			•	$\searrow$					
					F´ S	)			
\\/ \		FINISH	- <b> </b>		$\downarrow$			/ALI RTIN	
VV A	ιLL	тплэр	1					NISI	
	_		SI	GNATU	RE TA	BLE			
DISCIPLI CLIENT	NE				SIGN			DATE	
PLAN EX									
FIRE CO ENVIRO		-							
	1								
	+								
	-								
A		JUL 21	EIDS	T ISSUE FOI		D			
REV. NO	).	DATE		escriptioi	N				
				REVIS	sions				
	ê	¥.	5	LU	MP	OI	20		
	ų		Į,	PROV	NCIAL G	OVERNM OUTH AFR	IENT	_	
	-	-		DEPARTN	ENT OF				
PUBI	LIC	WOR	KS	, ROAD		FRAS	TRUC	TU	RE
					UTION				
			•\/-			- 724	050 3		
	RES	STORA	TIV	ES, REP			DITIO	NS	
$\square$	DC	CUM	EN				REME	NT	
	_	•		DISC	PLINE				
		V							4
(			. A	DMINIS	TRATI	ON BI	.OCK		
		R		DRAWING D					$\overline{}$
DRG No.		301-	02			02/0		l	TEM No.
DESIGN SCALE		AS S	NA HO\	WN		CM SMTN	1		DRAWN CHECK
				SPONSIBLE F		-		r. nu <i>i</i>	
NOV 20	)19	T. M	ANY	(ADZA			2	PrAr 13981	
$\square$			D	RAWING CO	D-ORDIN	ATED			
F			' <b>F</b> (	TURA	. INT	ERNA		NUI	(pty)
		2							<b>5</b>
GAUTENG NORFOLK HI SANDTON C CNR.NORWI	LOSE T	WO ST	CORN	HWEST D PLAZA SHOP NO.9 NER FIRST & BESSEMER ITRIAL SITE MAFIKENG		NORTHERN CA 208 FLAXLEY H DU-TOIT SPAN KIMBERLY	OUSE		
SANDTON POSTNET SUI PRIVATE BAO SANDTON 2	ITE 155 G X9776		P.O.B TEL(01 FAX: 4	OX 3158,MAFIKENG 2 8) 381 8386 +27(0)18 381 8334 :maf@tecturai.com		P.O.BOX 508 KIMBERLY 8300 TEL: +27 (0)53 FAX: +27 (0)53	831 2463 831 2475		
Tel : +27 (0) 1 Fax: +27 (0) 1 Email:rsa@te	11 783 2	086	MPUN UNIT 4 12 SUI	MALANGA 17.2G, CENTRAL PARK KERIET STREET		Email:kim@tec LIMPOPO SUITE 04 76 HA POLOKWANE	turai.com	BURG	
	TEIN, 93	015PRIVATE BAG	FAX: + FAX: 0	27 (0)13 754 6579 +27 (0)86 606 8396 )866 578094 (RSA ON		21 AURORA D	295 6874 AL BERTY BUILDING RIVE	; 	
Tel: +27 (0)7 Fax: +27 (0)5	51 430 5	i871 W	Email: ww.te	ecturail.com	om	UMHLANGA 4 TEL: +27(0)31 FAX: +27(0)31	301 535 71 32 535 7001	ISO 900	VATIONAL 1:2008
ALSC	J IN N	ijan Ubi, KEN'	. ~ AN	CONTR		R	R	Certificate No.	
CAD SYSTEM		AUT							FILE NAME
A1		L		<u>PROJECT</u> W - PRO			)8		0 REV

### FLOORS:

F1: PORCELAIN TILES - MATT (Corrosive Resistant & Anti-Slippery)

420 x420 11.5mm kilimanjaro floor tiles or similar approved by architects, fixed with adhesive, painted with tinted waterproof jointing compound. Grouting to be grey, tiles should have expansion joint and aluminium edging strip.

#### F2: PORCELAIN TILES -MATT

600 x 600 x10mm thick matt porcelain tile to comply with SABS 1449 laid on approved pattern by an approved specialist to comply with SABS 107 and approved adhesives and grout on screeds With Thickness/Specification in strict compliance to manufacturers instructions and SABS specification. Fittings to include, ribbed angle tiles where there is change of level & Movement Joints of 6mm Wide With Patent Aluminium Movement Joints Strips Consisting Of Synthetic Fibre Inserts Installed At Intervals As Per Manufacturer's Instruction. Colour and pattern to architects approval.

#### F3: CARPET TILES

500mm x 500mm , 100% PFX staple fibre carpet files To Comply With SABS 1419 (heavy commercial) consisting of fibres set out on vaterproof vinyl backing and to comply with EN 1307 Wear Class 4 (heavy duty), laid with approved adhesive on 30mm thick cement creeds in strict compliance with manufacturer's instructions. Carpet tiles to conform to BS 4790 on fire rating, and DIN 54324 on wira test and ISO body test at less than 2Kv at 25% RH on static electricity. Colour and pattern to architects approval.

F4: CEMENT SAND SCREED 30mm thick polished cement sand screed with 13mm Stone Nominal aggregate for Topping to comply with SABS 1083 or latest revision for concrete.

#### F5: EXTERIOR MULTI COLOURED CONCRETE INTERLOCKING PAVERS

65mm thick multi-coloured concrete pavers laid on sand bedding to civil/structural engineer's specification in approved pattern and compacted to approval and grouted in strict accordance to manufacturer's specifications. All to be manufactured and installed in strict compliance to SABS 1058 or Latest Revision.

#### F6: GRANOLITHIC FINISH

22 mm thick untinted Granolithic finish composed of one part cement, one part fine sand, two parts coarse sand and one part granite that would pass through a 5mm mesh sieve; laid by specialist in panels not exceeding 10m2. divided with approved brass dividing strips. All to be manufactured and installed in strict compliance to the latest SABS approved standards. Colour, pattern and aggregate size to architects approval.

#### F7: INTERLOCKING PAVERS (RIGID PAVING/VEHICULAR WAYS)

220mm x 197mm x 80 mm thick concrete interlocking pavers, 25 mpa, manufactured to SABS spec 1058, laid on sand bedding to civil/structural engineer's specification to a 'herringbone' pattern to the Architect's approval.

#### F8: SEMI FLEXIBLE VINLY SHEETING (CORROSIVE RESISTANT/ANTI-SLIPPERY)

2.5mm Thick Heavy Traffic Use, Corrosive Resistant & Anti-Slippery Vinyl Sheeting Semi-Flexible To Comply With SABS 586, With Static Dissipative Properties Throughout Thickness, Engineered for ESD or SD (anti-static) Protection Vinyl Sheet, Laid on Self -Levelled Smooth Screed glued with conducive adhesive To SABS 070 or Latest Revision In Accordance To Manufacturer's Instructions And Installed By Approved Specialist. Joints Shall be Welded as Per Manufacturer's Specifications With No more than 2mm Gap. Clean & Polish Floor In Compliance With SABS 1042. Colour To Architect Approval On Sample Presentation. Contractor to provide Certificate of Static Current Conductivity. Contractor to provide Certificate of Static Current Conductivity, Corrosive resistant & Anti-Slippery.

#### F9: GRAVEL FINISH ON SAND LAYER

32mm Gravel On Compacted Sand Layer Base as Per PSE Details Installed in All Duct Chambers Accommodating Sanitary Services.

#### SKIRTING:

S1: HARDWOOD OR EQUAL AND APPROVED

"Ex 75mm x 20mm Moulded Hardwood Skirting" to comply with SANS 1099, fixed to walls in long lengths with splayed heading joints and nitred coners with screws and plugs at centres not exceeding 600mm , and fixed with a 19mm x 19mm quadrant beading. The skirting to be anished with 3No. coats of egg shell clear vanish to comply with SABS/SANS 381 type 1.

#### S2: CERAMIC TILE SKIRTING

600mm wide x 100mm high x 7mm thick matt porcelain tile to comply with SAB\$ 1449 laid with approved adhesives and grout on 22mm thick screeds in strict compliance to manufacturers instructions and SABS specification, with cove base and straight tops. Complete with corner and top trims. Fittings to include, ribbed angle tiles where there is change of level. Colour and pattern to architects approval.

#### S3: CEMENT SAND SCREED

5 mm high x 20 mm thick hardened cement sand screed skirting coved at 50 mm dia. to form a continuous joint with the adjoining screed floor finish to PA's approval. All to be manufactured and installed in strict compliance With SABS 1083 or latest revision.

## WALL FINISHES:

R1: FACE BRICK FBX face brick in common running bond to comply with SABS 227 and forming part of the structural work.

R2: EMULSION (PVA) PAINT - FULL HEIGHT no, coats of PVA matt finish emulsion paint to SABS 1586 applied on plastered surface primed and with 1 no, coat undercoat to SABS 681

#### grade1, in accordance to manufacturer's instructions.

R3:ALKYD (ENAMEL) PAINT no. coats matt (egg shell) finish alkyd (enamel) paint to SABS 630, type 2 applied on plastered surfaces with 1 no coat alkali resistant laster primer to SABS 1416 and 1 no. coat undercoat to SABS 681 grade1, in accordance to manufacturer's instructions.

#### R4: GLAZED CERAMIC WALL TILES / ENAMEL PAINT COMBO

ombination of; 600mm wide x 300mm x 7mm thick high glazed ceramic tiles To Specification "R5", laid on 15 mm thick plaster prepared receive wall tiles fixed with approved adhesives and grout in compliance to manufacturer's specifications and government standard specifications laid from finish floor level to window level AND ENAMEL paint to specification "R3" To Comply with SABS 630 or latest revision applied from 2100 mm above finished floor level to ceiling height all in strict compliance to manufacturer's instructions. All to be manufactured and installed in strict compliance to the latest SABS Standards.

#### **R5:CERAMIC WALL TILES – FULL HEIGHT**

600mm x 300mm x 7mm thick high glazed ceramic tiles to Comply with SABS 22 or Latest revision, laid on 15 mm thick plaster prepared to receive wall tiles fixed with approved adhesives and grout in compliance to manufacturer's specifications and government standard specifications. Tiles to be laid to full ceiling height. All to be manufactured and installed in strict compliance SABS 22 Standard. All to be manufactured and installed in strict compliance SABS 22 Standard.

#### CEILING AND CORNICE:

C1: 9mm GYPSUM BOARDS FLUSH PLASTERED CEILINGS OR EQUAL AND APPROVED

GypCeil Classic" gypsum plasterboard ceilingor EQUAL & APPROVED consisting of 1 layer Gyproc RhinoBoard 9mm (locally manufactured, ISO 9001 & 14001 certification, recycled paper content, Ecospecifier listing) fixed to timber brandering installed at maximum 300mm centers sing Gyproc RhinoBoard Sharp Point Grabber Screws 32mm at maximum 150mm centers. Apply . Gyproc RhinoTape to all joints and skim he ceiling using Gyproc RhinoLite.

#### C2: FIBRE CEMENT BOARDS (H-JOINTED)

6.4mm thick GypCeil Prestige S" fibre cement ceiling boards or EQUAL & APPROVED consisting of 1 layer Gyproc RhinoBoard 9 mm (locally nanufactured, ISO 9001 & 14001 certification, recycled paper content, Ecospecifier listing, non-combustible to SANS 10177-5) fixed to EX 38mm x 50mm timber brandering installed at maximum 400mm centres using Gyproc RhinoBoard Sharp Point Grabber Screws 32mm at naximum 150mm centres with all necessary accessories, finished with 3 No. coats of super PVA external quality paint colour to PA's approval. Gyproc RhinoTape to all joints and skim the ceiling using Gyproc RhinoLite.

#### C3: PATENT SUSPENDED ACOUSTIC TILES OR EQUAL AND APPROVED

200mm x 600mm X 15mm Gyproc Celotex Pin Perforated or Fine Fissured OR EQUAL & APPROVED laid into Donn ceiling grid and secured to place using Donn Hold Down Clips @ 200mm c/c. Donn Wall Angle M6 fixed to the perimeter wall using fixings at 300mm centres. Donn 138 FR Main Tees (0.4mm thickness, Z150 galv. coating, locally manufactured, recycled content, ISO 9001 & 14001 certification) at 1200 entres & Donn T38V (1200 long) Cross Tees at 600 centres. Suspend main tees @ 1200mm c/c using Donn Hanger Strap 19mm suitably fixed o the building structural members. Donn Galvanized Hanger Strap 19mm at maximum 150mm on both sides of the fire notch. All fire notches to be in line. Suspend all full length 1200 Cross Tees at their mid-point using Donn Hanger Strap 19mm suitably fixed to the building structural members. All to comply with latest SANS 803 including all necessary accessories and installed in strict accordance to manufacturer's specifications.

#### C4 EMULSION (PVA) PAINT OR EQUAL AND APPROVED

Emulsion (PVA) Paint on Skimmed Plastered Slab" 3No. coats of PVA emulsion ceiling paint to latest SANS 1586 approved on 6mm thick light veight hemi-hydrate gypsum plaster on concrete slab soffit.

#### **ROOF COVERING AND INSULATION:**

ER1: EMBOSSED ROOFING SHEET (TWO SIDES)

Roofing Sheets: 0.58mm Thick concealed fixing roofing sheets manufactured from roll-formed from certified steel


complying with ISQ 550 (3T). The profile shall have three trapezoidal ribs at 203mm centers giving a net cover of 406mm. The rib height shall be 41mm and provide capillary breaks. The male rib shall have spurs at 283mm centers to ensure a positive double interlocking action at side-laps. Each pan shall incorporate two stiffener ribs. Profiled roofsheets to be coated on both sides with "Global Coat" or "Chromadek Colour" and laid on structural timber/steel structure incorporating all necessary accessories such as flashings and eave closers in strict compliance to manufacturer's instructions.

Insulation: SHALL EITHER BE: 1: where there are acoustic ceilings susspeded board, a heavy duty "Aluminium sisalation foil" shall be installed AND 2: where the steel work is exposed, a 50mm "FactoryBoard" manufactured from noncombustible glass fibres and thermo-setting resin binder supplied size 2400mm x 1200mm and 80kg/mÑ and finished with white metalized foil.


Galvanised Steel (GI) Gutter: 150mm Wide x 100mm Deep x 0.6mm Eaves Gutter of Commercial Grade Steel With Class Z275 Galvanising To Comply With SABS 934 or latest Revision Fixed To Painted Fibre Cement Fascia Board Together with standard accessories discharging into Rainwater Downpipes.

Downpipe: 110 x110 x 0.6mm Thick Commercial Grade Galvanised Steel Sheet With Class Z275 Galvanising To Comply With SABS 934 or Latest Revision to or built into walls or cast in concrete columns fixed to brickwork or steel including brackets and self-taping screws To Nanufacturer Installation Instructions.

Fascia board: 250 x 10 mm Fibre- Cement Fascia/Barge Board, Screw Fixed To Truss Ends & Counter Batten With Countersunk Brass Screws. Prepare & Apply One Universal Undercoat & Two Coats Super Acrylic P.V.A.




# **REAR ELEVATION** Scale 1: 100




FRONT ELEVATION Scale 1: 100

<u>VINDOW SCHEDULE:</u>	
W1 No OF V CAT. NO	(INDOWS : 13 . :STA HUN SWE
GLAZING GLAZING GLAZING FINISH COAT	PRC BAR S : 5m GLA FINIS : CL DUR TWC PAIN
W2 No OF V W2 - CA	INDOWS : 2 (T
GLAZING FINISH COAT	HUN SWE PRC BAR
₩3 - CA	HUN SWE PRC
	BAF : 5n GL/ FINI
FINISH COAT	: CI DUI TWO CC









## FLOORS:

F1: PORCELAIN TILES - MATT (Corrosive Resistant & Anti-Slippery) 420 x420 11.5mm kilimanjaro floor tiles or similar approved by architects, fixed with adhesive, painted with tinted waterproof jointing

compound. Grouting to be grey, tiles should have expansion joint and aluminium edging strip.

#### F2: PORCELAIN TILES -MATT

600 x 600 x10mm thick matt porcelain tile to comply with SABS 1449 laid on approved pattern by an approved specialist to comply with SABS 107 and approved adhesives and grout on screeds With Thickness/Specification in strict compliance to manufacturers instructions and SABS specification. Fittings to include, ribbed angle tiles where there is change of level & Movement Joints of 6mm Wide With Patent Aluminium Movement Joints Strips Consisting Of Synthetic Fibre Inserts Installed At Intervals As Per Manufacturer's Instruction. Colour and pattern to architects approval.

#### F3: CARPET TILES

500mm x 500mm , 100% PFX staple fibre carpet tiles To Comply With SABS 1419 (heavy commercial) consisting of fibres set out on vaterproof vinyl backing and to comply with EN 1307 Wear Class 4 (heavy duty), laid with approved adhesive on 30mm thick cement creeds in strict compliance with manufacturer's instructions. Carpet tiles to conform to BS 4790 on fire rating, and DIN 54324 on wira test and ISO body test at less than 2Kv at 25% RH on static electricity. Colour and pattern to architects approval.

#### 4: CEMENT SAND SCREED

30mm thick polished cement sand screed with 13mm Stone Nominal aggregate for Topping to comply with SABS 1083 or latest revision for concrete.

#### **F5: EXTERIOR MULTI COLOURED CONCRETE INTERLOCKING PAVERS**

65mm thick multi-coloured concrete pavers laid on sand bedding to civil/structural engineer's specification in approved pattern and compacted to approval and grouted in strict accordance to manufacturer's specifications. All to be manufactured and installed in strict compliance to SABS 1058 or Latest Revision.

### F6: GRANOLITHIC FINISH

22 mm thick untinted Granolithic finish composed of one part cement, one part fine sand, two parts coarse sand and one part granite that would pass through a 5mm mesh sieve; laid by specialist in panels not exceeding 10m2. divided with approved brass dividing strips. All to be manufactured and installed in strict compliance to the latest SABS approved standards. Colour, pattern and aggregate size to architects approval.

#### 7: INTERLOCKING PAVERS (RIGID PAVING/VEHICULAR WAYS)

220mm x 197mm x 80 mm thick concrete interlocking pavers, 25 mpa, manufactured to SABS spec 1058, laid on sand bedding to civil/structural engineer's specification to a 'herringbone' pattern to the Architect's approval.

#### F8: SEMI FLEXIBLE VINLY SHEETING (CORROSIVE RESISTANT/ANTI-SLIPPERY)

2.5mm Thick Heavy Traffic Use, Corrosive Resistant & Anti-Slippery Vinyl Sheeting Semi-Flexible To Comply With SABS 586, With Static Dissipative Properties Throughout Thickness, Engineered for ESD or SD (anti-static) Protection Vinyl Sheet, Laid on Self -Levelled Smooth Screed glued with conducive adhesive To SABS 070 or Latest Revision In Accordance To Manufacturer's Instructions And Installed By Approved Specialist. Joints Shall be Welded as Per Manufacturer's Specifications With No more than 2mm Gap. Clean & Polish Floor In Compliance With SABS 1042. Colour To Architect Approval On Sample Presentation. Contractor to provide Certificate of Static Current Conductivity. Contractor to provide Certificate of Static Current Conductivity, Corrosive resistant & Anti-Slippery.

#### F9: GRAVEL FINISH ON SAND LAYER

32mm Gravel On Compacted Sand Layer Base as Per PSE Details Installed in All Duct Chambers Accommodating Sanitary Services.

#### SKIRTING:

S1: HARDWOOD OR EQUAL AND APPROVED

"Ex 75mm x 20mm Moulded Hardwood Skirting" to comply with SANS 1099, fixed to walls in long lengths with splayed heading joints and nitred coners with screws and plugs at centres not exceeding 600mm , and fixed with a 19mm x 19mm quadrant beading. The skirting to be anished with 3No. coats of egg shell clear vanish to comply with SABS/SANS 381 type 1.

#### S2: CERAMIC TILE SKIRTING

600mm wide x 100mm high x 7mm thick matt porcelain tile to comply with SABS 1449 laid with approved adhesives and grout on 22mm nick screeds in strict compliance to manufacturers instructions and SABS specification, with cove base and straight tops. Complete with corner and top trims. Fittings to include, ribbed angle tiles where there is change of level. Colour and pattern to architects approval.

#### S3: CEMENT SAND SCREED

5 mm high x 20 mm thick hardened cement sand screed skirting coved at 50 mm dia. to form a continuous joint with the adjoining screed floor finish to PA's approval. All to be manufactured and installed in strict compliance With SABS 1083 or latest revision.

### WALL FINISHES:

R1: FACE BRICK FBX face brick in common running bond to comply with SABS 227 and forming part of the structural work.

R2: EMULSION (PVA) PAINT - FULL HEIGHT no, coats of PVA matt finish emulsion paint to SABS 1586 applied on plastered surface primed and with 1 no, coat undercoat to SABS 68

#### grade1, in accordance to manufacturer's instructions.

R3:ALKYD (ENAMEL) PAINT no. coats matt (egg shell) finish alkyd (enamel) paint to SABS 630, type 2 applied on plastered surfaces with 1 no coat alkali resistant laster primer to SABS 1416 and 1 no. coat undercoat to SABS 681 grade1, in accordance to manufacturer's instructions.

#### R4: GLAZED CERAMIC WALL TILES / ENAMEL PAINT COMBO

ombination of; 600mm wide x 300mm x 7mm thick high glazed ceramic tiles To Specification "R5", laid on 15 mm thick plaster prepared receive wall tiles fixed with approved adhesives and grout in compliance to manufacturer's specifications and government standard pecifications laid from finish floor level to window level AND ENAMEL paint to specification "R3" To Comply with SABS 630 or latest revision applied from 2100 mm above finished floor level to ceiling height all in strict compliance to manufacturer's instructions. All to be nanufactured and installed in strict compliance to the latest SABS Standards.

#### **R5:CERAMIC WALL TILES – FULL HEIGHT**

600mm x 300mm x 7mm thick high glazed ceramic tiles to Comply with SABS 22 or Latest revision, laid on 15 mm thick plaster prepared to receive wall tiles fixed with approved adhesives and grout in compliance to manufacturer's specifications and government standard specifications. Tiles to be laid to full ceiling height. All to be manufactured and installed in strict compliance SABS 22 Standard. All to be manufactured and installed in strict compliance SABS 22 Standard.

#### CEILING AND CORNICE:

C1: 9mm GYPSUM BOARDS FLUSH PLASTERED CEILINGS OR EQUAL AND APPROVED

GypCeil Classic" gypsum plasterboard ceilingor EQUAL & APPROVED consisting of 1 layer Gyproc RhinoBoard 9mm (locally manufactured, 50 9001 & 14001 certification, recycled paper content, Ecospecifier listing) fixed to timber brandering installed at maximum 300mm centers sing Gyproc RhinoBoard Sharp Point Grabber Screws 32mm at maximum 150mm centers. Apply . Gyproc RhinoTape to all joints and skim he ceiling using Gyproc RhinoLite.

#### C2: FIBRE CEMENT BOARDS (H-JOINTED)

6.4mm thick GypCeil Prestige S" fibre cement ceiling boards or EQUAL & APPROVED consisting of 1 layer Gyproc RhinoBoard 9 mm (locally nanufactured, ISO 9001 & 14001 certification, recycled paper content, Ecospecifier listing, non-combustible to SANS 10177-5) fixed to EX 38mm x 50mm timber brandering installed at maximum 400mm centres using Gyproc RhinoBoard Sharp Point Grabber Screws 32mm at naximum 150mm centres with all necessary accessories, finished with 3 No. coats of super PVA external quality paint colour to PA's approval. Gyproc RhinoTape to all joints and skim the ceiling using Gyproc RhinoLite.

#### C3: PATENT SUSPENDED ACOUSTIC TILES OR EQUAL AND APPROVED

200mm x 600mm X 15mm Gyproc Celotex Pin Perforated or Fine Fissured OR EQUAL & APPROVED laid into Donn ceiling grid and secured nto place using Donn Hold Down Clips @ 200mm c/c. Donn Wall Angle M6 fixed to the perimeter wall using fixings at 300mm centres. Donn T38 FR Main Tees (0.4mm thickness, Z150 galv. coating, locally manufactured, recycled content, ISO 9001 & 14001 certification) at 1200 entres & Donn T38V (1200 long) Cross Tees at 600 centres. Suspend main tees @ 1200mm c/c using Donn Hanger Strap 19mm suitably fixed o the building structural members. Donn Galvanized Hanger Strap 19mm at maximum 150mm on both sides of the fire notch. All fire otches to be in line. Suspend all full length 1200 Cross Tees at their mid-point using Donn Hanger Strap 19mm suitably fixed to the building structural members. All to comply with latest SANS 803 including all necessary accessories and installed in strict accordance to nanufacturer's specifications.

#### C4 EMULSION (PVA) PAINT OR EQUAL AND APPROVED

Emulsion (PVA) Paint on Skimmed Plastered Slab" 3No. coats of PVA emulsion ceiling paint to latest SANS 1586 approved on 6mm thick light veight hemi-hydrate gypsum plaster on concrete slab soffit.

#### **ROOF COVERING AND INSULATION:**

R1: EMBOSSED ROOFING SHEET (TWO SIDES)

Roofing Sheets: 0.58mm Thick concealed fixing roofing sheets manufactured from roll-formed from certified steel


complying with ISQ 550 (3T). The profile shall have three trapezoidal ribs at 203mm centers giving a net cover of 406mm. The rib height shall be 41mm and provide capillary breaks. The male rib shall have spurs at 283mm centers to ensure a positive double interlocking action a side-laps. Each pan shall incorporate two stiffener ribs. Profiled roofsheets to be coated on both sides with "Global Coat" or "Chromadek Colour" and laid on structural timber/steel structure incorporating all necessary accessories such as flashings and eave closers in strict compliance to manufacturer's instructions.


Insulation: SHALL EITHER BE: 1: where there are acoustic ceilings susspeded board, a heavy duty "Aluminium sisalation foil" shall be installed AND 2: where the steel work is exposed, a 50mm "FactoryBoard" manufactured from noncombustible glass fibres and thermo-setting resin binder supplied size 2400mm x 1200mm and 80kg/mÑ and finished with white metalized foil.

Galvanised Steel (GI) Gutter: 150mm Wide x 100mm Deep x 0.6mm Eaves Gutter of Commercial Grade Steel With Class Z275 Galvanising To Comply With SABS 934 or latest Revision Fixed To Painted Fibre Cement Fascia Board Together with standard accessories discharging into Rainwater Downpipes.

Downpipe: 110 x110 x 0.6mm Thick Commercial Grade Galvanised Steel Sheet With Class Z275 Galvanising To Comply With SABS 934 or atest Revision to or built into walls or cast in concrete columns fixed to brickwork or steel including brackets and self-taping screws To Manufacturer Installation Instructions

Fascia board: 250 x 10 mm Fibre- Cement Fascia/Barge Board, Screw Fixed To Truss Ends & Counter Batten With Countersunk Brass Screws. Prepare & Apply One Universal Undercoat & Two Coats Super Acrylic P.V.A.





# blank flush plate **Z2: CERAMIC PARAPLEGIC WC Z3: CERAMIC PARAPLEGIC WC** (CC)- CONCEALED CISTERN suitable extension lever, blank flush plate & offset push button for paraplegic access Z4: CERAMIC STANDARD WC (BACK INLET) manufacturer's specifications and applicable SABS standards. Flush valve to be fitted with suitable extension lever. Z5: CERAMIC STANDARD WC (CC) pus china 900 outlet, back inlet pan to comply with SABS 497. Fitted complete with matching 7 litre pushbutton top dual flush cistern fitted with quality Z6: CERAMIC WALL HUNG URINAL Vitreous china size 415x315x275 mm wall hang bowl urinal to comply with \$AB\$ 497. Supplied with suitable 38mmCP domical grating, CP top inlet spreader and <u>SO1: SHOWER</u> fitting in corner position fitted with Shower set and complying with SABS 226 comprising of approved: · Glazed Shower Cubicle with access door as per standard supply from manufacturer and sized to fit space configuration ·Overhead shower arm with wall flange. Chrome Plated Shower Head with ball jointed connector tray to be recessed 50 mm into a 100mm high concrete plinth with exposed plinth face tiled. WASH-HAND BASIN B1: WHB & MIXER TAP basin waste, 365/40 CP Bottle Trap, mounting kit and angle valves. **B2: DISABLED BASIN** manufacturer's specifications. **B3: WHITE GLAZED PORCELAIN WHB (VANITY)** accordance to manufacture's specifications B4: SMALL BASIN & 2 TAPSTRAY & SHOWER SET (FOR WORKSHOPS) B5: H/DUTY BASIN & 1No. TAP (FOR LABS)

**SANITARY SCHEDULE** 

WC'S URINALS & SHOWER

Z1: CERAMIC STANDARD WC (CC)- CONCEALED CISTERN

Ceramic fire clay 560x405mm rectangular heavy duty basin in one taphole configuration to comply with SABS 497 and RHS hole plugged and fitted with;1No. pillar tap, Chrome Plated anti-theft plug with spindle plug, slotted basin waste, chrome plated Bottle Trap, mounting kit and angle valves with 400mm long flexible inlets supplied with all necessary pipe connections. Fitted to wall using 2No. Semi-concealed cast iron brackets in accordance to the manufacturer's **B6: MEDIC BASIN & FITTINGS (SICK BAY)** 

Vitreous china 510 x 420mm semi rounded lavatory basin to comply with SABS 497, in two tap hole configuration fitted with; 2 No. chrome plated Elbow action pillar-tap, with . turn ceramic disc head and blue & Red indicators water applications and flanged backnut, chrome plated waste, chrome plated 32mm standing overflow tube, chrome plated Bottle Trap supplied with all necessary pipe connections. Fixed with concealed wall bracket in accordance to the manufacturer's specifications. Combination of sanitaryware, accessories and general fittings comprising of: Mirror type K2.

 Paper towel dispenser K8 and bin type K3. Soap dispenser type K9. • Splashback comprising 2no. rows of wall tile finish type R5 as per finishes schedule

SINKS:

X1: STAINLESS STEEL SINK Stainless steel 1000 x 457mm inset single end bowl with recessed drainage ledge and folded edges. Bowl to be fitted to kitchen cupboard (cupboard elsewhere measured), Grade 304 (18/10) Stainless Steel sink to comply with SABS 906 fitted with: Approved Sink mixer- wall type, chrome plated swivel Outlet, adjustable and supplied with suitable assesories in accordance to manufacturer's specifications. Sink installation height = 900mm AFFL. X2: STAINLESS STEEL SINK Stainless steel 1500 x 457mm inset double end bowl with recessed drainage ledge and folded edges. Bowl to be fitted to kitchen cupboard (cupboard elsewhere measured), Grade 304 (18/10) Stainless Steel sink to comply with SABS 906 fitted with: Approved Sink mixer- wall tape, with chrome plated overarm

X3: CERAMIC SINK Ceramic firectay 435 x 335 x 180 mm rectangular laboratory sink without overflow, with a centre end waste outlet, fitted to the wall on two semi-concealed brackets supplied with all necessary accessories (all to be acid resistant)

X4: SINGLE WASH TROUGH (inset) & 2 no. TAPS 500mm x 500mm Inset washtrough, manufactured from grade 18/10 SS, stainless steel with radiused internal corners and provision for a 40mm dia. outlet. Fitted with Approved 2No. CP bibtaps - plain extended chrome plated, complete with sliding wall flanges, Un-slotted sink waste with back nut, plug with stirrup, chain tay CP 'P' trap with deep seal and cleaning eve. Rough brass Sink installation height = 900mm AFEL Cut out size 535 x 425mr X5: DOUBLE WASH TROUGH (inset) & 2 no. TAPS

00 x 553 x 260mm Double bowl wall hung washtub manufactured from grade 304 (18/10) SS, radiused internal corners and provision for a 40mm dia. outlet fitted with: Approved 2no wall type bibtaps, with Swivel Outlet, adjustable wall flanges and exposed adjustable connections. CP. Un-slotted sink waste with back nut and plug with stirrup. CP, Double drain black rubber deep seal 'P'-Trap. Sink mounted on 2no. 25mm square SS gallow brackets, front leg and adjustable foot piece at height of 915mm AFFL. SANITARY ACCESSORIES

K1: SS TOILET ROLL HOLDER- 2 ROLL finish, including screws and dowels and all other necessary accessories in accordance to manufacturer's specifications. K2: GLASS MIRROR headed mirror screws

<u>K3: SS WASTE BIN</u> 328W x 826H x 203D Waste bin manufactured From 18/10 Stainless steel, Surface Satin Finish, Material Thickness 1.5mm, including Screws, dowels and all necessary accessories in accordance to manufacturer's specifications K4: SANITARY BIN (PLASTIC) anitary Pedal Bin with capacity of 100 Liners per pack Complete with all necessary accessories and installed in accordance to

manufacturer's specifications. K5: SOAP HOLDER Single semi-recessed ceramic soap dish Complete with all necessary accessories and installed in accordance to manufacturer's specifications.

K6: WALL GRAB RAILS-PARAPLEGIC Stainless steel 914 x 90 x 32mm diameter wall (rear) grab rail, in satin polished finish complete with SS fixing screws and plastic wall plugs. Installed as per manufacturer's instructions. K7: GRAB RAILS (RIGHT/LEFT HAND)-PARAPLEGIC

Stainless steel 1016 x 90 x 32mm diameter right/left hand side toilet grab rail with 450mm high centre flange, in satin polished finish complete with SS fixing screws and plastic wall plugs. Installed as per manufacturer's instructions. K8: PAPER TOWEL DISPENSER 350mmWx365mmHx230mmD tear and dry paper hand towel dispenser in stainless steel. Complete with screws, locking key, and all necessary accessories and nstalled in accordance to manufacturer's specification

K9: SOAP DISPENSER/DISH- WALL MOUNTED 115W x 270H x 110D Stailess steel Hands Free soap dispenser. Complete with screws, locking key, and all necessary accessories and installed in accordance to manufacturer's specifications.

K10: ALUMINIUM COAT HOOKS (Multirack)

with Screws K11: HAND DRYER (Hands free) As per Electrical Engineers specification K12: TOWEL RAIL

architect's drawing

K13: SHOWER CURTAIN RAIL (straight) 20mm dia. standard chromium plated shower curtain rail 1300mm long with flanged ends and screws CP fixing height as per PA's drawing.

# GENERAL FIXTURES

G1: DOOR PROTECTOR 200mm wide uPVC Door Protector manufactured in high impact resistant rigid uPVC (Colour Grey) and cut to suit door width from 3m length, installed strictly in accordance to manufacturer's specifications. Installation height 900mm above FFL, or as specified. G2: PROJECTOR SCREEN Pull down PVC screen size 2440 x 1850mm (viewing area 2340 x 1750mm) with wall-mounted code SC0400 Keystone Brackets Adjustable Set of 2, size 300mm. To be supplied complete with all accessories, and fitted in strict accordance with manufactures instructions. G3: PINBOARD 1500W X 1000H Pinboard size 1000mm H x 1500mm W comprising of laminated soft board core pinning material beaded all round with anodised aluminium channel surround mitred at the corners. To be fitted complete with fixing brackets, screws and wall plugs at 900mm above floor level.

G4: PINBOARD 3000W X 1200H Pinboard size 1200mm H x 3000mm W comprising of laminated soft board core pinning material beaded all round with anodised aluminium channel surround mitred at the corners. To be fitted complete with fixing brackets, screws and wall plugs at 900mm above floor level G5: WINDOW NORMAL BLINDS(vertical fabric) 27 mm vertical deco blinds with anodised aluminium headrail fitted with colour coordinated insert. All runners o be wheeled and fitted with individual clutch mechanism. All runners to be connected by stainless steel links. Tilt mechanism to be operated by a nylon ball chain with a reduction gear inside a fully enclosed

cap. Blinds to be face fixed (fixed over the window opening) by means of concealed type fixing brackets. G6: FLOOR DRAIN Cast iron flat type full-flow outlets size 110 mm diameter with centre bolt, , including connections to downpipes. Co-extruded heavy-duty stainless steel movement joint strip, with polyurethane infill (colour grey). To be installed within the tile surface over the 20mm expansion joints, in accordance to the manufacturer's specifications.

G7: SS FLOOR EXPANSION JOINT COVER **G8: CHALKBOARDS- GREEN SURFACE COLOUR** 

ccordance with the manufacturer's instruction

Vitreous ching 90° outlet WC or equal and approved top inlet closed rim back-to-wall pan. Floor Mounted to comply with SABS 497 & Fitted with "Jazz Thermoset Plastic Seat". Fitted with Concealed Flushina Cistern for WC 6-7 litres adjustable with small discharae valve access pneumatic discharae valve Installed with dual flush ability & complete with all necessary fittings to manufacturer's specification and applicable SABS standards. Flush valve to be fitted with

/itreous china 900 outlet or equal and approved, top inlet closed rim back-to-wall pan to comply with SABS 497. Fitted with Cistern Installed complete with all necessary fittings to manufacturer's specification and applicable SABS standards. Flush valve to be fitted with suitable extension lever.

Vitreous china 900 outlet WC or equal and approved top inlet closed rim back-to-wall pan, Floor Mounted to comply with SABS 497 & Fitted with "Jazz Thermoset Plastic Seat". Fitted with Concealed Flushing Cistern for WC 6-7 litres adjustable with small discharge valve access pneumatic discharge valve Installed with dual flush ability & complete with all necessary fittings to manufacturer's specification and applicable SABS standards. Flush valve to be fitted with

Vitreous china 900 outlet, back inlet pan to comply with SABS 497. Fitted complete with Back inlet exposed flush-valve complete with all necessary fittings as per

approved heavy duty thermoset lid, seat and complete with all necessary fittings as per manufacturer's specifications and applicable SABS standards.

two hanger brackets and fitted with exposed flush-valve, and suitable bottle trap chrome finish as per manufacturer's specifications and applicable SABS

n thick Enamelled steel shower tray size 900x900x160 mm manufactured with anti slip pattern, with rounded internal corners, and 38 mm BSP grated waste

Chrome Plated Bath/shower diverter mixer-wall type with sliding wall flanges and concealed connections adjustable from 178 mm to 203 mm centres. Shower

al Sanitaryware' vitreous china size 560 x 415mm rounded 'Tuscany', OR EQUAL AND APPROVE basin to comply with SABS 497 with single taphole configuration supplied with integrated overflow and chainstay hole through the centre semi-punched supplied with a 'Tuscany' pedestal and fitted with 1No 'Cobra Watertech' 15mm chrome pushbutton demand pillar tap with flanged backnut (code KM2.102) metering tap, 309-32 CP anti-theft plug with spindle, 308

Vitreous china 510 x 420mm semi rounded lavatory basin to comply with SABS 497, in two tap hole configuration fitted with; 2 No. chrome plated Elbow action pillar-tap, with 1/4 turn ceramic disc head and blue & Red indicators water applications and flanaed backnut, chrome plated waste, chrome plated 32 mm standing overflow tube, chrome plated Bottle Trap supplied with all necessary pipe connections. Fixed with concealed wall bracket in accordance to the

ha vanity basin to comply with SABS 497 in one tap hole configuration supplied without overflow and fitted with: 1No, chrome plated tap with flanaed backnut (code KM2.102) metering tap, mounting kit and angle valves 400mm long flexible inlets and chrome plated bottle trap supplied with all necessary pipe connections. Basin mounted on cabinet or vanity slab with silicon sealant between contact areas in strict

us china size 455x290mm wash basin to comply with SABS 497 in 2-tap hole configuration supplied with integrated overflow and chainstay hole with; 2No. pillar taps, chrome plated anti-theft plug with spindle plug, slotted basin waste, chrome plated Bottle Trap, mounting kit and angle valves with 400mm long flexible inlets supplied with all necessary pipe connections. All brackets and fixing accessories in strict accordance to the manufacturer's specifications.

and grout in compliance to manufacturer's specifications and government standard specifications. Installation heights as indicated in the drawings.

swivel Outlet, adjustable wall flanges and supplied with suitable acesories in accordance to manufacturer's specifications. Sink installation height = 900mm AFFL.


Standard stainless steel toilet roll holder (2 roll) 153mm width x 270mm high 275mm depth Toilet Roll Holder manufactured from 18/10 Stainless Steel, surface Satin

6mm thick clear float glass silver-backed mirror, size 450x900mm height with polished bevelled edges 4 times holed for and fixed, with chromium plated dome-

High Aluminium Multi-rack Hat and Coat Hook in multi-track two Hooks Configuration With Anodised Silver Finish Complete

55mm dia. Polished 900mm long towel rail complete with all necessary accessories in accordance to manufacturer's specifications. Installation height as per

1 1000 standard WRITEBOARD or EQUAL & APPROVED vitreous enamelled steel utility school chalkboards wall-mounted size 4800mm x 1140mm high manufactured in accordance with SABS Standard CKS 36/2004 Edition 4 and suitable for Class 1: Heavy Duty applications, as defined therein. Enamel steel Utility chalk board surfaces to be matt and finely structured, olive green in colour (Vitrex Colour Reference - Chalk Board Green LM1797/2), supplied complete with ntegral anodised aluminium chalk rail (ACR), fixing components and secured in position to brickwork. The Chalk boards are to be fixed in position strictly in




TATED DIMENSIONS TO BE READ, NOT TO SCALED FROM THIS

CONTRATORS TO CONFIRM ALL DIMENSIONS ON SITE BEFORE CONSTRUCTION COMMENCES & ANY DISCREPANCY TO BE REPORTED TO THE PROJECT ARCHITECT

FINISHES LEGEND

DRAWING



AUTOCAD PRO JECT NILIMBER LDPW - PROF/16002/E08

## FLOORS:

F1: PORCELAIN TILES - MATT (Corrosive Resistant & Anti-Slippery)

420 x420 11.5mm kilimanjaro floor tiles or similar approved by architects, fixed with adhesive, painted with tinted waterproof jointing compound. Grouting to be grey, tiles should have expansion joint and aluminium edging strip.

#### F2: PORCELAIN TILES -MATT

600 x 600 x10mm thick matt porcelain tile to comply with SABS 1449 laid on approved pattern by an approved specialist to comply with SABS 107 and approved adhesives and grout on screeds With Thickness/Specification in strict compliance to manufacturers instructions and SABS specification. Fittings to include, ribbed angle tiles where there is change of level & Movement Joints of 6mm Wide With Patent Aluminium Movement Joints Strips Consisting Of Synthetic Fibre Inserts Installed At Intervals As Per Manufacturer's Instruction. Colour and pattern to architects approval.

#### F3: CARPET TILES

500mm x 500mm , 100% PFX staple fibre carpet tiles To Comply With SABS 1419 (heavy commercial) consisting of fibres set out on waterproof vinyl backing and to comply with EN 1307 Wear Class 4 (heavy duty), laid with approved adhesive on 30mm thick cement screeds in strict compliance with manufacturer's instructions. Carpet tiles to conform to BS 4790 on fire rating, and DIN 54324 on wira test and ISO body test at less than 2Kv at 25% RH on static electricity. Colour and pattern to architects approval.

### 4: CEMENT SAND SCREED

30mm thick polished cement sand screed with 13mm Stone Nominal aggregate for Topping to comply with SABS 1083 or latest revision for concrete.

#### F5: EXTERIOR MULTI COLOURED CONCRETE INTERLOCKING PAVERS

65mm thick multi-coloured concrete pavers laid on sand bedding to civil/structural engineer's specification in approved pattern and compacted to approval and grouted in strict accordance to manufacturer's specifications. All to be manufactured and installed in strict compliance to SABS 1058 or Latest Revision.

### F6: GRANOLITHIC FINISH

22 mm thick untinted Granolithic finish composed of one part cement, one part fine sand, two parts coarse sand and one part granite tha would pass through a 5mm mesh sieve; laid by specialist in panels not exceeding 10m2. divided with approved brass dividing strips. All to be manufactured and installed in strict compliance to the latest SABS approved standards. Colour, pattern and aggregate size to architects approval.

#### 7: INTERLOCKING PAVERS (RIGID PAVING/VEHICULAR WAYS)

220mm x 197mm x 80 mm thick concrete interlocking pavers, 25 mpa, manufactured to SABS spec 1058, laid on sand bedding to civil/structural engineer's specification to a 'herringbone' pattern to the Architect's approval.

#### F8: SEMI FLEXIBLE VINLY SHEETING (CORROSIVE RESISTANT/ANTI-SLIPPERY)

2.5mm Thick Heavy Traffic Use, Corrosive Resistant & Anti-Slippery Vinyl Sheeting Semi-Flexible To Comply With SABS 586, With Static Dissipative Properties Throughout Thickness, Engineered for ESD or SD (anti-static) Protection Vinyl Sheet, Laid on Self -Levelled Smooth Screed glued with conducive adhesive To SABS 070 or Latest Revision In Accordance To Manufacturer's Instructions And Installed By Approved Specialist. Joints Shall be Welded as Per Manufacturer's Specifications With No more than 2mm Gap. Clean & Polish Floor In Compliance With SABS 1042. Colour To Architect Approval On Sample Presentation. Contractor to provide Certificate of Static Current Conductivity. Contractor to provide Certificate of Static Current Conductivity, Corrosive resistant & Anti-Slippery.

#### F9: GRAVEL FINISH ON SAND LAYER

32mm Gravel On Compacted Sand Layer Base as Per PSE Details Installed in All Duct Chambers Accommodating Sanitary Services.

#### SKIRTING:

1: HARDWOOD OR EQUAL AND APPROVED

"Ex 75mm x 20mm Moulded Hardwood Skirting" to comply with SANS 1099, fixed to walls in long lengths with splayed heading joints and nitred coners with screws and plugs at centres not exceeding 600mm, and fixed with a 19mm x 19mm quadrant beading. The skirting to be anished with 3No. coats of egg shell clear vanish to comply with SABS/SANS 381 type 1.

#### S2: CERAMIC TILE SKIRTING

S3: CEMENT SAND SCREED

600mm wide x 100mm high x 7mm thick matt porcelain tile to comply with SABS 1449 laid with approved adhesives and grout on 22mm nick screeds in strict compliance to manufacturers instructions and SABS specification, with cove base and straight tops. Complete with

corner and top trims. Fittings to include, ribbed angle tiles where there is change of level. Colour and pattern to architects approval.

'5 mm high x 20 mm thick hardened cement sand screed skirting coved at 50 mm dia. to form a continuous joint with the adjoining screec floor finish to PA's approval. All to be manufactured and installed in strict compliance With SABS 1083 or latest revision.

## WALL FINISHES:

R1: FACE BRICK FBX face brick in common running bond to comply with SABS 227 and forming part of the structural work.

R2: EMULSION (PVA) PAINT - FULL HEIGHT no. coats of PVA matt finish emulsion paint to SABS 1586 applied on plastered surface primed and with 1 no. coat undercoat to SABS 6

#### arade1, in accordance to manufacturer's instructions.

R3:ALKYD (ENAMEL) PAINT no. coats matt (egg shell) finish alkyd (enamel) paint to SABS 630, type 2 applied on plastered surfaces with 1 no coat alkali resistant laster primer to SABS 1416 and 1 no. coat undercoat to SABS 681 grade1, in accordance to manufacturer's instructions.

#### R4: GLAZED CERAMIC WALL TILES / ENAMEL PAINT COMBO

ombination of: 600mm wide x 300mm x 7mm thick high glazed ceramic tiles To Specification "R5", laid on 15 mm thick plaster prepared receive wall tiles fixed with approved adhesives and grout in compliance to manufacturer's specifications and government standard pecifications laid from finish floor level to window level AND ENAMEL paint to specification "R3" To Comply with SABS 630 or latest revision upplied from 2100 mm above finished floor level to ceiling height all in strict compliance to manufacturer's instructions. All to be nanufactured and installed in strict compliance to the latest SABS Standards.

#### **R5:CERAMIC WALL TILES – FULL HEIGHT**

600mm x 300mm x 7mm thick high glazed ceramic tiles to Comply with \$AB\$ 22 or Latest revision, laid on 15 mm thick plaster prepared to receive wall tiles fixed with approved adhesives and grout in compliance to manufacturer's specifications and government standard specifications. Tiles to be laid to full ceiling height. All to be manufactured and installed in strict compliance SABS 22 Standard. All to be manufactured and installed in strict compliance SABS 22 Standard.

#### CEILING AND CORNICE:

C1: 9mm GYPSUM BOARDS FLUSH PLASTERED CEILINGS OR EQUAL AND APPROVED

GypCeil Classic" gypsum plasterboard ceilingor EQUAL & APPROVED consisting of 1 layer Gyproc RhinoBoard 9mm (locally manufactured, 30 9001 & 14001 certification, recycled paper content, Ecospecifier listing) fixed to timber brandering installed at maximum 300mm centers sing Gyproc RhinoBoard Sharp Point Grabber Screws 32mm at maximum 150mm centers. Apply . Gyproc RhinoTape to all joints and skim he ceiling using Gyproc RhinoLite.

#### C2: FIBRE CEMENT BOARDS (H-JOINTED)

6.4mm thick GypCeil Prestige S" fibre cement ceiling boards or EQUAL & APPROVED consisting of 1 layer Gyproc RhinoBoard 9 mm (locally nanufactured, ISO 9001 & 14001 certification, recycled paper content, Ecospecifier listing, non-combustible to SANS 10177-5) fixed to EX 38mm x 50mm timber brandering installed at maximum 400mm centres using Gyproc RhinoBoard Sharp Point Grabber Screws 32mm at naximum 150mm centres with all necessary accessories, finished with 3 No. coats of super PVA external quality paint colour to PA's approval. Gyproc RhinoTape to all joints and skim the ceiling using Gyproc RhinoLite.

#### C3: PATENT SUSPENDED ACOUSTIC TILES OR EQUAL AND APPROVED

200mm x 600mm X 15mm Gyproc Celotex Pin Perforated or Fine Fissured OR EQUAL & APPROVED laid into Donn ceiling grid and secured nto place using Donn Hold Down Clips @ 200mm c/c. Donn Wall Angle M6 fixed to the perimeter wall using fixings at 300mm centres. Donn T38 FR Main Tees (0.4mm thickness, Z150 galv. coating, locally manufactured, recycled content, ISO 9001 & 14001 certification) at 1200 entres & Donn T38V (1200 long) Cross Tees at 600 centres. Suspend main tees @ 1200mm c/c using Donn Hanger Strap 19mm suitably fixed o the building structural members. Donn Galvanized Hanger Strap 19mm at maximum 150mm on both sides of the fire notch. All fire otches to be in line. Suspend all full length 1200 Cross Tees at their mid-point using Donn Hanger Strap 19mm suitably fixed to the building structural members. All to comply with latest SANS 803 including all necessary accessories and installed in strict accordance to manufacturer's specifications.

#### C4 EMULSION (PVA) PAINT OR EQUAL AND APPROVED

Emulsion (PVA) Paint on Skimmed Plastered Slab" 3No. coats of PVA emulsion ceiling paint to latest SANS 1586 approved on 6mm thick light veight hemi-hydrate gypsum plaster on concrete slab soffit.

#### **ROOF COVERING AND INSULATION:**

R1: EMBOSSED ROOFING SHEET (TWO SIDES)

Roofing Sheets: 0.58mm Thick concealed fixing roofing sheets manufactured from roll-formed from certified steel


complying with ISQ 550 (3T). The profile shall have three trapezoidal ribs at 203mm centers giving a net cover of 406mm. The rib height shall be 41mm and provide capillary breaks. The male rib shall have spurs at 283mm centers to ensure a positive double interlocking action at side-laps. Each pan shall incorporate two stiffener ribs. Profiled roofsheets to be coated on both sides with "Global Coat" or "Chromadek Colour" and laid on structural timber/steel structure incorporating all necessary accessories such as flashings and eave closers in strict compliance to manufacturer's instructions.


Insulation: SHALL EITHER BE: 1: where there are acoustic ceilings susspeded board, a heavy duty "Aluminium sisalation foil" shall be installed AND 2: where the steel work is exposed, a 50mm "FactoryBoard" manufactured from noncombustible glass fibres and thermo-setting resin binder supplied size 2400mm x 1200mm and 80kg/mÑ and finished with white metalized foil.

Galvanised Steel (GI) Gutter: 150mm Wide x 100mm Deep x 0.6mm Eaves Gutter of Commercial Grade Steel With Class Z275 Galvanising To Comply With SABS 934 or latest Revision Fixed To Painted Fibre Cement Fascia Board Together with standard accessories discharging into Rainwater Downpipes.

Downpipe: 110 x110 x 0.6mm Thick Commercial Grade Galvanised Steel Sheet With Class Z275 Galvanising To Comply With SABS 934 or atest Revision to or built into walls or cast in concrete columns fixed to brickwork or steel including brackets and self-taping screws To Manufacturer Installation Instructions

Fascia board: 250 x 10 mm Fibre- Cement Fascia/Barge Board, Screw Fixed To Truss Ends & Counter Batten With Countersunk Brass Screws. Prepare & Apply One Universal Undercoat & Two Coats Super Acrylic P.V.A.





Vitreous ching 90° outlet WC or equal and approved top inlet closed rim back-to-wall pan. Floor Mounted to comply with SABS 497 & Fitted with "Jazz Thermoset Plastic Seat". Fitted with Concealed Flushina Cistern for WC 6-7 litres adjustable with small discharae valve access pneumatic discharae valve Installed with dual flush ability & complete with all necessary fittings to manufacturer's specification and applicable SABS standards. Flush valve to be fitted with

reous china 900 outlet or equal and approved, top inlet closed rim back-to-wall pan to comply with SABS 497. Fitted with Cistern Installed complete with all necessary fittings to manufacturer's specification and applicable SABS standards. Flush valve to be fitted with suitable extension lever.

Vitreous china 90o outlet WC or equal and approved top inlet closed rim back-to-wall pan, Floor Mounted to comply with SABS 497 & Fitted with "Jazz Thermoset Plastic Seat". Fitted with Concealed Flushing Cistern for WC 6-7 litres adjustable with small discharge valve access pneumatic discharge valve Installed with dual flush ability & complete with all necessary fittings to manufacturer's specification and applicable SABS standards. Flush valve to be fitted with

Vitreous china 900 outlet, back inlet pan to comply with SABS 497. Fitted complete with Back inlet exposed flush-valve complete with all necessary fittings as per

approved heavy duty thermoset lid, seat and complete with all necessary fittings as per manufacturer's specifications and applicable SABS standards.

two hanger brackets and fitted with exposed flush-valve, and suitable bottle trap chrome finish as per manufacturer's specifications and applicable SABS

• Chrome Plated Bath/shower diverter mixer-wall type with sliding wall flanges and concealed connections adjustable from 178 mm to 203 mm centres. Shower

al Sanitaryware' vitreous china size 560 x 415mm rounded 'Tuscany', OR EQUAL AND APPROVE basin to comply with SABS 497 with single taphole configuration supplied with integrated overflow and chainstay hole through the centre semi-punched supplied with a 'Tuscany' pedestal and fitted with 1No 'Cobra Watertech' 15mm chrome pushbutton demand pillar tap with flanged backnut (code KM2.102) metering tap, 309-32 CP anti-theft plug with spindle, 308

Vitreous china 510 x 420mm semi rounded lavatory basin to comply with SABS 497, in two tap hole configuration fitted with; 2 No. chrome plated Elbow action pillar-tap, with 1/4 turn ceramic disc head and blue & Red indicators water applications and flanaed backnut, chrome plated waste, chrome plated 32 mm standing overflow tube, chrome plated Bottle Trap supplied with all necessary pipe connections. Fixed with concealed wall bracket in accordance to the

ing vanity basin to comply with SABS 497 in one tap hole configuration supplied without overflow and fitted with: 1No. chrome plated tap with flanged backnut (code KM2.102) metering tap, mounting kit and angle valves 400mm long flexible inlets and chrome plated bottle trap supplied with all necessary pipe connections. Basin mounted on cabinet or vanity slab with silicon sealant between contact areas in strict

is china size 455x290mm wash basin to comply with SABS 497 in 2-tap hole configuration supplied with integrated overflow and chainstay hole with; 2No pillar taps, chrome plated anti-theft plug with spindle plug, slotted basin waste, chrome plated Bottle Trap, mounting kit and angle valves with 400mm long flexible inlets supplied with all necessary pipe connections. All brackets and fixing accessories in strict accordance to the manufacturer's specifications.

Ceramic fire clay 560x405mm rectangular heavy duty basin in one taphole configuration to comply with SABS 497 and RHS hole plugged and fitted with; 1No. pillar tap, Chrome Plated anti-theft plug with spindle plug, slotted basin waste, chrome plated Bottle Trap, mounting kit and angle valves with 400mm long flexible inlets supplied with all necessary pipe connections. Fitted to wall using 2No. Semi-concealed cast iron brackets in accordance to the manufacturer's

Vitreous china 510 x 420mm semi rounded lavatory basin to comply with \$AB\$ 497, in two tap hole configuration fitted with; 2 No.chrome plated Elbow action pillar-tap, with . turn ceramic disc head and blue & Red indicators water applications and flanged backnut, chrome plated waste, chrome plated 32mm standing overflow tube, chrome plated Bottle Trap supplied with all necessary pipe connections. Fixed with concealed wall bracket in accordance to the

and grout in compliance to manufacturer's specifications and government standard specifications. Installation heights as indicated in the drawings.

Stainless steel 1000 x 457mm inset single end bowl with recessed drainage ledge and folded edges. Bowl to be fitted to kitchen cupboard (cupboard elsewhere measured), Grade 304 (18/10) Stainless Steel sink to comply with SABS 906 fitted with: Approved Sink mixer- wall type, chrome plated swivel Outlet, adjustable and supplied with suitable assessories in accordance to manufacturer's specifications. Sink installation height = 900mm AFFL.

Stainless steel 1500 x 457mm inset double end bowl with recessed drainage ledge and folded edges. Bowl to be fitted to kitchen cupboard (cupboard elsewhere measured), Grade 304 (18/10) Stainless Steel sink to comply with SABS 906 fitted with: Approved Sink mixer- wall tape, with chrome plated overarm swivel Outlet, adjustable wall flanges and supplied with suitable acesories in accordance to manufacturer's specifications. Sink installation height = 900mm AFFL.

Ceramic fireclay 435 x 335 x 180 mm rectangular laboratory sink without overflow. with a centre end waste outlet, fitted to the wall on two semi-concealed

500mm x 500mm Inset washtrough, manufactured from grade 18/10 SS, stainless steel with radiused internal corners and provision for a 40mm dia. outlet. Fitted with Approved 2No. CP bibtaps – plain extended chrome plated, complete with sliding wall flanges, Un-slotted sink waste with back nut, plug with stirrup, chain I stay, CP, 'P' frap, with deep seal and cleaning eye. Rough brass. Sink installation height = 900mm AFFL. Cut out size 535 x 425mr

3 x 260mm Double bowl wall hung washtub manufactured from grade 304 (18/10) SS, radiused internal corners and provision for a 40mm dia. outlet fitted with: Approved 2no wall type bibtaps, with Swivel Outlet, adjustable wall flanges and exposed adjustable connections. CP. Un-slotted sink waste with back nut and plug with stirrup. CP, Double drain black rubber deep seal 'P'-Trap. Sink mounted on 2no. 25mm square SS gallow brackets, front leg and adjustable foot

Standard stainless steel toilet roll holder (2 roll) 153mm width x 270mm high 275mm depth Toilet Roll Holder manufactured from 18/10 Stainless Steel, surface Satin

amm thick clear float glass silver-backed mirror, size 450x900mm height with polished bevelled edges 4 times holed for and fixed, with chromium plated dome-

328W x 826H x 203D Waste bin manufactured From 18/10 Stainless steel, Surface Satin Finish, Material Thickness 1.5mm, including Screws, dowels and all necessary

nitary Pedal Bin with capacity of 100 Liners per pack Complete with all necessary accessories and installed in accordance to

Single semi-recessed ceramic soap dish Complete with all necessary accessories and installed in accordance to manufacturer's specifications.

350mmWx365mmHx230mmD tear and dry paper hand towel dispenser in stainless steel. Complete with screws, locking key, and all necessary accessories and

High Aluminium Multi-rack Hat and Coat Hook in multi-track two Hooks Configuration With Anodised Silver Finish Complete

55mm dia. Polished 900mm long towel rail complete with all necessary accessories in accordance to manufacturer's specifications. Installation height as per

200mm wide uPVC Door Protector manufactured in high impact resistant rigid uPVC (Colour Grey) and cut to suit door width from 3m length, installed strictly in

Pull down PVC screen size 2440 x 1850mm (viewing area 2340 x 1750mm) with wall-mounted code SC0400 Keystone Brackets Adjustable Set of 2, size 300mm. To


Pinboard size 1000mm H x 1500mm W comprising of laminated soft board core pinning material beaded all round with anodised aluminium channel surround

Pinboard size 1200mm H x 3000mm W comprising of laminated soft board core pinning material beaded all round with anodised aluminium channel surround

27 mm vertical deco blinds with anodised aluminium headrail fitted with colour coordinated insert. All runners o be wheeled and fitted with individual clutch mechanism. All runners to be connected by stainless steel links. Tilt mechanism to be operated by a nylon ball chain with a reduction gear inside a fully enclosed

Co-extruded heavy-duty stainless steel movement joint strip, with polyurethane infill (colour grey). To be installed within the tile surface over the 20mm expansion

1 1000 standard WRITEBOARD or EQUAL & APPROVED vitreous enamelled steel utility school chalkboards wall-mounted size 4800mm x 1140mm high manufactured in accordance with SABS Standard CKS 36/2004 Edition 4 and suitable for Class 1: Heavy Duty applications, as defined therein. Enamel steel Utility chalk board surfaces to be matt and finely structured, olive green in colour (Vitrex Colour Reference - Chalk Board Green LM1797/2), supplied complete with ntegral anodised aluminium chalk rail (ACR), fixing components and secured in position to brickwork. The Chalk boards are to be fixed in position strictly in



NEW FIXTURES & FITTING TO BE INSTALLED ITEMS IN RED AND (OR) DASHED LINES ARE TO BE REPAIRED AND (OR REPLACED)

ALL DIMENSIONS ARE IN MILLIMETERS UNLESS OTHERWISE TATED

DIMENSIONS TO BE READ, NOT TO SCALED FROM THIS DRAWING

CONTRATORS TO CONFIRM ALL DIMENSIONS ON SITE BEFORE CONSTRUCTION COMMENCES & ANY DISCREPANCY TO BE REPORTED TO THE PROJECT ARCHITECT

FINISHES LEGEND



	AUTOCAD	FILE
SIZE	PROJECT NUMBER	REV
Al	LDPW - PROF/16002/ <mark>E08</mark>	0

#### FLOORS:

F1: PORCELAIN TILES - MATT (Corrosive Resistant & Anti-Slippery)

420 x420 11.5mm kilimanjaro floor tiles or similar approved by architects, fixed with adhesive, painted with tinted waterproof jointing compound. Grouting to be grey, tiles should have expansion joint and aluminium edging strip.

#### F2: PORCELAIN TILES -MATT

600 x 600 x10mm thick matt porcelain tile to comply with SABS 1449 laid on approved pattern by an approved specialist to comply with SABS 107 and approved adhesives and grout on screeds With Thickness/Specification in strict compliance to manufacturers instructions and SABS specification. Fittings to include, ribbed angle tiles where there is change of level & Movement Joints of 6mm Wide With Patent Aluminium Movement Joints Strips Consisting Of Synthetic Fibre Inserts Installed At Intervals As Per Manufacturer's Instruction. Colour and pattern to architects approval.

#### F3: CARPET TILES

500mm x 500mm , 100% PFX staple fibre carpet files To Comply With SABS 1419 (heavy commercial) consisting of fibres set out on vaterproof vinyl backing and to comply with EN 1307 Wear Class 4 (heavy duty), laid with approved adhesive on 30mm thick cement creeds in strict compliance with manufacturer's instructions. Carpet tiles to conform to BS 4790 on fire rating, and DIN 54324 on wira test and ISO body test at less than 2Kv at 25% RH on static electricity. Colour and pattern to architects approval.

#### 4: CEMENT SAND SCREED

30mm thick polished cement sand screed with 13mm Stone Nominal aggregate for Topping to comply with SABS 1083 or latest revision for concrete.

#### **F5: EXTERIOR MULTI COLOURED CONCRETE INTERLOCKING PAVERS**

65mm thick multi-coloured concrete pavers laid on sand bedding to civil/structural engineer's specification in approved pattern and compacted to approval and grouted in strict accordance to manufacturer's specifications. All to be manufactured and installed in strict compliance to SABS 1058 or Latest Revision.

### F6: GRANOLITHIC FINISH

22 mm thick untinted Granolithic finish composed of one part cement, one part fine sand, two parts coarse sand and one part granite that would pass through a 5mm mesh sieve; laid by specialist in panels not exceeding 10m2. divided with approved brass dividing strips. All to be manufactured and installed in strict compliance to the latest SABS approved standards. Colour, pattern and aggregate size to architects approval.

#### 7: INTERLOCKING PAVERS (RIGID PAVING/VEHICULAR WAYS)

220mm x 197mm x 80 mm thick concrete interlocking pavers, 25 mpa, manufactured to SABS spec 1058, laid on sand bedding to civil/structural engineer's specification to a 'herringbone' pattern to the Architect's approval.

#### F8: SEMI FLEXIBLE VINLY SHEETING (CORROSIVE RESISTANT/ANTI-SLIPPERY)

2.5mm Thick Heavy Traffic Use, Corrosive Resistant & Anti-Slippery Vinyl Sheeting Semi-Flexible To Comply With SABS 586, With Static Dissipative Properties Throughout Thickness, Engineered for ESD or SD (anti-static) Protection Vinyl Sheet, Laid on Self -Levelled Smooth Screed glued with conducive adhesive To SABS 070 or Latest Revision In Accordance To Manufacturer's Instructions And Installed By Approved Specialist. Joints Shall be Welded as Per Manufacturer's Specifications With No more than 2mm Gap. Clean & Polish Floor In Compliance With SABS 1042. Colour To Architect Approval On Sample Presentation. Contractor to provide Certificate of Static Current Conductivity. Contractor to provide Certificate of Static Current Conductivity, Corrosive resistant & Anti-Slippery.

#### F9: GRAVEL FINISH ON SAND LAYER

32mm Gravel On Compacted Sand Layer Base as Per PSE Details Installed in All Duct Chambers Accommodating Sanitary Services.

#### SKIRTING:

S1: HARDWOOD OR EQUAL AND APPROVED

"Ex 75mm x 20mm Moulded Hardwood Skirting" to comply with SANS 1099, fixed to walls in long lengths with splayed heading joints and nitred coners with screws and plugs at centres not exceeding 600mm , and fixed with a 19mm x 19mm quadrant beading. The skirting to be anished with 3No. coats of egg shell clear vanish to comply with SABS/SANS 381 type 1.

#### S2: CERAMIC TILE SKIRTING

600mm wide x 100mm high x 7mm thick matt porcelain tile to comply with SABS 1449 laid with approved adhesives and grout on 22mm nick screeds in strict compliance to manufacturers instructions and SABS specification, with cove base and straight tops. Complete with corner and top trims. Fittings to include, ribbed angle tiles where there is change of level. Colour and pattern to architects approval.

#### S3: CEMENT SAND SCREED

5 mm high x 20 mm thick hardened cement sand screed skirting coved at 50 mm dia. to form a continuous joint with the adjoining screed floor finish to PA's approval. All to be manufactured and installed in strict compliance With SABS 1083 or latest revision.

### WALL FINISHES:

R1: FACE BRICK FBX face brick in common running bond to comply with SABS 227 and forming part of the structural work.

R2: EMULSION (PVA) PAINT - FULL HEIGHT no. coats of PVA matt finish emulsion paint to SABS 1586 applied on plastered surface primed and with 1 no. coat undercoat to SABS 68

#### grade1, in accordance to manufacturer's instructions.

R3:ALKYD (ENAMEL) PAINT no. coats matt (egg shell) finish alkyd (enamel) paint to SABS 630, type 2 applied on plastered surfaces with 1 no coat alkali resistant laster primer to SABS 1416 and 1 no. coat undercoat to SABS 681 grade1, in accordance to manufacturer's instructions.

#### R4: GLAZED CERAMIC WALL TILES / ENAMEL PAINT COMBO

ombination of; 600mm wide x 300mm x 7mm thick high glazed ceramic tiles To Specification "R5", laid on 15 mm thick plaster prepared receive wall tiles fixed with approved adhesives and grout in compliance to manufacturer's specifications and government standard pecifications laid from finish floor level to window level AND ENAMEL paint to specification "R3" To Comply with SABS 630 or latest revision upplied from 2100 mm above finished floor level to ceiling height all in strict compliance to manufacturer's instructions. All to be nanufactured and installed in strict compliance to the latest SABS Standards.

#### **R5:CERAMIC WALL TILES – FULL HEIGHT**

600mm x 300mm x 7mm thick high glazed ceramic tiles to Comply with SABS 22 or Latest revision, laid on 15 mm thick plaster prepared to receive wall tiles fixed with approved adhesives and grout in compliance to manufacturer's specifications and government standard specifications. Tiles to be laid to full ceiling height. All to be manufactured and installed in strict compliance SABS 22 Standard. All to be nanufactured and installed in strict compliance SABS 22 Standard.

#### **CEILING AND CORNICE:**

C1: 9mm GYPSUM BOARDS FLUSH PLASTERED CEILINGS OR EQUAL AND APPROVED

GypCeil Classic" gypsum plasterboard ceilingor EQUAL & APPROVED consisting of 1 layer Gyproc RhinoBoard 9mm (locally manufactured, 50 9001 & 14001 certification, recycled paper content, Ecospecifier listing) fixed to timber brandering installed at maximum 300mm centers sing Gyproc RhinoBoard Sharp Point Grabber Screws 32mm at maximum 150mm centers. Apply . Gyproc RhinoTape to all joints and skim he ceiling using Gyproc RhinoLite.

#### C2: FIBRE CEMENT BOARDS (H-JOINTED)

6.4mm thick GypCeil Prestige S" fibre cement ceiling boards or EQUAL & APPROVED consisting of 1 layer Gyproc RhinoBoard 9 mm (locally nanufactured, ISO 9001 & 14001 certification, recycled paper content, Ecospecifier listing, non-combustible to SANS 10177-5) fixed to EX 38mm x 50mm timber brandering installed at maximum 400mm centres using Gyproc RhinoBoard Sharp Point Grabber Screws 32mm at naximum 150mm centres with all necessary accessories, finished with 3 No. coats of super PVA external quality paint colour to PA's approval. Gyproc RhinoTape to all joints and skim the ceiling using Gyproc RhinoLite.

#### C3: PATENT SUSPENDED ACOUSTIC TILES OR EQUAL AND APPROVED

200mm x 600mm X 15mm Gyproc Celotex Pin Perforated or Fine Fissured OR EQUAL & APPROVED laid into Donn ceiling grid and secured nto place using Donn Hold Down Clips @ 200mm c/c. Donn Wall Angle M6 fixed to the perimeter wall using fixings at 300mm centres. Donn T38 FR Main Tees (0.4mm thickness, Z150 galv. coating, locally manufactured, recycled content, ISO 9001 & 14001 certification) at 1200 entres & Donn T38V (1200 long) Cross Tees at 600 centres. Suspend main tees @ 1200mm c/c using Donn Hanger Strap 19mm suitably fixed o the building structural members. Donn Galvanized Hanger Strap 19mm at maximum 150mm on both sides of the fire notch. All fire otches to be in line. Suspend all full length 1200 Cross Tees at their mid-point using Donn Hanger Strap 19mm suitably fixed to the building structural members. All to comply with latest SANS 803 including all necessary accessories and installed in strict accordance to nanufacturer's specifications.

#### C4 EMULSION (PVA) PAINT OR EQUAL AND APPROVED

Emulsion (PVA) Paint on Skimmed Plastered Slab" 3No. coats of PVA emulsion ceiling paint to latest SANS 1586 approved on 6mm thick light veight hemi-hydrate gypsum plaster on concrete slab soffit.

#### **ROOF COVERING AND INSULATION:**

R1: EMBOSSED ROOFING SHEET (TWO SIDES)

Roofing Sheets: 0.58mm Thick concealed fixing roofing sheets manufactured from roll-formed from certified steel complying with ISQ 550 (31). The profile shall have three trapezoidal ribs at 203mm centers giving a net cover of 406mm. The rib height shall


be 41mm and provide capillary breaks. The male rib shall have spurs at 283mm centers to ensure a positive double interlocking action at side-laps. Each pan shall incorporate two stiffener ribs. Profiled roofsheets to be coated on both sides with "Global Coat" or "Chromadek Colour" and laid on structural timber/steel structure incorporating all necessary accessories such as flashings and eave closers in strict compliance to manufacturer's instructions.


Insulation: SHALL EITHER BE: 1: where there are acoustic ceilings susspeded board, a heavy duty "Aluminium sisalation foil" shall be installed AND 2: where the steel work is exposed, a 50mm "FactoryBoard" manufactured from noncombustible glass fibres and thermo-setting resin binder supplied size 2400mm x 1200mm and 80kg/mÑ and finished with white metalized foil.

Galvanised Steel (GI) Gutter: 150mm Wide x 100mm Deep x 0.6mm Eaves Gutter of Commercial Grade Steel With Class Z275 Galvanising To Comply With SABS 934 or latest Revision Fixed To Painted Fibre Cement Fascia Board Together with standard accessories discharging into ainwater Downpipes.

Downpipe: 110 x110 x 0.6mm Thick Commercial Grade Galvanised Steel Sheet With Class Z275 Galvanising To Comply With SABS 934 or atest Revision to or built into walls or cast in concrete columns fixed to brickwork or steel including brackets and self-taping screws To Manufacturer Installation Instructions.

Fascia board: 250 x 10 mm Fibre- Cement Fascia/Barge Board, Screw Fixed To Truss Ends & Counter Batten With Countersunk Brass Screws. Prepare & Apply One Universal Undercoat & Two Coats Super Acrylic P.V.A.





# **SANITARY SCHEDULE** WC'S URINALS & SHOWER Z1: CERAMIC STANDARD WC (CC)- CONCEALED CISTERN blank flush plate Z2: CERAMIC PARAPLEGIC WC **Z3: CERAMIC PARAPLEGIC WC (**CC)- CONCEALED CISTERN suitable extension lever, blank flush plate & offset push button for paraplegic access Z4: CERAMIC STANDARD WC (BACK INLET) manufacturer's specifications and applicable SABS standards. Flush valve to be fitted with suitable extension lever. **Z5: CERAMIC STANDARD WC (CC)** ous china 900 outlet, back inlet pan to comply with SABS 497. Fitted complete with matching 7 litre pushbutton top dual flush cistern fitted with quality Z6: CERAMIC WALL HUNG URINAL Vitreous china size 415x315x275 mm wall hang bowl urinal to comply with \$AB\$ 497. Supplied with suitable 38mmCP domical grating, CP top inlet spreader and Sol: SHOWER 2mm thick Enamelled steel shower tray size 900x900x160 mm manufactured with anti slip pattern, with rounded internal corners, and 38 mm BSP grated waste fitting in corner position fitted with Shower set and complying with SABS 226 comprising of approved: · Glazed Shower Cubicle with access door as per standard supply from manufacturer and sized to fit space configuration Overhead shower arm with wall flange Chrome Plated Shower Head with ball jointed connector tray to be recessed 50 mm into a 100mm high concrete plinth with exposed plinth face tiled. WASH-HAND BASIN B1: WHB & MIXER TAP basin waste, 365/40 CP Bottle Trap, mounting kit and angle valves. **B2: DISABLED BASIN** manufacturer's specifications. **B3: WHITE GLAZED PORCELAIN WHB (VANITY)** accordance to manufacture's specifications B4: SMALL BASIN & 2 TAPSTRAY & SHOWER SET (FOR WORKSHOPS)

<u>B5: H/DUTY BASIN & 1No. TAP (FOR LABS)</u> Ceramic fire clay 560x405mm rectangular heavy duty basin in one taphole configuration to comply with SABS 497 and RHS hole plugged and fitted with;1No. pillar tap, Chrome Plated anti-theft plug with spindle plug, slotted basin waste, chrome plated Bottle Trap, mounting kit and angle valves with 400mm long flexible inlets supplied with all necessary pipe connections. Fitted to wall using 2No. Semi-concealed cast iron brackets in accordance to the manufacturer's **B6: MEDIC BASIN & FITTINGS (SICK BAY)** Vitreous china 510 x 420mm semi rounded lavatory basin to comply with SABS 497, in two tap hole configuration fitted with; 2 No. chrome plated Elbow action pillar-tap, with . turn ceramic disc head and blue & Red indicators water applications and flanged backnut, chrome plated waste, chrome plated 32mm standing overflow tube, chrome plated Bottle Trap supplied with all necessary pipe connections. Fixed with concealed wall bracket in accordance to the manufacturer's specifications. Combination of sanitaryware, accessories and general fittings comprising of: Mirror type K2. Paper towel dispenser K8 and bin type K3. Soap dispenser type K9. • Splashback comprising 2no. rows of wall tile finish type R5 as per finishes schedule and grout in compliance to manufacturer's specifications and government standard specifications. Installation heights as indicated in the drawings. SINKS: X1: STAINLESS STEEL SINK

and supplied with suitable assessories in accordance to manufacturer's specifications. Sink installation height = 900mm AFFL. X2: STAINLESS STEEL SINK X3: CERAMIC SINK prackets supplied with all necessary accessories (all to be acid resistant) X4: SINGLE WASH TROUGH (inset) & 2 no. TAPS

with Approved 2No. CP bibtaps - plain extended chrome plated, complete with sliding wall flanges, Un-slotted sink waste with back nut, plug with stirrup, chain l stav. CP. 'P' trap, with deep seal and cleaning eve. Rough brass. Sink installation height = 900mm AEEL. Cut out size 535 x 425m. X5: DOUBLE WASH TROUGH (inset) & 2 no. TAPS 200 x 553 x 260mm Double bowl wall hung washtub manufactured from grade 304 (18/10) SS, radiused internal corners and provision for a 40mm dia. outlet, fitted with: Approved 2no wall type bibtaps, with Swivel Outlet, adjustable wall flanges and exposed adjustable connections. CP. Un-slotted sink waste with back nut and plug with stirrup. CP, Double drain black rubber deep seal 'P'-Trap. Sink mounted on 2no. 25mm square SS gallow brackets, front leg and adjustable foot piece at height of 915mm AFFL. SANITARY ACCESSORIES

K1: SS TOILET ROLL HOLDER- 2 ROLL finish, including screws and dowels and all other necessary accessories in accordance to manufacturer's specifications. K2: GLASS MIRROR headed mirror screws K3: SS WASTE BIN

328W x 826H x 203D Waste bin manufactured From 18/10 Stainless steel, Surface Satin Finish, Material Thickness 1.5mm, including Screws, dowels and all necessary accessories in accordance to manufacturer's specifications K4: SANITARY BIN (PLASTIC) nitary Pedal Bin with capacity of 100 Liners per pack Complete with all necessary accessories and installed in accordance to manufacturer's specifications. K5: SOAP HOLDER

Single semi-recessed ceramic soap dish Complete with all necessary accessories and installed in accordance to manufacturer's specifications. K6: WALL GRAB RAILS-PARAPLEGIC Stainless steel 914 x 90 x 32mm diameter wall (rear) grab rail, in satin polished finish complete with SS fixing screws and plastic wall plugs. Installed as per manufacturer's instructions. K7: GRAB RAILS (RIGHT/LEFT HAND)-PARAPLEGIC Stainless steel 1016 x 90 x 32mm diameter right/left hand side toilet grab rail with 450mm high centre flange, in satin polished finish complete with SS fixing screws and plastic wall plugs. Installed as per manufacturer's instructions.

K8: PAPER TOWEL DISPENSER installed in accordance to manufacturer's specification

K9: SOAP DISPENSER/DISH- WALL MOUNTED 115W x 270H x 110D Stailess steel Hands Free soap dispenser. Complete with screws, locking key, and all necessary accessories and installed in accordance to manufacturer's specifications.

K10: ALUMINIUM COAT HOOKS (Multirack) with Screws

K11: HAND DRYER (Hands free) As per Electrical Engineers specification K12: TOWEL RAIL

architect's drawing

K13: SHOWER CURTAIN RAIL (straight) 20mm dia. standard chromium plated shower curtain rail 1300mm long with flanged ends and screws CP fixing height as per PA's drawing.

# GENERAL FIXTURES

G1: DOOR PROTECTOR 200mm wide uPVC Door Protector manufactured in high impact resistant rigid uPVC (Colour Grey) and cut to suit door width from 3m length, installed strictly in accordance to manufacturer's specifications. Installation height 900mm above FFL, or as specified. G2: PROJECTOR SCREEN Pull down PVC screen size 2440 x 1850mm (viewing area 2340 x 1750mm) with wall-mounted code SC0400 Keystone Brackets Adjustable Set of 2, size 300mm. To be supplied complete with all accessories, and fitted in strict accordance with manufactures instructions. G3: PINBOARD 1500W X 1000H Pinboard size 1000mm H x 1500mm W comprising of laminated soft board core pinning material beaded all round with anodised aluminium channel surround mitred at the corners. To be fitted complete with fixing brackets, screws and wall plugs at 900mm above floor level.

G4: PINBOARD 3000W X 1200H Vinboard size 1200mm H x 3000mm W comprising of laminated soft board core pinning material beaded all round with anodised aluminium channel surround mitred at the corners. To be fitted complete with fixing brackets, screws and wall plugs at 900mm above floor level G5: WINDOW NORMAL BLINDS(vertical fabric) 27 mm vertical deco blinds with anodised aluminium headrail fitted with colour coordinated insert. All runners o be wheeled and fitted with individual clutch mechanism. All runners to be connected by stainless steel links. Tilt mechanism to be operated by a nylon ball chain with a reduction gear inside a fully enclosed

cap. Blinds to be face fixed (fixed over the window opening) by means of concealed type fixing brackets. G6: FLOOR DRAIN Cast iron flat type full-flow outlets size 110 mm diameter with centre bolt, , including connections to downpipes. G7: SS FLOOR EXPANSION JOINT COVER Co-extruded heavy-duty stainless steel movement joint strip, with polyurethane infill (colour grey). To be installed within the tile surface over the 20mm expansion joints, in accordance to the manufacturer's specifications.

G8: CHALKBOARDS- GREEN SURFACE COLOUR

ccordance with the manufacturer's instruction

Vitreous china 90° outlet WC or eaual and approved top inlet closed rim back-to-wall pan, Floor Mounted to comply with SABS 497 & Fitted with "Jazz Thermoset Plastic Seat". Fitted with Concealed Flushina Cistern for WC 6-7 litres adjustable with small discharae valve access pneumatic discharae valve Installed with dual flush ability & complete with all necessary fittings to manufacturer's specification and applicable SABS standards. Flush valve to be fitted with

/itreous china 900 outlet or equal and approved, top inlet closed rim back-to-wall pan to comply with SABS 497. Fitted with Cistern Installed complete with all necessary fittings to manufacturer's specification and applicable SABS standards. Flush valve to be fitted with suitable extension lever.

Vitreous china 900 outlet WC or equal and approved top inlet closed rim back-to-wall pan, Floor Mounted to comply with SABS 497 & Fitted with "Jazz Thermoset Plastic Seat". Fitted with Concealed Flushing Cistern for WC 6-7 litres adjustable with small discharge valve access pneumatic discharge valve Installed with dual flush ability & complete with all necessary fittings to manufacturer's specification and applicable SABS standards. Flush valve to be fitted with

Vitreous china 900 outlet, back inlet pan to comply with SABS 497. Fitted complete with Back inlet exposed flush-valve complete with all necessary fittings as per

approved heavy duty thermoset lid, seat and complete with all necessary fittings as per manufacturer's specifications and applicable SABS standards.

two hanger brackets and fitted with exposed flush-valve, and suitable bottle trap chrome finish as per manufacturer's specifications and applicable SABS

Chrome Plated Bath/shower diverter mixer-wall type with sliding wall flanges and concealed connections adjustable from 178 mm to 203 mm centres. Shower

al Sanitaryware' vitreous china size 560 x 415mm rounded 'Tuscany', OR EQUAL AND APPROVE basin to comply with SABS 497 with single taphole configuration supplied with integrated overflow and chainstay hole through the centre semi-punched supplied with a 'Tuscany' pedestal and fitted with 1No 'Cobra Watertech' 15mm chrome pushbutton demand pillar tap with flanged backnut (code KM2.102) metering tap, 309-32 CP anti-theft plug with spindle, 308

Vitreous china 510 x 420mm semi rounded lavatory basin to comply with SABS 497, in two tap hole configuration fitted with; 2 No.chrome plated Elbow action pillar-tap, with ¼ turn ceramic disc head and blue & Red indicators water applications and flanged backnut, chrome plated waste, chrome plated 32 mm standing overflow tube, chrome plated Bottle Trap supplied with all necessary pipe connections. Fixed with concealed wall bracket in accordance to the

ning vanity basin to comply with SABS 497 in one tap hole configuration supplied without overflow and fitted with: 1No. chrome plated tap with flanged backnut (code KM2.102) metering tap, mounting kit and angle valves 400mm long flexible inlets and chrome plated bottle trap supplied with all necessary pipe connections. Basin mounted on cabinet or vanity slab with silicon sealant between contact greas in strict

ous china size 455x290mm wash basin to comply with SABS 497 in 2-tap hole configuration supplied with integrated overflow and chainstay hole with; 2No. pillar taps, chrome plated anti-theft plug with spindle plug, slotted basin waste, chrome plated Bottle Trap, mounting kit and angle valves with 400mm long flexible inlets supplied with all necessary pipe connections. All brackets and fixing accessories in strict accordance to the manufacturer's specifications.

Stainless steel 1000 x 457mm inset single end bowl with recessed drainage ledge and folded edges. Bowl to be fitted to kitchen cupboard (cupboard elsewhere measured), Grade 304 (18/10) Stainless Steel sink to comply with SABS 906 fitted with: Approved Sink mixer- wall type, chrome plated swivel Outlet, adjustable

Stainless steel 1500 x 457mm inset double end bowl with recessed drainage ledge and folded edges. Bowl to be fitted to kitchen cupboard (cupboard elsewhere measured), Grade 304 (18/10) Stainless Steel sink to comply with SABS 906 fitted with: Approved Sink mixer- wall tape, with chrome plated overarm swivel Outlet, adjustable wall flanges and supplied with suitable acesories in accordance to manufacturer's specifications. Sink installation height = 900mm AFFL.

Ceramic fireclay 435 x 335 x 180 mm rectangular laboratory sink without overflow, with a centre end waste outlet, fitted to the wall on two semi-concealed

500mm x 500mm Inset washtrough, manufactured from grade 18/10 SS, stainless steel with radiused internal corners and provision for a 40mm dia. outlet. Fitted

Standard stainless steel toilet roll holder (2 roll) 153mm width x 270mm hiah 275mm depth Toilet Roll Holder manufactured from 18/10 Stainless Steel, surface Satin


6mm thick clear float glass silver-backed mirror, size 450x900mm height with polished bevelled edges 4 times holed for and fixed, with chromium plated dome

350mmWx365mmHx230mmD tear and dry paper hand towel dispenser in stainless steel. Complete with screws, locking key, and all necessary accessories and

High Aluminium Multi-rack Hat and Coat Hook in multi-track two Hooks Configuration With Anodised Silver Finish Complete

55mm dia. Polished 900mm long towel rail complete with all necessary accessories in accordance to manufacturer's specifications. Installation height as per

1 1000 standard WRITEBOARD or EQUAL & APPROVED vitreous enamelled steel utility school chalkboards wall-mounted size 4800mm x 1140mm high manufactured in accordance with SABS Standard CKS 36/2004 Edition 4 and suitable for Class 1: Heavy Duty applications, as defined therein. Enamel steel Utility chalk board surfaces to be matt and finely structured, olive green in colour (Vitrex Colour Reference - Chalk Board Green LM1797/2), supplied complete with ntegral anodised aluminium chalk rail (ACR), fixing components and secured in position to brickwork. The Chalk boards are to be fixed in position strictly in



NEW FIXTURES & FITTING TO BE INSTALLED

ALL DIMENSIONS ARE IN MILLIMETERS UNLESS OTHERWISE

DIMENSIONS TO BE READ, NOT TO SCALED FROM THIS

CONTRATORS TO CONFIRM ALL DIMENSIONS ON SITE

SIGNATURE TABLE

JUL 21 FIRST ISSUE FOR TENDER

DESCRIPTION

LIMPOPC

PROVINCIAL GOVERNMENT

REPUBLIC OF SOUTH AFRICA

DEPARTMENT OF

PUBLIC WORKS, ROADS & INFRASTRUCTURE

**PHAPHAMANI PRIMARY - 924 650 535** 

**RESTORATIVES, REPAIRS & ADDITIONS** 

**DOCUMENTATION & PROCUREMENT** 

ARCHITECTURAL

SMALL ADMINISTRATION BLOCK

WET AREAS & JOINERY DETAIL D03-01

06/09

СМ

SMTN

ITEM No

DRAWN

CHECK

PrArch

43981757

WORK DESCRIPTION - SUB DIVI

SIGN

-FLOOR FINISH

WALL

SKIRTING

FINISH

DATE

BEFORE CONSTRUCTION COMMENCES & ANY

FINISHES LEGEND

DISCREPANCY TO BE REPORTED TO THE PROJECT

BE REPAIRED AND (OR REPLACED)

STATED

DRAWING

ARCHITECT

Ceiling finish-

WALL FINISH

DISCIPLINE

PLAN EXAMINER

ENVIRONMENTAL

ROADS | STORMWATER

WATER & SANITATION

FIRE CONTROL

CLIENT

REV. NO.

DATE

ITEMS IN RED AND (OR) DASHED LINES ARE TO

'ECTURA - INTERNATIONAI

381 8386 7(0)18 381 8334 7 (0) 13 754 6579 7 (0)86 606 8396 66 578094 (RSA C

www.tecturail.com

301-06

SCALE

NOV 20

N۵

AS SHOWN

T. MANYADZA

ALSO IN NAIROBI, KENYA AND GABORONE, BOTSWANA

CONTRACTOR

CAD SYSTEM SIZE	AUTOCAD PROJECT NUMBER	FILE NAME REV
Al	LDPW - PROF/16002/ <mark>E08</mark>	0

#### FLOORS:

F1: PORCELAIN TILES - MATT (Corrosive Resistant & Anti-Slippery)

420 x420 11.5mm kilimanjaro floor tiles or similar approved by architects, fixed with adhesive, painted with tinted waterproof jointing compound. Grouting to be grey, tiles should have expansion joint and aluminium edging strip.

#### F2: PORCELAIN TILES -MATT

600 x 600 x10mm thick matt porcelain tile to comply with SABS 1449 laid on approved pattern by an approved specialist to comply with SABS 107 and approved adhesives and grout on screeds With Thickness/Specification in strict compliance to manufacturers instructions and SABS specification. Fittings to include, ribbed angle tiles where there is change of level & Movement Joints of 6mm Wide With Patent Aluminium Movement Joints Strips Consisting Of Synthetic Fibre Inserts Installed At Intervals As Per Manufacturer's Instruction. Colour and pattern to architects approval.

#### F3: CARPET TILES

500mm x 500mm , 100% PFX staple fibre carpet tiles To Comply With SABS 1419 (heavy commercial) consisting of fibres set out on waterproof vinyl backing and to comply with EN 1307 Wear Class 4 (heavy duty), laid with approved adhesive on 30mm thick cement screeds in strict compliance with manufacturer's instructions. Carpet tiles to conform to BS 4790 on fire rating, and DIN 54324 on wira test and ISO body test at less than 2Kv at 25% RH on static electricity. Colour and pattern to architects approval.

4: CEMENT SAND SCREED

30mm thick polished cement sand screed with 13mm Stone Nominal aggregate for Topping to comply with SABS 1083 or latest revision for concrete.

#### F5: EXTERIOR MULTI COLOURED CONCRETE INTERLOCKING PAVERS

65mm thick multi-coloured concrete pavers laid on sand bedding to civil/structural engineer's specification in approved pattern and compacted to approval and grouted in strict accordance to manufacturer's specifications. All to be manufactured and installed in strict compliance to SABS 1058 or Latest Revision.

#### F6: GRANOLITHIC FINISH

22 mm thick untinted Granolithic finish composed of one part cement, one part fine sand, two parts coarse sand and one part granite that would pass through a 5mm mesh sieve; laid by specialist in panels not exceeding 10m2. divided with approved brass dividing strips. All to be manufactured and installed in strict compliance to the latest SABS approved standards. Colour, pattern and aggregate size to architects approval.

#### F7: INTERLOCKING PAVERS (RIGID PAVING/VEHICULAR WAYS)

220mm x 197mm x 80 mm thick concrete interlocking pavers, 25 mpa, manufactured to SABS spec 1058, laid on sand bedding to civil/structural engineer's specification to a 'herringbone' pattern to the Architect's approval.

#### F8: SEMI FLEXIBLE VINLY SHEETING (CORROSIVE RESISTANT/ANTI-SLIPPERY)

2.5mm Thick Heavy Traffic Use, Corrosive Resistant & Anti-Slippery Vinyl Sheeting Semi-Flexible To Comply With SABS 586, With Static Dissipative Properties Throughout Thickness, Engineered for ESD or SD (anti-static) Protection Vinyl Sheet, Laid on Self -Levelled Smooth Screed glued with conducive adhesive To SABS 070 or Latest Revision In Accordance To Manufacturer's Instructions And Installed By Approved Specialist. Joints Shall be Welded as Per Manufacturer's Specifications With No more than 2mm Gap. Clean & Polish Floor In Compliance With SABS 1042. Colour To Architect Approval On Sample Presentation. Contractor to provide Certificate of Static Current Conductivity. Contractor to provide Certificate of Static Current Conductivity, Corrosive resistant & Anti-Slippery.

#### F9: GRAVEL FINISH ON SAND LAYER

32mm Gravel On Compacted Sand Layer Base as Per PSE Details Installed in All Duct Chambers Accommodating Sanitary Services.

#### SKIRTING:

S1: HARDWOOD OR EQUAL AND APPROVED

"Ex 75mm x 20mm Moulded Hardwood Skirting" to comply with SANS 1099, fixed to walls in long lengths with splayed heading joints and nitred coners with screws and plugs at centres not exceeding 600mm, and fixed with a 19mm x 19mm quadrant beading. The skirting to be anished with 3No. coats of egg shell clear vanish to comply with SABS/SANS 381 type 1.

#### S2: CERAMIC TILE SKIRTING

600mm wide x 100mm high x 7mm thick matt porcelain tile to comply with SABS 1449 laid with approved adhesives and grout on 22mm nick screeds in strict compliance to manufacturers instructions and SABS specification, with cove base and straight tops. Complete with corner and top trims. Fittings to include, ribbed angle tiles where there is change of level. Colour and pattern to architects approval.

#### S3: CEMENT SAND SCREED

5 mm high x 20 mm thick hardened cement sand screed skirting coved at 50 mm dia. to form a continuous joint with the adjoining screed floor finish to PA's approval. All to be manufactured and installed in strict compliance With SABS 1083 or latest revision.

#### WALL FINISHES:

R1: FACE BRICK FBX face brick in common running bond to comply with SABS 227 and forming part of the structural work.

R2: EMULSION (PVA) PAINT - FULL HEIGHT no. coats of PVA matt finish emulsion paint to SABS 1586 applied on plastered surface primed and with 1 no. coat undercoat to SABS 681

#### grade1, in accordance to manufacturer's instructions.

R3:ALKYD (ENAMEL) PAINT no. coats matt (egg shell) finish alkyd (enamel) paint to SABS 630, type 2 applied on plastered surfaces with 1 no coat alkali resistant laster primer to SABS 1416 and 1 no. coat undercoat to SABS 681 grade1, in accordance to manufacturer's instructions.

#### R4: GLAZED CERAMIC WALL TILES / ENAMEL PAINT COMBO

ombination of; 600mm wide x 300mm x 7mm thick high glazed ceramic tiles To Specification "R5", laid on 15 mm thick plaster prepared receive wall tiles fixed with approved adhesives and grout in compliance to manufacturer's specifications and government standard pecifications laid from finish floor level to window level AND ENAMEL paint to specification "R3" To Comply with SABS 630 or latest revision upplied from 2100 mm above finished floor level to ceiling height all in strict compliance to manufacturer's instructions. All to be nanufactured and installed in strict compliance to the latest SABS Standards.

#### **R5:CERAMIC WALL TILES – FULL HEIGHT**

600mm x 300mm x 7mm thick high glazed ceramic tiles to Comply with SABS 22 or Latest revision, laid on 15 mm thick plaster prepared to receive wall tiles fixed with approved adhesives and grout in compliance to manufacturer's specifications and government standard specifications. Tiles to be laid to full ceiling height. All to be manufactured and installed in strict compliance SABS 22 Standard. All to be manufactured and installed in strict compliance SABS 22 Standard.

#### CEILING AND CORNICE:

C1: 9mm GYPSUM BOARDS FLUSH PLASTERED CEILINGS OR EQUAL AND APPROVED

GypCeil Classic" gypsum plasterboard ceilingor EQUAL & APPROVED consisting of 1 layer Gyproc RhinoBoard 9mm (locally manufactured, 30 9001 & 14001 certification, recycled paper content, Ecospecifier listing) fixed to timber brandering installed at maximum 300mm centers sing Gyproc RhinoBoard Sharp Point Grabber Screws 32mm at maximum 150mm centers. Apply . Gyproc RhinoTape to all joints and skim he ceiling using Gyproc RhinoLite.

#### C2: FIBRE CEMENT BOARDS (H-JOINTED)

6.4mm thick GypCeil Prestige S" fibre cement ceiling boards or EQUAL & APPROVED consisting of 1 layer Gyproc RhinoBoard 9 mm (locally nanufactured, ISO 9001 & 14001 certification, recycled paper content, Ecospecifier listing, non-combustible to SANS 10177-5) fixed to EX 38mm x 50mm timber brandering installed at maximum 400mm centres using Gyproc RhinoBoard Sharp Point Grabber Screws 32mm at naximum 150mm centres with all necessary accessories, finished with 3 No. coats of super PVA external quality paint colour to PA's approval. Gyproc RhinoTape to all joints and skim the ceiling using Gyproc RhinoLite.

#### C3: PATENT SUSPENDED ACOUSTIC TILES OR EQUAL AND APPROVED

200mm x 600mm X 15mm Gyproc Celotex Pin Perforated or Fine Fissured OR EQUAL & APPROVED laid into Donn ceiling grid and secured to place using Donn Hold Down Clips @ 200mm c/c. Donn Wall Angle M6 fixed to the perimeter wall using fixings at 300mm centres. Donn T38 FR Main Tees (0.4mm thickness, Z150 galv. coating, locally manufactured, recycled content, ISO 9001 & 14001 certification) at 1200 entres & Donn T38V (1200 long) Cross Tees at 600 centres. Suspend main tees @ 1200mm c/c using Donn Hanger Strap 19mm suitably fixed o the building structural members. Donn Galvanized Hanger Strap 19mm at maximum 150mm on both sides of the fire notch. All fire otches to be in line. Suspend all full length 1200 Cross Tees at their mid-point using Donn Hanger Strap 19mm suitably fixed to the building structural members. All to comply with latest SANS 803 including all necessary accessories and installed in strict accordance to manufacturer's specifications.

#### C4 EMULSION (PVA) PAINT OR EQUAL AND APPROVED

Emulsion (PVA) Paint on Skimmed Plastered Slab" 3No. coats of PVA emulsion ceiling paint to latest SANS 1586 approved on 6mm thick light veight hemi-hydrate gypsum plaster on concrete slab soffit.

#### **ROOF COVERING AND INSULATION:**

ER1: EMBOSSED ROOFING SHEET (TWO SIDES)

Roofing Sheets: 0.58mm Thick concealed fixing roofing sheets manufactured from roll-formed from certified steel


complying with ISQ 550 (3T). The profile shall have three trapezoidal ribs at 203mm centers giving a net cover of 406mm. The rib height shall be 41mm and provide capillary breaks. The male rib shall have spurs at 283mm centers to ensure a positive double interlocking action at side-laps. Each pan shall incorporate two stiffener ribs. Profiled roofsheets to be coated on both sides with "Global Coat" or "Chromadek Colour" and laid on structural timber/steel structure incorporating all necessary accessories such as flashings and eave closers in strict compliance to manufacturer's instructions.

Insulation: SHALL EITHER BE: 1: where there are acoustic ceilings susspeded board, a heavy duty "Aluminium sisalation foil" shall be installed AND 2: where the steel work is exposed, a 50mm "FactoryBoard" manufactured from noncombustible glass fibres and thermo-setting resin binder supplied size 2400mm x 1200mm and 80kg/mÑ and finished with white metalized foil.

Galvanised Steel (GI) Gutter: 150mm Wide x 100mm Deep x 0.6mm Eaves Gutter of Commercial Grade Steel With Class Z275 Galvanising To Comply With SABS 934 or latest Revision Fixed To Painted Fibre Cement Fascia Board Together with standard accessories discharging into Rainwater Downpipes.

Downpipe: 110 x110 x 0.6mm Thick Commercial Grade Galvanised Steel Sheet With Class Z275 Galvanising To Comply With SABS 934 or Latest Revision to or built into walls or cast in concrete columns fixed to brickwork or steel including brackets and self-taping screws To Nanufacturer Installation Instructions.

Fascia board: 250 x 10 mm Fibre- Cement Fascia/Barge Board, Screw Fixed To Truss Ends & Counter Batten With Countersunk Brass Screws. Prepare & Apply One Universal Undercoat & Two Coats Super Acrylic P.V.A.



# JOINERY SECTION DETAIL A9 Scale 1:25

STEEL SHELVING		
TYPE LOCATION DESCRIPTION/SPECIFICATION		DESCRIPTION/SPECIFICATION
MELAMINEFACED MDF SHELVING D450mm	STOCK ROOM	<ul> <li>450mm deep 16mm thick Melamine-faced Medium Density Fibre board (MDF) 4-tier shelving wallmounted on steel gondola brackets and wall bands, comprising of:</li> <li>* Shelf boards comprising of plain "Supawood" MDF faced with melamine impregnated paper, in architect approved finish. Vertical spacing for each tier 450mm.</li> <li>* Medium steel wall band double slotted 1825mm in 'Ivory Epoxy' finish, at 900mm spacing.</li> <li>* Wall gondola brackets 450mm (as applicable), in 'Ivory Epoxy' finish.</li> </ul>

# **SANITARY SCHEDULE**

WC'S URINALS & SHOWER Z1: CERAMIC STANDARD WC (CC)- CONCEALED CISTERN blank flush plate

#### **Z2: CERAMIC PARAPLEGIC WC**

**Z3: CERAMIC PARAPLEGIC WC (**CC)- CONCEALED CISTERN suitable extension lever, blank flush plate & offset push button for paraplegic access Z4: CERAMIC STANDARD WC (BACK INLET)

Vitreous china 900 outlet, back inlet pan to comply with SABS 497. Fitted complete with Back inlet exposed flush-valve complete with all necessary fittings as per manufacturer's specifications and applicable SABS standards. Flush valve to be fitted with suitable extension lever. **Z5: CERAMIC STANDARD WC (CC)** ous china 900 outlet, back inlet pan to comply with SABS 497. Fitted complete with matching 7 litre pushbutton top dual flush cistern fitted with quality

Z6: CERAMIC WALL HUNG URINAL Vitreous china size 415x315x275 mm wall hang bowl urinal to comply with SABS 497. Supplied with suitable 38mmCP domical grating, CP top inlet spreader and

fitting in corner position fitted with Shower set and complying with SABS 226 comprising of approved: · Glazed Shower Cubicle with access door as per standard supply from manufacturer and sized to fit space configuration •Overhead shower arm with wall flange. Chrome Plated Shower Head with ball jointed connector

tray to be recessed 50 mm into a 100mm high concrete plinth with exposed plinth face tiled. WASH-HAND BASIN

basin waste, 365/40 CP Bottle Trap, mounting kit and angle valves.

#### **<u>B2: DISABLED BASIN</u>**

manufacturer's specifications.

### **B3: WHITE GLAZED PORCELAIN WHB (VANITY)**

ing vanity basin to comply with SABS 497 in one tap hole configuration supplied without overflow and fitted with: 1No. chrome plated tap with flanged backnut (code KM2.102) metering tap, mounting kit and angle valves 400mm long flexible inlets and chrome plated bottle trap supplied with all necessary pipe connections. Basin mounted on cabinet or vanity slab with silicon sealant between contact areas in strict accordance to manufacture's specifications.

B4: SMALL BASIN & 2 TAPSTRAY & SHOWER SET (FOR WORKSHOPS) us china size 455x290mm wash basin to comply with SABS 497 in 2-tap hole configuration supplied with integrated overflow and chainstay hole with; 2No pillar taps, chrome plated anti-theft plug with spindle plug, slotted basin waste, chrome plated Bottle Trap, mounting kit and angle valves with 400mm long flexible inlets supplied with all necessary pipe connections. All brackets and fixing accessories in strict accordance to the manufacturer's specifications. B5: H/DUTY BASIN & 1No. TAP (FOR LABS)

Ceramic fire clay 560x405mm rectangular heavy duty basin in one taphole configuration to comply with SABS 497 and RHS hole plugged and fitted with; 1No. pillar tap, Chrome Plated anti-theft plug with spindle plug, slotted basin waste, chrome plated Bottle Trap, mounting kit and angle valves with 400mm long flexible inlets supplied with all necessary pipe connections. Fitted to wall using 2No. Semi-concealed cast iron brackets in accordance to the manufacturer's

### B6: MEDIC BASIN & FITTINGS (SICK BAY)

Vitreous china 510 x 420mm semi rounded lavatory basin to comply with SABS 497, in two tap hole configuration fitted with; 2 No. chrome plated Elbow action pillar-tap, with . turn ceramic disc head and blue & Red indicators water applications and flanged backnut, chrome plated waste, chrome plated 32mm standing overflow tube, chrome plated Bottle Trap supplied with all necessary pipe connections. Fixed with concealed wall bracket in accordance to the manufacturer's specifications. Combination of sanitaryware, accessories and general fittings comprising of: Mirror type K2.

#### Paper towel dispenser K8 and bin type K3. Soap dispenser type K9.

• Splashback comprising 2no. rows of wall tile finish type R5 as per finishes schedule

#### SINKS: X1: STAINLESS STEEL SINK

Stainless steel 1000 x 457mm inset single end bowl with recessed drainage ledge and folded edges. Bowl to be fitted to kitchen cupboard (cupboard elsewhere measured), Grade 304 (18/10) Stainless Steel sink to comply with SABS 906 fitted with: Approved Sink mixer- wall type, chrome plated swivel Outlet, adjustable and supplied with suitable assesories in accordance to manufacturer's specifications. Sink installation height = 900mm AFFL. X2: STAINLESS STEEL SINK

# X3: CERAMIC SINK

brackets supplied with all necessary accessories (all to be acid resistant) X4: SINGLE WASH TROUGH (inset) & 2 no. TAPS 500mm x 500mm Inset washtrough, manufactured from grade 18/10 SS, stainless steel with radiused internal corners and provision for a 40mm dia. outlet. Fitted with Approved 2No. CP bibtaps - plain extended chrome plated, complete with sliding wall flanges, Un-slotted sink waste with back nut, plug with stirrup, chain d stay. CP, 'P' trap, with deep seal and cleaning eye. Rough brass. Sink installation height = 900mm AFFL. Cut out size 535 x 425mm

X5: DOUBLE WASH TROUGH (inset) & 2 no. TAPS 200 x 553 x 260mm Double bowl wall hung washtub manufactured from grade 304 (18/10) SS, radiused internal corners and provision for a 40mm dia. outlet, fitted with: Approved 2no wall type bibtaps, with Swivel Outlet, adjustable wall flanges and exposed adjustable connections. CP. Un-slotted sink waste with back nut and plug with stirrup. CP, Double drain black rubber deep seal 'P'-Trap. Sink mounted on 2no. 25mm square SS gallow brackets, front leg and adjustable foot piece at height of 915mm AFFL.

## SANITARY ACCESSORIES

K1: SS TOILET ROLL HOLDER- 2 ROLL Standard stainless steel toilet roll holder (2 roll) 153mm width x 270mm high 275mm depth Toilet Roll Holder manufactured from 18/10 Stainless Steel, surface Satin finish, including screws and dowels and all other necessary accessories in accordance to manufacturer's specifications. K2: GLASS MIRROR

#### headed mirror screws <u>K3: SS WASTE BIN</u>

accessories in accordance to manufacturer's specifications K4: SANITARY BIN (PLASTIC) manufacturer's specifications.

#### K5: SOAP HOLDER Single semi-recessed ceramic soap dish Complete with all necessary accessories and installed in accordance to manufacturer's specifications.

K6: WALL GRAB RAILS-PARAPLEGIC manufacturer's instructions. K7: GRAB RAILS (RIGHT/LEFT HAND)-PARAPLEGIC

# K8: PAPER TOWEL DISPENSER

installed in accordance to manufacturer's specification K9: SOAP DISPENSER/DISH- WALL MOUNTED manufacturer's specifications.

# K10: ALUMINIUM COAT HOOKS (Multirack)

with Screws K11: HAND DRYER (Hands free) As per Electrical Engineers specification

#### K12: TOWEL RAIL architect's drawina.

K13: SHOWER CURTAIN RAIL (straight) 20mm dia. standard chromium plated shower curtain rail 1300mm long with flanged ends and screws CP fixing height as per PA's drawing.

## GENERAL FIXTURES

G1: DOOR PROTECTOR 200mm wide uPVC Door Protector manufactured in high impact resistant rigid uPVC (Colour Grey) and cut to suit door width from 3m length, installed strictly in accordance to manufacturer's specifications. Installation height 900mm above FFL, or as specified. G2: PROJECTOR SCREEN Pull down PVC screen size 2440 x 1850mm (viewing area 2340 x 1750mm) with wall-mounted code SC0400 Keystone Brackets Adjustable Set of 2, size 300mm. To be supplied complete with all accessories, and fitted in strict accordance with manufactures instructions. G3: PINBOARD 1500W X 1000H Pinboard size 1000mm H x 1500mm W comprising of laminated soft board core pinning material beaded all round with anodised aluminium channel surround mitred at the corners. To be fitted complete with fixing brackets, screws and wall plugs at 900mm above floor level.

#### G4: PINBOARD 3000W X 1200H mitred at the corners. To be fitted complete with fixing brackets, screws and wall plugs at 900mm above floor level <u>G5: WINDOW NORMAL BLINDS(vertical fabric)</u>

cap. Blinds to be face fixed (fixed over the window opening) by means of concealed type fixing brackets. G6: FLOOR DRAIN Cast iron flat type full-flow outlets size 110 mm diameter with centre bolt, , including connections to downpipes.

G7: SS FLOOR EXPANSION JOINT COVER joints, in accordance to the manufacturer's specifications.

G8: CHALKBOARDS- GREEN SURFACE COLOUR

ccordance with the manufacturer's instruction

Vitreous ching 90° outlet WC or equal and approved top inlet closed rim back-to-wall pap. Floor Mounted to comply with SABS 497 & Fitted with "lazz Thermoset Plastic Seat". Fitted with Concealed Flushing Cistern for WC 6-7 litres adjustable with small discharge valve access pneumatic discharge valve Installed with dual flush ability & complete with all necessary fittings to manufacturer's specification and applicable SABS standards. Flush valve to be fitted with

itreous china 900 outlet or equal and approved, top inlet closed rim back-to-wall pan to comply with SABS 497. Fitted with Cistern Installed complete with all necessary fittings to manufacturer's specification and applicable SABS standards. Flush valve to be fitted with suitable extension lever.

Vitreous china 900 outlet WC or equal and approved top inlet closed rim back-to-wall pan, Floor Mounted to comply with SABS 497 & Fitted with "Jazz Thermoset Plastic Seat". Fitted with Concealed Flushing Cistern for WC 6-7 litres adjustable with small discharge valve access pneumatic discharge valve Installed with dual flush ability & complete with all necessary fittings to manufacturer's specification and applicable SABS standards. Flush valve to be fitted with

approved heavy duty thermoset lid, seat and complete with all necessary fittings as per manufacturer's specifications and applicable SABS standards.

two hanger brackets and fitted with exposed flush-valve, and suitable bottle trap chrome finish as per manufacturer's specifications and applicable SABS

Sol: SHOWER 2mm thick Enamelled steel shower tray size 900x900x160 mm manufactured with anti slip pattern, with rounded internal corners, and 38 mm BSP grated waste

Chrome Plated Bath/shower diverter mixer-wall type with sliding wall flanges and concealed connections adjustable from 178 mm to 203 mm centres. Shower

B1: WHB & MIXER TAP Vaal Sanitaryware' vitreous china size 560 x 415mm rounded 'Tuscany', OR EQUAL AND APPROVE basin to comply with SABS 497 with single taphole configuration supplied with integrated overflow and chainstay hole through the centre semi-punched supplied with a 'Tuscany' pedestal and fitted with 1No 'Cobra Watertech' 15mm chrome pushbutton demand pillar tap with flanged backnut (code KM2.102) metering tap, 309-32 CP anti-theft plug with spindle, 308

Vitreous china 510 x 420mm semi rounded lavatory basin to comply with SABS 497, in two tap hole configuration fitted with; 2 No.chrome plated Elbow action pillar-tap, with 1/4 turn ceramic disc head and blue & Red indicators water applications and flanaed backnut, chrome plated waste, chrome plated 32 mm standing overflow tube, chrome plated Bottle Trap supplied with all necessary pipe connections. Fixed with concealed wall bracket in accordance to the

and grout in compliance to manufacturer's specifications and government standard specifications. Installation heights as indicated in the drawings.

Stainless steel 1500 x 457mm inset double end bowl with recessed drainage ledge and folded edges. Bowl to be fitted to kitchen cupboard (cupboard elsewhere measured), Grade 304 (18/10) Stainless Steel sink to comply with SABS 906 fitted with: Approved Sink mixer- wall tape, with chrome plated overarm swivel Outlet, adjustable wall flanges and supplied with suitable acesories in accordance to manufacturer's specifications. Sink installation height = 900mm AFFL.

Ceramic fireclay 435 x 335 x 180 mm rectangular laboratory sink without overflow, with a centre end waste outlet, fitted to the wall on two semi-concealed

6mm thick clear float glass silver-backed mirror, size 450x900mm height with polished bevelled edges 4 times holed for and fixed, with chromium plated dome-

328W x 826H x 203D Waste bin manufactured From 18/10 Stainless steel, Surface Satin Finish, Material Thickness 1.5mm, including Screws, dowels and all necessary

anitary Pedal Bin with capacity of 100 Liners per pack Complete with all necessary accessories and installed in accordance to

Stainless steel 914 x 90 x 32mm diameter wall (rear) grab rail, in satin polished finish complete with SS fixing screws and plastic wall plugs. Installed as per

Stainless steel 1016 x 90 x 32mm diameter right/left hand side toilet grab rail with 450mm high centre flange, in satin polished finish complete with SS fixing screws and plastic wall plugs. Installed as per manufacturer's instructions.

350mmWx365mmHx230mmD tear and dry paper hand towel dispenser in stainless steel. Complete with screws, locking key, and all necessary accessories and

115W x 270H x 110D Stailess steel Hands Free soap dispenser. Complete with screws, locking key, and all necessary accessories and installed in accordance to

n High Aluminium Multi-rack Hat and Coat Hook in multi-track two Hooks Configuration With Anodised Silver Finish Complete


55mm dia. Polished 900mm long towel rail complete with all necessary accessories in accordance to manufacturer's specifications. Installation height as per

Pinboard size 1200mm H x 3000mm W comprising of laminated soft board core pinning material beaded all round with anodised aluminium channel surround

27 mm vertical deco blinds with anodised aluminium headrail fitted with colour coordinated insert. All runners o be wheeled and fitted with individual clutch mechanism. All runners to be connected by stainless steel links. Tilt mechanism to be operated by a nylon ball chain with a reduction gear inside a fully enclosed

Co-extruded heavy-duty stainless steel movement joint strip, with polyurethane infill (colour grey). To be installed within the tile surface over the 20mm expansion

m 1000 standard WRITEBOARD or EQUAL & APPROVED vitreous enamelled steel utility school chalkboards wall-mounted size 4800mm x 1140mm high manufactured in accordance with SABS Standard CKS 36/2004 Edition 4 and suitable for Class 1: Heavy Duty applications, as defined therein. Enamel steel Utility chalk board surfaces to be matt and finely structured, olive green in colour (Vitrex Colour Reference - Chalk Board Green LM1797/2), supplied complete with ntegral anodised aluminium chalk rail (ACR), fixing components and secured in position to brickwork. The Chalk boards are to be fixed in position strictly in



DIMENSIONS TO BE READ, NOT TO SCALED FROM THIS DRAWING

CONTRATORS TO CONFIRM ALL DIMENSIONS ON SITE BEFORE CONSTRUCTION COMMENCES & ANY DISCREPANCY TO BE REPORTED TO THE PROJECT ARCHITECT

FINISHES LEGEND



A1	LDPW - PROF/16002/	E08 0
SIZE	PROJECT NUMBER	REV
CAD SYSTEM	AUTOCAD	FILE

### FLOORS:

F1: PORCELAIN TILES - MATT (Corrosive Resistant & Anti-Slippery)

420 x420 11.5mm kilimanjaro floor tiles or similar approved by architects, fixed with adhesive, painted with tinted waterproof jointing compound. Grouting to be grey, tiles should have expansion joint and aluminium edging strip.

#### F2: PORCELAIN TILES -MATT

600 x 600 x 10mm thick matt porcelain tile to comply with SABS 1449 laid on approved pattern by an approved specialist to comply with SABS 107 and approved adhesives and grout on screeds With Thickness/Specification in strict compliance to manufacturers instructions and SABS specification. Fittings to include, ribbed angle tiles where there is change of level & Movement Joints of 6mm Wide With Patent Aluminium Movement Joints Strips Consisting Of Synthetic Fibre Inserts Installed At Intervals As Per Manufacturer's Instruction. Colour and pattern to architects approval.

#### F3: CARPET TILES

500mm x 500mm , 100% PFX staple fibre carpet tiles To Comply With SABS 1419 (heavy commercial) consisting of fibres set out on waterproof vinyl backing and to comply with EN 1307 Wear Class 4 (heavy duty), laid with approved adhesive on 30mm thick cement screeds in strict compliance with manufacturer's instructions. Carpet tiles to conform to BS 4790 on fire rating, and DIN 54324 on wira test and ISO body test at less than 2Kv at 25% RH on static electricity. Colour and pattern to architects approval.

F4: CEMENT SAND SCREED 30mm thick polished cement sand screed with 13mm Stone Nominal aggregate for Topping to comply with SABS 1083 or latest revision for concrete.

#### F5: EXTERIOR MULTI COLOURED CONCRETE INTERLOCKING PAVERS

65mm thick multi-coloured concrete pavers laid on sand bedding to civil/structural engineer's specification in approved pattern and compacted to approval and grouted in strict accordance to manufacturer's specifications. All to be manufactured and installed in strict compliance to SABS 1058 or Latest Revision.

## F6: GRANOLITHIC FINISH

22 mm thick untinted Granolithic finish composed of one part cement, one part fine sand, two parts coarse sand and one part granite that would pass through a 5mm mesh sieve; laid by specialist in panels not exceeding 10m2. divided with approved brass dividing strips. All to be manufactured and installed in strict compliance to the latest SABS approved standards. Colour, pattern and aggregate size to architects approval.

#### F7: INTERLOCKING PAVERS (RIGID PAVING/VEHICULAR WAYS)

220mm x 197mm x 80 mm thick concrete interlocking pavers, 25 mpa, manufactured to SABS spec 1058, laid on sand bedding to civil/structural engineer's specification to a 'herringbone' pattern to the Architect's approval.

#### F8: SEMI FLEXIBLE VINLY SHEETING (CORROSIVE RESISTANT/ANTI-SLIPPERY)

2.5mm Thick Heavy Traffic Use, Corrosive Resistant & Anti-Slippery Vinyl Sheeting Semi-Flexible To Comply With SABS 586, With Static Dissipative Properties Throughout Thickness, Engineered for ESD or SD (anti-static) Protection Vinyl Sheet, Laid on Self -Levelled Smooth Screed glued with conducive adhesive To SABS 070 or Latest Revision In Accordance To Manufacturer's Instructions And Installed By Approved Specialist. Joints Shall be Welded as Per Manufacturer's Specifications With No more than 2mm Gap. Clean & Polish Floor In Compliance With SABS 1042. Colour To Architect Approval On Sample Presentation. Contractor to provide Certificate of Static Current Conductivity. Contractor to provide Certificate of Static Current Conductivity, Corrosive resistant & Anti-Slippery.

#### F9: GRAVEL FINISH ON SAND LAYER

32mm Gravel On Compacted Sand Layer Base as Per PSE Details Installed in All Duct Chambers Accommodating Sanitary Services.

#### SKIRTING:

S1: HARDWOOD OR EQUAL AND APPROVED

"Ex 75mm x 20mm Moulded Hardwood Skirting" to comply with SANS 1099, fixed to walls in long lengths with splayed heading joints and mitred coners with screws and plugs at centres not exceeding 600mm, and fixed with a 19mm x 19mm quadrant beading. The skirting to be vanished with 3No. coats of egg shell clear vanish to comply with SABS/SANS 381 type 1.

#### S2: CERAMIC TILE SKIRTING

600mm wide x 100mm high x 7mm thick matt porcelain tile to comply with SABS 1449 laid with approved adhesives and grout on 22mm thick screeds in strict compliance to manufacturers instructions and SABS specification, with cove base and straight tops. Complete with corner and top trims. Fittings to include, ribbed angle tiles where there is change of level. Colour and pattern to architects approval.

#### S3: CEMENT SAND SCREED

75 mm high x 20 mm thick hardened cement sand screed skirting coved at 50 mm dia. to form a continuous joint with the adjoining screed floor finish to PA's approval. All to be manufactured and installed in strict compliance With SABS 1083 or latest revision.

#### WALL FINISHES: <u>R1: FACE BRICK</u>

FBX face brick in common running bond to comply with SABS 227 and forming part of the structural work.

R2: EMULSION (PVA) PAINT – FULL HEIGHT 2 no. coats of PVA matt finish emulsion paint to SABS 1586 applied on plastered surface primed and with 1 no. coat undercoat to SABS 68

#### grade1, in accordance to manufacturer's instructions.

R3:ALKYD (ENAMEL) PAINT 2 no. coats matt (egg shell) finish alkyd (enamel) paint to SABS 630, type 2 applied on plastered surfaces with 1 no coat alkali resistant plaster primer to SABS 1416 and 1 no. coat undercoat to SABS 681 grade1, in accordance to manufacturer's instructions.

### R4: GLAZED CERAMIC WALL TILES / ENAMEL PAINT COMBO

Combination of; 600mm wide x 300mm x 7mm thick high glazed ceramic tiles To Specification "R5", laid on 15 mm thick plaster prepared to receive wall tiles fixed with approved adhesives and grout in compliance to manufacturer's specifications and government standard specifications laid from finish floor level to window level AND ENAMEL paint to specification "R3" To Comply with SABS 630 or latest revision applied from 2100 mm above finished floor level to ceiling height all in strict compliance to manufacturer's instructions. All to be manufactured and installed in strict compliance to the latest SABS Standards.

#### R5:CERAMIC WALL TILES - FULL HEIGHT

600mm x 300mm x 7mm thick high glazed ceramic tiles to Comply with SABS 22 or Latest revision, laid on 15 mm thick plaster prepared to receive wall tiles fixed with approved adhesives and grout in compliance to manufacturer's specifications and government standard specifications. Tiles to be laid to full ceiling height. All to be manufactured and installed in strict compliance SABS 22 Standard. All to be manufactured and installed in strict compliance SABS 22 Standard.

#### **CEILING AND CORNICE:**

C1: 9mm GYPSUM BOARDS FLUSH PLASTERED CEILINGS OR EQUAL AND APPROVED

"GypCeil Classic" gypsum plasterboard ceilingor EQUAL & APPROVED consisting of 1 layer Gyproc RhinoBoard 9mm (locally manufactured, ISO 9001 & 14001 certification, recycled paper content, Ecospecifier listing) fixed to timber brandering installed at maximum 300mm centers using Gyproc RhinoBoard Sharp Point Grabber Screws 32mm at maximum 150mm centers. Apply . Gyproc RhinoTape to all joints and skim the ceiling using Gyproc RhinoLite.

#### C2: FIBRE CEMENT BOARDS (H-JOINTED)

6.4mm thick GypCeil Prestige S" fibre cement ceiling boards or **EQUAL & APPROVED** consisting of 1 layer Gyproc RhinoBoard 9 mm (locally manufactured, ISO 9001 & 14001 certification, recycled paper content, Ecospecifier listing, non-combustible to SANS 10177-5) fixed to EX 38mm x 50mm timber brandering installed at maximum 400mm centres using Gyproc RhinoBoard Sharp Point Grabber Screws 32mm at maximum 150mm centres with all necessary accessories, finished with 3 No. coats of super PVA external quality paint colour to PA's approval. Gyproc RhinoTape to all joints and skim the ceiling using Gyproc RhinoLite.

#### C3: PATENT SUSPENDED ACOUSTIC TILES OR EQUAL AND APPROVED

1200mm x 600mm X 15mm Gyproc Celotex Pin Perforated or Fine Fissured OR EQUAL & APPROVED laid into Donn ceiling grid and secured into place using Donn Hold Down Clips @ 200mm c/c. Donn Wall Angle M6 fixed to the perimeter wall using fixings at 300mm centres. Donn T38 FR Main Tees (0.4mm thickness, Z150 galv. coating, locally manufactured, recycled content, ISO 9001 & 14001 certification) at 1200 centres & Donn T38V (1200 long) Cross Tees at 600 centres. Suspend main tees @ 1200mm c/c using Donn Hanger Strap 19mm suitably fixed to the building structural members. Donn Galvanized Hanger Strap 19mm at maximum 150mm on both sides of the fire notch. All fire notches to be in line. Suspend all full length 1200 Cross Tees at their mid-point using Donn Hanger Strap 19mm suitably fixed to the building structural members. All to comply with latest SANS 803 including all necessary accessories and installed in strict accordance to manufacturer's specifications.

#### C4 EMULSION (PVA) PAINT OR EQUAL AND APPROVED

"Emulsion (PVA) Paint on Skimmed Plastered Slab" 3No. coats of PVA emulsion ceiling paint to latest SANS 1586 approved on 6mm thick light weight hemi-hydrate gypsum plaster on concrete slab soffit.

#### **ROOF COVERING AND INSULATION:**

ER1: EMBOSSED ROOFING SHEET (TWO SIDES)

Roofing Sheets: 0.58mm Thick concealed fixing roofing sheets manufactured from roll-formed from certified steel


complying with ISQ 550 (3T). The profile shall have three trapezoidal ribs at 203mm centers giving a net cover of 406mm. The rib height shall be 41mm and provide capillary breaks. The male rib shall have spurs at 283mm centers to ensure a positive double interlocking action at side-laps. Each pan shall incorporate two stiffener ribs. Profiled roofsheets to be coated on both sides with "Global Coat" or "Chromadek Colour" and laid on structural timber/steel structure incorporating all necessary accessories such as flashings and eave closers in strict compliance to manufacturer's instructions.

Insulation: SHALL EITHER BE: 1: where there are acoustic ceilings susspeded board, a heavy duty "Aluminium sisalation foil" shall be installed AND 2: where the steel work is exposed, a 50mm "FactoryBoard" manufactured from noncombustible glass fibres and thermo-setting resin binder supplied size 2400mm x 1200mm and 80kg/mÑ and finished with white metalized foil.

Galvanised Steel (GI) Gutter: 150mm Wide x 100mm Deep x 0.6mm Eaves Gutter of Commercial Grade Steel With Class Z275 Galvanising To Comply With SABS 934 or latest Revision Fixed To Painted Fibre Cement Fascia Board Together with standard accessories discharging into Rainwater Downpipes.

**Downpipe:** 110 x110 x 0.6mm Thick Commercial Grade Galvanised Steel Sheet With Class Z275 Galvanising To Comply With SABS 934 or Latest Revision to or built into walls or cast in concrete columns fixed to brickwork or steel including brackets and self-taping screws To Manufacturer Installation Instructions.

Fascia board: 250 x 10 mm Fibre- Cement Fascia/Barge Board, Screw Fixed To Truss Ends & Counter Batten With Countersunk Brass Screws. Prepare & Apply One Universal Undercoat & Two Coats Super Acrylic P.V.A.



#### FLOORS:

F1: PORCELAIN TILES - MATT (Corrosive Resistant & Anti-Slippery)

420 x420 11.5mm kilimanjaro floor tiles or similar approved by architects, fixed with adhesive, painted with tinted waterproof jointing compound. Grouting to be grey, tiles should have expansion joint and aluminium edging strip.

#### F2: PORCELAIN TILES -MATT

600 x 600 x10mm thick matt porcelain tile to comply with SABS 1449 laid on approved pattern by an approved specialist to comply with SABS 107 and approved adhesives and grout on screeds With Thickness/Specification in strict compliance to manufacturers instructions and SABS specification. Fittings to include, ribbed angle tiles where there is change of level & Movement Joints of 6mm Wide With Patent Aluminium Movement Joints Strips Consisting Of Synthetic Fibre Inserts Installed At Intervals As Per Manufacturer's Instruction. Colour and pattern to architects approval.

#### F3: CARPET TILES

500mm x 500mm , 100% PFX staple fibre carpet files To Comply With SABS 1419 (heavy commercial) consisting of fibres set out on waterproof vinyl backing and to comply with EN 1307 Wear Class 4 (heavy duty), laid with approved adhesive on 30mm thick cement screeds in strict compliance with manufacturer's instructions. Carpet tiles to conform to BS 4790 on fire rating, and DIN 54324 on wira test and ISO body test at less than 2Kv at 25% RH on static electricity. Colour and pattern to architects approval.

4: CEMENT SAND SCREED 30mm thick polished cement sand screed with 13mm Stone Nominal aggregate for Topping to comply with SABS 1083 or latest revision fo concrete.

#### F5: EXTERIOR MULTI COLOURED CONCRETE INTERLOCKING PAVERS

65mm thick multi-coloured concrete pavers laid on sand bedding to civil/structural engineer's specification in approved pattern and compacted to approval and grouted in strict accordance to manufacturer's specifications. All to be manufactured and installed in strict compliance to SABS 1058 or Latest Revision.

#### F6: GRANOLITHIC FINISH

22 mm thick untinted Granolithic finish composed of one part cement, one part fine sand, two parts coarse sand and one part granite that would pass through a 5mm mesh sieve; laid by specialist in panels not exceeding 10m2. divided with approved brass dividing strips. All to be manufactured and installed in strict compliance to the latest SABS approved standards. Colour, pattern and aggregate size to architects approval.

#### F7: INTERLOCKING PAVERS (RIGID PAVING/VEHICULAR WAYS)

220mm x 197mm x 80 mm thick concrete interlocking pavers, 25 mpa, manufactured to SABS spec 1058, laid on sand bedding to civil/structural engineer's specification to a 'herringbone' pattern to the Architect's approval.

#### F8: SEMI FLEXIBLE VINLY SHEETING (CORROSIVE RESISTANT/ANTI-SLIPPERY)

2.5mm Thick Heavy Traffic Use, Corrosive Resistant & Anti-Slippery Vinyl Sheeting Semi-Flexible To Comply With SABS 586, With Static Dissipative Properties Throughout Thickness, Engineered for ESD or SD (anti-static) Protection Vinyl Sheet, Laid on Self -Levelled Smooth Screed glued with conducive adhesive To SABS 070 or Latest Revision In Accordance To Manufacturer's Instructions And Installed By Approved Specialist. Joints Shall be Welded as Per Manufacturer's Specifications With No more than 2mm Gap. Clean & Polish Floor In Compliance With SABS 1042. Colour To Architect Approval On Sample Presentation. Contractor to provide Certificate of Static Current Conductivity. Contractor to provide Certificate of Static Current Conductivity, Corrosive resistant & Anti-Slippery.

#### F9: GRAVEL FINISH ON SAND LAYER

32mm Gravel On Compacted Sand Layer Base as Per PSE Details Installed in All Duct Chambers Accommodating Sanitary Services.

#### SKIRTING:

S1: HARDWOOD OR EQUAL AND APPROVED

"Ex 75mm x 20mm Moulded Hardwood Skirting" to comply with SANS 1099, fixed to walls in long lengths with splayed heading joints and nitred coners with screws and plugs at centres not exceeding 600mm , and fixed with a 19mm x 19mm quadrant beading. The skirting to be anished with 3No. coats of egg shell clear vanish to comply with SABS/SANS 381 type 1.

#### S2: CERAMIC TILE SKIRTING

600mm wide x 100mm high x 7mm thick matt porcelain tile to comply with SABS 1449 laid with approved adhesives and grout on 22mm nick screeds in strict compliance to manufacturers instructions and SABS specification, with cove base and straight tops. Complete with corner and top trims. Fittings to include, ribbed angle tiles where there is change of level. Colour and pattern to architects approval.

#### S3: CEMENT SAND SCREED

5 mm high x 20 mm thick hardened cement sand screed skirting coved at 50 mm dia. to form a continuous joint with the adjoining screed floor finish to PA's approval. All to be manufactured and installed in strict compliance With SABS 1083 or latest revision.

## WALL FINISHES:

R1: FACE BRICK FBX face brick in common running bond to comply with SABS 227 and forming part of the structural work.

#### R2: EMULSION (PVA) PAINT - FULL HEIGHT

2 no. coats of PVA matt finish emulsion paint to SABS 1586 applied on plastered surface primed and with 1 no. coat undercoat to SABS 681 arade1, in accordance to manufacturer's instructions.

#### R3:ALKYD (ENAMEL) PAINT

no. coats matt (egg shell) finish alkyd (enamel) paint to SABS 630, type 2 applied on plastered surfaces with 1 no coat alkali resistan laster primer to SABS 1416 and 1 no. coat undercoat to SABS 681 grade1, in accordance to manufacturer's instructions.

#### R4: GLAZED CERAMIC WALL TILES / ENAMEL PAINT COMBO

ombination of; 600mm wide x 300mm x 7mm thick high glazed ceramic tiles To Specification "R5", laid on 15 mm thick plaster prepared receive wall tiles fixed with approved adhesives and grout in compliance to manufacturer's specifications and government standard pecifications laid from finish floor level to window level AND ENAMEL paint to specification "R3" To Comply with SABS 630 or latest revision upplied from 2100 mm above finished floor level to ceiling height all in strict compliance to manufacturer's instructions. All to be nanufactured and installed in strict compliance to the latest SABS Standards.

#### **R5:CERAMIC WALL TILES – FULL HEIGHT**

600mm x 300mm x 7mm thick high glazed ceramic tiles to Comply with SABS 22 or Latest revision, laid on 15 mm thick plaster prepared to receive wall tiles fixed with approved adhesives and grout in compliance to manufacturer's specifications and government standard specifications. Tiles to be laid to full ceiling height. All to be manufactured and installed in strict compliance SABS 22 Standard. All to be manufactured and installed in strict compliance SABS 22 Standard.

#### CEILING AND CORNICE:

C1: 9mm GYPSUM BOARDS FLUSH PLASTERED CEILINGS OR EQUAL AND APPROVED

GypCeil Classic" gypsum plasterboard ceilingor EQUAL & APPROVED consisting of 1 layer Gyproc RhinoBoard 9mm (locally manufactured, 30 9001 & 14001 certification, recycled paper content, Ecospecifier listing) fixed to timber brandering installed at maximum 300mm centers sing Gyproc RhinoBoard Sharp Point Grabber Screws 32mm at maximum 150mm centers. Apply . Gyproc RhinoTape to all joints and skim he ceiling using Gyproc RhinoLite.

#### C2: FIBRE CEMENT BOARDS (H-JOINTED)

6.4mm thick GypCeil Prestige S" fibre cement ceiling boards or EQUAL & APPROVED consisting of 1 layer Gyproc RhinoBoard 9 mm (locally nanufactured, ISO 9001 & 14001 certification, recycled paper content, Ecospecifier listing, non-combustible to SANS 10177-5) fixed to EX 38mm x 50mm timber brandering installed at maximum 400mm centres using Gyproc RhinoBoard Sharp Point Grabber Screws 32mm at naximum 150mm centres with all necessary accessories, finished with 3 No. coats of super PVA external quality paint colour to PA's approval. Gyproc RhinoTape to all joints and skim the ceiling using Gyproc RhinoLite.

#### C3: PATENT SUSPENDED ACOUSTIC TILES OR EQUAL AND APPROVED

200mm x 600mm X 15mm Gyproc Celotex Pin Perforated or Fine Fissured OR EQUAL & APPROVED laid into Donn ceiling grid and secured to place using Donn Hold Down Clips @ 200mm c/c. Donn Wall Angle M6 fixed to the perimeter wall using fixings at 300mm centres. Donn T38 FR Main Tees (0.4mm thickness, Z150 galv. coating, locally manufactured, recycled content, ISO 9001 & 14001 certification) at 1200 entres & Donn T38V (1200 long) Cross Tees at 600 centres. Suspend main tees @ 1200mm c/c using Donn Hanger Strap 19mm suitably fixed o the building structural members. Donn Galvanized Hanger Strap 19mm at maximum 150mm on both sides of the fire notch. All fire otches to be in line. Suspend all full length 1200 Cross Tees at their mid-point using Donn Hanger Strap 19mm suitably fixed to the building structural members. All to comply with latest SANS 803 including all necessary accessories and installed in strict accordance to nanufacturer's specifications.

#### C4 EMULSION (PVA) PAINT OR EQUAL AND APPROVED

Emulsion (PVA) Paint on Skimmed Plastered Slab" 3No. coats of PVA emulsion ceiling paint to latest SANS 1586 approved on 6mm thick light veight hemi-hydrate gypsum plaster on concrete slab soffit.

#### **ROOF COVERING AND INSULATION:**

R1: EMBOSSED ROOFING SHEET (TWO SIDES)

Roofing Sheets: 0.58mm Thick concealed fixing roofing sheets manufactured from roll-formed from certified steel complying with ISQ 550 (3T). The profile shall have three trapezoidal ribs at 203mm centers giving a net cover of 406mm. The rib height shall

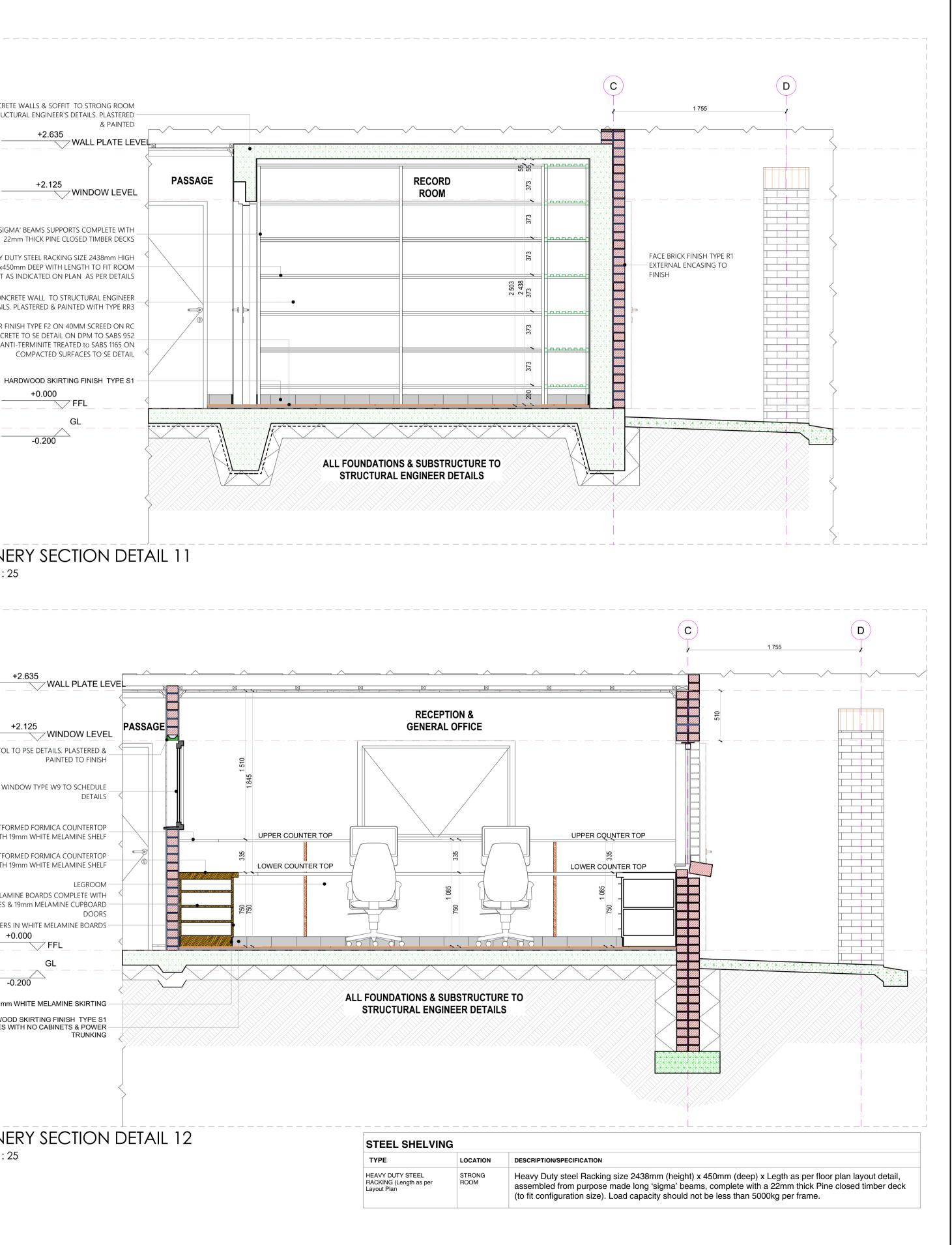
be 41mm and provide capillary breaks. The male rib shall have spurs at 283mm centers to ensure a positive double interlocking action at side-laps. Each pan shall incorporate two stiffener ribs. Profiled roofsheets to be coated on both sides with "Global Coat" or "Chromadek Colour" and laid on structural timber/steel structure incorporating all necessary accessories such as flashings and eave closers in strict compliance to manufacturer's instructions.


Insulation: SHALL EITHER BE: 1: where there are acoustic ceilings susspeded board, a heavy duty "Aluminium sisalation foil" shall be installed AND 2: where the steel work is exposed, a 50mm "FactoryBoard" manufactured from noncombustible glass fibres and thermo-setting resin binder supplied size 2400mm x 1200mm and 80kg/mÑ and finished with white metalized foil.

Galvanised Steel (GL) Gutter: 150mm Wide x 100mm Deep x 0.6mm Eaves Gutter of Commercial Grade Steel With Class 2275 Galvanising To Comply With SABS 934 or latest Revision Fixed To Painted Fibre Cement Fascia Board Together with standard accessories discharging into Rainwater Downpipes.

Downpipe: 110 x110 x 0.6mm Thick Commercial Grade Galvanised Steel Sheet With Class Z275 Galvanising To Comply With SABS 934 or atest Revision to or built into walls or cast in concrete columns fixed to brickwork or steel including brackets and self-taping screws To Manufacturer Installation Instructions

Fascia board: 250 x 10 mm Fibre- Cement Fascia/Barge Board, Screw Fixed To Truss Ends & Counter Batten With Countersunk Brass Screws. Prepare & Apply One Universal Undercoat & Two Coats Super Acrylic P.V.A.





# Scale 1:25

## **SANITARY SCHEDULE** WC'S URINALS & SHOWER Z1: CERAMIC STANDARD WC (CC)- CONCEALED CISTERN blank flush plate Z2: CERAMIC PARAPLEGIC WC **Z3: CERAMIC PARAPLEGIC WC** (CC)- CONCEALED CISTERN suitable extension lever, blank flush plate & offset push button for paraplegic access Z4: CERAMIC STANDARD WC (BACK INLET) manufacturer's specifications and applicable SABS standards. Flush valve to be fitted with suitable extension lever. **Z5: CERAMIC STANDARD WC (CC)** s china 90o outlet, back inlet pan to comply with SABS 497. Fitted complete with matching 7 litre pushbutton top dual flush cistern fitted with quality **Z6: CERAMIC WALL HUNG URINAL** Vitreous china size 415x315x275 mm wall hang bowl urinal to comply with SABS 497. Supplied with suitable 38mmCP domical grating, CP top inlet spreader and Sol: SHOWER 2mm thick Enamelled steel shower tray size 900x900x160 mm manufactured with anti slip pattern, with rounded internal corners, and 38 mm BSP grated waste fitting in corner position fitted with Shower set and complying with SABS 226 comprising of approved: · Glazed Shower Cubicle with access door as per standard supply from manufacturer and sized to fit space configuration Overhead shower arm with wall flange Chrome Plated Shower Head with ball jointed connector WASH-HAND BASIN B1: WHB & MIXER TAP Vaal Sanitaryware' vitreous china size 560 x 415mm rounded 'Tuscany', OR EQUAL AND APPROVE basin to comply with SABS 497 with single taphole basin waste, 365/40 CP Bottle Trap, mounting kit and angle valves. **<u>B2: DISABLED BASIN</u>** manufacturer's specifications. **B3: WHITE GLAZED PORCELAIN WHB (VANITY)** accordance to manufacture's specifications. B4: SMALL BASIN & 2 TAPSTRAY & SHOWER SET (FOR WORKSHOPS) Vitreous china size 455x290mm wash basin to comply with SABS 497 in 2-tap hole configuration supplied with integrated overflow and chainstay hole with; 2No. <u>B5: H/DUTY BASIN & 1No. TAP (FOR LABS)</u> B6: MEDIC BASIN & FITTINGS (SICK BAY) manufacturer's specifications. Combination of sanitaryware, accessories and general fittings comprising of: Mirror type K2. • Paper towel dispenser K8 and bin type K3. Soap dispenser type K9 Splashback comprising 2no. rows of wall tile finish type R5 as per finishes schedule SINKS: X1: STAINLESS STEEL SINK and supplied with suitable assessories in accordance to manufacturer's specifications. Sink installation height = 900mm AFFL. X2: STAINLESS STEEL SINK stainless steel 1500 x 457mm inset double end bowl with recessed drainage ledge and folded edges. Bowl to be fitted to kitchen cupboard (cupboard X3: CERAMIC SINK brackets supplied with all necessary accessories (all to be acid resistant) X4: SINGLE WASH TROUGH (inset) & 2 no. TAPS 500mm x 500mm Inset washtrough, manufactured from grade 18/10 SS, stainless steel with radiused internal corners and provision for a 40mm dia. outlet. Fitted X5: DOUBLE WASH TROUGH (inset) & 2 no. TAPS piece at height of 915mm AFFL. SANITARY ACCESSORIES K1: SS TOILET ROLL HOLDER- 2 ROLL finish, including screws and dowels and all other necessary accessories in accordance to manufacturer's specifications. K2: GLASS MIRROR headed mirror screws <u>K3: SS WASTE BIN</u> 328W x 826H x 203D Waste bin manufactured From 18/10 Stainless steel, Surface Satin Finish, Material Thickness 1.5mm, including Screws, dowels and all necessary accessories in accordance to manufacturer's specifications <u>K4: SANITARY BIN (PLASTIC)</u> nitary Pedal Bin with capacity of 100 Liners per pack Complete with all necessary accessories and installed in accordance to manufacturer's specifications. K5: SOAP HOLDER Single semi-recessed ceramic soap dish Complete with all necessary accessories and installed in accordance to manufacturer's specifications. K6: WALL GRAB RAILS-PARAPLEGIC manufacturer's instructions. K7: GRAB RAILS (RIGHT/LEFT HAND)-PARAPLEGIC K8: PAPER TOWEL DISPENSER installed in accordance to manufacturer's specification K9: SOAP DISPENSER/DISH- WALL MOUNTED manufacturer's specifications. K10: ALUMINIUM COAT HOOKS (Multirack) with Screws K11: HAND DRYER (Hands free) As per Electrical Engineers specification K12: TOWEL RAIL architect's drawing K13: SHOWER CURTAIN RAIL (straight) 20mm dia. standard chromium plated shower curtain rail 1300mm long with flanged ends and screws CP fixing height as per PA's drawing. GENERAL FIXTURES G1: DOOR PROTECTOR accordance to manufacturer's specifications. Installation height 900mm above FFL, or as specified. G2: PROJECTOR SCREEN be supplied complete with all accessories, and fitted in strict accordance with manufactures instructions. G3: PINBOARD 1500W X 1000H mitred at the corners. To be fitted complete with fixing brackets, screws and wall plugs at 900mm above floor level. G4: PINBOARD 3000W X 1200H mitred at the corners. To be fitted complete with fixing brackets, screws and wall plugs at 900mm above floor level G5: WINDOW NORMAL BLINDS(vertical fabric) cap. Blinds to be face fixed (fixed over the window opening) by means of concealed type fixing brackets. G6: FLOOR DRAIN Cast iron flat type full-flow outlets size 110 mm diameter with centre bolt, , including connections to downpipes. G7: SS FLOOR EXPANSION JOINT COVER joints, in accordance to the manufacturer's specifications. **G8: CHALKBOARDS- GREEN SURFACE COLOUR**

ccordance with the manufacturer's instruction

Vitreous ching 90° outlet WC or equal and approved top inlet closed rim back-to-wall pan. Floor Mounted to comply with SABS 497 & Fitted with "lazz Thermoset Plastic Seat". Fitted with Concealed Flushina Cistern for WC 6-7 litres adjustable with small discharae valve access pneumatic discharae valve Installed with dual flush ability & complete with all necessary fittings to manufacturer's specification and applicable SABS standards. Flush valve to be fitted with

/itreous china 900 outlet or equal and approved, top inlet closed rim back-to-wall pan to comply with SABS 497. Fitted with Cistern Installed complete with all necessary fittings to manufacturer's specification and applicable SABS standards. Flush valve to be fitted with suitable extension lever.

Vitreous china 90o outlet WC or equal and approved top inlet closed rim back-to-wall pan, Floor Mounted to comply with SABS 497 & Fitted with "Jazz Thermoset Plastic Seat". Fitted with Concealed Flushing Cistern for WC 6-7 litres adjustable with small discharge valve access pneumatic discharge valve Installed with dual flush ability & complete with all necessary fittings to manufacturer's specification and applicable SABS standards. Flush valve to be fitted with

Vitreous china 900 outlet, back inlet pan to comply with SABS 497. Fitted complete with Back inlet exposed flush-valve complete with all necessary fittings as per

approved heavy duty thermoset lid, seat and complete with all necessary fittings as per manufacturer's specifications and applicable SABS standards.

two hanger brackets and fitted with exposed flush-valve, and suitable bottle trap chrome finish as per manufacturer's specifications and applicable SABS

• Chrome Plated Bath/shower diverter mixer-wall type with sliding wall flanges and concealed connections adjustable from 178 mm to 203 mm centres. Shower tray to be recessed 50 mm into a 100mm high concrete plinth with exposed plinth face tiled.

configuration supplied with integrated overflow and chainstay hole through the centre semi-punched supplied with a 'Tuscany' pedestal and fitted with 1No 'Cobra Watertech' 15mm chrome pushbutton demand pillar tap with flanged backnut (code KM2.102) metering tap, 309-32 CP anti-theft plug with spindle, 308

Vitreous china 510 x 420mm semi rounded lavatory basin to comply with SABS 497, in two tap hole configuration fitted with: 2 No.chrome plated Elbow action pillar-tap, with ¼ turn ceramic disc head and blue & Red indicators water applications and flanged backnut, chrome plated waste, chrome plated 32 mm standing overflow tube, chrome plated Bottle Trap supplied with all necessary pipe connections. Fixed with concealed wall bracket in accordance to the

ming vanity basin to comply with SABS 497 in one tap hole configuration supplied without overflow and fitted with: 1No. chrome plated tap with flanged backnut (code KM2.102) metering tap, mounting kit and angle valves 400mm long flexible inlets and chrome plated bottle trap supplied with all necessary pipe connections. Basin mounted on cabinet or vanity slab with silicon sealant between contact areas in strict

pillar taps, chrome plated anti-theft plug with spindle plug, slotted basin waste, chrome plated Bottle Trap, mounting kit and angle valves with 400mm long flexible inlets supplied with all necessary pipe connections. All brackets and fixing accessories in strict accordance to the manufacturer's specifications.

Ceramic fire clay 560x405mm rectangular heavy duty basin in one taphole configuration to comply with SABS 497 and RHS hole plugged and fitted with;1No. pillar tap, Chrome Plated anti-theft plug with spindle plug, slotted basin waste, chrome plated Bottle Trap, mounting kit and angle valves with 400mm long flexible inlets supplied with all necessary pipe connections. Fitted to wall using 2No. Semi-concealed cast iron brackets in accordance to the manufacturer's

Vitreous china 510 x 420mm semi rounded lavatory basin to comply with SABS 497, in two tap hole configuration fitted with; 2 No. chrome plated Elbow action pillar-tap, with . turn ceramic disc head and blue & Red indicators water applications and flanged backnut, chrome plated waste, chrome plated 32mm standing overflow tube, chrome plated Bottle Trap supplied with all necessary pipe connections. Fixed with concealed wall bracket in accordance to the

and grout in compliance to manufacturer's specifications and government standard specifications. Installation heights as indicated in the drawings.

Stainless steel 1000 x 457mm inset single end bowl with recessed drainage ledge and folded edges. Bowl to be fitted to kitchen cupboard (cupboard elsewhere measured), Grade 304 (18/10) Stainless Steel sink to comply with SABS 906 fitted with: Approved Sink mixer- wall type, chrome plated swivel Outlet, adjustable

elsewhere measured), Grade 304 (18/10) Stainless Steel sink to comply with SABS 906 fitted with: Approved Sink mixer- wall tape, with chrome plated overarm swivel Outlet, adjustable wall flanges and supplied with suitable acesories in accordance to manufacturer's specifications. Sink installation height = 900mm AFFL.

Ceramic fireclay 435 x 335 x 180 mm rectangular laboratory sink without overflow. with a centre end waste outlet, fitted to the wall on two semi-concealed

with Approved 2No. CP bibtaps - plain extended chrome plated, complete with sliding wall flanges, Un-slotted sink waste with back nut, plug with stirrup, chain d stay. CP, 'P' trap, with deep seal and cleaning eye. Rough brass. Sink installation height = 900mm AFFL. Cut out size 535 x 425m

00 x 553 x 260mm Double bowl wall hung washtub manufactured from grade 304 (18/10) SS, radiused internal corners and provision for a 40mm dia. outlet, fitted with: Approved 2no wall type bibtaps, with Swivel Outlet, adjustable wall flanges and exposed adjustable connections. CP. Un-slotted sink waste with back nut and plug with stirrup. CP, Double drain black rubber deep seal 'P'-Trap. Sink mounted on 2no. 25mm square SS gallow brackets, front leg and adjustable foot

Standard stainless steel toilet roll holder (2 roll) 153mm width x 270mm high 275mm depth Toilet Roll Holder manufactured from 18/10 Stainless Steel, surface Satin

6mm thick clear float glass silver-backed mirror, size 450x900mm height with polished bevelled edges 4 times holed for and fixed, with chromium plated dome-

Stainless steel 914 x 90 x 32mm diameter wall (rear) grab rail, in satin polished finish complete with SS fixing screws and plastic wall plugs. Installed as per

Stainless steel 1016 x 90 x 32mm diameter right/left hand side toilet grab rail with 450mm high centre flange, in satin polished finish complete with SS fixing screws and plastic wall plugs. Installed as per manufacturer's instructions.

350mmWx365mmHx230mmD tear and dry paper hand towel dispenser in stainless steel. Complete with screws, locking key, and all necessary accessories and

115W x 270H x 110D Stailess steel Hands Free soap dispenser. Complete with screws, locking key, and all necessary accessories and installed in accordance to

n High Aluminium Multi-rack Hat and Coat Hook in multi-track two Hooks Configuration With Anodised Silver Finish Complete

55mm dia. Polished 900mm long towel rail complete with all necessary accessories in accordance to manufacturer's specifications. Installation height as per

200mm wide uPVC Door Protector manufactured in high impact resistant rigid uPVC (Colour Grey) and cut to suit door width from 3m length, installed strictly in

Pull down PVC screen size 2440 x 1850mm (viewing area 2340 x 1750mm) with wall-mounted code SC0400 Keystone Brackets Adjustable Set of 2, size 300mm. To

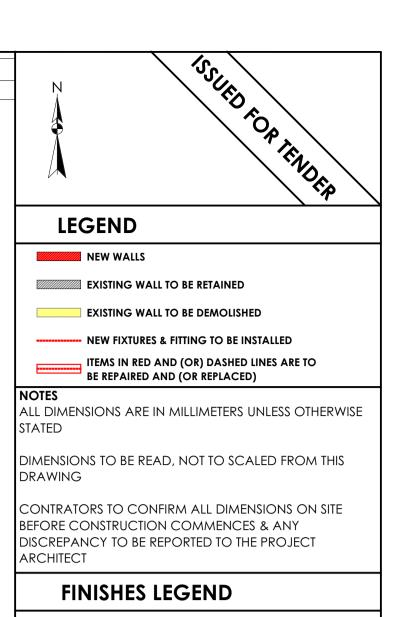
Pinboard size 1000mm H x 1500mm W comprising of laminated soft board core pinning material beaded all round with anodised aluminium channel surround

Pinboard size 1200mm H x 3000mm W comprising of laminated soft board core pinning material beaded all round with anodised aluminium channel surround

27 mm vertical deco blinds with anodised aluminium headrail fitted with colour coordinated insert. All runners o be wheeled and fitted with individual clutch mechanism. All runners to be connected by stainless steel links. Tilt mechanism to be operated by a nylon ball chain with a reduction gear inside a fully enclosed

Co-extruded heavy-duty stainless steel movement joint strip, with polyurethane infill (colour grey). To be installed within the tile surface over the 20mm expansion

1 1000 standard WRITEBOARD or EQUAL & APPROVED vitreous enamelled steel utility school chalkboards wall-mounted size 4800mm x 1140mm high manufactured in accordance with SABS Standard CKS 36/2004 Edition 4 and suitable for Class 1: Heavy Duty applications, as defined therein. Enamel steel Utility chalk board surfaces to be matt and finely structured, olive green in colour (Vitrex Colour Reference - Chalk Board Green LM1797/2), supplied complete with ntegral anodised aluminium chalk rail (ACR), fixing components and secured in position to brickwork. The Chalk boards are to be fixed in position strictly in



WAL	l finisi	4—		WALL SKIRTING FINISH
		SI	GNATURE TABLE	
DISCIPLIN	E		SIGN	DATE
CLIENT				
PLAN EXA	MINER			
FIRE CON				
ENVIRON				
ROADS   S				
WATER & S	SANITATIO	N		
А	JUL 21	FIRS	t issue for tender	
REV. NO.	DATE	D	ESCRIPTION	
			REVISIONS	
	1111			
Z		S	LIMPO PROVINCIAL GOVERN REPUBLIC OF SOUTH AFF	MENT
			DEPARTMENT OF	

Ceiling finish

PUBLIC WORKS, ROADS & INFRASTRUCTURE PHAPHAMANI PRIMARY - 924 650 535

**RESTORATIVES, REPAIRS & ADDITIONS** 

**DOCUMENTATION & PROCUREMENT** 

ARCHITECTURAL

SMALL ADMINISTRATION BLOCK

(		JOINERY DE	TAILS D04-02		
DRG No.		301-09	09/09		ITEM No.
DESIGN		NA	СМ		DRAWN
SCALE		AS SHOWN	SMTN		CHECK
$\square$		RESPONSIBLE	PROFESSIONAL		
DATE		NAME	SIGN	PR. NI	JMBER
NOV 20	)19	T. MANYADZA			arch 81757
=					

# TECTURA - INTERNATIONAL

381 8386 7(0)18 381 8334 7 (0) 13 754 6579 7 (0)86 606 8396 66 578094 (RSA C

www.tecturail.com

ALSO IN NAIROBI, KENYA AND GABORONE, BOTSWANA

CONTRACTOR

A1	LDPW - PRO	DF/16002/ <mark>E08</mark>	0
SIZE	PROJECT	NUMBER	REV
CAD SYSTEM	AUTOCAD		FILE
645			511.5

## F1: FULLY FLEXIBLE TILES (Corrosive Resistant & Anti-Slippery)

300 x 300 x 2.0mm thick (colour type to architects approval), OR EQUAL AND APPROVED, quartz reinforced semi-flexible vinyl floor tiles to SABS Specification 581: 1992 (or later revision), and laid to SABS 070 (or later revision) and in accordance to manufacturer's specifications on cement screed subfloor. Fittings to include, ribbed angle tiles where there is change of level & Movement Joints of 6mm Wide With Patent Aluminium Movement Joints Strips Consisting Of Synthetic Fibre Inserts Installed At Intervals As Per Manufacturer's Instruction. Colour and pattern to architects approval F2: PORCELAIN TILES -MATT 600 x 600 x10mm thick matt porcelain tile to comply with SABS 1449 laid on approved pattern by an approved specialist to comply with

SABS 107 and approved adhesives and grout on screeds With Thickness/Specification in strict compliance to manufacturers instructions and \$AB\$ specification. Fittings to include, ribbed angle tiles where there is change of level & Movement Joints of 6mm Wide With Patent Aluminium Movement Joints Strips Consisting Of Synthetic Fibre Inserts Installed At Intervals As Per Manufacturer's Instruction. Colour and pattern to architects approval.

#### F3: CARPET TILES

500mm x 500mm , 100% PFX staple fibre carpet tiles To Comply With SABS 1419 (heavy commercial) consisting of fibres set out on waterproof vinyl backing and to comply with EN 1307 Wear Class 4 (heavy duty), laid with approved adhesive on 30mm thick cement screeds in strict compliance with manufacturer's instructions. Carpet tiles to conform to BS 4790 on fire rating, and DIN 54324 on wira test and ISO body test at less than 2Kv at 25% RH on static electricity. Colour and pattern to architects approval.

#### F4: CEMENT SAND SCREED

30mm thick polished cement sand screed with 13mm Stone Nominal aggregate for Topping to comply with SABS 1083 or latest revision for concrete.

#### F5: EXTERIOR MULTI COLOURED CONCRETE INTERLOCKING PAVERS

55mm thick multi-coloured concrete pavers laid on sand bedding to civil/structural engineer's specification in approved pattern and compacted to approval and grouted in strict accordance to manufacturer's specifications. All to be manufactured and installed in strict compliance to SABS 1058 or Latest Revision.

#### F6: GRANOLITHIC FINISH

22 mm thick untinted Granolithic finish composed of one part cement, one part fine sand, two parts coarse sand and one part granite that would pass through a 5mm mesh sieve; laid by specialist in panels not exceeding 10m2. divided with approved brass dividing strips. All to be manufactured and installed in strict compliance to the latest SABS approved standards. Colour, pattern and aggregate size to architects approval.

#### F7: INTERLOCKING PAVERS (RIGID PAVING/VEHICULAR WAYS)

220mm x 197mm x 80 mm thick concrete interlocking pavers, 25 mpa, manufactured to SABS spec 1058, laid on sand bedding to civil/structural engineer's specification to a 'herringbone' pattern to the Architect's approval.

#### F8: SEMI FLEXIBLE VINLY SHEETING (CORROSIVE RESISTANT/ANTI-SLIPPERY)

2.5mm Thick Heavy Traffic Use, Corrosive Resistant & Anti-Slippery Vinyl Sheeting Semi-Flexible To Comply With SABS 586, With Static Dissipative Properties Throughout Thickness, Engineered for ESD or SD (anti-static) Protection Vinyl Sheet, Laid on Self -Levelled Smooth Screed alued with conducive adhesive To SABS 070 or Latest Revision In Accordance To Manufacturer's Instructions And Installed By Approved Specialist. Joints Shall be Welded as Per Manufacturer's Specifications With No more than 2mm Gap. Clean & Polish Floor In Compliance With SABS 1042. Colour To Architect Approval On Sample Presentation. Contractor to provide Certificate of Static Current Conductivity. Contractor to provide Certificate of Static Current Conductivity, Corrosive resistant & Anti-Slippery.

#### F9: GRAVEL FINISH ON SAND LAYER

32mm Gravel On Compacted Sand Layer Base as Per PSE Details Installed in All Duct Chambers Accommodating Sanitary Services.

#### SKIRTING:

#### S1: HARDWOOD OR EQUAL AND APPROVED

"Ex 75mm x 20mm Moulded Hardwood Skirting" to comply with SANS 1099, fixed to walls in long lengths with splayed heading joints and mitred coners with screws and plugs at centres not exceeding 600mm , and fixed with a 19mm x 19mm quadrant beading. The skirting to be vanished with 3No. coats of egg shell clear vanish to comply with SABS/SANS 381 type 1.

#### S2: CERAMIC TILE SKIRTING

600mm wide x 100mm high x 7mm thick matt porcelain tile to comply with SABS 1449 laid with approved adhesives and grout on 22mm thick screeds in strict compliance to manufacturers instructions and SABS specification, with cove base and straight tops. Complete with corner and top trims. Fittings to include, ribbed angle tiles where there is change of level. Colour and pattern to architects approval.

#### S3: CEMENT SAND SCREED

5 mm high x 20 mm thick hardened cement sand screed skirting coved at 50 mm dia. to form a continuous joint with the adjoining screed floor finish to PA's approval. All to be manufactured and installed in strict compliance With SABS 1083 or latest revision.

#### WALL FINISHES:

R1: FACE BRICK BX face brick in common running bond to comply with SABS 227 and forming part of the structural work.

#### <u>R2: EMULSION (PVA) PAINT – FULL HEIGHT</u>

no. coats of PVA matt finish emulsion paint to SABS 1586 applied on plastered surface primed and with 1 no. coat undercoat to SABS 68 grade1, in accordance to manufacturer's instructions.

#### R3:ALKYD (ENAMEL) PAINT

no. coats matt (egg shell) finish alkyd (enamel) paint to SABS 630, type 2 applied on plastered surfaces with 1 no coat alkali resistant laster primer to SABS 1416 and 1 no. coat undercoat to SABS 681 grade1, in accordance to manufacturer's instructions.

#### R4: GLAZED CERAMIC WALL TILES / ENAMEL PAINT COMBO

Combination of; 600mm wide x 300mm x 7mm thick high glazed ceramic tiles To Specification "R5", laid on 15 mm thick plaster prepared to receive wall tiles fixed with approved adhesives and grout in compliance to manufacturer's specifications and government standard specifications laid from finish floor level to window level AND ENAMEL paint to specification "R3" To Comply with SABS 630 or latest revision applied from 2100 mm above finished floor level to ceiling height all in strict compliance to manufacturer's instructions. All to be manufactured and installed in strict compliance to the latest SABS Standards.

#### R5:CERAMIC WALL TILES - FULL HEIGHT

600mm x 300mm x 7mm thick high glazed ceramic tiles to Comply with SABS 22 or Latest revision, laid on 15 mm thick plaster prepared to receive wall tiles fixed with approved adhesives and grout in compliance to manufacturer's specifications and government standard specifications. Tiles to be laid to full ceiling height. All to be manufactured and installed in strict compliance SABS 22 Standard. All to be nanufactured and installed in strict compliance SABS 22 Standard.

#### **CEILING AND CORNICE:**

C1: 9mm GYPSUM BOARDS FLUSH PLASTERED CEILINGS OR EQUAL AND APPROVED GypCeil Classic" gypsum plasterboard ceilingor EQUAL & APPROVED consisting of 1 layer Gyproc RhinoBoard 9mm (locally manufactured,

ISO 9001 & 14001 certification, recycled paper content, Ecospecifier listing) fixed to timber brandering installed at maximum 300mm centers using Gyproc RhinoBoard Sharp Point Grabber Screws 32mm at maximum 150mm centers. Apply . Gyproc RhinoTape to all joints and skim the ceiling using Gyproc RhinoLite.

#### C2: FIBRE CEMENT BOARDS (H-JOINTED)

6.4mm thick GypCeil Prestige S" fibre cement ceiling boards or EQUAL & APPROVED consisting of 1 layer Gyproc RhinoBoard 9 mm (locally manufactured, ISO 9001 & 14001 certification, recycled paper content, Ecospecifier listing, non-combustible to SANS 10177-5) fixed to EX 38mm x 50mm timber brandering installed at maximum 400mm centres using Gyproc RhinoBoard Sharp Point Grabber Screws 32mm at maximum 150mm centres with all necessary accessories, finished with 3 No. coats of super PVA external quality paint colour to PA's approval. Gyproc RhinoTape to all joints and skim the ceiling using Gyproc RhinoLite.

#### C3: PATENT SUSPENDED ACOUSTIC TILES OR EQUAL AND APPROVED

200mm x 600mm X 15mm Gyproc Celotex Pin Perforated or Fine Fissured OR EQUAL & APPROVED laid into Donn ceiling grid and secured into place using Donn Hold Down Clips @ 200mm c/c. Donn Wall Angle M6 fixed to the perimeter wall using fixings at 300mm centres. Donn T38 FR Main Tees (0.4mm thickness, Z150 galv. coating, locally manufactured, recycled content, ISO 9001 & 14001 certification) at 1200 centres & Donn T38V (1200 long) Cross Tees at 600 centres. Suspend main tees @ 1200mm c/c using Donn Hanger Strap 19mm suitably fixed o the building structural members. Donn Galvanized Hanger Strap 19mm at maximum 150mm on both sides of the fire notch. All fire otches to be in line. Suspend all full length 1200 Cross Tees at their mid-point using Donn Hanger Strap 19mm suitably fixed to the building structural members. All to comply with latest SANS 803 including all necessary accessories and installed in strict accordance to manufacturer's specifications.

#### C4 EMULSION (PVA) PAINT OR EQUAL AND APPROVED

mulsion (PVA) Paint on Skimmed Plastered Slab" 3No. coats of PVA emulsion ceiling paint to latest SANS 1586 approved on 6mm thick light weight hemi-hydrate gypsum plaster on concrete slab soffit.

#### **ROOF COVERING AND INSULATION:**

ER1: EMBOSSED ROOFING SHEET (TWO SIDES)


Roofing Sheets: 0.58mm Thick concealed fixing roofing sheets manufactured from roll-formed from certified steel complying with ISQ 550 (31). The profile shall have three trapezoidal ribs at 203mm centers giving a net cover of 406mm. The rib height shall be 41mm and provide capillary breaks. The male rib shall have spurs at 283mm centers to ensure a positive double interlocking action at side-laps. Each pan shall incorporate two stiffener ribs. Profiled roofsheets to be coated on both sides with "Global Coat" or "Chromadek Colour" and laid on structural timber/steel structure incorporating all necessary accessories such as flashings and eave closers in strict compliance to manufacturer's instructions

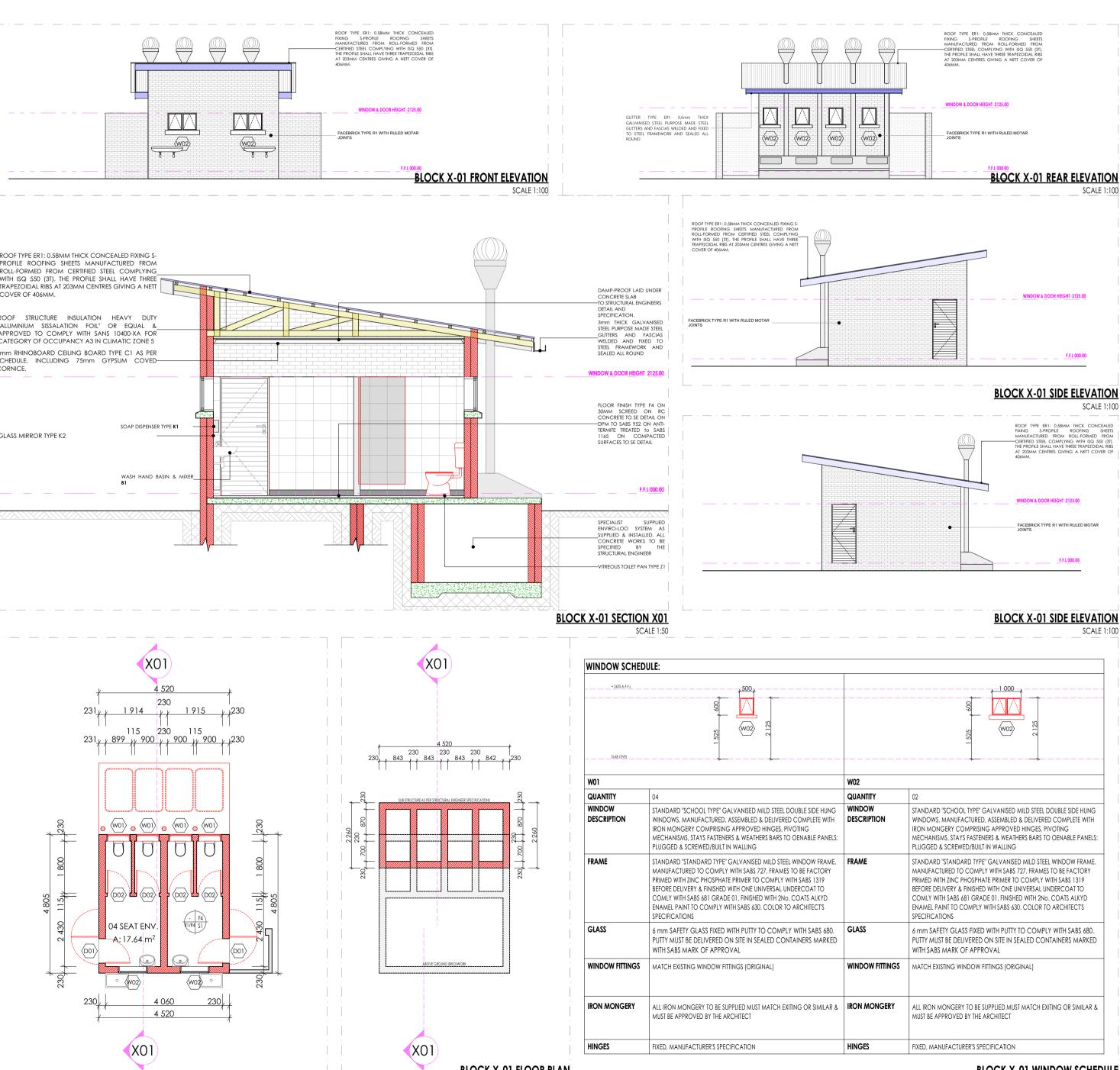
Insulation: SHALL EITHER BE: 1: where there are acoustic ceilings susspeded board, a heavy duty "Aluminium sisalation foil" shall be installed AND 2: where the steel work is exposed, a 50mm "FactoryBoard" manufactured from noncombustible glass fibres and thermo-setting resin binder supplied size 2400mm x 1200mm and 80kg/mÑ and finished with white metalized foil.

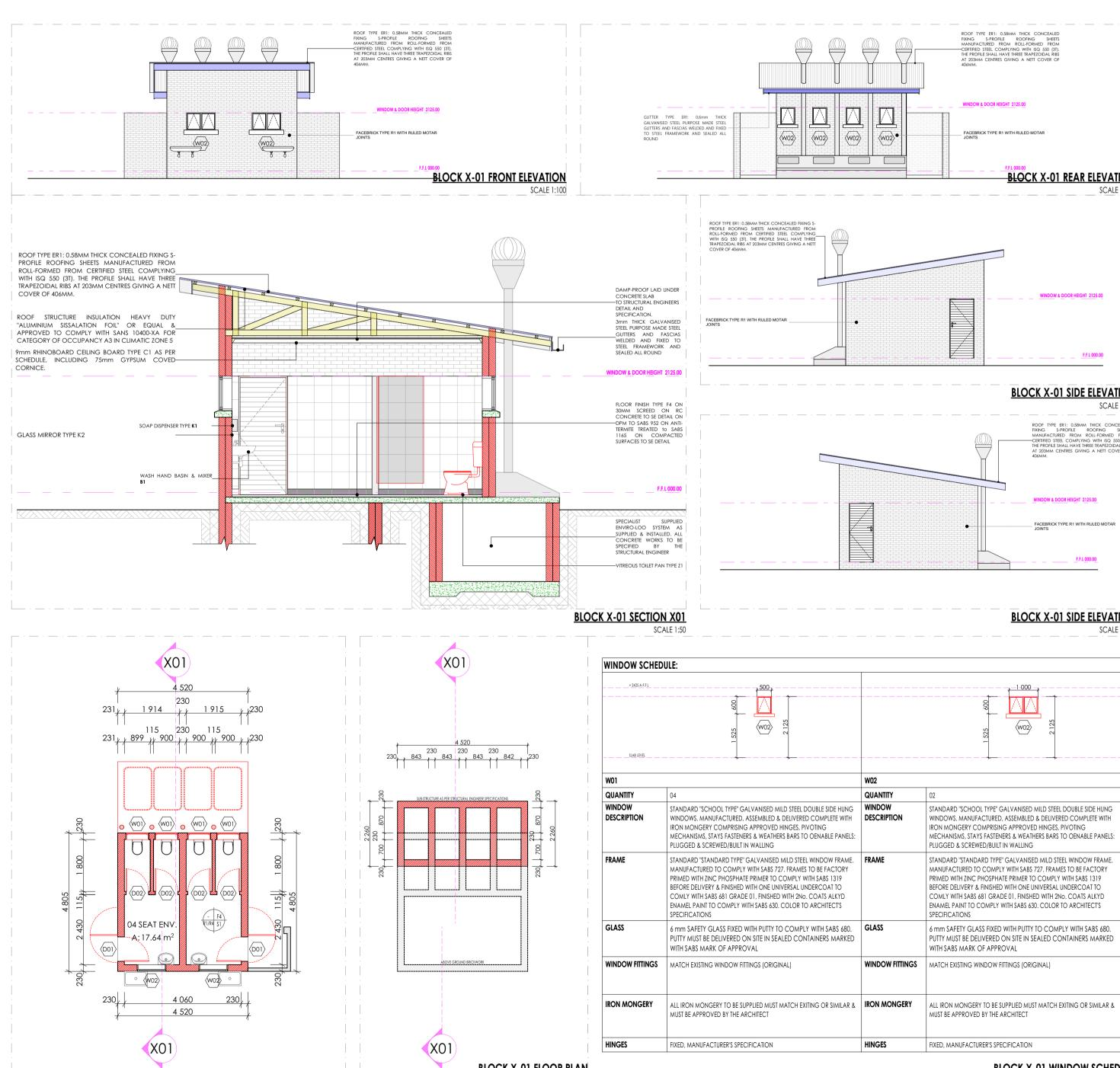
Galvanised Steel (GI) Gutter: 150mm Wide x 100mm Deep x 0.6mm Eaves Gutter of Commercial Grade Steel With Class Z275 Galvanising To Comply With SABS 934 or latest Revision Fixed To Painted Fibre Cement Fascia Board Together with standard accessories discharging into Rainwater Downpipes.

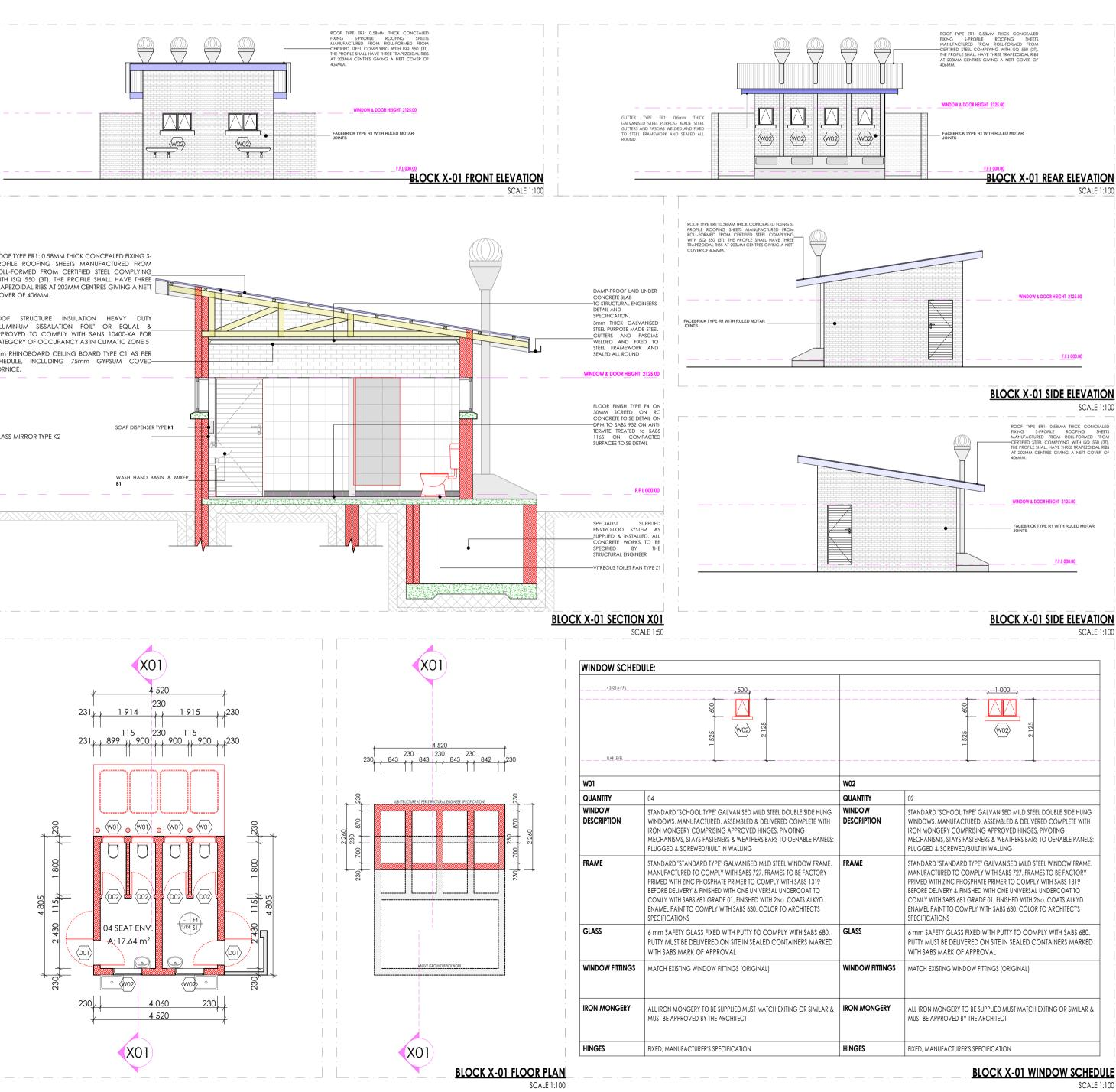
Downpipe: 110 x110 x 0.6mm Thick Commercial Grade Galvanised Steel Sheet With Class 2275 Galvanising To Comply With SABS 934 or Latest Revision to or built into walls or cast in concrete columns fixed to brickwork or steel including brackets and self-taping screws To Manufacturer Installation Instructions.

Fascia board: 250 x 10 mm Fibre- Cement Fascia/Barge Board, Screw Fixed To Truss Ends & Counter Batten With Countersunk Brass Screws. Prepare & Apply One Universal Undercoat & Two Coats Super Acrylic P.V.A.









-	· · · ·	_ · _ · _ · _ · _ · _ · _ · _ · _ · _ ·			
		+ 813 +		† <del>813</del> †	
* 2125 A EFI					
Т	BURGLAR DOOR (SING	:: E\	INTERIOR DOOR	70	
		02		02	
	DOOR DESCRIPTION	PAINTED GALVANISED MILD STEEL GATE CONSISTING OF 10 x 10 mm MILD STEEL BARS PLACED AT 100 mm CENTRES AT A 90° ANGLE, INCLUDING SECURITY MESH. COLOR TO ARCHITECT'S SPECIFICATION TO COMPLY WITH SABS 681, GRADE 01 AND FINISH WITH TWO COATS ALKYDE EGG-SHELL	DOOR DESCRIPTION	02 813 x 2032 x 44 mm THICK INTERIOR GRADE FLUSH HOLLOW CORE SINGLE TIMBER DOOR WITH 3 mm PLY ON BOTH SIDES WITH 2 CONSOLIDATED EDGES FITTED TO COMPLY WITH SABS 545 IN PRESSED STEEL FRAME. ALL PAINTED TO ARCHITECT'S COLOR SCHEDULE	
(	FRAME	PAINT TO COMPLY WITH SABS 630 50 x 50 mm GALVANISED MILD STEEL SQUARE WELDED TO FORM FRAME	FRAME	STANDARD 1.6 mm IN DOUBLE REBATE PRESSED MILD STEEL DOOR FRAME WITH WALL MATCHING PROFILE IN COMPLIANCE WITH SABS 1129 OR THE LATEST VERSION COMPLETE WITH LUGS & FIXTURES TO ACCOMODATE 840 3 1910 DOOR LEAF	
	FRAME FINISH	1 × COAT ZINC CHROMATE PRIMER 2 × COATS GLOSS ENAMEL ( EXTERIOR QUALITY)	FRAME FINISH	WASHABLE ENAMEL PAINT FINISH AS PER SABS 723 FOR PRIMER, SABS 681 FOR UNDERCOAT & SABS 630 TYPE 02 FOR FINISH COAT. COLOR TO ARCHITECT'S APPROVAL	
	FRAME FINISH	PAINTED MILD STEEL GATE CONSISTING OF 10 x 10 mm MILD STEEL BARS PLACED AT 100 mm AT CENTRES AT 90° ANGLE, INCLUDING SECURITY MESH, TO COMPLY WITH SABS 681, GRADE 01 & FINISH WITH 2 COATS ALKYDE EGG-SHELL PAINT TO COMPLY WITH SABS 630 COLOR TO ARCHITECT'S SPECIFICATION	DOOR FINISH	APPLY 3No. CLEAR EGGSHELL VARNISH FOR INTERIOR TO COMPLY WITH SABS 887 TYPE 01, THIN DOWN FIRST COART WITH MINERAL TURPENTINE AS PER MANUFACTURER INSTRUCTIONS, ALLOWING EACH COAT TO DRY OVERNIGHT, APPLY WOOD PRESERVATIVE TO EXPOSED EXTERIOR WOOD TO SATURTE THE SURFACE, WITH EACH COAT SOAKING IN BEFORE FURTHER COATS, APPLY UNTIL NO FURTHER SOAKING TAKES PLACE	
	IRON MONGERY	APPROVED LOCKSET AS PER SUPPLIER DOOR STOP - POLISHED BRASS FLOOR MOUNTED APPROVED ALUMINIUM ENGRAVING SIGN PLATEE FOR APPROPRIATE ROOMS	IRON MONGERY	APPROVED LOCKSET AS PER SUPPLIER DOOR STOP - POLISHED BRASS FLOOR MOUNTED APPROVED ALUMINIUM ENGRAVING SIGN PLATEE FOR APPROPRIATE ROOMS	
t	HINGES	3 No. STAINLESS STEEL MEDIUM DUTTY BUTT HINGES	HINGES	3 No. STAINLESS STEEL MEDIUM DUTTY BUTT HINGES	

#### **BLOCK X-01 DOOR SCHEDULE** SCALE 1:100

## Z2: CERAMIC PARAPLEGIC WC necessary fittings to manufacturer's specification and applicable SABS standards. Flush valve to be fitted with suitable extension lever. **Z3: CERAMIC PARAPLEGIC WC (CC)- CONCEALED CISTERN** suitable extension lever, blank flush plate & offset push button for paraplegic access Z4: CERAMIC STANDARD WC (BACK INLET) manufacturer's specifications and applicable SABS standards. Flush valve to be fitted with suitable extension lever. **Z5: CERAMIC STANDARD WC (CC)** Z4: CERAMIC WALL HUNG URINAL wall hang bowl urinal to comply with SABS 497. Supplied with suitable 38mmCP domical grating, CP top inlet spreader an two hanger brackets and fitted with exposed flush-valve, and suitable bottle trap chrome finish as per manufacturer's specifications and applicable SABS SO1: SHOWER fittina in corner position fitted with Shower set and complying with SABS 226 comprising of approved: Glazed Shower Cubicle with access door as per standard supply from manufacturer and sized to fit space configuration Overhead shower arm with wall flange Chrome Plated Shower Head with ball jointed connector tray to be recessed 50 mm into a 100mm high concrete plinth with exposed plinth face tiled. WASH-HAND BASIN B1: WHB & MIXER TAP asin waste, 365/40 CP Bottle Trap, mounting kit and angle valves. B3: WHITE GLAZED PORCELAIN WHB (VANITY) accordance to manufacture's specifications B4: SMALL BASIN & 2 TAPSTRAY & SHOWER SET (FOR WORKSHOPS) B5: H/DUTY BASIN & 1No. TAP (FOR LABS) B6: MEDIC BASIN & FITTINGS (SICK BAY) Vitreous china 310 x 420mm semi rounded lavatory basin to comply with SABS 497, in two tap hole configuration fitted with; 2 No.chrome plated Elbow action manufacturer's specifications. Combination of sanitaryware, accessories and general fittings comprising of: Mirror type K2. Paper towel dispenser K8 and bin type K3. Soap dispenser type K9 • Splashback comprising 2no. rows of wall tile finish type R5 as per finishes schedule and grout in compliance to manufacturer's specifications and government standard specifications. Installation heights as indicated in the drawings..... SINKS X1: STAINLESS STEEL SINK and supplied with suitable assessories in accordance to manufacturer's specifications. Sink installation height = 900mm AFFL. X2: STAINLESS STEEL SINK X3: CERAMIC SINK brackets supplied with all necessary accessories (all to be acid resistant X4: SINGLE WASH TROUGH (inset) & 2 no. TAPS and stay. CP, 'P' trap, with deep seal and cleaning eye. Rough brass. Sink installation height = 900mm AFFL. Cut out size 535 x 425mm. X5: DOUBLE WASH TROUGH (inset) & 2 no. TAPS piece at height of 915mm AFFL SANITARY ACCESSORIES K1: SS TOILET ROLL HOLDER- 2 ROLL finish, including screws and dowels and all other necessary accessories in accordance to manufacturer's specifications. K2: GLASS MIRROR omm thick clear float glass silver-backed mirror, size 450x900mm height with polished bevelled edges 4 times holed for and fixed, with chromium plated dom headed mirror screws K3: SS WASTE BIN accessories in accordance to manufacturer's specifications. **K4: SANITARY BIN (PLASTIC** manufacturer's specifications. K5: SOAP HOLDER K6: WALL GRAB RAILS-PARAPLEGIC Stainless steel 914 x 90 x 32mm diameter wall (rear) grab rail, in satin polished finish complete with SS fixing screws and plastic wall plugs. Installed as per manufacturer's instructions. K7: GRAB RAILS (RIGHT/LEFT HAND)-PARAPLEGIC and plastic wall plugs. Installed as per manufacturer's instructions **K8: PAPER TOWEL DISPENSER** installed in accordance to manufacturer's specifications. K9: SOAP DISPENSER/DISH- WALL MOUNTED manufacturer's specifications. K10: ALUMINIUM COAT HOOKS (Multirack with Screws K11: HAND DRYER (Hands free) As per Electrical Engineers specification K12: TOWEL RAIL architect's drawing. K13: SHOWER CURTAIN RAIL (straight) GENERAL FIXTURES G1: DOOR PROTECTOR accordance to manufacturer's specifications. Installation height 900mm above FFL, or as specified. G2: PROJECTOR SCREEN be supplied complete with all accessories, and fitted in strict accordance with manufactures instructions. G3: PINBOARD 1500W X 1000H mitred at the corners. To be fitted complete with fixing brackets, screws and wall plugs at 900mm above floor level. G4: PINBOARD 3000W X 1200H

Pinboard size 1200mm H x 3000mm W comprising of laminated soft board core pinning material beaded all round with anodised aluminium channel surrour mitred at the corners. To be fitted complete with fixing brackets, screws and wall plugs at 900mm above floor level G5: WINDOW NORMAL BLINDS(vertical fabric) 27 mm vertical deco blinds with anodised aluminium headrail fitted with colour coordinated insert. All runners o be wheeled and fitted with individual clut mechanism. All runners to be connected by stainless steel links. Tilt mechanism to be operated by a nylon ball chain with a reduction gear inside a fully enclose cap. Blinds to be face fixed (fixed over the window opening) by means of concealed type fixing brackets. G6: FLOOR DRAIN Cast iron flat type full-flow outlets size 110 mm diameter with centre bolt, , including connections to downpipes.

G7: SS FLOOR EXPANSION JOINT COVER Co-extruded heavy-duty stainless steel movement joint strip, with polyurethane infill (colour grey). To be installed within the tile surface over the 20mm expansion joints, in accordance to the manufacturer's specifications. G8: CHALKBOARDS- GREEN SURFACE COLOUR n 1000 standard WRITEBOARD or EQUAL & APPROVED vitreous enamelled steel utility school chalkboards wall-mounted size 4800mm x 1140mm hig

accordance with the manufacturer's instructions.

**SANITARY SCHEDULE** WC'S URINALS & SHOWER

Z1: CERAMIC STANDARD WC (CC)- CONCEALED CISTERN

Vitreous china 90° outlet WC or equal and approved top inlet closed rim back-to-wall pan. Floor Mounted to comply with SABS 497 & Fitted with " Thermoset Plastic Seat", Fitted with Concealed Flushing Cistern for WC 6-7 litres adjustable with small discharae valve access pneumatic discharae val Installed with dual flush ability & complete with all necessary fittings to manufacturer's specification and applicable SABS standards. Flush valve to be fitted with

Vitreous china 90o outlet or equal and approved, top inlet closed rim back-to-wall pan to comply with SABS 497. Fitted with Cistern Installed complete with c

Vitreous ching 900 outlet WC or equal and approved top inlet closed rim back-to-wall pan. Floor Mounted to comply with SABS 497 & Fitted with "J Thermoset Plastic Seat". Fitted with Concealed Flushing Cistern for WC 6-7 litres adjustable with small discharge valve access pneumatic discharge valve Installed with dual flush ability & complete with all necessary fittings to manufacturer's specification and applicable SABS standards. Flush valve to be fitted with

Vitreous china 900 outlet, back inlet pan to comply with SABS 497. Fitted complete with Back inlet exposed flush-valve complete with all necessary fittings as per

vitreous china 900 outlet, back inlet pan to comply with SABS 497. Fitted complete with matching 7 litre pushbutton top dual flush cistern fitted with quality approved heavy duty thermoset lid, seat and complete with all necessary fittings as per manufacturer's specifications and applicable SABS standards.

mm thick Enamelled steel shower tray size 900x900x160 mm manufactured with anti slip pattern, with rounded internal corners, and 38 mm BSP grated waste

Chrome Plated Bath/shower diverter mixer-wall type with sliding wall flanges and concealed connections adjustable from 178 mm to 203 mm centres. Shower

20us china size 560 x 415mm rounded 'Tuscany', OR EQUAL AND APPROVE basin to comply with SABS 497 with single tapho configuration supplied with integrated overflow and chainstay hole through the centre semi-punched supplied with a 'Tuscany' pedestal and fitted with 1N 'Cobra Watertech' 15mm chrome pushbutton demand pillar tap with flanged backnut (code KM2.102) metering tap, 309-32 CP anti-theft plug with spindle, 30

82: DISABLED BASIN 420mm semi rounded lavatory basin to comply with SABS 497, in two tap hole configuration fitted with: 2 No. chrome plated Elbow action pillar-tap, with ¼ turn ceramic disc head and blue & Red indicators water applications and flanged backnut, chrome plated waste, chrome plated 32 mm standing overflow tube, chrome plated Bottle Trap supplied with all necessary pipe connections. Fixed with concealed wall bracket in accordance to t

amic fireclay size 450x350mm oval self-rimming vanity basin to comply with SABS 497 in one tap hole configuration supplied without overflow and fitted with: 1No. chrome plated tap with flanged backnut (code KM2.102) metering tap, mounting kit and angle valves 400mm long flexible inlets and chrome plated bottle trap supplied with all necessary pipe connections. Basin mounted on cabinet or vanity slab with silicon sealant between contact areas in stric

s china size 455x290mm wash basin to comply with SABS 497 in 2-tap hole configuration supplied with integrated overflow and chainstay hole with; 2Nc pillar taps, chrome plated anti-theft plug with spindle plug, slotted basin waste, chrome plated Bottle Trap, mounting kit and angle valves with 400mm long flexible inlets supplied with all necessary pipe connections. All brackets and fixing accessories in strict accordance to the manufacturer's specifications.

Ceramic fire clay 560x405mm rectangular heavy duty basin in one taphole configuration to comply with SABS 497 and RHS hole plugged and fitted with;1Nc pillar tap, Chrome Plated anti-theft plug with spindle plug, slotted basin waste, chrome plated Bottle Trap, mounting kit and angle valves with 400mm long flexible inlets supplied with all necessary pipe connections. Fitted to wall using 2No. Semi-concealed cast iron brackets in accordance to the manufacturer'

pillar-tap, with . turn ceramic disc head and blue & Red indicators water applications and flanged backnut, chrome plated waste, chrome plated 32mn standing overflow tube, chrome plated Bottle Trap supplied with all necessary pipe connections. Fixed with concealed wall bracket in accordance to the

Stainless steel 1000 x 457mm inset single end bowl with recessed drainage ledge and folded edges. Bowl to be fitted to kitchen cupboard (cupboard elsew measured), Grade 304 (18/10) Stainless Steel sink to comply with SABS 906 fitted with: Approved Sink mixer- wall type, chrome plated swivel Outlet, adjustab

Stainless steel 1500 x 457mm inset double end bowl with recessed drainage ledge and folded edges. Bowl to be fitted to kitchen cupboard (cupboar elsewhere measured), Grade 304 (18/10) Stainless Steel sink to comply with SABS 906 fitted with: Approved Sink mixer- wall tape, with chrome plated overarm swivel Outlet, adjustable wall flanges and supplied with suitable acesories in accordance to manufacturer's specifications. Sink installation height = 900mm AFFI Ceramic fireclay 435 x 335 x 180 mm rectangular laboratory sink without overflow, with a centre end waste outlet, fitted to the wall on two semi-concealer

x 500mm Inset washtrough, manufactured from grade 18/10 SS, stainless steel with radiused internal corners and provision for a 40mm dia, outlet, Eith with Approved 2No. CP bibtaps - plain extended chrome plated, complete with sliding wall flanges, Un-slotted sink waste with back nut, plug with stirrup, cho

0 x 553 x 260mm Double bowl wall hung washtub manufactured from grade 304 (18/10) SS, radiused internal corners and provision for a 40mm dia. outlet fitted with: Approved 2no wall type bibtaps, with Swivel Outlet, adjustable wall flanges and exposed adjustable connections. CP. Un-slotted sink waste with bac nut and plug with stirrup. CP, Double drain black rubber deep seal 'P'-Trap. Sink mounted on 2no. 25mm square SS gallow brackets, front leg and adjustable fo

dard stainless steel toilet roll holder (2 roll) 153mm width x 270mm high 275mm depth Toilet Roll Holder manufactured from 18/10 Stainless Steel, surface Sa

328W x 826H x 203D Waste bin manufactured From 18/10 Stainless steel, Surface Satin Finish, Material Thickness 1.5mm, including Screws, dowels and all necessa

1 x 320mm x 600mm Plastic Sanitary Pedal Bin with capacity of 100 Liners per pack Complete with all necessary accessories and installed in accordance to

Single semi-recessed ceramic soap dish Complete with all necessary accessories and installed in accordance to manufacturer's specifications.

stainless steel 1018 x 90 x 32mm diameter right/left hand side toilet grab rail with 450mm high centre flange, in satin polished finish complete with \$\$ fixing screw

350mmWx365mmHx230mmD tear and dry paper hand towel dispenser in stainless steel. Complete with screws, locking key, and all necessary accessories ar

115W x 270H x 110D Stailess steel Hands Free soap dispenser. Complete with screws, locking key, and all necessary accessories and installed in accordance

820mm Wide x 220mm High x 90mm High Aluminium Multi-rack Hat and Coat Hook in multi-track two Hooks Configuration With Anodised Silver Finish Complete

55mm dia. Polished 900mm long towel rail complete with all necessary accessories in accordance to manufacturer's specifications. Installation height as per

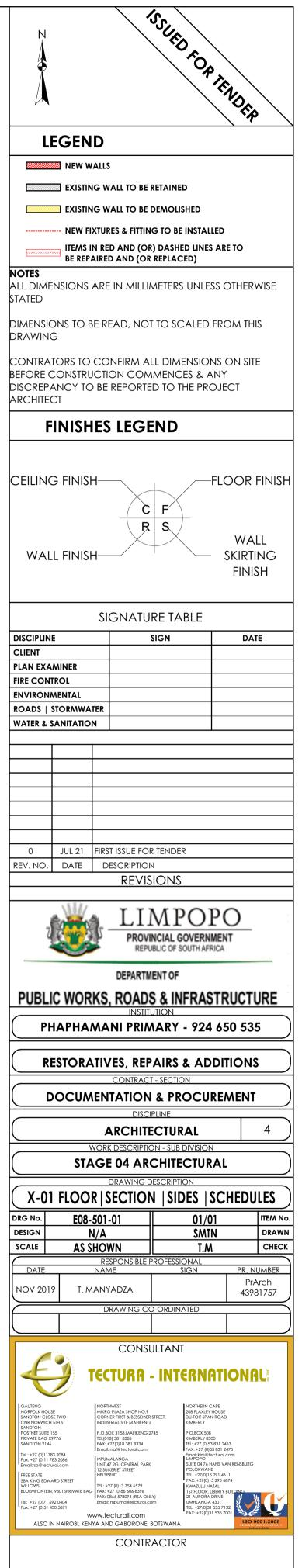
20mm dia. standard chromium plated shower curtain rail 1300mm long with flanged ends and screws CP fixing height as per PA's drawing.

200mm wide uPVC Door Protector manufactured in high impact resistant rigid uPVC (Colour Grey) and cut to suit door width from 3m length, installed strictly

Pull down PVC screen size 2440 x 1850mm (viewing area 2340 x 1750mm) with wall-mounted code SC0400 Keystone Brackets Adjustable Set of 2, size 300mm. To

Pinboard size 1000mm H x 1500mm W comprising of laminated soft board core pinning material beaded all round with anodised aluminium channel surrour

manufactured in accordance with SABS Standard CKS 36/2004 Edition 4 and suitable for Class 1: Heavy Duty applications, as defined therein. Enamel steel Utili chalk board surfaces to be matt and finely structured, olive green in colour (Vitrex Colour Reference - Chalk Board Green LM1797/2), supplied complete with ntegral anodised aluminium chalk rail (ACR), fixing components and secured in position to brickwork. The Chalk boards are to be fixed in position strictly ir



AUTOCAD PROJECT NUMBER LDPW - PROF/16002/E08